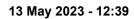


Aquis Park Gold Coast Poly QLD Professional

Race 2: WOW GROUP Class 3 Handicap - 1050m





Track Rating: Synthetic, Weather: Fine, Rail Position: True

Section Field		5				Overall 1:00.66 (0:04.82)	1000m 0:55.84 (0:11.02)	800m 0:44.82 (0:10.84)	600m 0:33.98 (0:10.82)	400m 0:23.16 (0:11.23)	200m 0:11.93 (0:11.93)		Last 600m 0:33.98	
Rank	TAE	3 Horse/Jockey	Barrier	Top Speed [km/h]	Fastest Section							Margin		Distance Travelled [m]
1	1	JAMAICAN RUMBA	2	68.4	0:04.95	1:00.66 [1]	0:55.71 [2]	0:44.82 [1]	0:33.98 [1]	0:23.16 [1]	0:11.93 [1]	1:00.66	0:33.98	
		Bailey Wheeler		800m	Overall	(0:04.95)	(0:10.89)	(0:10.84)	(0:10.82)	(0:11.23)	(0:11.93)			
2	6	SONGZILLA	3	68.5	0:04.82	1:00.91 [2]	0:56.09 [1]	0:44.95 [2]	0:34.07 [2]	0:23.26 [2]	0:12.00 [2]	1.3L	0:34.07	+5
		Georgina Cartwright		600m	Overall	(0:04.82)	(0:11.14)	(0:10.88)	(0:10.81)	(0:11.26)	(0:12.00)			
3	2	YOUR TOO GOOD	5	69.2	0:04.99	1:01.00 [3]	0:56.01 [3]	0:44.81 [3]	0:34.01 [4]	0:23.34 [3]	0:11.96 [4]	1.8L	0:34.01	+1
		Jag Guthmann-Chester		600m	Overall	(0:04.99)	(0:11.20)	(0:10.80)	(0:10.67)	(0:11.38)	(0:11.96)			
4	3	KING'S GOLD	6	70.5	0:05.02	1:01.13 [4]	0:56.11 [4]	0:44.81 [5]	0:34.02 [5]	0:23.36 [4]	0:12.03 [3]	2.3L	0:34.02	+7
		Andrew Spinks		800m	Overall	(0:05.02)	(0:11.30)	(0:10.79)	(0:10.66)	(0:11.33)	(0:12.03)			
5	4	BOWRIDER	4	68.0	0:05.22	1:01.88 [5]	0:56.66 [5]	0:45.58 [4]	0:34.86 [3]	0:23.99 [5]	0:12.50 [5]	6.6L	0:34.86	-2
		Michael Cahill		800m	Overall	(0:05.22)	(0:11.08)	(0:10.72)	(0:10.87)	(0:11.49)	(0:12.50)			

Scratched: Devine Factor (#7), Ralphie (#5)

Report Created: Sat 13 May 2023 12:54 GMT+10

Ranking at each section and finish No data available at this section

NA No data available

[]

(Note: Timing is based on position data)

SCN Saddle cloth number

DNF Did not finish
DNT Did not track





Horse/Jockey Name Final Rank 1 Fastest Section Time (Section) Top Speed [km/h] (Section) Race State Jamaican Rumba 1 68.4 (800m) Finished



Aquis Park Gold Coast Poly QLD Professional

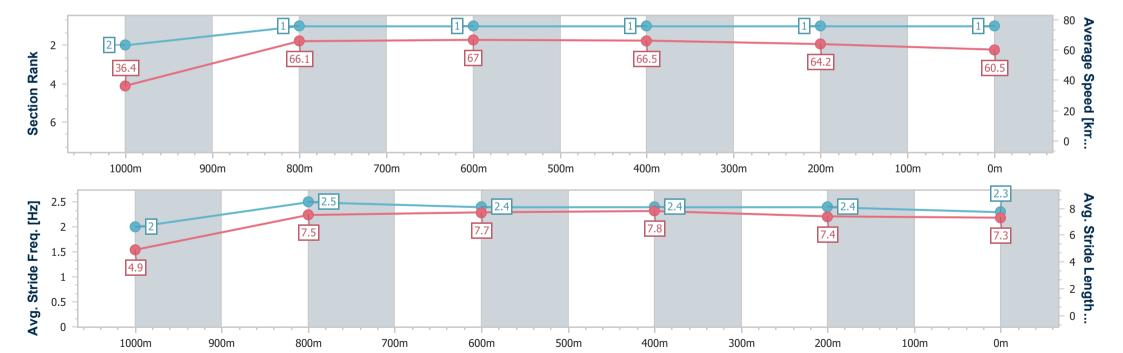
Race 2: WOW GROUP Class 3 Handicap - 1050m



13 May 2023 - 12:39

Track Rating: Synthetic, Weather: Fine, Rail Position: True

Section	Overall	1000m	800m	600m	400m	200m
Section Times	1:00.66 [1] (0:04.95)	0:55.71 [2] (0:10.89)	0:44.82 [1] (0:10.84)	0:33.98 [1] (0:10.82)	0:23.16 [1] (0:11.23)	0:11.93 [1] (0:11.93)
Average Speed [km/h]	36.4	66.1	67.0	66.5	64.2	60.5
Top Speed [km/h]	58.4	68.1	68.4	67.7	65.1	62.7
Avg. Dist. to Rail [m]	1.7	0.2	1.3	0.3	0.6	0.4
Avg. Stride Freq. [Hz]	2.0	2.5	2.4	2.4	2.4	2.3
Avg. Stride Length [m]	4.9	7.5	7.7	7.8	7.4	7.3



Report Created: Sat 13 May 2023 12:54 GMT+10

[] Ranking at each section and finish

-:--- No data available at this section





Horse/Jockey Name Final Rank 2 Fastest Section Time (Section) Top Speed [km/h] (Section) Race State Songzilla 2 6:04.82 (Overall) 68.5 (600m) Finished



Aquis Park Gold Coast Poly QLD Professional

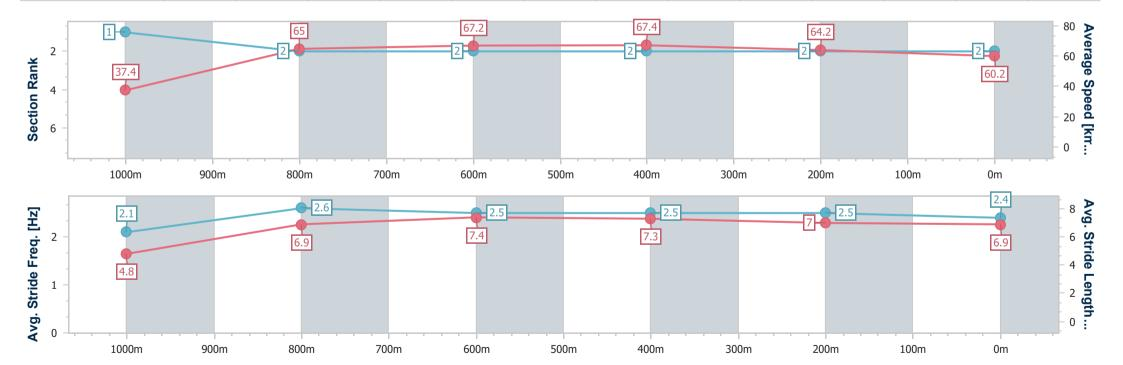
Race 2: WOW GROUP Class 3 Handicap - 1050m



13 May 2023 - 12:39

Track Rating: Synthetic, Weather: Fine, Rail Position: True

Section	Overall	1000m	800m	600m	400m	200m			
Section Times	1:00.91 [2] (0:04.82)	0:56.09 [1] (0:11.14)	0:44.95 [2] (0:10.88)	0:34.07 [2] (0:10.81)	0:23.26 [2] (0:11.26)	0:12.00 [2] (0:12.00)			
Average Speed [km/h]	37.4	65.0	67.2	67.4	64.2	60.2			
Top Speed [km/h]	55.8	68.5	68.5	68.5	65.9	62.1			
Avg. Dist. to Rail [m]	3.5	1.9	2.8	2.5	3.2	3.7			
Avg. Stride Freq. [Hz]	2.1	2.6	2.5	2.5	2.5	2.4			
Avg. Stride Length [m]	4.8	6.9	7.4	7.3	7.0	6.9			



Report Created: Sat 13 May 2023 12:54 GMT+10

[] Ranking at each section and finish

-:--- No data available at this section





Horse/Jockey Name	Your Too Good
Final Rank	3
Fastest Section Time (Section)	0:04.99 (Overall)
Top Speed [km/h] (Section)	69.2 (600m)
Race State	Finished



Aquis Park Gold Coast Poly QLD Professional

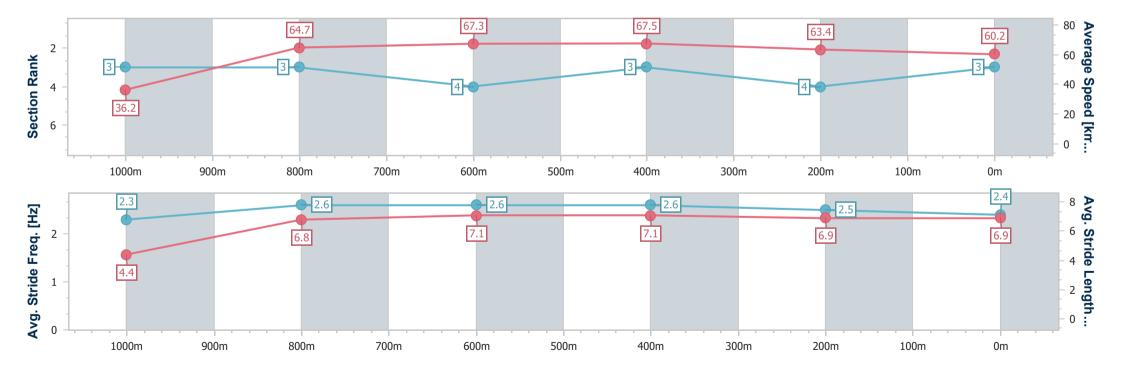
Race 2: WOW GROUP Class 3 Handicap - 1050m



13 May 2023 - 12:39

Track Rating: Synthetic, Weather: Fine, Rail Position: True

Section	Overall	1000m	800m	600m	400m	200m
Section Times	1:01.00 [3] (0:04.99)	0:56.01 [3] (0:11.20)	0:44.81 [3] (0:10.80)	0:34.01 [4] (0:10.67)	0:23.34 [3] (0:11.38)	0:11.96 [4] (0:11.96)
Average Speed [km/h]	36.2	64.7	67.3	67.5	63.4	60.2
Top Speed [km/h]	57.2	67.7	68.4	69.2	65.6	62.5
Avg. Dist. to Rail [m]	5.2	2.3	1.7	0.5	2.4	4.0
Avg. Stride Freq. [Hz]	2.3	2.6	2.6	2.6	2.5	2.4
Avg. Stride Length [m]	4.4	6.8	7.1	7.1	6.9	6.9



Report Created: Sat 13 May 2023 12:54 GMT+10

[] Ranking at each section and finish

-:--- No data available at this section





Horse/Jockey Name King's Gold Final Rank 4 Fastest Section Time (Section) Top Speed [km/h] (Section) Race State King's Gold 7 0:05.02 (Overall) 70.5 (800m)



Aquis Park Gold Coast Poly QLD Professional

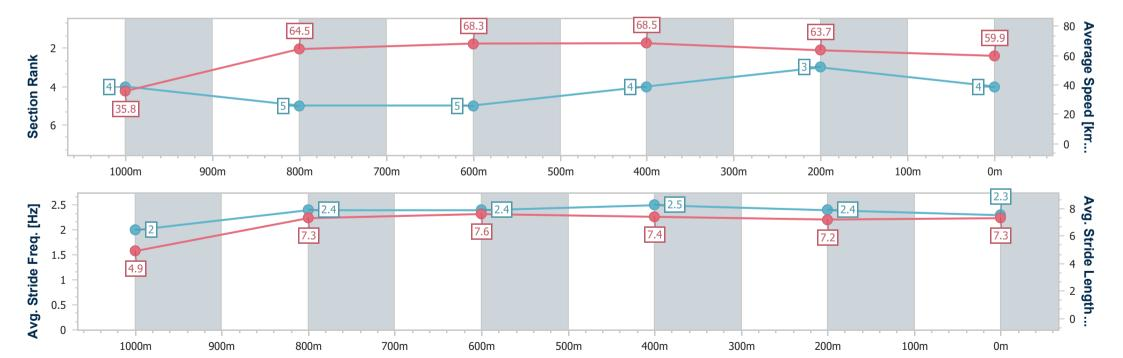
Race 2: WOW GROUP Class 3 Handicap - 1050m



13 May 2023 - 12:39

Track Rating: Synthetic, Weather: Fine, Rail Position: True

Section	Overall	1000m	800m	600m	400m	200m
Section Times	1:01.13 [4] (0:05.02)	0:56.11 [4] (0:11.30)	0:44.81 [5] (0:10.79)	0:34.02 [5] (0:10.66)	0:23.36 [4] (0:11.33)	0:12.03 [3] (0:12.03)
Average Speed [km/h]	35.8	64.5	68.3	68.5	63.7	59.9
Top Speed [km/h]	54.3	68.1	70.5	70.3	65.8	63.0
Avg. Dist. to Rail [m]	6.6	4.1	4.2	2.7	3.3	5.2
Avg. Stride Freq. [Hz]	2.0	2.4	2.4	2.5	2.4	2.3
Avg. Stride Length [m]	4.9	7.3	7.6	7.4	7.2	7.3



Report Created: Sat 13 May 2023 12:54 GMT+10

[] Ranking at each section and finish

-:--- No data available at this section





Horse/Jockey Name	Bowrider
Final Rank	5
Fastest Section Time (Section)	0:05.22 (Overall)
Top Speed [km/h] (Section)	68.0 (800m)
Race State	Finished



Aquis Park Gold Coast Poly QLD Professional

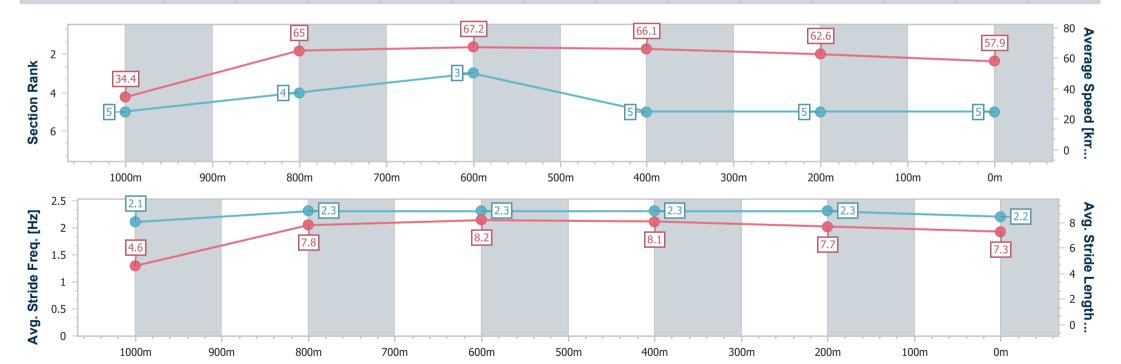
Race 2: WOW GROUP Class 3 Handicap - 1050m



13 May 2023 - 12:39

Track Rating: Synthetic, Weather: Fine, Rail Position: True

Section	Overall	1000m	800m	600m	400m	200m
Section Times	1:01.88 [5] (0:05.22)	0:56.66 [5] (0:11.08)	0:45.58 [4] (0:10.72)	0:34.86 [3] (0:10.87)	0:23.99 [5] (0:11.49)	0:12.50 [5] (0:12.50)
Average Speed [km/h]	34.4	65.0	67.2	66.1	62.6	57.9
Top Speed [km/h]	56.5	67.2	68.0	67.6	64.4	60.6
Avg. Dist. to Rail [m]	3.7	0.6	0.3	0.2	0.9	2.3
Avg. Stride Freq. [Hz]	2.1	2.3	2.3	2.3	2.3	2.2
Avg. Stride Length [m]	4.6	7.8	8.2	8.1	7.7	7.3



Report Created: Sat 13 May 2023 12:54 GMT+10

[] Ranking at each section and finish

-:--- No data available at this section

