

# Race 5: HIRSCH & FAIGEN Colts, Geldings & Entires BENCHMARK 58 Handicap - 1100m



13 May 2023 - 14:24

Track Rating: Synthetic, Weather: Fine, Rail Position: True

Section Field		5				Overall 1:03.47 (0:07.53)	1000m 0:55.94 (0:10.89)	800m 0:45.05 (0:10.95)	600m 0:34.10 (0:11.07)	400m 0:23.03 (0:11.15)	200m 0:11.88 (0:11.88)		Last 600m 0:34.10	
Rank	TAB	Horse/Jockey	Barrier	Top Speed [km/h]	Fastest Section							Margin		Distance Travelled [m]
1	1	RALPHIE	5	69.0	0:07.70	1:03.47 [1]	0:55.77 [4]	0:44.90 [3]	0:34.07 [2]	0:23.03 [1]	0:11.88 [1]	1:03.47	0:34.07	
		Sean Cormack		1000m	Overall	(0:07.70)	(0:10.87)	(0:10.83)	(0:11.04)	(0:11.15)	(0:11.88)			
2	4	PERNELL	6	68.3	0:07.74	1:03.85 [2]	0:56.11 [5]	0:45.00 [7]	0:34.16 [7]	0:23.07 [4]	0:11.76 [2]	2L	0:34.16	-2
		Matthew McGillivray		600m	Overall	(0:07.74)	(0:11.11)	(0:10.84)	(0:11.09)	(0:11.31)	(0:11.76)			
3	5	BETTER THAN BOOZE	1	67.3	0:07.53	1:04.40 [3]	0:56.87 [1]	0:45.79 [4]	0:34.85 [4]	0:23.59 [5]	0:12.06 [5]	5L	0:34.85	-8
		Danny Peisley		1000m	Overall	(0:07.53)	(0:11.08)	(0:10.94)	(0:11.26)	(0:11.53)	(0:12.06)			
4	6	OLD TIMING MAN	3	68.5	0:07.64	1:04.47 [4]	0:56.83 [3]	0:46.04 [2]	0:35.10 [3]	0:23.92 [2]	0:12.18 [4]	5.3L	0:35.10	-10
		Bailey Wheeler		1000m	Overall	(0:07.64)	(0:10.79)	(0:10.94)	(0:11.18)	(0:11.74)	(0:12.18)			
5	2	EYE SHOOT TO WIN	7	68.2	0:07.58	1:04.49 [5]	0:56.91 [2]	0:46.07 [1]	0:35.11 [1]	0:23.87 [3]	0:12.22 [3]	5.4L	0:35.11	-6
		Jag Guthmann-Chester		1000m	Overall	(0:07.58)	(0:10.84)	(0:10.96)	(0:11.24)	(0:11.65)	(0:12.22)			
6	9	ARLIZAR	4	68.0	0:07.88	1:04.84 [6]	0:56.96 [7]	0:45.83 [8]	0:34.84 [8]	0:23.59 [8]	0:11.86 [6]	7.4L	0:34.84	-8
		Jason Taylor		800m	Overall	(0:07.88)	(0:11.13)	(0:10.99)	(0:11.25)	(0:11.73)	(0:11.86)			
7	7	SNIPILLICIOUS	2	68.1	0:07.90	1:05.40 [7]	0:57.50 [8]	0:46.68 [6]	0:35.69 [6]	0:24.22 [7]	0:12.33 [7]	10.7L	0:35.69	-9
		Chris Taylor		1000m	Overall	(0:07.90)	(0:10.82)	(0:10.99)	(0:11.47)	(0:11.89)	(0:12.33)			
8	8	MY ZEBRINKA	8	69.0	0:07.82	1:06.29 [8]	0:58.47 [6]	0:47.59 [5]	0:36.67 [5]	0:25.26 [6]	0:13.08 [8]	15.7L	0:36.67	-5
		Chelsea Jokic		1000m	Overall	(0:07.82)	(0:10.88)	(0:10.92)	(0:11.41)	(0:12.18)	(0:13.08)			

Scratched: Kiseki Man (#3)

NA

Report Created: Sat 13 May 2023 16:27 GMT+10 (Note: Timing is based on position data)

[] Ranking at each section and finish .:-..- No data available at this section

No data available

SCN Saddle cloth number
DNF Did not finish
DNT Did not track





Horse/Jockey Name	Ralphie
Final Rank	1
Fastest Section Time (Section)	0:07.70 (Overall)
Top Speed [km/h] (Section)	69.0 (1000m)
Race State	Finished



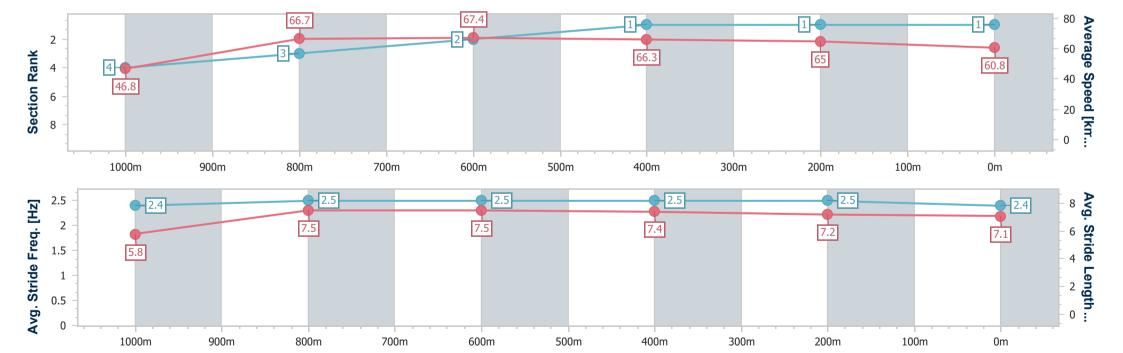
Race 5: HIRSCH & FAIGEN Colts, Geldings & Entires BENCHMARK 58 Handicap - 1100m



13 May 2023 - 14:24

Track Rating: Synthetic, Weather: Fine, Rail Position: True

	041	0	4000	000	000	400	000				
	Section	Overall	1000m	800m	600m	400m	200m				
	Section Times	1:03.47 [1] (0:07.70)	0:55.77 [4] (0:10.87)	0:44.90 [3] (0:10.83)	0:34.07 [2] (0:11.04)	0:23.03 [1] (0:11.15)	0:11.88 [1] (0:11.88)				
Av	verage Speed [km/h]	46.8	66.7	67.4	66.3	65.0	60.8				
	Top Speed [km/h]	62.5	69.0	68.6	67.3	66.7	63.5				
A	vg. Dist. to Rail [m]	4.9	2.9	2.4	3.3	4.0	4.8				
A۱	vg. Stride Freq. [Hz]	2.4	2.5	2.5	2.5	2.5	2.4				
Av	g. Stride Length [m]	5.8	7.5	7.5	7.4	7.2	7.1				



Report Created: Sat 13 May 2023 16:27 GMT+10

[] Ranking at each section and finish

-:--- No data available at this section





Horse/Jockey Name	Pernell
Final Rank	2
Fastest Section Time (Section)	0:07.74 (Overall)
Top Speed [km/h] (Section)	68.3 (600m)
Race State	Finished



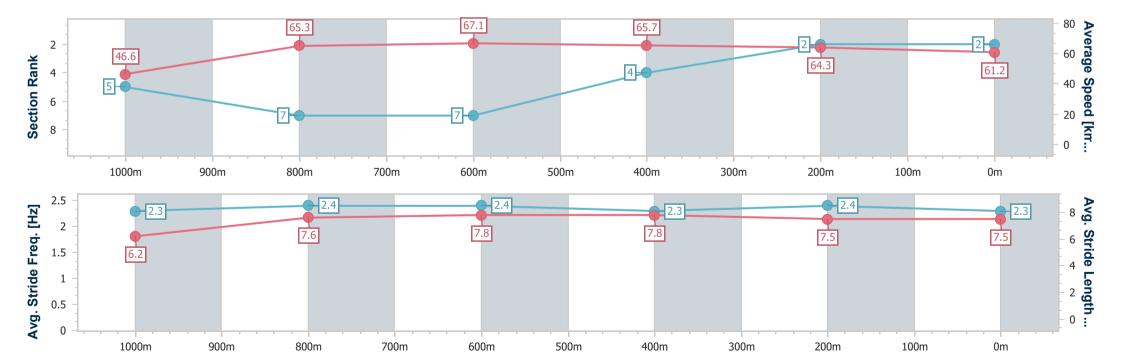
Race 5: HIRSCH & FAIGEN Colts, Geldings & Entires BENCHMARK 58 Handicap - 1100m



13 May 2023 - 14:24

Track Rating: Synthetic, Weather: Fine, Rail Position: True

Section	Overall	1000m	800m	600m	400m	200m
Section Times	1:03.85 [2] (0:07.74)	0:56.11 [5] (0:11.11)	0:45.00 [7] (0:10.84)	0:34.16 [7] (0:11.09)	0:23.07 [4] (0:11.31)	0:11.76 [2] (0:11.76)
Average Speed [km/h]	46.6	65.3	67.1	65.7	64.3	61.2
Top Speed [km/h]	61.0	67.9	67.8	68.3	65.7	63.7
Avg. Dist. to Rail [m]	5.5	3.1	1.8	2.4	5.0	6.7
Avg. Stride Freq. [Hz]	2.3	2.4	2.4	2.3	2.4	2.3
Avg. Stride Length [m]	6.2	7.6	7.8	7.8	7.5	7.5



Report Created: Sat 13 May 2023 16:27 GMT+10

[] Ranking at each section and finish

-:--- No data available at this section





Horse/Jockey Name	Better Than Booze
Final Rank	3
Fastest Section Time (Section)	0:07.53 (Overall)
Top Speed [km/h] (Section)	67.3 (1000m)
Race State	Finished



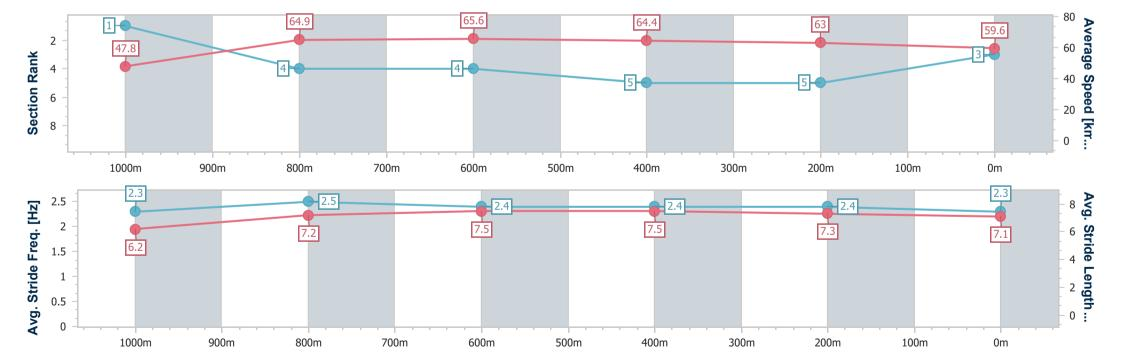
Race 5: HIRSCH & FAIGEN Colts, Geldings & Entires BENCHMARK 58 Handicap - 1100m



13 May 2023 - 14:24

Track Rating: Synthetic, Weather: Fine, Rail Position: True

Section	Overall	1000m	800m	600m	400m	200m				
Section Times	1:04.40 [3] (0:07.53)	0:56.87 [1] (0:11.08)	0:45.79 [4] (0:10.94)	0:34.85 [4] (0:11.26)	0:23.59 [5] (0:11.53)	0:12.06 [5] (0:12.06)				
Average Speed [km/h]	47.8	64.9	65.6	64.4	63.0	59.6				
Top Speed [km/h]	61.8	67.3	66.9	66.7	64.7	62.2				
Avg. Dist. to Rail [m]	1.2	0.5	0.7	1.2	4.5	5.9				
Avg. Stride Freq. [Hz]	2.3	2.5	2.4	2.4	2.4	2.3				
Avg. Stride Length [m]	6.2	7.2	7.5	7.5	7.3	7.1				



Report Created: Sat 13 May 2023 16:27 GMT+10

[] Ranking at each section and finish

-:--- No data available at this section

NA No data available



Page 4/9



Horse/Jockey Name	Old Timing Man
Final Rank	4
Fastest Section Time (Section)	0:07.64 (Overall)
Top Speed [km/h] (Section)	68.5 (1000m)
Race State	Finished



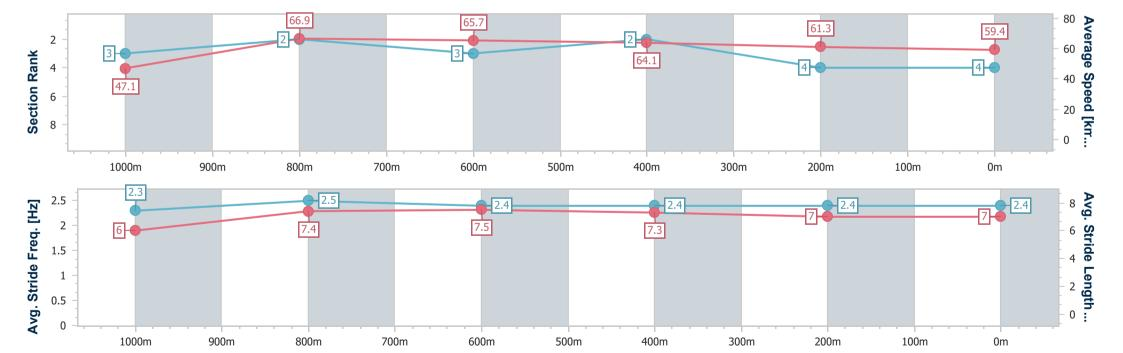
Race 5: HIRSCH & FAIGEN Colts, Geldings & Entires BENCHMARK 58 Handicap - 1100m



13 May 2023 - 14:24

Track Rating: Synthetic, Weather: Fine, Rail Position: True

Section	Overall	1000m	800m	600m	400m	200m
Section Times	1:04.47 [4] (0:07.64)	0:56.83 [3] (0:10.79)	0:46.04 [2] (0:10.94)	0:35.10 [3] (0:11.18)	0:23.92 [2] (0:11.74)	0:12.18 [4] (0:12.18)
Average Speed [km/h]	47.1	66.9	65.7	64.1	61.3	59.4
Top Speed [km/h]	62.8	68.5	66.7	67.6	62.1	61.6
Avg. Dist. to Rail [m]	2.0	1.3	0.8	0.7	0.6	1.6
Avg. Stride Freq. [Hz]	2.3	2.5	2.4	2.4	2.4	2.4
Avg. Stride Length [m]	6.0	7.4	7.5	7.3	7.0	7.0



Report Created: Sat 13 May 2023 16:27 GMT+10

[] Ranking at each section and finish

-:--- No data available at this section





Horse/Jockey Name	Eye Shoot To Win
Final Rank	5
Fastest Section Time (Section)	0:07.58 (Overall)
Top Speed [km/h] (Section)	68.2 (1000m)
Race State	Finished



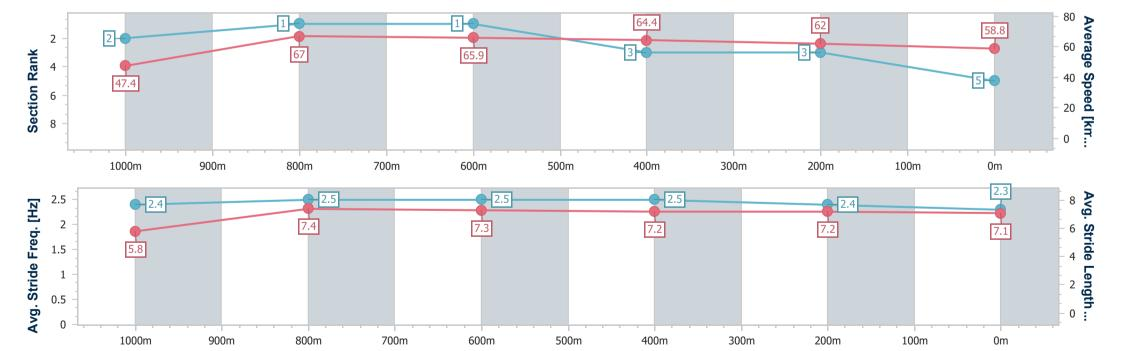
Race 5: HIRSCH & FAIGEN Colts, Geldings & Entires BENCHMARK 58 Handicap - 1100m



13 May 2023 - 14:24

Track Rating: Synthetic, Weather: Fine, Rail Position: True

Section	Overall	1000m	800m	600m	400m	200m
Section Times	1:04.49 [5] (0:07.58)	0:56.91 [2] (0:10.84)	0:46.07 [1] (0:10.96)	0:35.11 [1] (0:11.24)	0:23.87 [3] (0:11.65)	0:12.22 [3] (0:12.22)
Average Speed [km/h]	47.4	67.0	65.9	64.4	62.0	58.8
Top Speed [km/h]	63.2	68.2	66.7	66.6	63.2	60.7
Avg. Dist. to Rail [m]	5.8	3.1	0.7	1.0	2.1	3.1
Avg. Stride Freq. [Hz]	2.4	2.5	2.5	2.5	2.4	2.3
Avg. Stride Length [m]	5.8	7.4	7.3	7.2	7.2	7.1



Report Created: Sat 13 May 2023 16:27 GMT+10

[] Ranking at each section and finish

-:--- No data available at this section





Horse/Jockey Name	Arlizar
Final Rank	6
Fastest Section Time (Section)	0:07.88 (Overall)
Top Speed [km/h] (Section)	68.0 (800m)
Race State	Finished



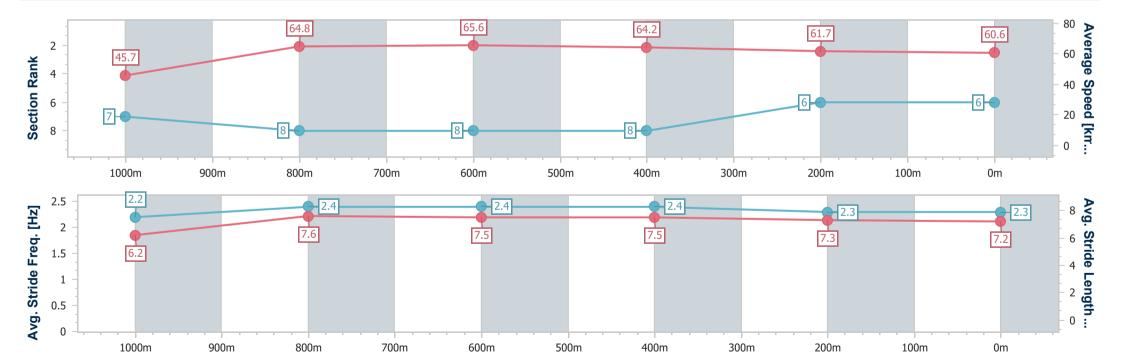
Race 5: HIRSCH & FAIGEN Colts, Geldings & Entires BENCHMARK 58 Handicap - 1100m



13 May 2023 - 14:24

Track Rating: Synthetic, Weather: Fine, Rail Position: True

Section	Overall	1000m	800m	600m	400m	200m
Section Times	1:04.84 [6] (0:07.88)	0:56.96 [7] (0:11.13)	0:45.83 [8] (0:10.99)	0:34.84 [8] (0:11.25)	0:23.59 [8] (0:11.73)	0:11.86 [6] (0:11.86)
Average Speed [km/h]	45.7	64.8	65.6	64.2	61.7	60.6
Top Speed [km/h]	61.1	66.4	68.0	67.5	63.3	63.6
Avg. Dist. to Rail [m]	2.8	0.7	0.6	1.0	2.7	6.5
Avg. Stride Freq. [Hz]	2.2	2.4	2.4	2.4	2.3	2.3
Avg. Stride Length [m]	6.2	7.6	7.5	7.5	7.3	7.2



Report Created: Sat 13 May 2023 16:27 GMT+10

[] Ranking at each section and finish

-:--- No data available at this section

NA No data available



Page 7/9



Horse/Jockey Name	Snipillicious			
Final Rank	7			
Fastest Section Time (Section)	0:07.90 (Overall)			
Top Speed [km/h] (Section)	68.1 (1000m)			
Race State	Finished			



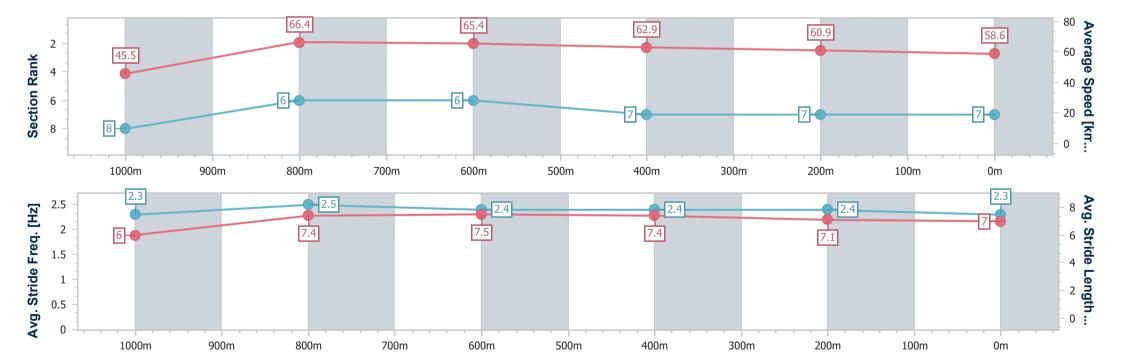
Race 5: HIRSCH & FAIGEN Colts, Geldings & Entires BENCHMARK 58 Handicap - 1100m



13 May 2023 - 14:24

Track Rating: Synthetic, Weather: Fine, Rail Position: True

Section	Overall	1000m	800m	600m	400m	200m
Section Times	1:05.40 [7] (0:07.90)	0:57.50 [8] (0:10.82)	0:46.68 [6] (0:10.99)	0:35.69 [6] (0:11.47)	0:24.22 [7] (0:11.89)	0:12.33 [7] (0:12.33)
Average Speed [km/h]	45.5	66.4	65.4	62.9	60.9	58.6
Top Speed [km/h]	62.9	68.1	66.4	65.6	62.2	60.7
Avg. Dist. to Rail [m]	0.6	0.7	0.5	0.6	2.9	3.5
Avg. Stride Freq. [Hz]	2.3	2.5	2.4	2.4	2.4	2.3
Avg. Stride Length [m]	6.0	7.4	7.5	7.4	7.1	7.0



Report Created: Sat 13 May 2023 16:27 GMT+10

[] Ranking at each section and finish

-:--- No data available at this section

NA No data available



Page 8/9



Horse/Jockey Name	My Zebrinka			
Final Rank	8			
Fastest Section Time (Section)	0:07.82 (Overall)			
Top Speed [km/h] (Section)	69.0 (1000m)			
Race State	Finished			

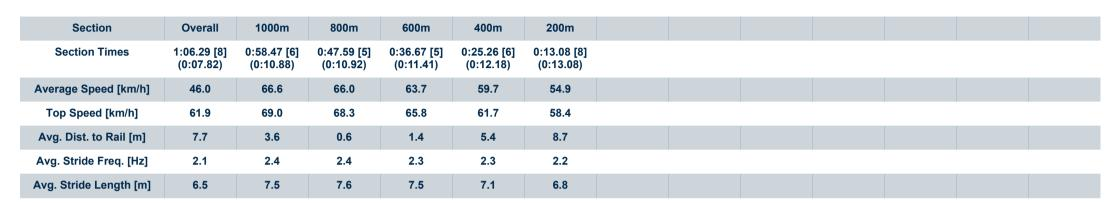


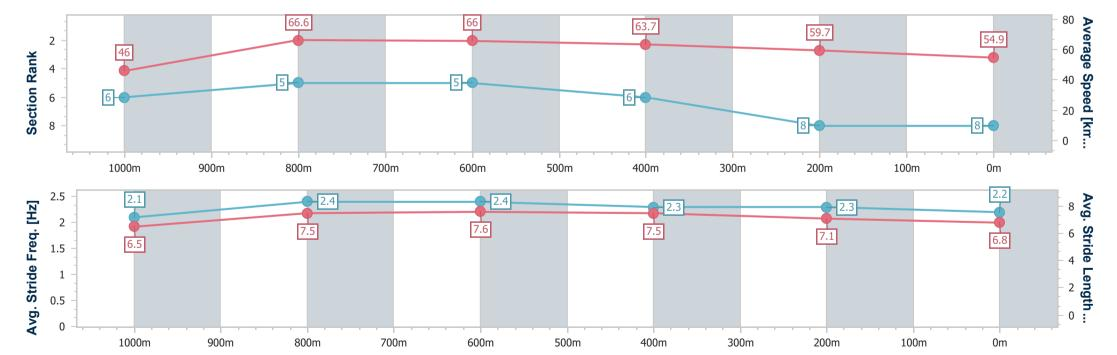
Race 5: HIRSCH & FAIGEN Colts, Geldings & Entires BENCHMARK 58 Handicap - 1100m



13 May 2023 - 14:24

Track Rating: Synthetic, Weather: Fine, Rail Position: True





Report Created: Sat 13 May 2023 16:27 GMT+10

[] Ranking at each section and finish

-:--- No data available at this section

NA No data available



Page 9/9