

Race 7: RACECOURSE VILLAGE Class 4 Handicap - 1200m

05 July 2023 - 16:04



Track Rating: Soft 6, Weather: Overcast, Rail Position: +10m Entire Course

	Section Field						Overall 1:12.13 (0:13.42)	1000m 0:58.71 (0:11.28)	800m 0:47.43 (0:11.75)	600m 0:35.68 (0:11.74)	400m 0:23.94 (0:11.48)	200m 0:12.46 (0:12.46)		Last 600m 0:35.68	
Angela Jones Overall 1000m (0:13.42) (0:11.40) (0:11.62) (0:11.62) (0:11.42) (0:12.46) 2 5 AYAHUASCA 11 65.6 0:11.39 1:12.76 [2] 0:58.67 [6] 0:47.28 [8] 0:35.61 [8] 0:24.06 [6] 0:12.62 [4] 3.72L 0:35.61 +7 Ryan Maloney 800m 1000m (0:14.09) (0:11.39) (0:11.67) (0:11.55) (0:11.44) (0:12.62) 3 8 GAIUS 8 65.3 0:11.27 1:12.79 [3] 0:58.62 [8] 0:47.35 [7] 0:35.57 [9] 0:24.04 [8] 0:12.54 [5] 3.88L 0:35.57 +2 Taylor Marshall 1000m 1000m (0:14.17) (0:11.27) (0:11.78) (0:11.53) (0:11.50) (0:12.54) 4 2 SPELLCATCHER 1 66.1 0:11.37 1:12.85 [4] 0:59.36 [2] 0:47.99 [3] 0:36.19 [3] 0:24.63 [2] 0:12.94 [2] 4.28L 0:36.19 -3 Andrew Mallyon Overall 1000m (0:13.49) (0:11.37) (0:11.80) (0:11.56) (0:11.69) (0:12.94) 5 7 STICK TO YOUR GUNS 13 68.4 0:11.16 1:13.42 [5] 0:59.88 [3] 0:48.72 [1] 0:36.85 [4] 0:25.23 [1] 0:13.32 [3] 7.59L 0:36.97 +3 James Orman 1000m 1000m (0:13.63) (0:11.16) (0:11.75) (0:11.77) (0:11.81) (0:11.32.0) 6 13 RESILENT STAR 6 65.7 0:11.31 1:13.66 [6] 0:59.93 [4] 0:48.62 [4] 0:36.85 [4] 0:25.04 [4] 0:13.20 [6] 8.46L 0:36.85 +2 Samantha Collett 1000m 1000m (0:13.63) (0:11.31) (0:11.77) (0:11.81) (0:11.84) (0:13.20) 7 11 TAIRUA 5 65.9 0:11.33 1:13.57 [7] 0:59.71 [5] 0:48.38 [5] 0:36.58 [5] 0:24.95 [5] 0:12.99 [8] 8.49L 0:36.62 -2 Mark Du Plessis Overall 1000m (0:13.86) (0:11.33) (0:11.80) (0:11.66) (0:11.79) (0:13.17)	Rank	TAB	Horse/Jockey	Barrier									Margin		Distance Travelled [m]
2 5 AYAHUASCA Ryan Maloney 800m 1000m (0:14.09) (0:11.39) (0:11.67) (0:11.67) (0:11.55) (0:11.44) (0:12.62 [4] 3.72L 0:35.61 +7 Ryan Maloney 800m 1000m (0:14.09) (0:14.09) (0:11.39) (0:11.67) (0:11.55) (0:11.44) (0:12.62) 3 8 GAIUS Taylor Marshall 1000m 1000m 1000m (0:14.17) (0:11.27) (0:11.78) (0:11.78) (0:11.53) (0:11.50) (0:12.54 [5] 3.88L 0:35.57 +2 0:35.57 [9] 0:24.04 [8] 0:12.54 [5] 3.88L 0:35.57 +2 0:35.57 [9] 0:24.04 [8] 0:12.54 [5] 3.88L 0:35.57 +2 0:35.57 [9] 0:24.04 [8] 0:12.54 [5] 3.88L 0:35.57 +2 0:35.57 [9] 0:24.04 [8] 0:12.54 [5] 3.88L 0:35.57 +2 0:35.57 [9] 0:24.04 [8] 0:12.54 [5] 3.88L 0:35.57 +2 0:35.57 [9] 0:24.04 [8] 0:12.54 [5] 3.88L 0:35.57 +2 0:35.57 [9] 0:24.04 [8] 0:11.50) (0:11.50) (0:11.50) (0:12.54) 0:12.54 [5] 3.88L 0:35.57 +2 0:36.19 -3 0:36.19 [3] 0:24.63 [2] 0:12.94 [2] 4.28L 0:36.19 -3 0:36.19 [3] 0:24.63 [2] 0:12.94 [2] 4.28L 0:36.19 -3 0:36.19 [3] 0:24.63 [2] 0:12.94 [2] 4.28L 0:36.19 -3 0:36.19 [3] 0:24.63 [2] 0:12.94 [2] 4.28L 0:36.19 -3 0:36.19 [3] 0:24.63 [2] 0:12.94 [2] 4.28L 0:36.19 -3 0:36.19 [3] 0:24.63 [2] 0:12.94 [2] 4.28L 0:36.19 -3 0:36.19 [3] 0:24.63 [2] 0:12.94 [2] 4.28L 0:36.19 -3 0:36.19 [3] 0:24.63 [2] 0:12.94 [2] 4.28L 0:36.19 -3 0:36.19 [3] 0:24.63 [2] 0:12.94 [2] 4.28L 0:36.19 -3 0:36.19 [3] 0:24.63 [2] 0:11.63) 0:11.63) 0:11.63) 0:11.63) 0:12.94 [2] 4.28L 0:36.61 -3 0:36.97	1	15	BLACK ON BEAUTY	3	67.1	0:11.40	1:12.13 [1]	0:58.71 [1]	0:47.31 [2]	0:35.50 [2]	0:23.88 [3]	0:12.46 [1]	1:12.13	0:35.50	
Ryan Maloney 800m 1000m (0:14.09) (0:11.39) (0:11.65) (0:11.55) (0:11.44) (0:12.62)			Angela Jones		Overall	1000m	(0:13.42)	(0:11.40)	(0:11.81)	(0:11.62)	(0:11.42)	(0:12.46)			
3 8 GAIUS Taylor Marshall 8 65.3 0:11.27 0:00m 1:12.79 [3] 0:58.62 [8] 0:47.35 [7] 0:35.57 [9] 0:24.04 [8] 0:12.54 [5] 3.88L 0:35.57 +2 0:35.57 1.2.45 [4] 0:47.35 [7] 0:41.53 (0:11.53) (0:11.50) (0:12.54) 0:35.57 [9] 0:24.04 [8] 0:12.54 [5] 3.88L 0:35.57 +2 0:35.57 1.2.45 [4] 0:59.36 [2] 0:47.99 [3] 0:36.19 [3] 0:24.63 [2] 0:12.94 [2] 4.28L 0:36.19 -3 0:36.19 [3] 0	2	5	AYAHUASCA	11	65.6	0:11.39	1:12.76 [2]	0:58.67 [6]	0:47.28 [8]	0:35.61 [8]	0:24.06 [6]	0:12.62 [4]	3.72L	0:35.61	+7
Taylor Marshall 1000m 1000m (0:14.17) (0:11.27) (0:11.78) (0:11.53) (0:11.50) (0:12.54) 4 2 SPELLCATCHER 1 66.1 0:11.37 1:12.85 [4] 0:59.36 [2] 0:47.99 [3] 0:36.19 [3] 0:24.63 [2] 0:12.94 [2] 4.28L 0:36.19 -3 Andrew Mallyon Overall 1000m (0:13.49) (0:11.37) (0:11.80) (0:11.56) (0:11.69) (0:12.94) 5 7 STICK TO YOUR GUNS 13 68.4 0:11.16 1:13.42 [5] 0:59.88 [3] 0:48.72 [1] 0:36.97 [1] 0:25.23 [1] 0:13.32 [3] 7.59L 0:36.97 +3 James Orman 1000m 1000m (0:13.54) (0:11.16) (0:11.75) (0:11.74) (0:11.94) (0:13.32) 6 13 RESILIENT STAR 6 65.7 0:11.31 1:13.56 [6] 0:59.93 [4] 0:48.62 [4] 0:36.85 [4] 0:25.04 [4] 0:13.20 [6] 8.46L 0:36.85 +2 Samantha Collett 1000m 1000m (0:13.63) (0:11.31) (0:11.77) (0:11.81) (0:11.84) (0:13.20) 7 11 TAIRUA 5 65.9 0:11.33 1:13.57 [7] 0:59.71 [5] 0:48.38 [5] 0:36.58 [5] 0:24.95 [5] 0:12.99 [8] 8.49L 0:36.58 +6 Mark Du Plessis Overall 1000m (0:13.86) (0:11.33) (0:11.30) (0:11.80) (0:11.66) (0:11.69) (0:12.99) 8 14 ENABLER 2 66.4 0:11.18 1:13.66 [8] 0:59.54 [7] 0:48.36 [6] 0:36.62 [6] 0:24.96 [7] 0:13.17 [7] 9.04L 0:36.62 -2 Michael Murphy			Ryan Maloney		800m	1000m	(0:14.09)	(0:11.39)	(0:11.67)	(0:11.55)	(0:11.44)	(0:12.62)			
4 2 SPELLCATCHER 1 66.1 0:11.37 1:12.85 [4] 0:59.36 [2] 0:47.99 [3] 0:36.19 [3] 0:24.63 [2] 0:12.94 [2] 4.28L 0:36.19 3 Andrew Mallyon Overall 1000m (0:13.49) (0:11.37) (0:11.80) (0:11.56) (0:11.69) (0:12.94) 5 7 STICK TO YOUR GUNS 13 68.4 0:11.16 1:13.42 [5] 0:59.88 [3] 0:48.72 [1] 0:36.97 [1] 0:25.23 [1] 0:13.32 [3] 7.59L 0:36.97 +3 James Orman 1000m 1000m (0:13.54) (0:11.16) (0:11.75) (0:11.74) (0:11.91) (0:13.32) 6 13 RESILIENT STAR 6 65.7 0:11.31 1:13.56 [6] 0:59.93 [4] 0:48.62 [4] 0:36.85 [4] 0:25.04 [4] 0:13.20 [6] 8.46L 0:36.85 +2 Samantha Collett 1000m 1000m (0:13.63) (0:11.31) (0:11.77) (0:11.81) (0:11.84) (0:13.20) 7 11 TAIRUA 5 65.9 0:11.33 1:13.57 [7] 0:59.71 [5] 0:48.38 [5] 0:36.58 [5] 0:24.95 [5] 0:12.99 [8] 8.49L 0:36.58 +6 Mark Du Plessis Overall 1000m (0:13.86) (0:11.33) (0:11.80) (0:11.80) (0:11.63) (0:11.96) (0:12.99) 8 14 ENABLER 2 66.4 0:11.18 1:13.66 [8] 0:59.54 [7] 0:48.36 [6] 0:36.62 [6] 0:24.96 [7] 0:13.17 [7] 9.04L 0:36.62 -2 Michael Murphy 1000m 1000m (0:14.12) (0:11.18) (0:11.74) (0:11.66) (0:11.79) (0:13.17)	3	8	GAIUS	8	65.3	0:11.27	1:12.79 [3]	0:58.62 [8]	0:47.35 [7]	0:35.57 [9]	0:24.04 [8]	0:12.54 [5]	3.88L	0:35.57	+2
Andrew Mallyon Overall 1000m (0:13.49) (0:11.37) (0:11.80) (0:11.56) (0:11.69) (0:12.94) 5 7 STICK TO YOUR GUNS 13 68.4 0:11.16 1:13.42 [5] 0:59.88 [3] 0:48.72 [1] 0:36.97 [1] 0:25.23 [1] 0:13.32 [3] 7.59L 0:36.97			Taylor Marshall		1000m	1000m	(0:14.17)	(0:11.27)	(0:11.78)	(0:11.53)	(0:11.50)	(0:12.54)			
5 7 STICK TO YOUR GUNS 13 68.4 0:11.16 1:13.42 [5] 0:59.88 [3] 0:48.72 [1] 0:36.97 [1] 0:25.23 [1] 0:13.32 [3] 7.59L 0:36.97 +3 James Orman 1000m 1000m (0:13.54) (0:11.16) (0:11.75) (0:11.74) (0:11.91) (0:13.32) 6 13 RESILIENT STAR 6 65.7 0:11.31 1:13.56 [6] 0:59.93 [4] 0:48.62 [4] 0:36.85 [4] 0:25.04 [4] 0:13.20 [6] 8.46L 0:36.85 +2 Samantha Collett 1000m 1000m (0:13.63) (0:11.31) (0:11.77) (0:11.81) (0:11.84) (0:13.20) 7 11 TAIRUA 5 65.9 0:11.33 1:13.57 [7] 0:59.71 [5] 0:48.38 [5] 0:36.58 [5] 0:24.95 [5] 0:12.99 [8] 8.49L 0:36.58 +6 Mark Du Plessis Overall 1000m (0:13.86) (0:11.33) (0:11.63) (0:11.66) (0:12.99) 8 14 ENABLER 2 <t< th=""><th>4</th><th>2</th><th>SPELLCATCHER</th><th>1</th><th>66.1</th><th>0:11.37</th><th>1:12.85 [4]</th><th>0:59.36 [2]</th><th>0:47.99 [3]</th><th>0:36.19 [3]</th><th>0:24.63 [2]</th><th>0:12.94 [2]</th><th>4.28L</th><th>0:36.19</th><th>-3</th></t<>	4	2	SPELLCATCHER	1	66.1	0:11.37	1:12.85 [4]	0:59.36 [2]	0:47.99 [3]	0:36.19 [3]	0:24.63 [2]	0:12.94 [2]	4.28L	0:36.19	-3
James Orman 1000m 1000m (0:13.54) (0:11.16) (0:11.75) (0:11.74) (0:11.91) (0:13.32) 6 13 RESILIENT STAR 6 65.7 0:11.31 1:13.56 [6] 0:59.93 [4] 0:48.62 [4] 0:36.85 [4] 0:25.04 [4] 0:13.20 [6] 8.46L 0:36.85 +2 Samantha Collett 1000m 1000m (0:13.63) (0:11.31) (0:11.77) (0:11.81) (0:11.84) (0:13.20) 7 11 TAIRUA 5 65.9 0:11.33 1:13.57 [7] 0:59.71 [5] 0:48.38 [5] 0:36.58 [5] 0:24.95 [5] 0:12.99 [8] 8.49L 0:36.58 +6 Mark Du Plessis Overall 1000m (0:13.86) (0:11.33) (0:11.80) (0:11.63) (0:11.96) (0:12.99) 8 14 ENABLER 2 66.4 0:11.18 1:13.66 [8] 0:59.54 [7] 0:48.36 [6] 0:36.62 [6] 0:24.96 [7] 0:13.17 [7] 9.04L 0:36.62 -2 Michael Murphy 1000m 1000m			Andrew Mallyon		Overall	1000m	(0:13.49)	(0:11.37)	(0:11.80)	(0:11.56)	(0:11.69)	(0:12.94)			
6 13 RESILIENT STAR 6 65.7 0:11.31 1:13.56 [6] 0:59.93 [4] 0:48.62 [4] 0:36.85 [4] 0:25.04 [4] 0:13.20 [6] 8.46L 0:36.85 +2 Samantha Collett 1000m 1000m (0:13.63) (0:11.31) (0:11.77) (0:11.81) (0:11.84) (0:13.20) 7 11 TAIRUA 5 65.9 0:11.33 1:13.57 [7] 0:59.71 [5] 0:48.38 [5] 0:36.58 [5] 0:24.95 [5] 0:12.99 [8] 8.49L 0:36.58 +6 Mark Du Plessis Overall 1000m (0:13.86) (0:11.33) (0:11.80) (0:11.63) (0:11.96) (0:12.99) 8 14 ENABLER 2 66.4 0:11.18 1:13.66 [8] 0:59.54 [7] 0:48.36 [6] 0:36.62 [6] 0:24.96 [7] 0:13.17 [7] 9.04L 0:36.62 -2 Michael Murphy 1000m 1000m (0:14.12) (0:11.18) (0:11.74) (0:11.66) (0:11.79) (0:13.17)	5	7	STICK TO YOUR GUNS	13	68.4	0:11.16	1:13.42 [5]	0:59.88 [3]	0:48.72 [1]	0:36.97 [1]	0:25.23 [1]	0:13.32 [3]	7.59L	0:36.97	+3
Samantha Collett 1000m 1000m (0:13.63) (0:11.31) (0:11.77) (0:11.81) (0:11.84) (0:13.20) 7 11 TAIRUA 5 65.9 0:11.33 1:13.57 [7] 0:59.71 [5] 0:48.38 [5] 0:36.58 [5] 0:24.95 [5] 0:12.99 [8] 8.49L 0:36.58 +6 Mark Du Plessis Overall 1000m (0:13.86) (0:11.33) (0:11.80) (0:11.63) (0:11.96) (0:12.99) 8 14 ENABLER Dichael Murphy 2 66.4 0:11.18 1:13.66 [8] 0:59.54 [7] 0:48.36 [6] 0:36.62 [6] 0:24.96 [7] 0:13.17 [7] 9.04L 0:36.62 -2 Michael Murphy 1000m 1000m (0:14.12) (0:11.18) (0:11.74) (0:11.66) (0:11.79) (0:13.17)			James Orman		1000m	1000m	(0:13.54)	(0:11.16)	(0:11.75)	(0:11.74)	(0:11.91)	(0:13.32)			
7 11 TAIRUA 5 65.9 0:11.33 1:13.57 [7] 0:59.71 [5] 0:48.38 [5] 0:36.58 [5] 0:24.95 [5] 0:12.99 [8] 8.49L 0:36.58 +6 Mark Du Plessis Overall 1000m (0:13.86) (0:11.33) (0:11.80) (0:11.63) (0:11.96) (0:12.99) 8 14 ENABLER 2 66.4 0:11.18 1:13.66 [8] 0:59.54 [7] 0:48.36 [6] 0:36.62 [6] 0:24.96 [7] 0:13.17 [7] 9.04L 0:36.62 -2 Michael Murphy 1000m 1000m (0:14.12) (0:11.18) (0:11.74) (0:11.66) (0:11.79) (0:13.17)	6	13	RESILIENT STAR	6	65.7	0:11.31	1:13.56 [6]	0:59.93 [4]	0:48.62 [4]	0:36.85 [4]	0:25.04 [4]	0:13.20 [6]	8.46L	0:36.85	+2
Mark Du Plessis Overall 1000m (0:13.86) (0:11.33) (0:11.80) (0:11.63) (0:11.96) (0:12.99) 8 14 ENABLER 2 66.4 0:11.18 1:13.66 [8] 0:59.54 [7] 0:48.36 [6] 0:36.62 [6] 0:24.96 [7] 0:13.17 [7] 9.04L 0:36.62 -2 Michael Murphy 1000m 1000m (0:14.12) (0:11.18) (0:11.74) (0:11.66) (0:11.79) (0:13.17)			Samantha Collett		1000m	1000m	(0:13.63)	(0:11.31)	(0:11.77)	(0:11.81)	(0:11.84)	(0:13.20)			
8 14 ENABLER 2 66.4 0:11.18 1:13.66 [8] 0:59.54 [7] 0:48.36 [6] 0:36.62 [6] 0:24.96 [7] 0:13.17 [7] 9.04L 0:36.62 -2 Michael Murphy 1000m 1000m (0:14.12) (0:11.18) (0:11.74) (0:11.66) (0:11.79) (0:13.17)	7	11	TAIRUA	5	65.9	0:11.33	1:13.57 [7]	0:59.71 [5]	0:48.38 [5]	0:36.58 [5]	0:24.95 [5]	0:12.99 [8]	8.49L	0:36.58	+6
Michael Murphy 1000m 1000m (0:14.12) (0:11.18) (0:11.74) (0:11.66) (0:11.79) (0:13.17)			Mark Du Plessis		Overall	1000m	(0:13.86)	(0:11.33)	(0:11.80)	(0:11.63)	(0:11.96)	(0:12.99)			
	8	14	ENABLER	2	66.4	0:11.18	1:13.66 [8]	0:59.54 [7]	0:48.36 [6]	0:36.62 [6]	0:24.96 [7]	0:13.17 [7]	9.04L	0:36.62	-2
9 10 SUPER GORGEOUS 7 65.5 0:11.30 1:13.74 [9] 0:59.50 [9] 0:48.20 [9] 0:36.60 [7] 0:24.98 [9] 0:13.04 [9] 9.49L 0:36.60 -3			Michael Murphy		1000m	1000m	(0:14.12)	(0:11.18)	(0:11.74)	(0:11.66)	(0:11.79)	(0:13.17)			
	9	10	SUPER GORGEOUS	7	65.5	0:11.30	1:13.74 [9]	0:59.50 [9]	0:48.20 [9]	0:36.60 [7]	0:24.98 [9]	0:13.04 [9]	9.49L	0:36.60	-3
Larry Cassidy 1000m 1000m (0:14.24) (0:11.30) (0:11.60) (0:11.62) (0:11.94) (0:13.04)			Larry Cassidy		1000m	1000m	(0:14.24)	(0:11.30)	(0:11.60)	(0:11.62)	(0:11.94)	(0:13.04)			

Scratched: Prime Asset (#9), Menazzi (#1), Quiet Riot (#6), Rich Lister (#12), Chilliwack (#16), Amity Gal (#3), Billy's Bro (#4)

Report Created: Wed 5 July 2023 17:27 GMT+10 (Note: Timing is based on position data)

[] Ranking at each section and finish .:-..- No data available at this section

No data available

NA

SCN Saddle cloth number
DNF Did not finish
DNT Did not track





Horse/Jockey Name	Black On Beauty
Final Rank	1
Fastest Section Time (Section)	0:11.40 (1000m)
Top Speed [km/h] (Section)	67.1 (Overall)
Race State	Finished





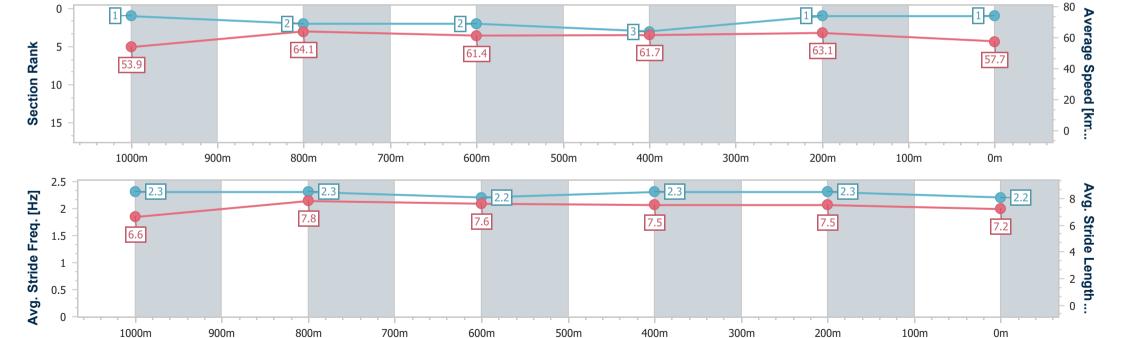
Race 7: RACECOURSE VILLAGE Class 4 Handicap - 1200m

05 July 2023 - 16:04

BRISBANE

Track Rating: Soft 6, Weather: Overcast, Rail Position: +10m Entire $\overline{R\ A\ C\ I\ N\ G\ C\ L\ U\ B}$ Course

Section	Overall	1000m	800m	600m	400m	200m			
Section Times	1:12.13 [1] (0:13.42)	0:58.71 [1] (0:11.40)	0:47.31 [2] (0:11.81)	0:35.50 [2] (0:11.62)	0:23.88 [3] (0:11.42)	0:12.46 [1] (0:12.46)			
Average Speed [km/h]	53.9	64.1	61.4	61.7	63.1	57.7			
Top Speed [km/h]	67.1	65.8	63.3	63.5	63.8	61.7			
Avg. Dist. to Rail [m]	2.9	2.9	1.9	1.1	0.6	2.8			
Avg. Stride Freq. [Hz]	2.3	2.3	2.2	2.3	2.3	2.2			
Avg. Stride Length [m]	6.6	7.8	7.6	7.5	7.5	7.2			



Report Created: Wed 5 July 2023 17:27 GMT+10

[] Ranking at each section and finish

-:--- No data available at this section

NA No data available



Page 2/10



Horse/Jockey Name	Ayahuasca
Final Rank	2
Fastest Section Time (Section)	0:11.39 (1000m)
Top Speed [km/h] (Section)	65.6 (800m)
Race State	Finished



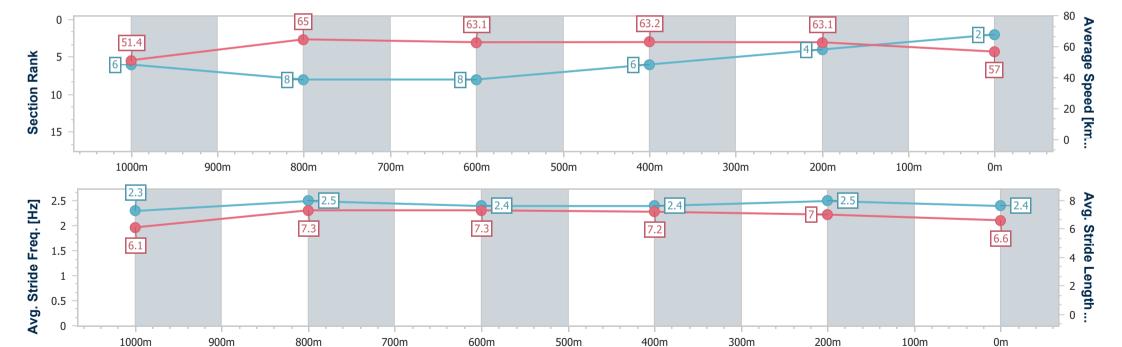
Race 7: RACECOURSE VILLAGE Class 4 Handicap - 1200m

05 July 2023 - 16:04

BRISBANE

Track Rating: Soft 6, Weather: Overcast, Rail Position: +10m Entire $\overline{R\ A\ C\ I\ N\ G\ C\ L\ U\ B}$ Course

Section	Overall	1000m	800m	600m	400m	200m				
Section Times	1:12.76 [2] (0:14.09)	0:58.67 [6] (0:11.39)	0:47.28 [8] (0:11.67)	0:35.61 [8] (0:11.55)	0:24.06 [6] (0:11.44)	0:12.62 [4] (0:12.62)				
Average Speed [km/h]	51.4	65.0	63.1	63.2	63.1	57.0				
Top Speed [km/h]	64.9	65.5	65.6	64.8	65.1	59.7	·	·		
Avg. Dist. to Rail [m]	5.4	5.9	5.4	3.1	5.5	5.0				
Avg. Stride Freq. [Hz]	2.3	2.5	2.4	2.4	2.5	2.4				
Avg. Stride Length [m]	6.1	7.3	7.3	7.2	7.0	6.6				



Report Created: Wed 5 July 2023 17:27 GMT+10

[] Ranking at each section and finish

-:--- No data available at this section

NA No data available



Page 3/10



Horse/Jockey Name	Gaius
Final Rank	3
Fastest Section Time (Section)	0:11.27 (1000m)
Top Speed [km/h] (Section)	65.3 (1000m)
Race State	Finished



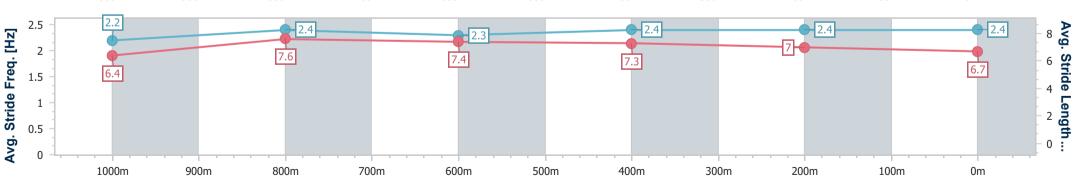
Race 7: RACECOURSE VILLAGE Class 4 Handicap - 1200m

05 July 2023 - 16:04

BRISBANE

Track Rating: Soft 6, Weather: Overcast, Rail Position: +10m Entire RACING CLUB

										Course			
Section	Overall	1000m	800m	600m	400m	200m							
Section Times	1:12.79 [3] (0:14.17)	0:58.62 [8] (0:11.27)	0:47.35 [7] (0:11.78)	0:35.57 [9] (0:11.53)	0:24.04 [8] (0:11.50)	0:12.54 [5] (0:12.54)							
Average Speed [km/h]	51.0	65.0	62.3	63.1	62.6	57.4							
Top Speed [km/h]	64.9	65.3	64.4	63.9	63.9	60.8							
Avg. Dist. to Rail [m]	4.4	3.7	4.0	2.2	2.3	2.1							
Avg. Stride Freq. [Hz]	2.2	2.4	2.3	2.4	2.4	2.4							
Avg. Stride Length [m]	6.4	7.6	7.4	7.3	7.0	6.7							
0 - Section Rank 5 - Section Rank 10 - Section R		7			9		63.1		5	62.6		57.4	Average Speed [km
1000m	900m	800	m	700m	600m	500m	400m	3001	m 2	200m	100m	0m	. —



Report Created: Wed 5 July 2023 17:27 GMT+10

[] Ranking at each section and finish

-:--- No data available at this section

NA No data available



Page 4/10



Horse/Jockey Name	Spellcatcher
Final Rank	4
Fastest Section Time (Section)	0:11.37 (1000m)
Top Speed [km/h] (Section)	66.1 (Overall)
Paca State	Finished





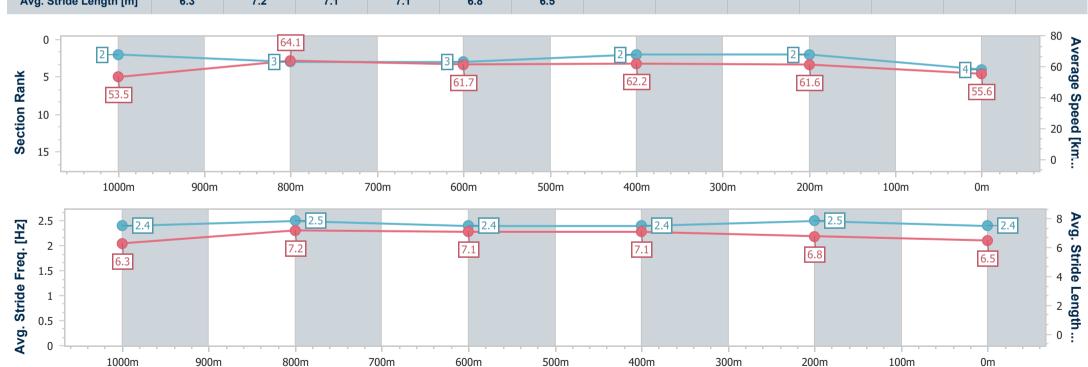
Race 7: RACECOURSE VILLAGE Class 4 Handicap - 1200m

05 July 2023 - 16:04

BRISBANE

Track Rating: Soft 6, Weather: Overcast, Rail Position: +10m Entire $\overline{R\ A\ C\ I\ N\ G\ C\ L\ U\ B}$ Course

Section	Overall	1000m	800m	600m	400m	200m					
Section Times	1:12.85 [4] (0:13.49)	0:59.36 [2] (0:11.37)	0:47.99 [3] (0:11.80)	0:36.19 [3] (0:11.56)	0:24.63 [2] (0:11.69)	0:12.94 [2] (0:12.94)		'	'		
Average Speed [km/h]	53.5	64.1	61.7	62.2	61.6	55.6					
Top Speed [km/h]	66.1	65.9	62.5	63.4	63.2	58.9	·		·		
Avg. Dist. to Rail [m]	0.8	2.4	2.7	1.0	0.5	2.2					
Avg. Stride Freq. [Hz]	2.4	2.5	2.4	2.4	2.5	2.4	·		·		
Avg. Stride Length [m]	6.3	7.2	7.1	7.1	6.8	6.5					



Report Created: Wed 5 July 2023 17:27 GMT+10

[] Ranking at each section and finish

-:--- No data available at this section

NA No data available



Page 5/10



Horse/Jockey Name	Stick To Your Guns
Final Rank	5
Fastest Section Time (Section)	0:11.16 (1000m)
Top Speed [km/h] (Section)	68.4 (1000m)
Race State	Finished



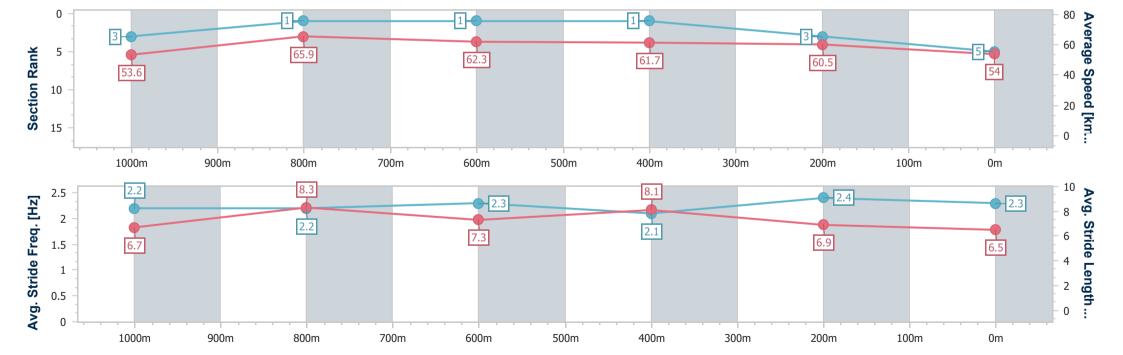
Race 7: RACECOURSE VILLAGE Class 4 Handicap - 1200m

05 July 2023 - 16:04

BRISBANE

Track Rating: Soft 6, Weather: Overcast, Rail Position: +10m Entire $\overline{R\ A\ C\ I\ N\ G\ C\ L\ U\ B}$ Course

Section	Overall	1000m	800m	600m	400m	200m			
Section Times	1:13.42 [5] (0:13.54)	0:59.88 [3] (0:11.16)	0:48.72 [1] (0:11.75)	0:36.97 [1] (0:11.74)	0:25.23 [1] (0:11.91)	0:13.32 [3] (0:13.32)			
Average Speed [km/h]	53.6	65.9	62.3	61.7	60.5	54.0			
Top Speed [km/h]	68.3	68.4	63.9	62.8	62.7	58.1			
Avg. Dist. to Rail [m]	7.4	4.7	3.6	1.3	1.8	2.5			
Avg. Stride Freq. [Hz]	2.2	2.2	2.3	2.1	2.4	2.3			
Avg. Stride Length [m]	6.7	8.3	7.3	8.1	6.9	6.5			



Report Created: Wed 5 July 2023 17:27 GMT+10

[] Ranking at each section and finish

-:--- No data available at this section

NA No data available



Page 6/10



Horse/Jockey Name	Resilient Star
Final Rank	6
Fastest Section Time (Section)	0:11.31 (1000m)
Top Speed [km/h] (Section)	65.7 (1000m)
Paca State	Finished



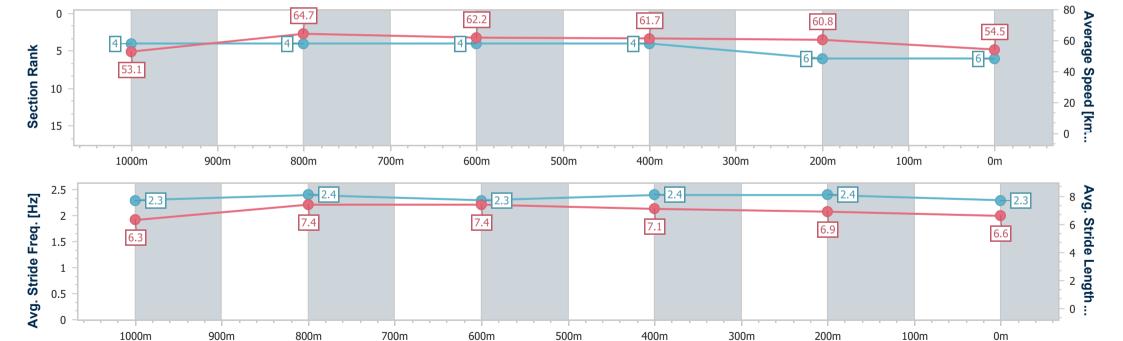
Race 7: RACECOURSE VILLAGE Class 4 Handicap - 1200m

05 July 2023 - 16:04

BRISBANE

Track Rating: Soft 6, Weather: Overcast, Rail Position: +10m Entire $\overline{R\ A\ C\ I\ N\ G\ C\ L\ U\ B}$ Course

Section	Overall	1000m	800m	600m	400m	200m			
Section Times	1:13.56 [6] (0:13.63)	0:59.93 [4] (0:11.31)	0:48.62 [4] (0:11.77)	0:36.85 [4] (0:11.81)	0:25.04 [4] (0:11.84)	0:13.20 [6] (0:13.20)			
Average Speed [km/h]	53.1	64.7	62.2	61.7	60.8	54.5			
Top Speed [km/h]	65.0	65.7	63.3	63.1	63.3	57.7			
Avg. Dist. to Rail [m]	3.6	3.7	3.7	2.2	5.1	4.8			
Avg. Stride Freq. [Hz]	2.3	2.4	2.3	2.4	2.4	2.3			
Avg. Stride Length [m]	6.3	7.4	7.4	7.1	6.9	6.6			



Report Created: Wed 5 July 2023 17:27 GMT+10

[] Ranking at each section and finish

-:--- No data available at this section

NA No data available



Page 7/10



Horse/Jockey Name	Tairua
Final Rank	7
Fastest Section Time (Section)	0:11.33 (1000m)
Top Speed [km/h] (Section)	65.9 (Overall)
Pace State	Finished



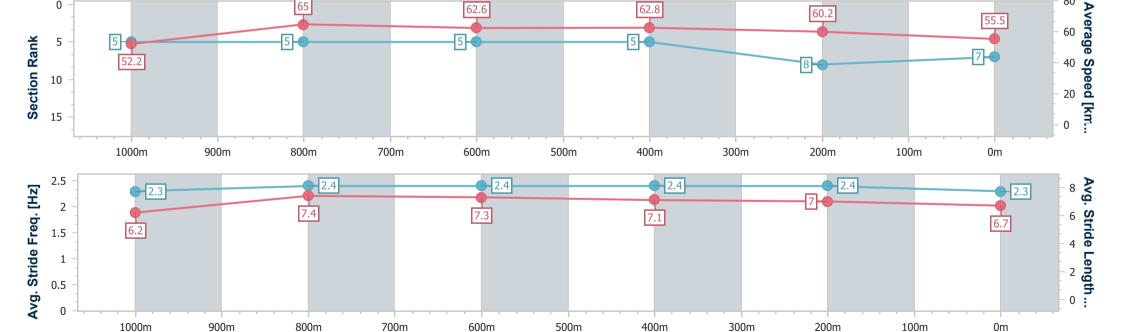
Race 7: RACECOURSE VILLAGE Class 4 Handicap - 1200m

05 July 2023 - 16:04

BRISBANE

Track Rating: Soft 6, Weather: Overcast, Rail Position: +10m Entire $\overline{R\ A\ C\ I\ N\ G\ C\ L\ U\ B}$ Course

Section	Overall	1000m	800m	600m	400m	200m
Section Times	1:13.57 [7] (0:13.86)	0:59.71 [5] (0:11.33)	0:48.38 [5] (0:11.80)	0:36.58 [5] (0:11.63)	0:24.95 [5] (0:11.96)	0:12.99 [8] (0:12.99)
Average Speed [km/h]	52.2	65.0	62.6	62.8	60.2	55.5
Top Speed [km/h]	65.9	65.6	64.3	63.8	62.6	57.9
Avg. Dist. to Rail [m]	3.0	5.0	5.7	3.1	5.2	5.4
Avg. Stride Freq. [Hz]	2.3	2.4	2.4	2.4	2.4	2.3
Avg. Stride Length [m]	6.2	7.4	7.3	7.1	7.0	6.7



Report Created: Wed 5 July 2023 17:27 GMT+10

[] Ranking at each section and finish

-:--- No data available at this section

NA No data available



Page 8/10



Horse/Jockey Name	Enabler
Final Rank	8
Fastest Section Time (Section)	0:11.18 (1000m)
Top Speed [km/h] (Section)	66.4 (1000m)
Race State	Finished



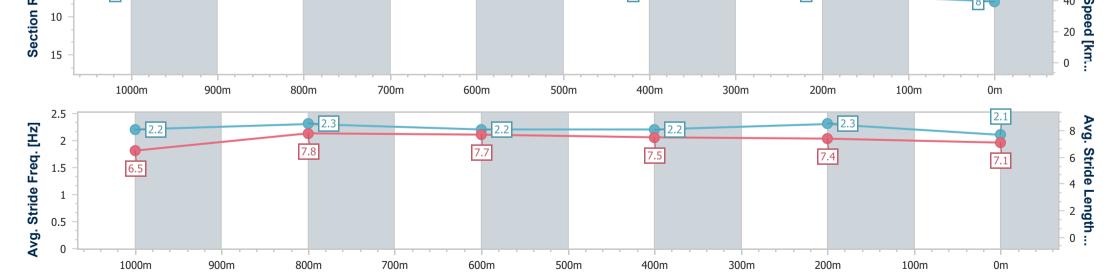
Race 7: RACECOURSE VILLAGE Class 4 Handicap - 1200m

05 July 2023 - 16:04

BRISBANE

Track Rating: Soft 6, Weather: Overcast, Rail Position: +10m Entire \overline{R} A C I N G $\,$ C L U \overline{B} Course

									Course		
Section	Overall	1000m	800m	600m	400m	200m					
Section Times	1:13.66 [8] (0:14.12)	0:59.54 [7] (0:11.18)	0:48.36 [6] (0:11.74)	0:36.62 [6] (0:11.66)	0:24.96 [7] (0:11.79)	0:13.17 [7] (0:13.17)					
Average Speed [km/h]	51.1	65.1	62.2	61.8	61.0	54.7					
Top Speed [km/h]	66.0	66.4	65.1	63.2	63.0	58.4					
Avg. Dist. to Rail [m]	2.0	2.3	2.9	0.6	1.1	1.3					
Avg. Stride Freq. [Hz]	2.2	2.3	2.2	2.2	2.3	2.1					
Avg. Stride Length [m]	6.5	7.8	7.7	7.5	7.4	7.1					
Yus 5 - 51.1		65.	.1		62.2		61.8	7	61	54.7	- 80 A Vera ge



Report Created: Wed 5 July 2023 17:27 GMT+10

[] Ranking at each section and finish

-:--- No data available at this section

NA No data available



Page 9/10



Horse/Jockey Name	Super Gorgeous
Final Rank	9
Fastest Section Time (Section)	0:11.30 (1000m)
Top Speed [km/h] (Section)	65.5 (1000m)
Race State	Finished





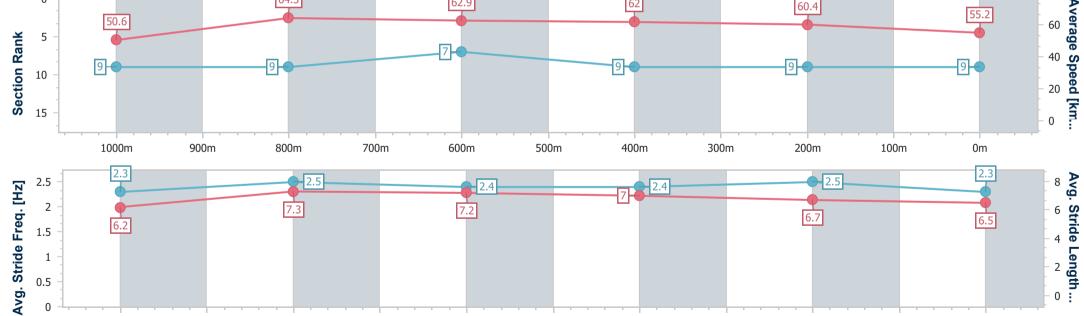
Race 7: RACECOURSE VILLAGE Class 4 Handicap - 1200m

05 July 2023 - 16:04

BRISBANE

Track Rating: Soft 6, Weather: Overcast, Rail Position: +10m Entire $\overline{R\ A\ C\ I\ N\ G\ C\ L\ U\ B}$ Course

Section	Overall	1000m	800m	600m	400m	200m				
Section Times	1:13.74 [9] (0:14.24)	0:59.50 [9] (0:11.30)	0:48.20 [9] (0:11.60)	0:36.60 [7] (0:11.62)	0:24.98 [9] (0:11.94)	0:13.04 [9] (0:13.04)				
Average Speed [km/h]	50.6	64.5	62.9	62.0	60.4	55.2				
Top Speed [km/h]	64.7	65.5	64.5	63.4	61.8	59.4				
Avg. Dist. to Rail [m]	3.4	2.3	2.9	0.8	0.6	1.8				
Avg. Stride Freq. [Hz]	2.3	2.5	2.4	2.4	2.5	2.3				
Avg. Stride Length [m]	6.2	7.3	7.2	7.0	6.7	6.5				



500m

400m

300m

200m

Report Created: Wed 5 July 2023 17:27 GMT+10

900m

800m

700m

600m

1000m

[] Ranking at each section and finish

-:--- No data available at this section

NA No data available



0m

Page 10/10

100m