

Toowoomba QLD Professional

Race 5: BLUE MOUNTAIN HOTEL QTIS Three-Year-Old Maiden Handicap - 1100m

22 July 2023 - 19:28



Track Rating: Good 4, Weather: Fine, Rail Position: True

Section Field		s				Overall 1:07.62 (0:08.31)	1000m 0:59.31 (0:11.37)	800m 0:47.94 (0:11.39)	600m 0:36.55 (0:11.86)	400m 0:24.69 (0:12.17)	200m 0:12.52 (0:12.52)		Last 600m 0:36.55	
Rank	TAE	B Horse/Jockey	Barrier	Top Speed [km/h]	Fastest Section							Margin		Distance Travelled [m]
1	5	HUMAN TOUCH	2	64.7	0:08.31	1:07.62 [1]	0:59.31 [1]	0:47.75 [2]	0:36.23 [3]	0:24.42 [3]	0:12.30 [3]	1:07.62	0:36.23	
		Jake Molloy		1000m	Overall	(0:08.31)	(0:11.56)	(0:11.52)	(0:11.81)	(0:12.12)	(0:12.30)			
2	1	MASTER MAURICE	3	65.5	0:08.33	1:07.65 [2]	0:59.32 [2]	0:47.97 [1]	0:36.54 [2]	0:24.72 [1]	0:12.55 [1]	0.2L	0:36.54	+3
		Nathan Fazackerley		1000m	Overall	(0:08.33)	(0:11.35)	(0:11.43)	(0:11.82)	(0:12.17)	(0:12.55)			
3	16	CHICKA	12	65.9	0:09.15	1:07.73 [3]	0:58.58 [10]	0:47.17 [9]	0:35.59 [9]	0:23.81 [7]	0:11.98 [5]	0.7L	0:35.59	-1
		Nozi Tomizawa		1000m	Overall	(0:09.15)	(0:11.41)	(0:11.58)	(0:11.78)	(0:11.83)	(0:11.98)			
4	4	CRYPTIC VERSE	1	63.6	0:08.53	1:07.78 [4]	0:59.25 [6]	0:47.57 [6]	0:35.98 [5]	0:24.20 [4]	0:12.13 [4]	0.9L	0:35.98	-5
		Anthony Allen		1000m	Overall	(0:08.53)	(0:11.68)	(0:11.59)	(0:11.78)	(0:12.07)	(0:12.13)			
5	6	DUCHESS OF MILAN	8	68.2	0:08.44	1:07.87 [5]	0:59.43 [4]	0:47.87 [3]	0:36.80 [1]	0:24.91 [2]	0:12.66 [2]	1.4L	0:36.80	-5
		Wanderson D'Avila		800m	Overall	(0:08.44)	(0:11.56)	(0:11.07)	(0:11.89)	(0:12.25)	(0:12.66)			
6	3	MORDECAI	7	65.6	0:09.26	1:08.11 [6]	0:58.85 [11]	0:47.42 [11]	0:36.11 [7]	0:24.50 [5]	0:12.10 [6]	2.7L	0:36.11	-6
		Justin Huxtable		1000m	Overall	(0:09.26)	(0:11.43)	(0:11.31)	(0:11.61)	(0:12.40)	(0:12.10)			
7	12	HELEN'S DREAM	5	68.0	0:09.54	1:08.12 [7]	0:58.58 [12]	0:47.27 [12]	0:35.77 [12]	0:24.10 [9]	0:12.09 [7]	2.8L	0:35.77	-1
		Madeleine Wishart		1000m	Overall	(0:09.54)	(0:11.31)	(0:11.50)	(0:11.67)	(0:12.01)	(0:12.09)			
8	13	LADY LETHAN	14	63.8	0:08.63	1:08.89 [8]	1:00.26 [7]	0:48.36 [8]	0:36.75 [10]	0:24.63 [12]	0:12.25 [11]	7.1L	0:36.75	+9
		Sariah Champkin		1000m	Overall	(0:08.63)	(0:11.90)	(0:11.61)	(0:12.12)	(0:12.38)	(0:12.25)			
9	15	TIME FOR JACK	10	63.4	0:08.39	1:09.22 [9]	1:00.83 [3]	0:49.20 [4]	0:37.49 [4]	0:25.58 [6]	0:13.04 [9]	8.9L	0:37.49	+1
		Stacey Callow		1000m	Overall	(0:08.39)	(0:11.63)	(0:11.71)	(0:11.91)	(0:12.54)	(0:13.04)			
10	7	JUST HAPPENED	16	65.2	0:08.70	1:09.44 [10]	1:00.74 [8]	0:49.07 [7]	0:37.30 [8]	0:25.46 [8]	0:13.00 [10]	10.2L	0:37.30	+6
		Adin Thompson		1000m	Overall	(0:08.70)	(0:11.67)	(0:11.77)	(0:11.84)	(0:12.46)	(0:13.00)			

Scratched: Firebird Two (#2), Dolly's A Natural (#10), Red Shiraz (#11), Boom Rapture (#14), Sunny Day (#17)

Report Created: Sat 22 July 2023 20:05 GMT+10 (Note: Timing is based on position data)

[] Ranking at each section and finish .:-..- No data available at this section

NA No data available

SCN Saddle cloth number
DNF Did not finish
DNT Did not track



Page 1/14



Toowoomba QLD Professional

Race 5: BLUE MOUNTAIN HOTEL QTIS Three-Year-Old Maiden Handicap - 1100m

22 July 2023 - 19:28



Track Rating: Good 4, Weather: Fine, Rail Position: True

Section Field		s				Overall 1:07.62 (0:08.31)	1000m 0:59.31 (0:11.37)	800m 0:47.94 (0:11.39)	600m 0:36.55 (0:11.86)	400m 0:24.69 (0:12.17)	200m 0:12.52 (0:12.52)		Last 600m 0:36.55	
Rank	TAE	3 Horse/Jockey	Barrier	Top Speed [km/h]	Fastest Section							Margin		Distance Travelled [m]
11	9	RUIHI	13	65.4	0:08.47	1:10.06 [11]	1:01.59 [5]	0:50.03 [5]	0:38.15 [6]	0:25.90 [10]	0:13.16 [12]	13.7L	0:38.15	+9
		Kenji Yoshida		1000m	Overall	(0:08.47)	(0:11.56)	(0:11.88)	(0:12.25)	(0:12.74)	(0:13.16)			
12	8	LIZA IN LIGHTS	6	63.8	0:09.05	1:10.47 [12]	1:01.42 [9]	0:49.79 [10]	0:38.14 [11]	0:26.26 [11]	0:14.30 [8]	16L	0:38.14	-3
		Alisha Donald		1000m	Overall	(0:09.05)	(0:11.63)	(0:11.65)	(0:11.88)	(0:11.96)	(0:14.30)			

Scratched: Firebird Two (#2), Dolly's A Natural (#10), Red Shiraz (#11), Boom Rapture (#14), Sunny Day (#17)

Report Created: Sat 22 July 2023 20:05 GMT+10 (Note: Timing is based on position data)

[] Ranking at each section and finish:---- No data available at this sectionNA No data available

SCN Saddle cloth number
DNF Did not finish
DNT Did not track





Horse/Jockey Name Final Rank Fastest Section Time (Section) Top Speed [km/h] (Section) Race State Human Touch 1 0:08.31 (Overall) 64.7 (1000m) Finished



Toowoomba QLD Professional

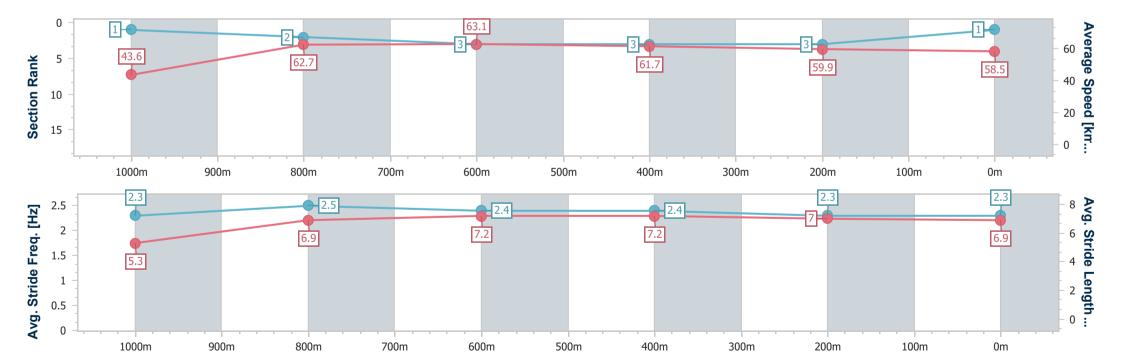
Race 5: BLUE MOUNTAIN HOTEL QTIS Three-Year-Old Maiden

Handicap - 1100m 22 July 2023 - 19:28



Track Rating: Good 4, Weather: Fine, Rail Position: True

Section	Overall	1000m	800m	600m	400m	200m			
Section Times	1:07.62 [1] (0:08.31)	0:59.31 [1] (0:11.56)	0:47.75 [2] (0:11.52)	0:36.23 [3] (0:11.81)	0:24.42 [3] (0:12.12)	0:12.30 [3] (0:12.30)			
Average Speed [km/h]	43.6	62.7	63.1	61.7	59.9	58.5			
Top Speed [km/h]	61.2	64.7	64.4	64.5	61.5	59.3			
Avg. Dist. to Rail [m]	5.3	3.2	2.4	2.5	2.6	5.7			
Avg. Stride Freq. [Hz]	2.3	2.5	2.4	2.4	2.3	2.3			
Avg. Stride Length [m]	5.3	6.9	7.2	7.2	7.0	6.9			



Report Created: Sat 22 July 2023 20:05 GMT+10

[] Ranking at each section and finish

-:--- No data available at this section

NA No data available



Page 3/14



Horse/Jockey Name **Master Maurice Final Rank** 2 0:08.33 (Overall) **Fastest Section Time (Section)** Top Speed [km/h] (Section) 65.5 (1000m) Race State Finished

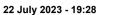


Toowoomba QLD Professional

Race 5: BLUE MOUNTAIN HOTEL QTIS Three-Year-Old Maiden

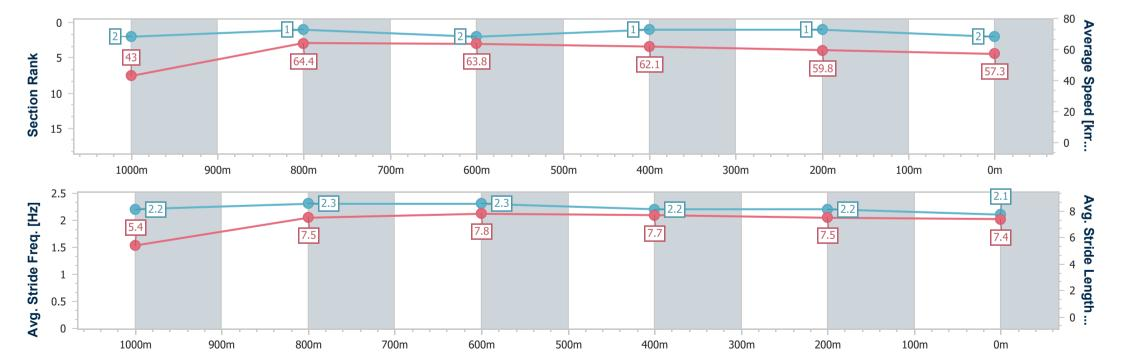
Track Rating: Good 4, Weather: Fine, Rail Position: True

Handicap - 1100m





Section	Overall	1000m	800m	600m	400m	200m				
Section Times	1:07.65 [2] (0:08.33)	0:59.32 [2] (0:11.35)	0:47.97 [1] (0:11.43)	0:36.54 [2] (0:11.82)	0:24.72 [1] (0:12.17)	0:12.55 [1] (0:12.55)				
Average Speed [km/h]	43.0	64.4	63.8	62.1	59.8	57.3				
Top Speed [km/h]	61.2	65.5	64.3	64.5	61.3	58.9				
Avg. Dist. to Rail [m]	6.4	4.8	3.1	3.8	2.8	4.7				
Avg. Stride Freq. [Hz]	2.2	2.3	2.3	2.2	2.2	2.1				
Avg. Stride Length [m]	5.4	7.5	7.8	7.7	7.5	7.4				



Report Created: Sat 22 July 2023 20:05 GMT+10

[] Ranking at each section and finish

No data available at this section

NA No data available

-0----





Horse/Jockey Name Chicka Final Rank 3 Fastest Section Time (Section) Top Speed [km/h] (Section) 65.9 (1000m) Race State Finished



Toowoomba QLD Professional

Race 5: BLUE MOUNTAIN HOTEL QTIS Three-Year-Old Maiden

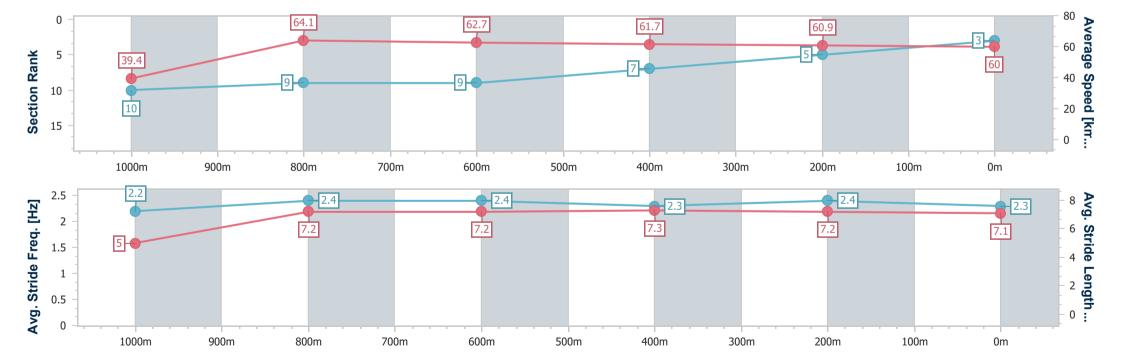
TAIN HOTEL QTIS Three-Year-Old Maiden
Handicap - 1100m

22 July 2023 - 19:28



Track Rating: Good 4, Weather: Fine, Rail Position: True

Section	Overall	1000m	800m	600m	400m	200m			
Section Times	1:07.73 [3] (0:09.15)	0:58.58 [10] (0:11.41)	0:47.17 [9] (0:11.58)	0:35.59 [9] (0:11.78)	0:23.81 [7] (0:11.83)	0:11.98 [5] (0:11.98)			
Average Speed [km/h]	39.4	64.1	62.7	61.7	60.9	60.0			
Top Speed [km/h]	62.8	65.9	63.9	63.4	61.4	61.4			
Avg. Dist. to Rail [m]	11.0	5.8	2.3	1.7	0.5	2.5			
Avg. Stride Freq. [Hz]	2.2	2.4	2.4	2.3	2.4	2.3			
Avg. Stride Length [m]	5.0	7.2	7.2	7.3	7.2	7.1			



Report Created: Sat 22 July 2023 20:05 GMT+10

[] Ranking at each section and finish

-:--- No data available at this section

NA No data available



Page 5/14



Horse/Jockey Name Cryptic Verse Final Rank 4 Fastest Section Time (Section) 0:08.53 (Overall) Top Speed [km/h] (Section) 63.6 (1000m) Race State Finished



Toowoomba QLD Professional

Race 5: BLUE MOUNTAIN HOTEL QTIS Three-Year-Old Maiden

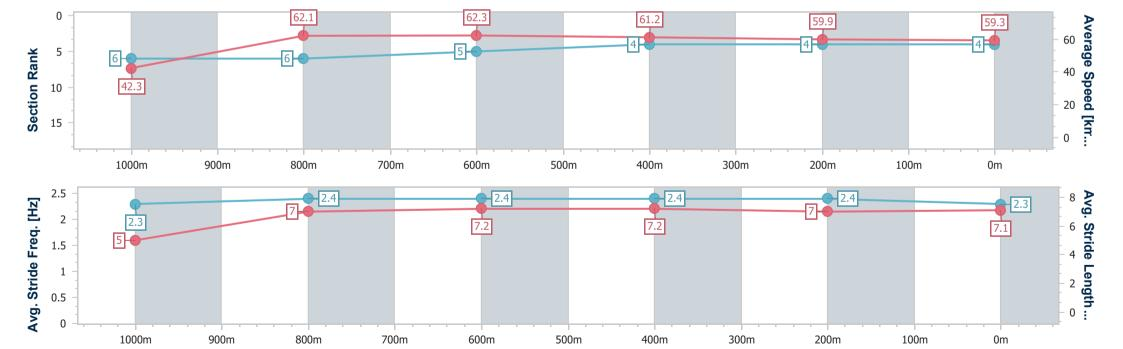
Handicap - 1100m



22 July 2023 - 19:28

Track Rating: Good 4, Weather: Fine, Rail Position: True

Section	Overall	1000m	800m	600m	400m	200m
Section Times	1:07.78 [4] (0:08.53)	0:59.25 [6] (0:11.68)	0:47.57 [6] (0:11.59)	0:35.98 [5] (0:11.78)	0:24.20 [4] (0:12.07)	0:12.13 [4] (0:12.13)
Average Speed [km/h]	42.3	62.1	62.3	61.2	59.9	59.3
Top Speed [km/h]	58.6	63.6	63.0	62.9	61.8	59.7
Avg. Dist. to Rail [m]	2.6	2.2	1.0	0.4	1.0	3.3
Avg. Stride Freq. [Hz]	2.3	2.4	2.4	2.4	2.4	2.3
Avg. Stride Length [m]	5.0	7.0	7.2	7.2	7.0	7.1



Report Created: Sat 22 July 2023 20:05 GMT+10

[] Ranking at each section and finish

-:--.- No data available at this section

No data available

NA

data processed by TRIPLESDATA



Horse/Jockey Name Duchess Of Milan Final Rank 5 Fastest Section Time (Section) Top Speed [km/h] (Section) Race State Duchess Of Milan 6 68.2 (800m) Finished



Toowoomba QLD Professional

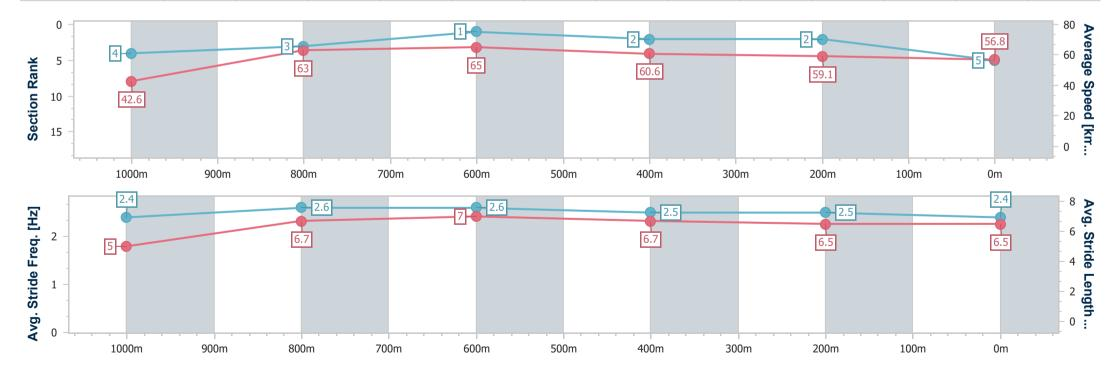
Race 5: BLUE MOUNTAIN HOTEL QTIS Three-Year-Old Maiden

Handicap - 1100m 22 July 2023 - 19:28



Track Rating: Good 4, Weather: Fine, Rail Position: True

Section	Overall	1000m	800m	600m	400m	200m					
Section Times	1:07.87 [5] (0:08.44)	0:59.43 [4] (0:11.56)	0:47.87 [3] (0:11.07)	0:36.80 [1] (0:11.89)	0:24.91 [2] (0:12.25)	0:12.66 [2] (0:12.66)				'	
Average Speed [km/h]	42.6	63.0	65.0	60.6	59.1	56.8					
Top Speed [km/h]	62.8	64.5	68.2	63.3	60.1	57.4			·	·	
Avg. Dist. to Rail [m]	7.7	3.9	0.4	0.6	1.6	2.3					
Avg. Stride Freq. [Hz]	2.4	2.6	2.6	2.5	2.5	2.4					
Avg. Stride Length [m]	5.0	6.7	7.0	6.7	6.5	6.5					



Report Created: Sat 22 July 2023 20:05 GMT+10

[] Ranking at each section and finish

-:--- No data available at this section

NA No data available



Page 7/14



Horse/Jockey Name Mordecai Final Rank 6 Fastest Section Time (Section) 0:09.26 (Overall) Top Speed [km/h] (Section) 65.6 (1000m) Race State Finished



Toowoomba QLD Professional

Race 5: BLUE MOUNTAIN HOTEL QTIS Three-Year-Old Maiden

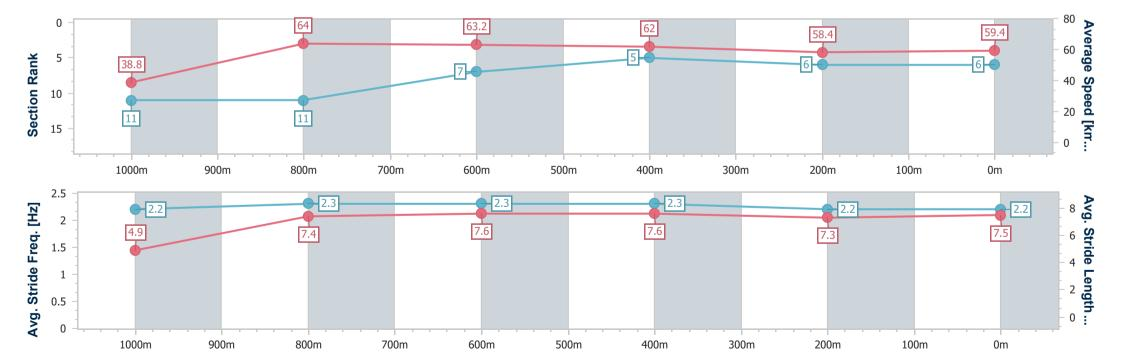
Handicap - 1100m

22 July 2023 - 19:28



Track Rating: Good 4, Weather: Fine, Rail Position: True

Section	Overall	1000m	800m	600m	400m	200m			
Section Times	1:08.11 [6] (0:09.26)	0:58.85 [11] (0:11.43)	0:47.42 [11] (0:11.31)	0:36.11 [7] (0:11.61)	0:24.50 [5] (0:12.40)	0:12.10 [6] (0:12.10)			
Average Speed [km/h]	38.8	64.0	63.2	62.0	58.4	59.4			
Top Speed [km/h]	62.8	65.6	63.9	64.6	59.6	59.9			
Avg. Dist. to Rail [m]	11.3	6.2	1.6	0.5	1.5	4.2			
Avg. Stride Freq. [Hz]	2.2	2.3	2.3	2.3	2.2	2.2			
Avg. Stride Length [m]	4.9	7.4	7.6	7.6	7.3	7.5			



Report Created: Sat 22 July 2023 20:05 GMT+10

[] Ranking at each section and finish

-:--- No data available at this section **NA** No data available



Page 8/14



Horse/Jockey Name Helen's Dream 7 **Final Rank** 0:09.54 (Overall) **Fastest Section Time (Section)** Top Speed [km/h] (Section) 68.0 (1000m) Race State Finished



Toowoomba QLD Professional

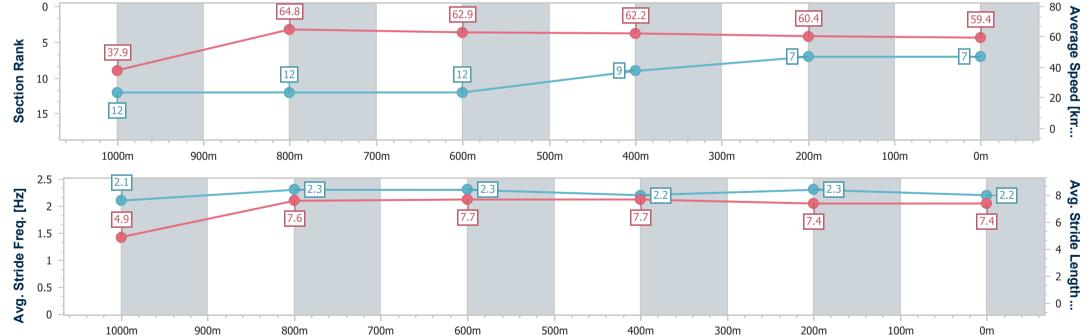
Race 5: BLUE MOUNTAIN HOTEL QTIS Three-Year-Old Maiden

Handicap - 1100m 22 July 2023 - 19:28



Track Rating: Good 4, Weather: Fine, Rail Position: True

Section	Overall	1000m	800m	600m	400m	200m
Section Times	1:08.12 [7] (0:09.54)	0:58.58 [12] (0:11.31)	0:47.27 [12] (0:11.50)	0:35.77 [12] (0:11.67)	0:24.10 [9] (0:12.01)	0:12.09 [7] (0:12.09)
Average Speed [km/h]	37.9	64.8	62.9	62.2	60.4	59.4
Top Speed [km/h]	60.6	68.0	63.9	64.0	61.2	60.2
Avg. Dist. to Rail [m]	7.8	6.1	1.4	1.4	1.8	2.1
Avg. Stride Freq. [Hz]	2.1	2.3	2.3	2.2	2.3	2.2
Avg. Stride Length [m]	4.9	7.6	7.7	7.7	7.4	7.4



Report Created: Sat 22 July 2023 20:05 GMT+10

[] Ranking at each section and finish

No data available at this section -0----No data available

NA





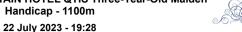
Horse/Jockey Name Lady Lethan **Final Rank** 8 **Fastest Section Time (Section)** 0:08.63 (Overall) Top Speed [km/h] (Section) 63.8 (1000m) Race State Finished



Toowoomba QLD Professional

Race 5: BLUE MOUNTAIN HOTEL QTIS Three-Year-Old Maiden

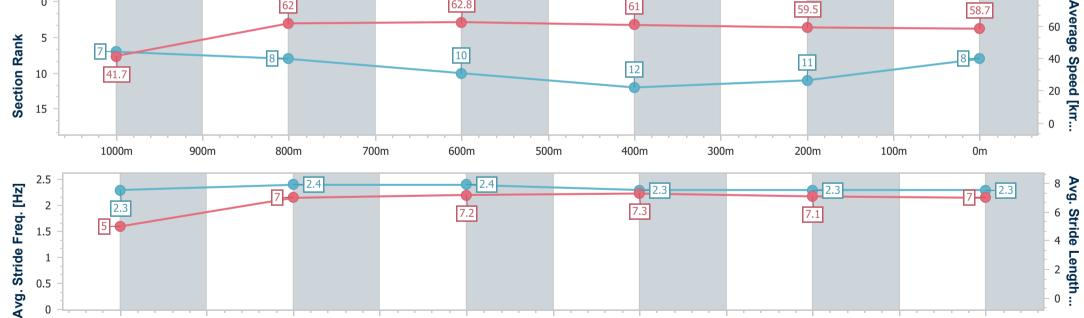
Handicap - 1100m





Track Rating: Good 4, Weather: Fine, Rail Position: True

Section	Overall	1000m	800m	600m	400m	200m				
Section Times	1:08.89 [8] (0:08.63)	1:00.26 [7] (0:11.90)	0:48.36 [8] (0:11.61)	0:36.75 [10] (0:12.12)	0:24.63 [12] (0:12.38)	0:12.25 [11] (0:12.25)				
Average Speed [km/h]	41.7	62.0	62.8	61.0	59.5	58.7				
Top Speed [km/h]	61.1	63.8	63.7	63.2	60.4	59.7				
Avg. Dist. to Rail [m]	12.2	8.0	3.8	5.1	6.3	8.1				
Avg. Stride Freq. [Hz]	2.3	2.4	2.4	2.3	2.3	2.3				
Avg. Stride Length [m]	5.0	7.0	7.2	7.3	7.1	7.0				



500m

400m

300m

200m

Report Created: Sat 22 July 2023 20:05 GMT+10

900m

800m

700m

600m

1000m

[] Ranking at each section and finish

No data available at this section -:----

No data available NA



0m

Page 10/14

100m



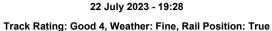
Horse/Jockey Name Time For Jack Final Rank 9 Fastest Section Time (Section) Top Speed [km/h] (Section) 63.4 (1000m) Race State Finished



Toowoomba QLD Professional

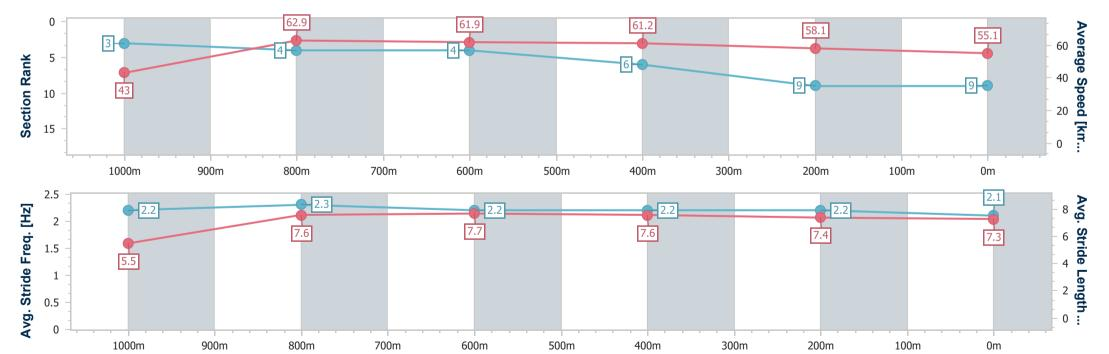
Race 5: BLUE MOUNTAIN HOTEL QTIS Three-Year-Old Maiden

Handicap - 1100m





Section	Overall	1000m	800m	600m	400m	200m			
Section Times	1:09.22 [9] (0:08.39)	1:00.83 [3] (0:11.63)	0:49.20 [4] (0:11.71)	0:37.49 [4] (0:11.91)	0:25.58 [6] (0:12.54)	0:13.04 [9] (0:13.04)			
Average Speed [km/h]	43.0	62.9	61.9	61.2	58.1	55.1			
Top Speed [km/h]	62.0	63.4	63.1	62.8	59.5	58.1			
Avg. Dist. to Rail [m]	9.6	5.3	2.1	2.5	3.0	3.0			
Avg. Stride Freq. [Hz]	2.2	2.3	2.2	2.2	2.2	2.1			
Avg. Stride Length [m]	5.5	7.6	7.7	7.6	7.4	7.3			



Report Created: Sat 22 July 2023 20:05 GMT+10

[] Ranking at each section and finish

-:--- No data available at this section

NA No data available



Page 11/14



Horse/Jockey Name Just Happened Final Rank 10 Fastest Section Time (Section) 0:08.70 (Overall) Top Speed [km/h] (Section) 65.2 (1000m) Race State Finished



Toowoomba QLD Professional

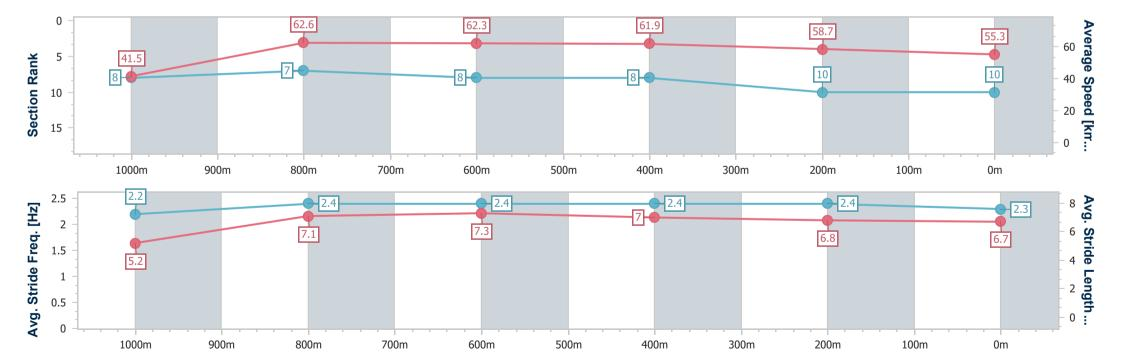
Race 5: BLUE MOUNTAIN HOTEL QTIS Three-Year-Old Maiden

HAIN HOTEL QTIS Three-Year-Old Maiden Handicap - 1100m 22 July 2023 - 19:28



Track Rating: Good 4, Weather: Fine, Rail Position: True

Section	Overall	1000m	800m	600m	400m	200m			
Section Times	1:09.44 [10] (0:08.70)	1:00.74 [8] (0:11.67)	0:49.07 [7] (0:11.77)	0:37.30 [8] (0:11.84)	0:25.46 [8] (0:12.46)	0:13.00 [10] (0:13.00)			
Average Speed [km/h]	41.5	62.6	62.3	61.9	58.7	55.3			
Top Speed [km/h]	58.1	65.2	62.9	63.2	60.7	57.3			
Avg. Dist. to Rail [m]	12.1	5.6	4.5	3.8	4.6	6.8			
Avg. Stride Freq. [Hz]	2.2	2.4	2.4	2.4	2.4	2.3			
Avg. Stride Length [m]	5.2	7.1	7.3	7.0	6.8	6.7			



Report Created: Sat 22 July 2023 20:05 GMT+10

[] Ranking at each section and finish

-:--- No data available at this section

NA No data available



Page 12/14



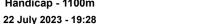
Horse/Jockey Name Ruihi **Final Rank** 11 **Fastest Section Time (Section)** 0:08.47 (Overall) Top Speed [km/h] (Section) 65.4 (1000m) Race State Finished



Toowoomba QLD Professional

Race 5: BLUE MOUNTAIN HOTEL QTIS Three-Year-Old Maiden

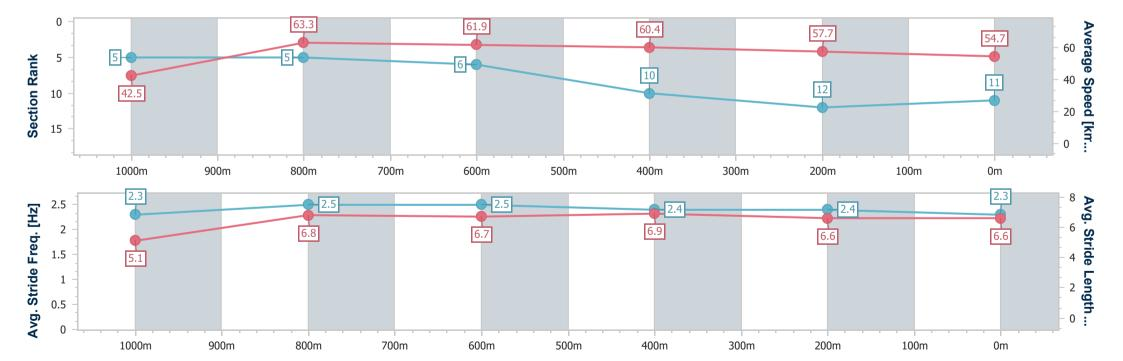
Handicap - 1100m





Track Rating: Good 4, Weather: Fine, Rail Position: True

Section	Overall	1000m	800m	600m	400m	200m
Section Times	1:10.06 [11] (0:08.47)	1:01.59 [5] (0:11.56)	0:50.03 [5] (0:11.88)	0:38.15 [6] (0:12.25)	0:25.90 [10] (0:12.74)	0:13.16 [12] (0:13.16)
Average Speed [km/h]	42.5	63.3	61.9	60.4	57.7	54.7
Top Speed [km/h]	61.3	65.4	63.5	63.2	59.8	56.4
Avg. Dist. to Rail [m]	8.4	5.6	5.3	5.3	5.4	5.2
Avg. Stride Freq. [Hz]	2.3	2.5	2.5	2.4	2.4	2.3
Avg. Stride Length [m]	5.1	6.8	6.7	6.9	6.6	6.6



Report Created: Sat 22 July 2023 20:05 GMT+10

[] Ranking at each section and finish

No data available at this section -0----

NA No data available



Page 13/14



Horse/Jockey Name Liza In Lights Final Rank 12 Fastest Section Time (Section) Top Speed [km/h] (Section) Race State Liza In Lights 62 63.8 (1000m) Finished



Toowoomba QLD Professional

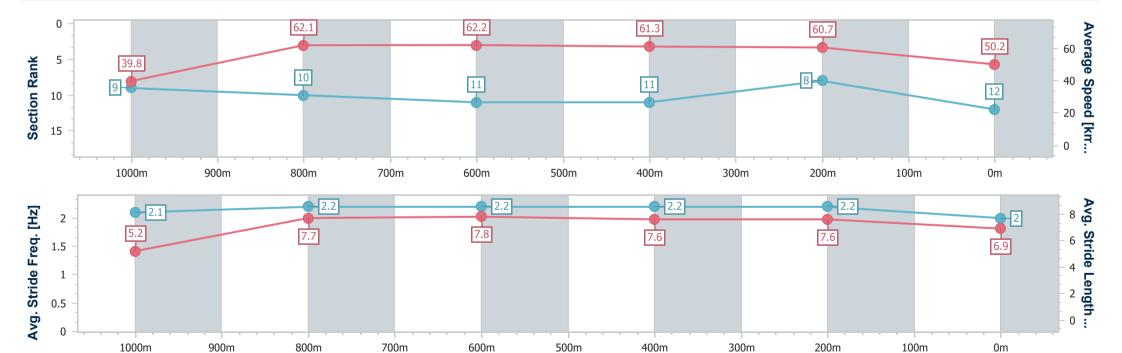
Race 5: BLUE MOUNTAIN HOTEL QTIS Three-Year-Old Maiden

TAIN HOTEL QTIS Three-Year-Old Maiden Handicap - 1100m 22 July 2023 - 19:28



Track Rating: Good 4, Weather: Fine, Rail Position: True

Section	Overall	1000m	800m	600m	400m	200m
Section Times	1:10.47 [12] (0:09.05)	1:01.42 [9] (0:11.63)	0:49.79 [10] (0:11.65)	0:38.14 [11] (0:11.88)	0:26.26 [11] (0:11.96)	0:14.30 [8] (0:14.30)
Average Speed [km/h]	39.8	62.1	62.2	61.3	60.7	50.2
Top Speed [km/h]	60.7	63.8	63.1	62.4	61.7	59.1
Avg. Dist. to Rail [m]	5.9	1.8	1.3	2.2	1.7	2.4
Avg. Stride Freq. [Hz]	2.1	2.2	2.2	2.2	2.2	2.0
Avg. Stride Length [m]	5.2	7.7	7.8	7.6	7.6	6.9



Report Created: Sat 22 July 2023 20:05 GMT+10

[] Ranking at each section and finish

-:--- No data available at this section

NA No data available



Page 14/14