

Race 4: Skypoint Race To The Top QTIS Three-Years-Old Maiden Handicap - 1200m 19 August 2023 - 14:20



Track Rating: Synthetic, Weather: Fine, Rail Position: True

Rank TAB Horse/Jockey Barrie Top Speed Fastest Fas	Section Field		s				Overall 1:11.11 (0:13.14)	1000m 0:57.97 (0:10.84)	800m 0:47.13 (0:11.32)	600m 0:35.81 (0:11.46)	400m 0:24.35 (0:11.84)	200m 0:12.51 (0:12.51)		Last 600m 0:35.81	
Emily Lang 800m 800m (0:13.58) (0:11.19) (0:11.11) (0:11.46) (0:11.63) (0:12.14) 2 5 SHE IS ALL MAGIC 10 68.3 0:10.84 1:11.12 [2] 0:57.98 [1] 0:47.14 [1] 0:35.82 [1] 0:24.36 [1] 0:12.52 [1] 0.1L 0:35.82 -3 100 VELVET 7 67.4 0:11.00 1:12.13 [3] 0:58.77 [2] 0:47.77 [2] 0:36.74 [2] 0:25.27 [2] 0:13.12 [3] 5.9L 0:36.74 -2 12 12 12 12 12 12 12 12 12 12 12 12 12	Rank	TAE	3 Horse/Jockey	Barrier									Margin		
2 5 SHE IS ALL MAGIC Jag Guthmann-Chester 1000m 1000m	1	4	IN MOTION	4	66.7	0:11.11	1:11.11 [1]	0:57.53 [3]	0:46.34 [3]	0:35.23 [3]	0:23.77 [3]	0:12.14 [2]	1:11.11	0:35.23	
Jag Guthmann-Chester 1000m 1000m (0:13.14) (0:10.84) (0:11.32) (0:11.46) (0:11.84) (0:12.52) 3			Emily Lang		800m	800m	(0:13.58)	(0:11.19)	(0:11.11)	(0:11.46)	(0:11.63)	(0:12.14)			
3 10 VELVET 7 67.4 0:11.00 1:12.13 [3] 0:58.77 [2] 0:47.77 [2] 0:36.74 [2] 0:25.27 [2] 0:13.12 [3] 5.9L 0:36.74 -2 Jai Williams 800m 1000m (0:13.36) (0:11.00) (0:11.03) (0:11.47) (0:12.15) (0:13.12) 4 9 SNAG DA BEANS 5 67.7 0:10.92 1:12.65 [4] 0:58.69 [7] 0:47.77 [5] 0:36.56 [4] 0:24.82 [4] 0:12.54 [4] 8.9L 0:36.56 +4 Andrew Spinks 1000m 1000m (0:13.96) (0:10.92) (0:11.21) (0:11.74) (0:12.28) (0:12.54) 5 3 WEEKEND ARTIST 9 65.8 0:11.12 1:12.71 [5] 0:58.48 [8] 0:47.36 [8] 0:36.18 [8] 0:24.68 [6] 0:12.38 [6] 9.2L 0:36.18 -1 Casey Waddell 800m 1000m (0:14.23) (0:11.12) (0:11.18) (0:11.50) (0:12.30) (0:12.38) 6 7 CONSIDER IT READY 2 67.3 0:11.13 1:12.87 [6] 0:59.10 [4] 0:47.97 [6] 0:36.76 [5] 0:24.99 [5] 0:12.63 [5] 10L 0:36.76 +0 Anthony Allen 1000m 1000m (0:13.77) (0:11.13) (0:11.21) (0:11.77) (0:12.36) (0:12.63) 7 1 BETTER THAN LOVE 6 66.0 0:11.09 1:12.93 [7] 0:58.59 [9] 0:47.47 [9] 0:36.38 [9] 0:24.87 [8] 0:12.46 [7] 10.2L 0:36.38 -6 Noel Callow 1000m 800m (0:14.34) (0:11.12) (0:11.09) (0:11.51) (0:12.41) (0:12.46) 8 2 FAMILY BONDING 1 67.3 0:11.03 1:13.48 [8] 0:59.59 [5] 0:48.56 [7] 0:37.25 [6] 0:25.43 [7] 0:13.00 [8] 13.2L 0:37.25 -4 Micheal Hellyer 1000m 1000m (0:13.89) (0:11.03) (0:11.31) (0:11.82) (0:12.43) (0:13.72 [9] 17.7L 0:37.92 +3	2	5	SHE IS ALL MAGIC	10	68.3	0:10.84	1:11.12 [2]	0:57.98 [1]	0:47.14 [1]	0:35.82 [1]	0:24.36 [1]	0:12.52 [1]	0.1L	0:35.82	-3
SAME			Jag Guthmann-Chester		1000m	1000m	(0:13.14)	(0:10.84)	(0:11.32)	(0:11.46)	(0:11.84)	(0:12.52)			
4 9 SNAG DA BEANS Andrew Spinks 5 67.7 0:10.92 1:12.65 [4] 0:58.69 [7] 0:47.77 [5] 0:36.56 [4] 0:24.82 [4] 0:12.54 [4] 8.9L 0:36.56 +4 Andrew Spinks 1000m 1000m (0:13.96) (0:10.92) (0:11.21) (0:11.74) (0:12.28) (0:12.54) 5 3 WEEKEND ARTIST 9 65.8 0:11.12 1:12.71 [5] 0:58.48 [8] 0:47.36 [8] 0:36.18 [8] 0:24.68 [6] 0:12.38 [6] 9.2L 0:36.18 -1 Casey Waddell 800m 1000m (0:14.23) (0:11.12) (0:11.18) (0:11.50) (0:12.30) (0:12.38) 6 7 CONSIDER IT READY 2 67.3 0:11.13 1:12.87 [6] 0:59.10 [4] 0:47.97 [6] 0:36.76 [5] 0:24.99 [5] 0:12.63 [5] 10L 0:36.76 +0 Anthony Allen 1000m 1000m (0:13.77) (0:11.13) (0:11.21) (0:11.77) (0:12.36) (0:12.63) 7 1 BETTER THAN LOVE 6 66.0 0:11.09 1:12.93 [7] 0:58.59 [9] 0:47.47 [9] 0:36.38 [9] 0:24.87 [8] 0:12.46 [7] 10.2L 0:36.38 -6 Noel Callow 1000m 800m (0:14.34) (0:11.12) (0:11.09) (0:11.51) (0:12.41) (0:12.46) 8 2 FAMILY BONDING 1 67.3 0:11.03 1:13.48 [8] 0:59.59 [5] 0:48.56 [7] 0:37.25 [6] 0:25.43 [7] 0:13.00 [8] 13.2L 0:37.25 -4 Micheal Hellyer 1000m 1000m (0:13.89) (0:11.03) (0:11.31) (0:11.82) (0:12.43) (0:13.00) 9 8 DANCE BABE 3 68.2 0:10.91 1:14.26 [9] 1:00.33 [6] 0:49.42 [4] 0:37.92 [7] 0:26.08 [9] 0:13.72 [9] 17.7L 0:37.92 +3	3	10	VELVET	7	67.4	0:11.00	1:12.13 [3]	0:58.77 [2]	0:47.77 [2]	0:36.74 [2]	0:25.27 [2]	0:13.12 [3]	5.9L	0:36.74	-2
Andrew Spinks 1000m 1000m (0:13.96) (0:10.92) (0:11.21) (0:11.74) (0:12.28) (0:12.54) 5 3 WEEKEND ARTIST 9 65.8 0:11.12 1:12.71 [5] 0:58.48 [8] 0:47.36 [8] 0:36.18 [8] 0:24.68 [6] 0:12.38 [6] 9.2L 0:36.18 -1 Casey Waddell 800m 1000m (0:14.23) (0:11.12) (0:11.18) (0:11.50) (0:12.30) (0:12.38) 6 7 CONSIDER IT READY 2 67.3 0:11.13 1:12.87 [6] 0:59.10 [4] 0:47.97 [6] 0:36.76 [5] 0:24.99 [5] 0:12.63 [5] 10L 0:36.76 +0 Anthony Allen 1000m 1000m (0:13.77) (0:11.13) (0:11.21) (0:11.77) (0:12.36) (0:12.63) 7 1 BETTER THAN LOVE 6 66.0 0:11.09 1:12.93 [7] 0:58.59 [9] 0:47.47 [9] 0:36.38 [9] 0:24.87 [8] 0:12.46 [7] 10.2L 0:36.38 -6 Noel Callow 1000m 800m (0:14.34) (0:11.12) (0:11.09) (0:11.51) (0:12.41) (0:12.46) 8 2 FAMILY BONDING 1 67.3 0:11.03 1:13.48 [8] 0:59.59 [5] 0:48.56 [7] 0:37.25 [6] 0:25.43 [7] 0:13.00 [8] 13.2L 0:37.25 -4 Micheal Hellyer 1000m 1000m (0:13.89) (0:11.03) (0:11.31) (0:11.82) (0:12.43) (0:13.00) 9 8 DANCE BABE 3 68.2 0:10.91 1:14.26 [9] 1:00.33 [6] 0:49.42 [4] 0:37.92 [7] 0:26.08 [9] 0:13.72 [9] 17.7L 0:37.92 +3			Jai Williams		800m	1000m	(0:13.36)	(0:11.00)	(0:11.03)	(0:11.47)	(0:12.15)	(0:13.12)			
5 3 WEEKEND ARTIST 9 65.8 0:11.12 1:12.71 [5] 0:58.48 [8] 0:47.36 [8] 0:36.18 [8] 0:24.68 [6] 0:12.38 [6] 9.2L 0:36.18 -1 Casey Waddell 800m 1000m (0:14.23) (0:11.12) (0:11.18) (0:11.50) (0:12.30) (0:12.38) -1 6 7 CONSIDER IT READY Anthony Allen 2 67.3 0:11.13 1:12.87 [6] 0:59.10 [4] 0:47.97 [6] 0:36.76 [5] 0:24.99 [5] 0:12.63 [5] 10L 0:36.76 +0 Anthony Allen 1000m 1000m (0:11.77) (0:11.13) (0:11.21) (0:11.77) (0:12.36) (0:12.63) 7 1 BETTER THAN LOVE 6 6 66.0 0:11.09 1:12.93 [7] 0:58.59 [9] 0:47.47 [9] 0:36.38 [9] 0:12.46 [7] 10.2L 0:36.38 -6 Noel Callow 1000m 800m (0:11.34) (0:11.09) (0:11.51) (0:12.46) 0:12.46 [7] 10.2L 0:36.38 -6 8	4	9	SNAG DA BEANS	5	67.7	0:10.92	1:12.65 [4]	0:58.69 [7]	0:47.77 [5]	0:36.56 [4]	0:24.82 [4]	0:12.54 [4]	8.9L	0:36.56	+4
Casey Waddell 800m 1000m (0:14.23) (0:11.12) (0:11.18) (0:11.50) (0:12.30) (0:12.38) 6 7 CONSIDER IT READY 2 67.3 0:11.13 1:12.87 [6] 0:59.10 [4] 0:47.97 [6] 0:36.76 [5] 0:24.99 [5] 0:12.63 [5] 10L 0:36.76 +0 Anthony Allen 1000m 1000m (0:13.77) (0:11.13) (0:11.21) (0:11.77) (0:12.36) (0:12.63) 7 1 BETTER THAN LOVE 6 66.0 0:11.09 1:12.93 [7] 0:58.59 [9] 0:47.47 [9] 0:36.38 [9] 0:24.87 [8] 0:12.46 [7] 10.2L 0:36.38 -6 Noel Callow 1000m 800m (0:14.34) (0:11.12) (0:11.09) (0:11.51) (0:12.41) (0:12.46) 8 2 FAMILY BONDING 1 67.3 0:11.03 1:13.48 [8] 0:59.59 [5] 0:48.56 [7] 0:37.25 [6] 0:25.43 [7] 0:13.00 [8] 13.2L 0:37.25 -4 Micheal Hellyer 1000m 1000m (0:13.89) (0:11.03) (0:11.31) (0:11.82) (0:12.43) (0:13.72 [9] 17.7L 0:37.92 +3			Andrew Spinks		1000m	1000m	(0:13.96)	(0:10.92)	(0:11.21)	(0:11.74)	(0:12.28)	(0:12.54)			
6 7 CONSIDER IT READY Anthony Allen 1000m 1000m 1000m (0:13.77) (0:11.13) (0:11.21) (0:11.77) (0:12.36) (0:12.63 [5] 10L 0:36.76 +0 (0:12.63) 7 1 BETTER THAN LOVE 6 66.0 0:11.09 1000m 800m (0:14.34) (0:11.12) (0:11.09) (0:11.51) (0:12.41) (0:12.46) 8 2 FAMILY BONDING 1 67.3 0:11.03 1:13.48 [8] 0:59.59 [5] 0:48.56 [7] 0:37.25 [6] 0:24.99 [5] 0:12.63 [5] 10L 0:36.76 +0 (0:12.63) 10L 0:36.76 +0 (0:12.63) 10L 0:36.76 10.21.63 10.21	5	3	WEEKEND ARTIST	9	65.8	0:11.12	1:12.71 [5]	0:58.48 [8]	0:47.36 [8]	0:36.18 [8]	0:24.68 [6]	0:12.38 [6]	9.2L	0:36.18	-1
Anthony Allen 1000m 1000m (0:13.77) (0:11.13) (0:11.21) (0:11.77) (0:12.36) (0:12.63) 7 1 BETTER THAN LOVE 6 66.0 0:11.09 1:12.93 [7] 0:58.59 [9] 0:47.47 [9] 0:36.38 [9] 0:24.87 [8] 0:12.46 [7] 10.2L 0:36.38 -6 Noel Callow 1000m 800m (0:14.34) (0:11.12) (0:11.09) (0:11.51) (0:12.41) (0:12.46) 8 2 FAMILY BONDING 1 67.3 0:11.03 1:13.48 [8] 0:59.59 [5] 0:48.56 [7] 0:37.25 [6] 0:25.43 [7] 0:13.00 [8] 13.2L 0:37.25 -4 Micheal Hellyer 1000m 1000m (0:13.89) (0:11.03) (0:11.31) (0:11.82) (0:12.43) (0:13.00) 9 8 DANCE BABE 3 68.2 0:10.91 1:14.26 [9] 1:00.33 [6] 0:49.42 [4] 0:37.92 [7] 0:26.08 [9] 0:13.72 [9] 17.7L 0:37.92 +3			Casey Waddell		800m	1000m	(0:14.23)	(0:11.12)	(0:11.18)	(0:11.50)	(0:12.30)	(0:12.38)			
7 1 BETTER THAN LOVE 6 66.0 0:11.09 1:12.93 [7] 0:58.59 [9] 0:47.47 [9] 0:36.38 [9] 0:24.87 [8] 0:12.46 [7] 10.2L 0:36.38 -6 Noel Callow	6	7	CONSIDER IT READY	2	67.3	0:11.13	1:12.87 [6]	0:59.10 [4]	0:47.97 [6]	0:36.76 [5]	0:24.99 [5]	0:12.63 [5]	10L	0:36.76	+0
Noel Callow 1000m 800m (0:14.34) (0:11.12) (0:11.09) (0:11.51) (0:12.41) (0:12.46) 8 2 FAMILY BONDING 1 67.3 0:11.03 1:13.48 [8] 0:59.59 [5] 0:48.56 [7] 0:37.25 [6] 0:25.43 [7] 0:13.00 [8] 13.2L 0:37.25 -4 Micheal Hellyer 1000m 1000m (0:13.89) (0:11.03) (0:11.31) (0:11.82) (0:12.43) (0:13.00) 9 8 DANCE BABE 3 68.2 0:10.91 1:14.26 [9] 1:00.33 [6] 0:49.42 [4] 0:37.92 [7] 0:26.08 [9] 0:13.72 [9] 17.7L 0:37.92 +3			Anthony Allen		1000m	1000m	(0:13.77)	(0:11.13)	(0:11.21)	(0:11.77)	(0:12.36)	(0:12.63)			
8 2 FAMILY BONDING 1 67.3 0:11.03 1:13.48 [8] 0:59.59 [5] 0:48.56 [7] 0:37.25 [6] 0:25.43 [7] 0:13.00 [8] 13.2L 0:37.25 -4 Micheal Hellyer 1000m 1000m (0:13.89) (0:11.03) (0:11.31) (0:11.82) (0:12.43) (0:13.00) 9 8 DANCE BABE 3 68.2 0:10.91 1:14.26 [9] 1:00.33 [6] 0:49.42 [4] 0:37.92 [7] 0:26.08 [9] 0:13.72 [9] 17.7L 0:37.92 +3	7	1	BETTER THAN LOVE	6	66.0	0:11.09	1:12.93 [7]	0:58.59 [9]	0:47.47 [9]	0:36.38 [9]	0:24.87 [8]	0:12.46 [7]	10.2L	0:36.38	-6
Micheal Hellyer 1000m 1000m (0:13.89) (0:11.03) (0:11.82) (0:12.43) (0:13.00) 9 8 DANCE BABE 3 68.2 0:10.91 1:14.26 [9] 1:00.33 [6] 0:49.42 [4] 0:37.92 [7] 0:26.08 [9] 0:13.72 [9] 17.7L 0:37.92 +3			Noel Callow		1000m	800m	(0:14.34)	(0:11.12)	(0:11.09)	(0:11.51)	(0:12.41)	(0:12.46)			
9 8 DANCE BABE 3 68.2 0:10.91 1:14.26 [9] 1:00.33 [6] 0:49.42 [4] 0:37.92 [7] 0:26.08 [9] 0:13.72 [9] 17.7L 0:37.92 +3	8	2	FAMILY BONDING	1	67.3	0:11.03	1:13.48 [8]	0:59.59 [5]	0:48.56 [7]	0:37.25 [6]	0:25.43 [7]	0:13.00 [8]	13.2L	0:37.25	-4
			Micheal Hellyer		1000m	1000m	(0:13.89)	(0:11.03)	(0:11.31)	(0:11.82)	(0:12.43)	(0:13.00)			
Tiffani Brooker 1000m 1000m (0:13.93) (0:10.91) (0:11.50) (0:11.84) (0:12.36) (0:13.72)	9	8	DANCE BABE	3	68.2	0:10.91	1:14.26 [9]	1:00.33 [6]	0:49.42 [4]	0:37.92 [7]	0:26.08 [9]	0:13.72 [9]	17.7L	0:37.92	+3
			Tiffani Brooker		1000m	1000m	(0:13.93)	(0:10.91)	(0:11.50)	(0:11.84)	(0:12.36)	(0:13.72)			

Scratched: Orca (#6)

NA

Report Created: Sat 19 August 2023 14:37 GMT+1 (Note: Timing is based on position data)

[] Ranking at each section and finish .:-..- No data available at this section

No data available

SCN Saddle cloth number
DNF Did not finish
DNT Did not track





Horse/Jockey Name	In Motion
Final Rank	1
Fastest Section Time (Section)	0:11.11 (800m)
Top Speed [km/h] (Section)	66.7 (800m)
Race State	Finished



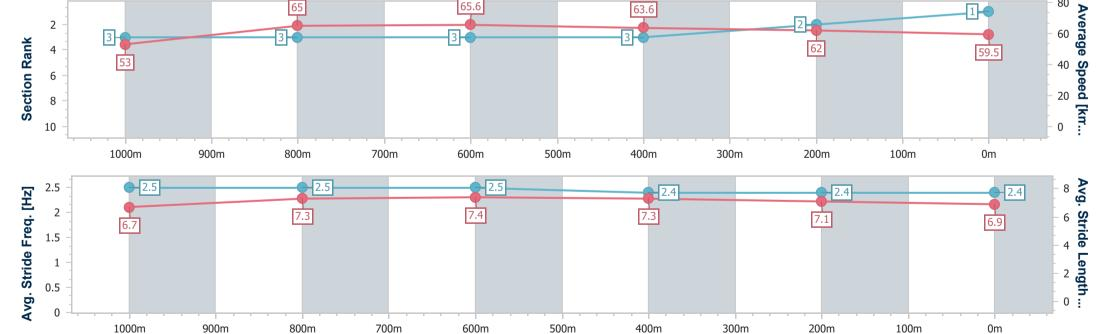
Race 4: Skypoint Race To The Top QTIS Three-Years-Old Maiden Handicap - 1200m



19 August 2023 - 14:20

Track Rating: Synthetic, Weather: Fine, Rail Position: True

Section	Overall	1000m	800m	600m	400m	200m			
Section Times	1:11.11 [1] (0:13.58)	0:57.53 [3] (0:11.19)	0:46.34 [3] (0:11.11)	0:35.23 [3] (0:11.46)	0:23.77 [3] (0:11.63)	0:12.14 [2] (0:12.14)			
Average Speed [km/h]	53.0	65.0	65.6	63.6	62.0	59.5			
Top Speed [km/h]	65.2	65.6	66.7	66.6	63.3	62.1			
Avg. Dist. to Rail [m]	2.1	2.9	2.2	2.4	1.9	3.8			
Avg. Stride Freq. [Hz]	2.5	2.5	2.5	2.4	2.4	2.4			
Avg. Stride Length [m]	6.7	7.3	7.4	7.3	7.1	6.9			



Report Created: Sat 19 August 2023 14:37 GMT+10

[] Ranking at each section and finish

-:--- No data available at this section

NA No data available





Horse/Jockey Name She Is All Magic **Final Rank** 2 **Fastest Section Time (Section)** 0:10.84 (1000m) Top Speed [km/h] (Section) 68.3 (1000m) Race State Finished



Aguis Park Gold Coast Poly QLD Professional

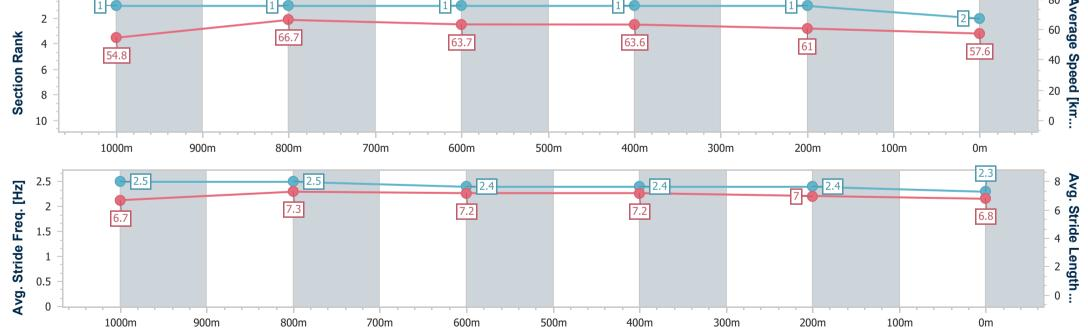
Race 4: Skypoint Race To The Top QTIS Three-Years-Old Maiden Handicap - 1200m



19 August 2023 - 14:20

Track Rating: Synthetic, Weather: Fine, Rail Position: True

								3 - 3 - 1	,	o,		
Section	Overall	1000m	800m	600m	400m	200m						
Section Times	1:11.12 [2] (0:13.14)	0:57.98 [1] (0:10.84)	0:47.14 [1] (0:11.32)	0:35.82 [1] (0:11.46)	0:24.36 [1] (0:11.84)	0:12.52 [1] (0:12.52)						
Average Speed [km/h]	54.8	66.7	63.7	63.6	61.0	57.6						
Top Speed [km/h]	68.2	68.3	64.4	64.2	62.6	59.7						
Avg. Dist. to Rail [m]	3.7	0.6	0.6	1.9	1.8	1.4						
Avg. Stride Freq. [Hz]	2.5	2.5	2.4	2.4	2.4	2.3						
Avg. Stride Length [m]	6.7	7.3	7.2	7.2	7.0	6.8						
2 4 54.8		1 66.	.7		63.7		63.6		61		57.6	- 80 - 60



Report Created: Sat 19 August 2023 14:37 GMT+10

[] Ranking at each section and finish

No data available at this section -0----

1000m

No data available NA



0m



Horse/Jockey Name	Velvet
Final Rank	3
Fastest Section Time (Section)	0:11.00 (1000m)
Top Speed [km/h] (Section)	67.4 (800m)
Race State	Finished

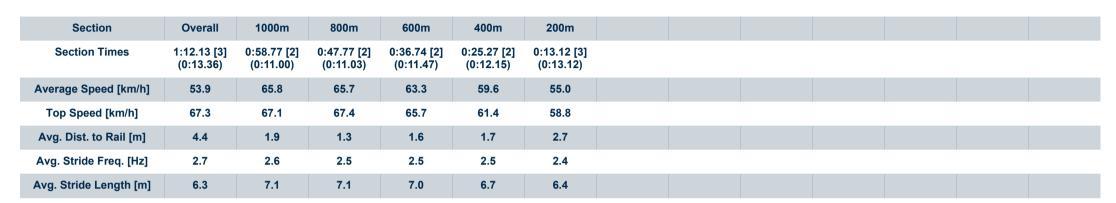


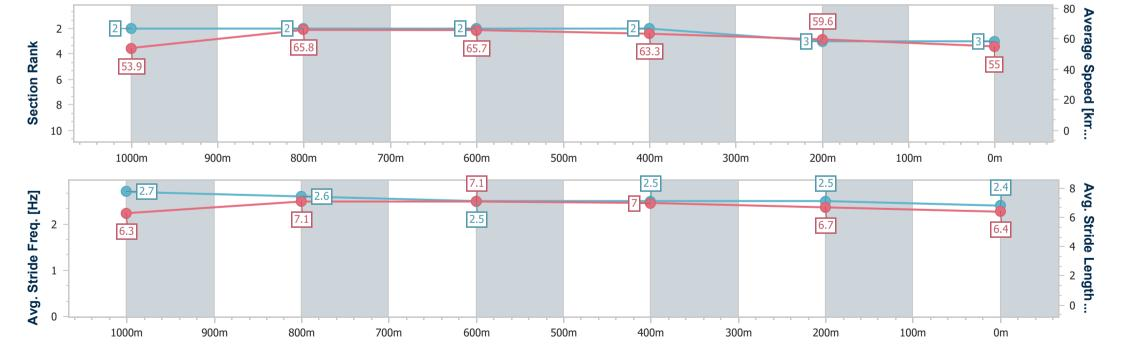
Race 4: Skypoint Race To The Top QTIS Three-Years-Old Maiden Handicap - 1200m



19 August 2023 - 14:20

Track Rating: Synthetic, Weather: Fine, Rail Position: True





Report Created: Sat 19 August 2023 14:37 GMT+10

[] Ranking at each section and finish

-:--- No data available at this section

NA No data available



Page 4/10



Horse/Jockey Name	Snag Da Beans
Final Rank	4
Fastest Section Time (Section)	0:10.92 (1000m)
Top Speed [km/h] (Section)	67.7 (1000m)
Pace State	Finished

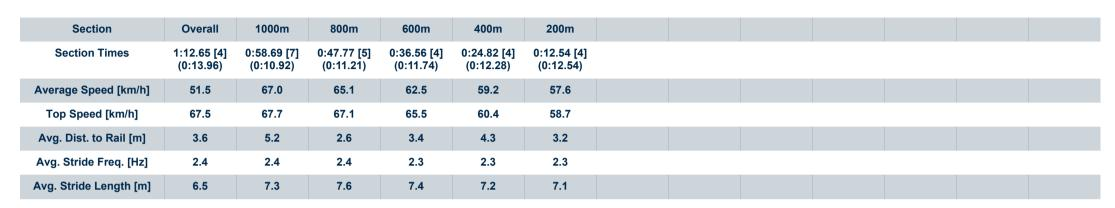


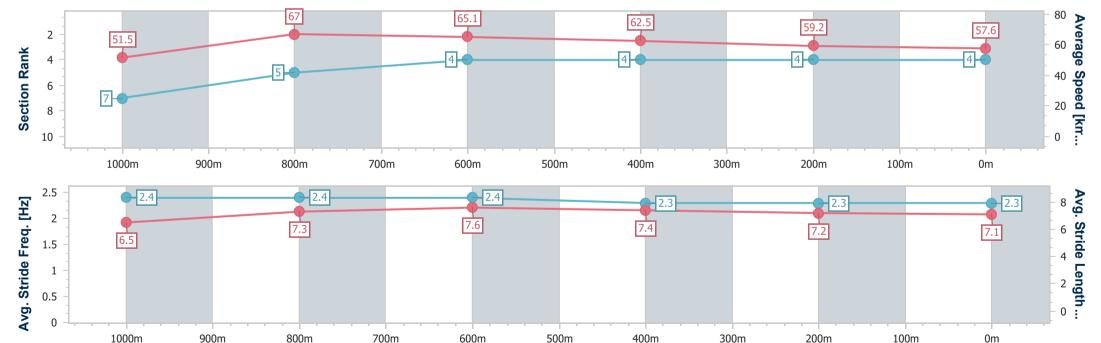
Race 4: Skypoint Race To The Top QTIS Three-Years-Old Maiden Handicap - 1200m



19 August 2023 - 14:20

Track Rating: Synthetic, Weather: Fine, Rail Position: True





Report Created: Sat 19 August 2023 14:37 GMT+10

[] Ranking at each section and finish

-:--.- No data available at this section

NA No data available



Page 5/10



Horse/Jockey Name	Weekend Artist
Final Rank	5
Fastest Section Time (Section)	0:11.12 (1000m)
Top Speed [km/h] (Section)	65.8 (800m)
Race State	Finished

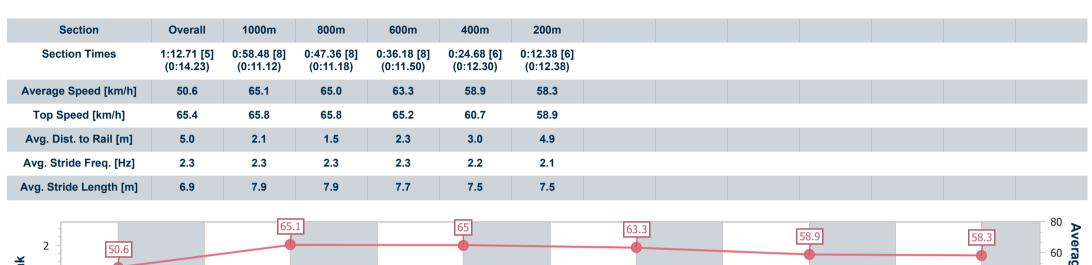


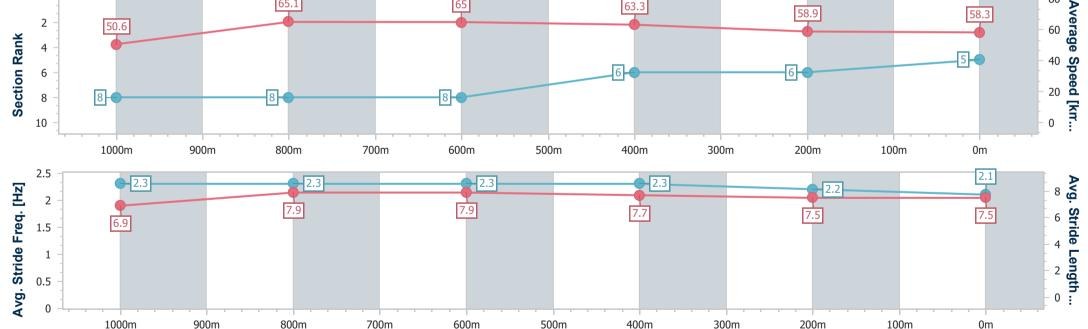
Race 4: Skypoint Race To The Top QTIS Three-Years-Old Maiden Handicap - 1200m



19 August 2023 - 14:20

Track Rating: Synthetic, Weather: Fine, Rail Position: True





Report Created: Sat 19 August 2023 14:37 GMT+10

[] Ranking at each section and finish

-:--.- No data available at this section

NA No data available



Page 6/10



Horse/Jockey Name	Consider It Ready
Final Rank	6
Fastest Section Time (Section)	0:11.13 (1000m)
Top Speed [km/h] (Section)	67.3 (1000m)
Race State	Finished



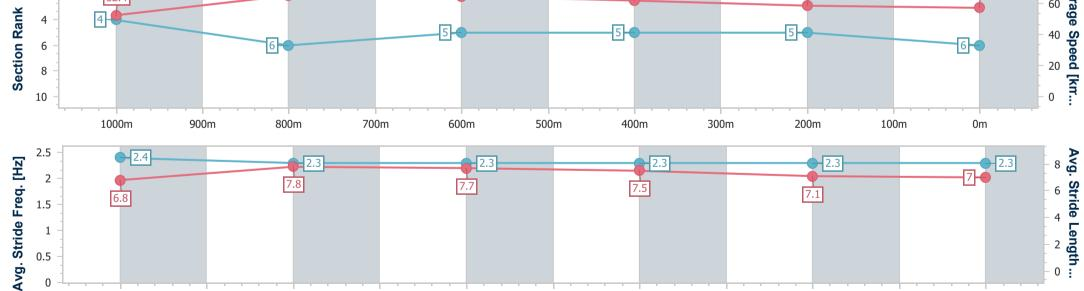
Race 4: Skypoint Race To The Top QTIS Three-Years-Old Maiden Handicap - 1200m



19 August 2023 - 14:20

Track Rating: Synthetic, Weather: Fine, Rail Position: True

			·							,		
Section	Overall	1000m	800m	600m	400m	200m						
Section Times	1:12.87 [6] (0:13.77)	0:59.10 [4] (0:11.13)	0:47.97 [6] (0:11.21)	0:36.76 [5] (0:11.77)	0:24.99 [5] (0:12.36)	0:12.63 [5] (0:12.63)						
Average Speed [km/h]	52.4	65.2	64.8	61.9	58.6	57.2						
Top Speed [km/h]	65.9	67.3	65.9	65.1	59.4	59.4						
Avg. Dist. to Rail [m]	3.5	3.0	1.7	2.4	2.1	1.6						
Avg. Stride Freq. [Hz]	2.4	2.3	2.3	2.3	2.3	2.3						
Avg. Stride Length [m]	6.8	7.8	7.7	7.5	7.1	7.0						
2 52.4		65.	.2		64.8		61.9		58.6		57.2	60



500m

400m

300m

200m

Report Created: Sat 19 August 2023 14:37 GMT+10

900m

800m

700m

600m

[] Ranking at each section and finish

-:--- No data available at this section

1000m

NA No data available



0m

100m



Horse/Jockey Name	Better Than Love
Final Rank	7
Fastest Section Time (Section)	0:11.09 (800m)
Top Speed [km/h] (Section)	66.0 (1000m)
Race State	Finished



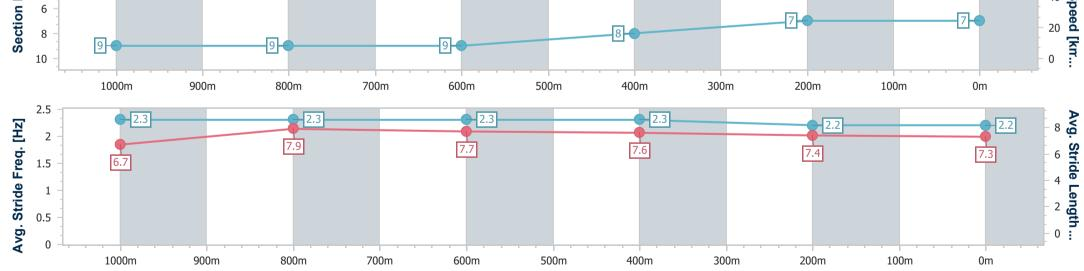
Race 4: Skypoint Race To The Top QTIS Three-Years-Old Maiden Handicap - 1200m



19 August 2023 - 14:20

Track Rating: Synthetic, Weather: Fine, Rail Position: True





Report Created: Sat 19 August 2023 14:37 GMT+10

[] Ranking at each section and finish

-:--- No data available at this section

NA No data available





Horse/Jockey Name	Family Bonding
Final Rank	8
Fastest Section Time (Section)	0:11.03 (1000m)
Top Speed [km/h] (Section)	67.3 (1000m)
Race State	Finished



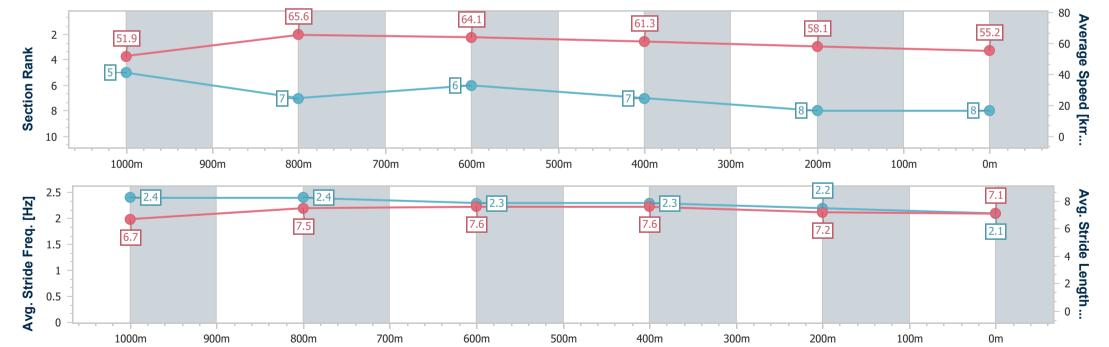
Race 4: Skypoint Race To The Top QTIS Three-Years-Old Maiden Handicap - 1200m



19 August 2023 - 14:20

Track Rating: Synthetic, Weather: Fine, Rail Position: True

Section	Overall	1000m	800m	600m	400m	200m
Section Times	1:13.48 [8] (0:13.89)	0:59.59 [5] (0:11.03)	0:48.56 [7] (0:11.31)	0:37.25 [6] (0:11.82)	0:25.43 [7] (0:12.43)	0:13.00 [8] (0:13.00)
Average Speed [km/h]	51.9	65.6	64.1	61.3	58.1	55.2
Top Speed [km/h]	66.0	67.3	65.2	64.0	58.8	57.1
Avg. Dist. to Rail [m]	0.5	0.8	1.6	1.8	1.3	2.3
Avg. Stride Freq. [Hz]	2.4	2.4	2.3	2.3	2.2	2.1
Avg. Stride Length [m]	6.7	7.5	7.6	7.6	7.2	7.1



Report Created: Sat 19 August 2023 14:37 GMT+10

[] Ranking at each section and finish

-:--- No data available at this section

NA No data available



Page 9/10



Horse/Jockey Name	Dance Babe
Final Rank	9
Fastest Section Time (Section)	0:10.91 (1000m)
Top Speed [km/h] (Section)	68.2 (1000m)
Race State	Finished



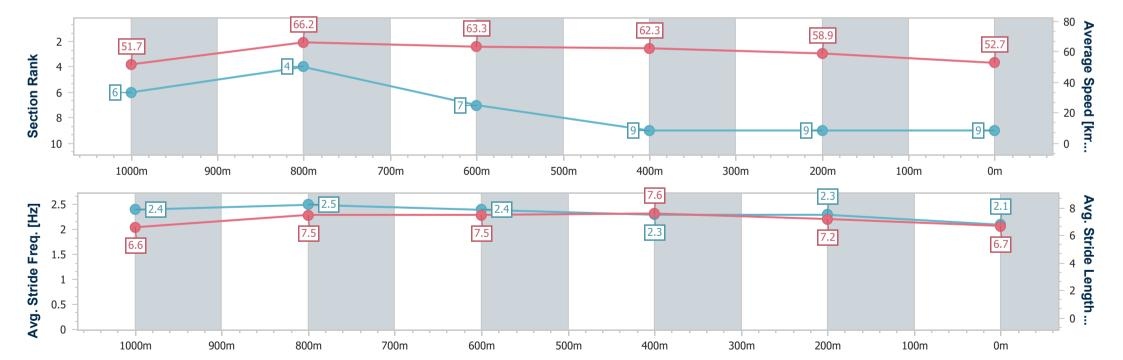
Race 4: Skypoint Race To The Top QTIS Three-Years-Old Maiden Handicap - 1200m



19 August 2023 - 14:20

Track Rating: Synthetic, Weather: Fine, Rail Position: True

Section	Overall	1000m	800m	600m	400m	200m			
Section Times	1:14.26 [9] (0:13.93)	1:00.33 [6] (0:10.91)	0:49.42 [4] (0:11.50)	0:37.92 [7] (0:11.84)	0:26.08 [9] (0:12.36)	0:13.72 [9] (0:13.72)			
Average Speed [km/h]	51.7	66.2	63.3	62.3	58.9	52.7			
Top Speed [km/h]	66.4	68.2	65.0	64.3	61.1	58.0			
Avg. Dist. to Rail [m]	0.7	1.1	2.3	4.2	5.9	5.6			
Avg. Stride Freq. [Hz]	2.4	2.5	2.4	2.3	2.3	2.1			
Avg. Stride Length [m]	6.6	7.5	7.5	7.6	7.2	6.7			



Report Created: Sat 19 August 2023 14:37 GMT+10

[] Ranking at each section and finish

-:--- No data available at this section

NA No data available



Page 10/10