

Sunshine Coast QLD Professional Race 6: BUTLER MCDERMOTT LAWYERS BENCHMARK 65 Handicap - 1600m



20 August 2023 - 15:45

Track Rating: Good 4, Weather: Fine, Rail Position: +5m Entire

| Section Field | | 3 | | | | Overall 1:38.12 (0:13.34) | 1400m 1:24.78 (0:11.76) | 1200m 1:13.02 (0:12.78) | 1000m 1:00.24 (0:13.16) | 800m 0:47.08 (0:12.34) | 600m 0:34.74 (0:11.49) | 400m 0:23.25 (0:11.17) | Last 600m 0:34.74 | |
|---------------|-----|------------------|---------|---------------------|--------------------|---------------------------------|-------------------------------|-------------------------------|-------------------------------|------------------------------|------------------------------|------------------------------|----------------------|---------------------------|
| Rank | TAB | B Horse/Jockey | Barrier | Top Speed [km/h] | Fastest Section | | | | | | | | | Distance Travelled [m] |
| 1 | 1 | MENAZZI | 8 | 65.9 | 0:11.17 | 1:38.12 [1] | 1:24.78 [1] | 1:13.02 [1] | 1:00.24 [1] | 0:47.08 [1] | 0:34.74 [1] | 0:23.25 [1] | 0:34.74 | |
| | | Bailey Wheeler | | 1400m | 400m | (0:13.34) | (0:11.76) | (0:12.78) | (0:13.16) | (0:12.34) | (0:11.49) | (0:11.17) | | |
| 2 | 10 | ASWAAT | 1 | 65.3 | 0:11.09 | 1:38.23 [2] | 1:23.98 [7] | 1:12.15 [6] | 0:59.51 [6] | 0:46.47 [5] | 0:34.18 [6] | 0:22.64 [6] | 0:34.18 | +1 |
| | | Angela Jones | | 400m | 400m | (0:14.25) | (0:11.83) | (0:12.64) | (0:13.04) | (0:12.29) | (0:11.54) | (0:11.09) | | |
| 3 | 4 | UNDER THE CAP | 13 | 65.4 | 0:11.19 | 1:38.54 [3] | 1:24.00 [9] | 1:11.90 [9] | 0:59.40 [8] | 0:46.48 [8] | 0:34.24 [7] | 0:22.91 [7] | 0:34.24 | +1 |
| | | Ben Thompson | | 400m | 400m | (0:14.54) | (0:12.10) | (0:12.50) | (0:12.92) | (0:12.24) | (0:11.33) | (0:11.19) | | |
| 4 | 13 | JAC THE GREAT | 10 | 65.1 | 0:11.19 | 1:38.56 [4] | 1:24.15 [8] | 1:12.20 [8] | 0:59.42 [9] | 0:46.40 [9] | 0:34.14 [9] | 0:22.79 [9] | 0:34.14 | +5 |
| | | Micheal Hellyer | | 400m | 400m | (0:14.41) | (0:11.95) | (0:12.78) | (0:13.02) | (0:12.26) | (0:11.35) | (0:11.19) | | |
| 5 | 7 | SURIN BEACH | 6 | 66.2 | 0:11.00 | 1:38.64 [5] | 1:24.41 [6] | 1:12.53 [7] | 0:59.68 [7] | 0:46.61 [7] | 0:34.30 [8] | 0:22.94 [8] | 0:34.30 | +5 |
| | | Andrew Mallyon | | 400m | 400m | (0:14.23) | (0:11.88) | (0:12.85) | (0:13.07) | (0:12.31) | (0:11.36) | (0:11.00) | | |
| 6 | 5 | GAMBU | 2 | 65.1 | 0:11.43 | 1:38.65 [6] | 1:24.76 [4] | 1:12.86 [4] | 1:00.23 [4] | 0:47.22 [3] | 0:34.89 [4] | 0:23.39 [2] | 0:34.89 | -1 |
| | | Damien Thornton | | Overall | 400m | (0:13.89) | (0:11.90) | (0:12.63) | (0:13.01) | (0:12.33) | (0:11.50) | (0:11.43) | | |
| 7 | 12 | DECEMBER DIAMOND | 11 | 64.8 | 0:11.29 | 1:39.01 [7] | 1:25.03 [5] | 1:13.10 [5] | 1:00.31 [5] | 0:47.25 [6] | 0:35.04 [5] | 0:23.53 [5] | 0:35.04 | +6 |
| | | Mark Du Plessis | | 400m | 400m | (0:13.98) | (0:11.93) | (0:12.79) | (0:13.06) | (0:12.21) | (0:11.51) | (0:11.29) | | |
| 8 | 3 | AGNELLI | 4 | 65.5 | 0:11.42 | 1:39.12 [8] | 1:25.76 [2] | 1:13.84 [2] | 1:01.09 [2] | 0:47.94 [2] | 0:35.58 [2] | 0:23.82 [3] | 0:35.58 | +4 |
| | | Dan McGillivray | | Overall | 400m | (0:13.36) | (0:11.92) | (0:12.75) | (0:13.15) | (0:12.36) | (0:11.76) | (0:11.42) | | |
| 9 | 6 | GENTLE PRINCE | 9 | 64.4 | 0:11.53 | 1:39.54 [9] | 1:25.88 [3] | 1:13.95 [3] | 1:01.20 [3] | 0:48.07 [4] | 0:35.81 [3] | 0:24.17 [4] | 0:35.81 | +5 |
| | | Samantha Collett | | 400m | 400m | (0:13.66) | (0:11.93) | (0:12.75) | (0:13.13) | (0:12.26) | (0:11.64) | (0:11.53) | | |

Scratched: Savvy Lad (#2), Hollywood Park (#8), Dark Harmony (#9), Boom Gate (#11)

Report Created: Sun 20 August 2023 16:04 GMT+1 (Note: Timing is based on position data)

[] Ranking at each section and finish .:-..- No data available at this section

NA No data available

SCN Saddle cloth number
DNF Did not finish
DNT Did not track





Sunshine Coast QLD Professional Race 6: BUTLER MCDERMOTT LAWYERS BENCHMARK 65 Handicap - 1600m



20 August 2023 - 15:45

Track Rating: Good 4, Weather: Fine, Rail Position: +5m Entire

| Section Field | | s | | | | 200m 0:12.08 (0:12.08) | | | Last 6 0:34 | |
|---------------|-----|------------------|---------|---------------------|--------------------|------------------------------|---------|--|----------------|---------------------------|
| Rank | TAE | B Horse/Jockey | Barrier | Top Speed [km/h] | Fastest Section | | Margin | | | Distance Travelled [m] |
| 1 | 1 | MENAZZI | 8 | 65.9 | 0:11.17 | 0:12.08 [1] | 1:38.12 | | 0:34 | 74 |
| | | Bailey Wheeler | | 1400m | 400m | (0:12.08) | | | | |
| 2 | 10 | ASWAAT | 1 | 65.3 | 0:11.09 | 0:11.55 [2] | 0.5L | | 0:34 | .18 +1 |
| | | Angela Jones | | 400m | 400m | (0:11.55) | I | | | |
| 3 | 4 | UNDER THE CAP | 13 | 65.4 | 0:11.19 | 0:11.72 [7] | 2.3L | | 0:34 | 24 +1 |
| | | Ben Thompson | | 400m | 400m | (0:11.72) | | | | |
| 4 | 13 | JAC THE GREAT | 10 | 65.1 | 0:11.19 | 0:11.60 [9] | 2.4L | | 0:34 | 14 +5 |
| | | Micheal Hellyer | | 400m | 400m | (0:11.60) | | | | |
| 5 | 7 | SURIN BEACH | 6 | 66.2 | 0:11.00 | 0:11.94 [4] | 2.8L | | 0:34 | 30 +5 |
| | | Andrew Mallyon | | 400m | 400m | (0:11.94) | | | | |
| 6 | 5 | GAMBU | 2 | 65.1 | 0:11.43 | 0:11.96 [3] | 2.9L | | 0:34 | 89 -1 |
| | | Damien Thornton | | Overall | 400m | (0:11.96) | | | | |
| 7 | 12 | DECEMBER DIAMOND | 11 | 64.8 | 0:11.29 | 0:12.24 [6] | 4.9L | | 0:35 | 04 +6 |
| | | Mark Du Plessis | | 400m | 400m | (0:12.24) | | | | |

5.4L

7.7L

Scratched: Savvy Lad (#2), Hollywood Park (#8), Dark Harmony (#9), Boom Gate (#11)

65.5

Overall

64.4

400m

0:11.42

400m

0:11.53

400m

Report Created: Sun 20 August 2023 16:04 GMT+1 (Note: Timing is based on position data)

[] Ranking at each section and finish .:-..- No data available at this section

No data available

NA

3 AGNELLI

Dan McGillivray

6 GENTLE PRINCE

Samantha Collett

SCN Saddle cloth number
DNF Did not finish
DNT Did not track

0:12.40 [5]

(0:12.40)

0:12.64 [8]

(0:12.64)



0:35.58

0:35.81

+4

+5



Horse/Jockey Name Menazzi Final Rank 1 Fastest Section Time (Section) 0:11.17 (400m) Top Speed [km/h] (Section) 65.9 (1400m) Race State Finished



Sunshine Coast QLD Professional

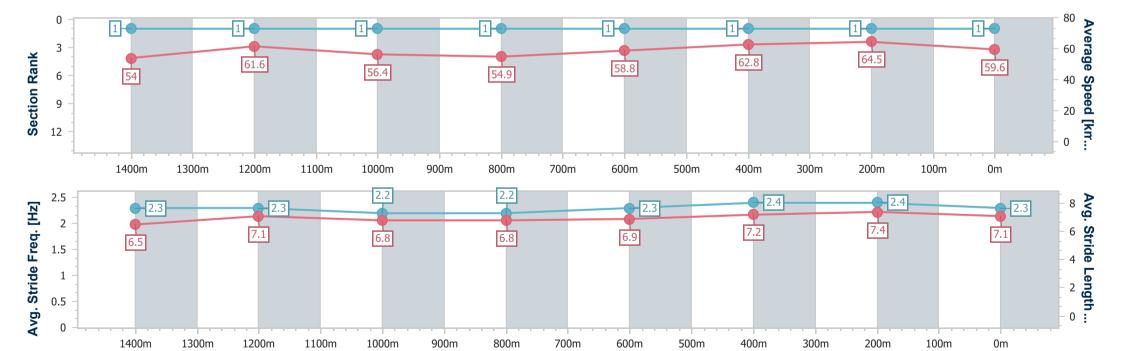
Race 6: BUTLER MCDERMOTT LAWYERS BENCHMARK 65 Handicap - 1600m



20 August 2023 - 15:45

Track Rating: Good 4, Weather: Fine, Rail Position: +5m Entire

| Section | Overall | 1400m | 1200m | 1000m | 800m | 600m | 400m | 200m | |
|------------------------|--------------------------|--------------------------|--------------------------|--------------------------|--------------------------|--------------------------|--------------------------|--------------------------|--|
| Section Times | 1:38.12 [1] (0:13.34) | 1:24.78 [1] (0:11.76) | 1:13.02 [1] (0:12.78) | 1:00.24 [1] (0:13.16) | 0:47.08 [1] (0:12.34) | 0:34.74 [1] (0:11.49) | 0:23.25 [1] (0:11.17) | 0:12.08 [1] (0:12.08) | |
| Average Speed [km/h] | 54.0 | 61.6 | 56.4 | 54.9 | 58.8 | 62.8 | 64.5 | 59.6 | |
| Top Speed [km/h] | 65.5 | 65.9 | 58.2 | 55.5 | 61.1 | 64.7 | 65.1 | 62.9 | |
| Avg. Dist. to Rail [m] | 5.0 | 2.5 | 2.0 | 1.9 | 1.1 | 0.6 | 4.5 | 2.7 | |
| Avg. Stride Freq. [Hz] | 2.3 | 2.3 | 2.2 | 2.2 | 2.3 | 2.4 | 2.4 | 2.3 | |
| Avg. Stride Length [m] | 6.5 | 7.1 | 6.8 | 6.8 | 6.9 | 7.2 | 7.4 | 7.1 | |



Report Created: Sun 20 August 2023 16:04 GMT+10

[] Ranking at each section and finish

-:--- No data available at this section

NA No data available



Page 3/11



| Horse/Jockey Name | Aswaat |
|--------------------------------|----------------|
| Final Rank | 2 |
| Fastest Section Time (Section) | 0:11.09 (400m) |
| Top Speed [km/h] (Section) | 65.3 (400m) |
| Race State | Finished |



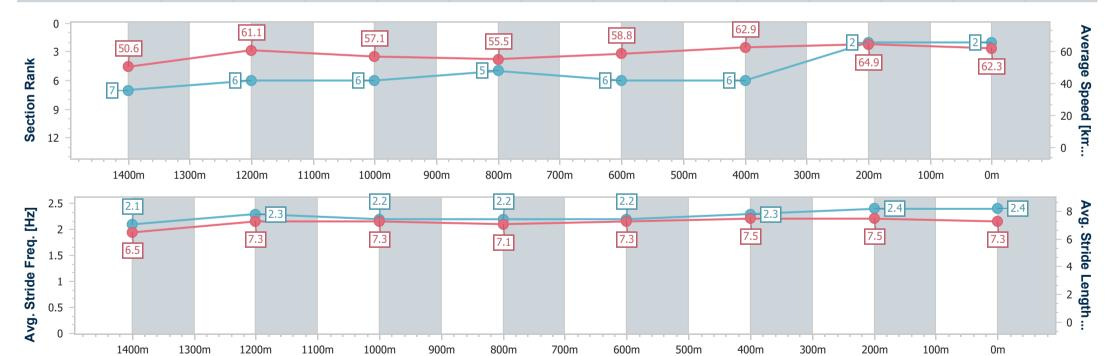
Race 6: BUTLER MCDERMOTT LAWYERS BENCHMARK 65 Handicap - 1600m



20 August 2023 - 15:45

Track Rating: Good 4, Weather: Fine, Rail Position: +5m Entire

| Section | Overall | 1400m | 1200m | 1000m | 800m | 600m | 400m | 200m | | | |
|------------------------|--------------------------|--------------------------|--------------------------|--------------------------|--------------------------|--------------------------|--------------------------|--------------------------|--|--|--|
| Section Times | 1:38.23 [2] (0:14.25) | 1:23.98 [7] (0:11.83) | 1:12.15 [6] (0:12.64) | 0:59.51 [6] (0:13.04) | 0:46.47 [5] (0:12.29) | 0:34.18 [6] (0:11.54) | 0:22.64 [6] (0:11.09) | 0:11.55 [2] (0:11.55) | | | |
| Average Speed [km/h] | 50.6 | 61.1 | 57.1 | 55.5 | 58.8 | 62.9 | 64.9 | 62.3 | | | |
| Top Speed [km/h] | 62.1 | 62.2 | 59.3 | 57.0 | 62.9 | 64.6 | 65.3 | 63.7 | | | |
| Avg. Dist. to Rail [m] | 2.4 | 2.2 | 2.2 | 1.9 | 0.9 | 1.4 | 4.9 | 5.4 | | | |
| Avg. Stride Freq. [Hz] | 2.1 | 2.3 | 2.2 | 2.2 | 2.2 | 2.3 | 2.4 | 2.4 | | | |
| Avg. Stride Length [m] | 6.5 | 7.3 | 7.3 | 7.1 | 7.3 | 7.5 | 7.5 | 7.3 | | | |



Report Created: Sun 20 August 2023 16:04 GMT+10

[] Ranking at each section and finish

-:--- No data available at this section

NA No data available



Page 4/11



| Horse/Jockey Name | Under The Cap |
|--------------------------------|----------------|
| Final Rank | 3 |
| Fastest Section Time (Section) | 0:11.19 (400m) |
| Top Speed [km/h] (Section) | 65.4 (400m) |
| Race State | Finished |



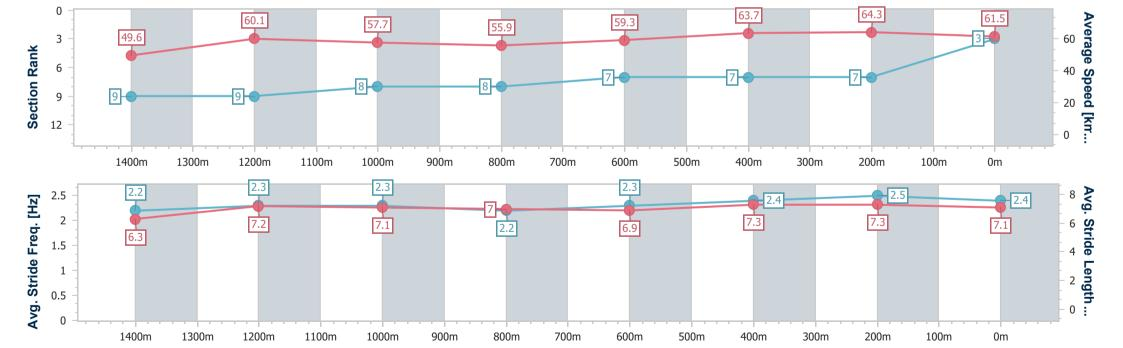
Race 6: BUTLER MCDERMOTT LAWYERS BENCHMARK 65 Handicap - 1600m



20 August 2023 - 15:45

Track Rating: Good 4, Weather: Fine, Rail Position: +5m Entire

| Section | Overall | 1400m | 1200m | 1000m | 800m | 600m | 400m | 200m | | |
|------------------------|--------------------------|--------------------------|--------------------------|--------------------------|--------------------------|--------------------------|--------------------------|--------------------------|--|--|
| Section Times | 1:38.54 [3] (0:14.54) | 1:24.00 [9] (0:12.10) | 1:11.90 [9] (0:12.50) | 0:59.40 [8] (0:12.92) | 0:46.48 [8] (0:12.24) | 0:34.24 [7] (0:11.33) | 0:22.91 [7] (0:11.19) | 0:11.72 [7] (0:11.72) | | |
| Average Speed [km/h] | 49.6 | 60.1 | 57.7 | 55.9 | 59.3 | 63.7 | 64.3 | 61.5 | | |
| Top Speed [km/h] | 59.7 | 61.7 | 59.7 | 57.0 | 63.6 | 64.5 | 65.4 | 62.7 | | |
| Avg. Dist. to Rail [m] | 7.3 | 3.9 | 1.7 | 1.4 | 1.3 | 0.5 | 3.9 | 3.1 | | |
| Avg. Stride Freq. [Hz] | 2.2 | 2.3 | 2.3 | 2.2 | 2.3 | 2.4 | 2.5 | 2.4 | | |
| Avg. Stride Length [m] | 6.3 | 7.2 | 7.1 | 7.0 | 6.9 | 7.3 | 7.3 | 7.1 | | |



Report Created: Sun 20 August 2023 16:04 GMT+10

[] Ranking at each section and finish

-:--- No data available at this section

NA No data available



Page 5/11



| Horse/Jockey Name | Jac The Great |
|--------------------------------|----------------|
| Final Rank | 4 |
| Fastest Section Time (Section) | 0:11.19 (400m) |
| Top Speed [km/h] (Section) | 65.1 (400m) |
| Race State | Finished |



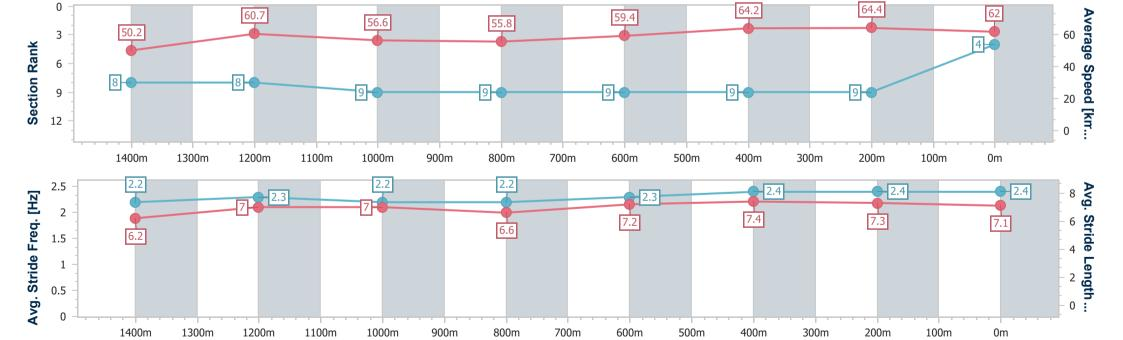
Race 6: BUTLER MCDERMOTT LAWYERS BENCHMARK 65 Handicap - 1600m



20 August 2023 - 15:45

Track Rating: Good 4, Weather: Fine, Rail Position: +5m Entire

| Section | Overall | 1400m | 1200m | 1000m | 800m | 600m | 400m | 200m | | | |
|------------------------|--------------------------|--------------------------|--------------------------|--------------------------|--------------------------|--------------------------|--------------------------|--------------------------|--|--|--|
| Section Times | 1:38.56 [4] (0:14.41) | 1:24.15 [8] (0:11.95) | 1:12.20 [8] (0:12.78) | 0:59.42 [9] (0:13.02) | 0:46.40 [9] (0:12.26) | 0:34.14 [9] (0:11.35) | 0:22.79 [9] (0:11.19) | 0:11.60 [9] (0:11.60) | | | |
| Average Speed [km/h] | 50.2 | 60.7 | 56.6 | 55.8 | 59.4 | 64.2 | 64.4 | 62.0 | | | |
| Top Speed [km/h] | 60.6 | 62.2 | 58.8 | 56.8 | 63.5 | 64.9 | 65.1 | 63.5 | | | |
| Avg. Dist. to Rail [m] | 6.2 | 3.3 | 3.6 | 3.1 | 2.0 | 2.0 | 5.7 | 4.3 | | | |
| Avg. Stride Freq. [Hz] | 2.2 | 2.3 | 2.2 | 2.2 | 2.3 | 2.4 | 2.4 | 2.4 | | | |
| Avg. Stride Length [m] | 6.2 | 7.0 | 7.0 | 6.6 | 7.2 | 7.4 | 7.3 | 7.1 | | | |



Report Created: Sun 20 August 2023 16:04 GMT+10

[] Ranking at each section and finish

-:--- No data available at this section

NA No data available



Page 6/11



| Horse/Jockey Name | Surin Beach |
|--------------------------------|----------------|
| Final Rank | 5 |
| Fastest Section Time (Section) | 0:11.00 (400m) |
| Top Speed [km/h] (Section) | 66.2 (400m) |
| Race State | Finished |



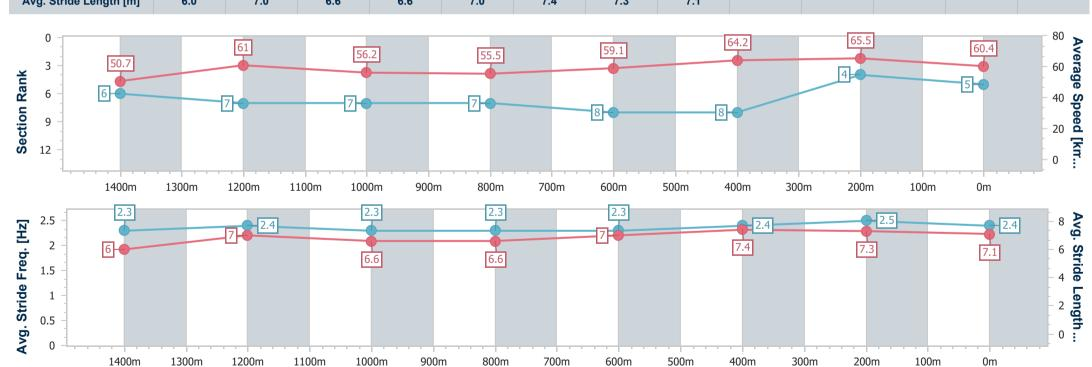
Race 6: BUTLER MCDERMOTT LAWYERS BENCHMARK 65 Handicap - 1600m



20 August 2023 - 15:45

Track Rating: Good 4, Weather: Fine, Rail Position: +5m Entire

| Section | Overall | 1400m | 1200m | 1000m | 800m | 600m | 400m | 200m | | | |
|------------------------|--------------------------|--------------------------|--------------------------|--------------------------|--------------------------|--------------------------|--------------------------|--------------------------|--|--|--|
| Section Times | 1:38.64 [5] (0:14.23) | 1:24.41 [6] (0:11.88) | 1:12.53 [7] (0:12.85) | 0:59.68 [7] (0:13.07) | 0:46.61 [7] (0:12.31) | 0:34.30 [8] (0:11.36) | 0:22.94 [8] (0:11.00) | 0:11.94 [4] (0:11.94) | | | |
| Average Speed [km/h] | 50.7 | 61.0 | 56.2 | 55.5 | 59.1 | 64.2 | 65.5 | 60.4 | | | |
| Top Speed [km/h] | 60.9 | 62.3 | 58.6 | 56.5 | 62.8 | 65.2 | 66.2 | 63.5 | | | |
| Avg. Dist. to Rail [m] | 4.5 | 3.3 | 3.3 | 3.0 | 1.7 | 2.4 | 8.5 | 8.8 | | | |
| Avg. Stride Freq. [Hz] | 2.3 | 2.4 | 2.3 | 2.3 | 2.3 | 2.4 | 2.5 | 2.4 | | | |
| Avg. Stride Length [m] | 6.0 | 7.0 | 6.6 | 6.6 | 7.0 | 7.4 | 7.3 | 7.1 | | | |



Report Created: Sun 20 August 2023 16:04 GMT+10

[] Ranking at each section and finish

-:--- No data available at this section

NA No data available



Page 7/11



| Horse/Jockey Name | Gambu |
|--------------------------------|----------------|
| Final Rank | 6 |
| Fastest Section Time (Section) | 0:11.43 (400m) |
| Top Speed [km/h] (Section) | 65.1 (Overall) |
| Race State | Finished |



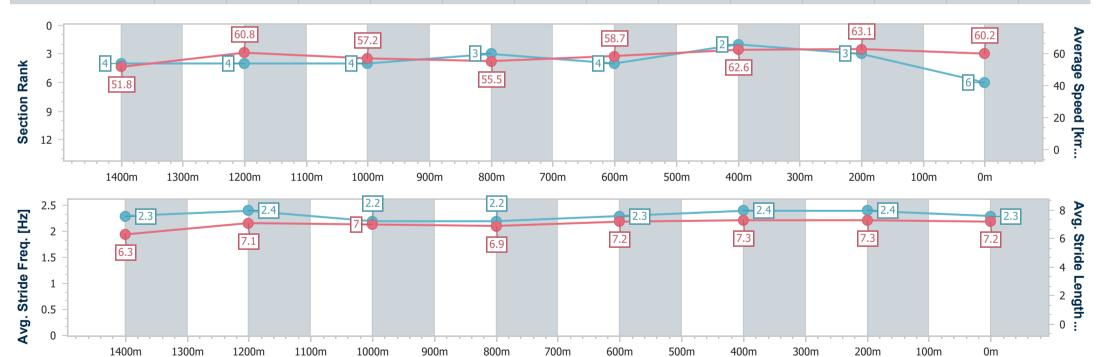
Race 6: BUTLER MCDERMOTT LAWYERS BENCHMARK 65 Handicap - 1600m



20 August 2023 - 15:45

Track Rating: Good 4, Weather: Fine, Rail Position: +5m Entire

| Section | Overall | 1400m | 1200m | 1000m | 800m | 600m | 400m | 200m | | | |
|------------------------|--------------------------|--------------------------|--------------------------|--------------------------|--------------------------|--------------------------|--------------------------|--------------------------|--|--|--|
| Section Times | 1:38.65 [6] (0:13.89) | 1:24.76 [4] (0:11.90) | 1:12.86 [4] (0:12.63) | 1:00.23 [4] (0:13.01) | 0:47.22 [3] (0:12.33) | 0:34.89 [4] (0:11.50) | 0:23.39 [2] (0:11.43) | 0:11.96 [3] (0:11.96) | | | |
| Average Speed [km/h] | 51.8 | 60.8 | 57.2 | 55.5 | 58.7 | 62.6 | 63.1 | 60.2 | | | |
| Top Speed [km/h] | 65.1 | 62.5 | 58.4 | 57.3 | 62.4 | 63.7 | 64.3 | 62.7 | | | |
| Avg. Dist. to Rail [m] | 3.2 | 2.1 | 1.8 | 1.6 | 0.8 | 0.4 | 5.8 | 7.1 | | | |
| Avg. Stride Freq. [Hz] | 2.3 | 2.4 | 2.2 | 2.2 | 2.3 | 2.4 | 2.4 | 2.3 | | | |
| Avg. Stride Length [m] | 6.3 | 7.1 | 7.0 | 6.9 | 7.2 | 7.3 | 7.3 | 7.2 | | | |



Report Created: Sun 20 August 2023 16:04 GMT+10

[] Ranking at each section and finish

-:--- No data available at this section

NA No data available



Page 8/11



Horse/Jockey Name December Diamond Final Rank 7 Fastest Section Time (Section) 0:11.29 (400m) Top Speed [km/h] (Section) 64.8 (400m) Race State Finished



Sunshine Coast QLD Professional

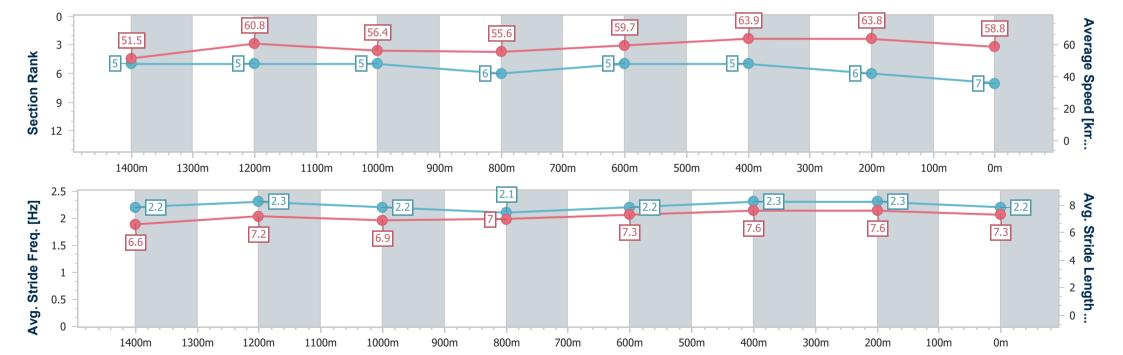
Race 6: BUTLER MCDERMOTT LAWYERS BENCHMARK 65 Handicap - 1600m



20 August 2023 - 15:45

Track Rating: Good 4, Weather: Fine, Rail Position: +5m Entire

| Section | Overall | 1400m | 1200m | 1000m | 800m | 600m | 400m | 200m | | |
|------------------------|--------------------------|--------------------------|--------------------------|--------------------------|--------------------------|--------------------------|--------------------------|--------------------------|--|--|
| Section Times | 1:39.01 [7] (0:13.98) | 1:25.03 [5] (0:11.93) | 1:13.10 [5] (0:12.79) | 1:00.31 [5] (0:13.06) | 0:47.25 [6] (0:12.21) | 0:35.04 [5] (0:11.51) | 0:23.53 [5] (0:11.29) | 0:12.24 [6] (0:12.24) | | |
| Average Speed [km/h] | 51.5 | 60.8 | 56.4 | 55.6 | 59.7 | 63.9 | 63.8 | 58.8 | | |
| Top Speed [km/h] | 61.3 | 63.4 | 59.2 | 56.5 | 63.5 | 64.8 | 64.8 | 61.6 | | |
| Avg. Dist. to Rail [m] | 7.3 | 3.1 | 3.1 | 2.8 | 2.3 | 3.2 | 9.4 | 8.6 | | |
| Avg. Stride Freq. [Hz] | 2.2 | 2.3 | 2.2 | 2.1 | 2.2 | 2.3 | 2.3 | 2.2 | | |
| Avg. Stride Length [m] | 6.6 | 7.2 | 6.9 | 7.0 | 7.3 | 7.6 | 7.6 | 7.3 | | |



Report Created: Sun 20 August 2023 16:04 GMT+10

[] Ranking at each section and finish

-:--.- No data available at this section

NA No data available



Page 9/11



| Horse/Jockey Name | Agnelli |
|--------------------------------|----------------|
| Final Rank | 8 |
| Fastest Section Time (Section) | 0:11.42 (400m) |
| Top Speed [km/h] (Section) | 65.5 (Overall) |
| Race State | Finished |



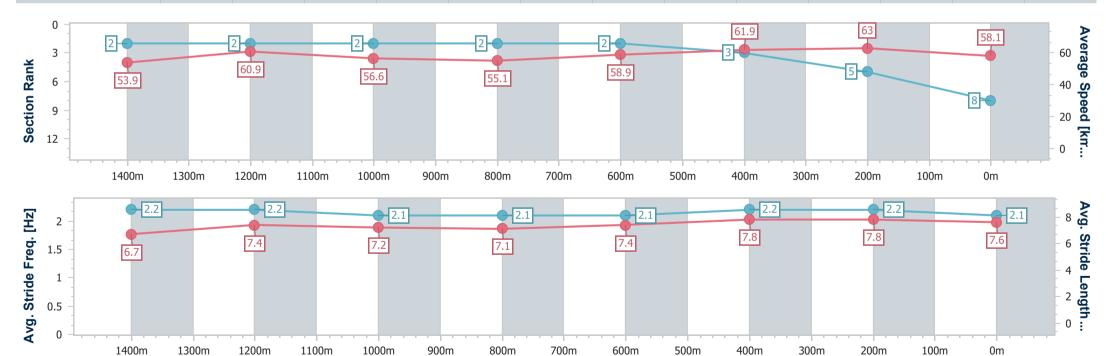
Race 6: BUTLER MCDERMOTT LAWYERS BENCHMARK 65 Handicap - 1600m



20 August 2023 - 15:45

Track Rating: Good 4, Weather: Fine, Rail Position: +5m Entire

| Section | Overall | 1400m | 1200m | 1000m | 800m | 600m | 400m | 200m | | | |
|------------------------|--------------------------|--------------------------|--------------------------|--------------------------|--------------------------|--------------------------|--------------------------|--------------------------|--|--|--|
| Section Times | 1:39.12 [8] (0:13.36) | 1:25.76 [2] (0:11.92) | 1:13.84 [2] (0:12.75) | 1:01.09 [2] (0:13.15) | 0:47.94 [2] (0:12.36) | 0:35.58 [2] (0:11.76) | 0:23.82 [3] (0:11.42) | 0:12.40 [5] (0:12.40) | | | |
| Average Speed [km/h] | 53.9 | 60.9 | 56.6 | 55.1 | 58.9 | 61.9 | 63.0 | 58.1 | | | |
| Top Speed [km/h] | 65.5 | 64.0 | 58.0 | 55.9 | 61.0 | 62.9 | 64.0 | 61.7 | | | |
| Avg. Dist. to Rail [m] | 3.7 | 2.4 | 3.0 | 2.7 | 2.0 | 1.8 | 6.8 | 6.4 | | | |
| Avg. Stride Freq. [Hz] | 2.2 | 2.2 | 2.1 | 2.1 | 2.1 | 2.2 | 2.2 | 2.1 | | | |
| Avg. Stride Length [m] | 6.7 | 7.4 | 7.2 | 7.1 | 7.4 | 7.8 | 7.8 | 7.6 | | | |



Report Created: Sun 20 August 2023 16:04 GMT+10

[] Ranking at each section and finish

-:--- No data available at this section

NA No data available





Horse/Jockey Name Final Rank 9 Fastest Section Time (Section) Top Speed [km/h] (Section) Race State Gentle Prince 9 6-4.4 (400m) Finished



Sunshine Coast QLD Professional

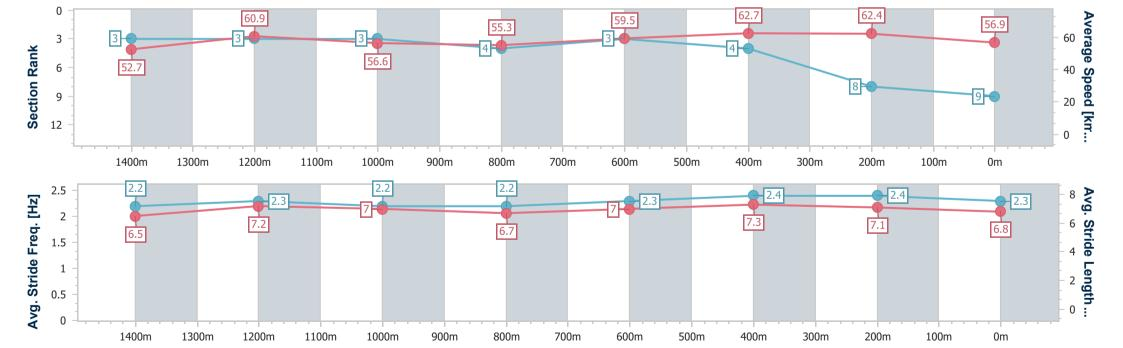
Race 6: BUTLER MCDERMOTT LAWYERS BENCHMARK 65 Handicap - 1600m



20 August 2023 - 15:45

Track Rating: Good 4, Weather: Fine, Rail Position: +5m Entire

| Section | Overall | 1400m | 1200m | 1000m | 800m | 600m | 400m | 200m | |
|------------------------|--------------------------|--------------------------|--------------------------|--------------------------|--------------------------|--------------------------|--------------------------|--------------------------|--|
| Section Times | 1:39.54 [9] (0:13.66) | 1:25.88 [3] (0:11.93) | 1:13.95 [3] (0:12.75) | 1:01.20 [3] (0:13.13) | 0:48.07 [4] (0:12.26) | 0:35.81 [3] (0:11.64) | 0:24.17 [4] (0:11.53) | 0:12.64 [8] (0:12.64) | |
| Average Speed [km/h] | 52.7 | 60.9 | 56.6 | 55.3 | 59.5 | 62.7 | 62.4 | 56.9 | |
| Top Speed [km/h] | 63.0 | 62.8 | 58.1 | 56.1 | 62.5 | 64.0 | 64.4 | 60.9 | |
| Avg. Dist. to Rail [m] | 5.8 | 3.3 | 3.3 | 3.0 | 2.4 | 2.1 | 6.6 | 7.4 | |
| Avg. Stride Freq. [Hz] | 2.2 | 2.3 | 2.2 | 2.2 | 2.3 | 2.4 | 2.4 | 2.3 | |
| Avg. Stride Length [m] | 6.5 | 7.2 | 7.0 | 6.7 | 7.0 | 7.3 | 7.1 | 6.8 | |



Report Created: Sun 20 August 2023 16:04 GMT+10

[] Ranking at each section and finish

-:--.- No data available at this section

NA No data available

