

Mackay QLD Professional

Race 3: Horse of Year-In Bel's Shadow BM70 Handicap - 1560m

19 September 2023 - 13:57



Track Rating: Good 3, Weather: Overcast, Rail Position: True

| Section Field | | S | | | | Overall 1:33.05 (0:11.46) | 1400m 1:21.59 (0:12.14) | 1200m 1:09.45 (0:11.70) | 1000m 0:57.75 (0:11.50) | 800m 0:46.25 (0:11.82) | 600m 0:34.43 (0:11.64) | 400m 0:22.79 (0:11.14) | Last 600m 0:34.43 | |
|---------------|-----|------------------|---------|---------------------|--------------------|---------------------------------|-------------------------------|-------------------------------|-------------------------------|------------------------------|------------------------------|------------------------------|----------------------|---------------------------|
| Rank | TAE | 3 Horse/Jockey | Barrier | Top Speed [km/h] | Fastest Section | | | | | | | | | Distance Travelled [m] |
| 1 | 6 | FRECKLE ROCK | 5 | 66.0 | 0:11.14 | 1:33.05 [1] | 1:21.59 [1] | 1:09.45 [1] | 0:57.75 [1] | 0:46.25 [1] | 0:34.43 [1] | 0:22.79 [1] | 0:34.43 | |
| | | McKenzie Apel | | 400m | 400m | (0:11.46) | (0:12.14) | (0:11.70) | (0:11.50) | (0:11.82) | (0:11.64) | (0:11.14) | | |
| 2 | 1 | SVINDAL | 1 | 66.2 | 0:11.19 | 1:33.50 [2] | 1:21.77 [5] | 1:09.36 [6] | 0:57.48 [6] | 0:45.92 [5] | 0:34.43 [4] | 0:22.83 [3] | 0:34.43 | -1 |
| | | Adrian Layt | | 400m | 400m | (0:11.73) | (0:12.41) | (0:11.88) | (0:11.56) | (0:11.49) | (0:11.60) | (0:11.19) | | |
| 3 | 3 | CLASS OF ROYALTY | 2 | 66.3 | 0:11.14 | 1:33.53 [3] | 1:22.01 [2] | 1:09.62 [4] | 0:57.81 [4] | 0:46.16 [3] | 0:34.68 [3] | 0:22.94 [2] | 0:34.68 | +2 |
| | | Ryan Wiggins | | 400m | 400m | (0:11.52) | (0:12.39) | (0:11.81) | (0:11.65) | (0:11.48) | (0:11.74) | (0:11.14) | | |
| 4 | 2 | OVERSEAS | 6 | 65.0 | 0:11.34 | 1:34.18 [4] | 1:22.55 [3] | 1:10.40 [2] | 0:58.54 [3] | 0:46.80 [4] | 0:35.08 [5] | 0:23.16 [6] | 0:35.08 | +5 |
| | | Ashley Butler | | 400m | 400m | (0:11.63) | (0:12.15) | (0:11.86) | (0:11.74) | (0:11.72) | (0:11.92) | (0:11.34) | | |
| 5 | 7 | SUCH A WHIT | 3 | 65.3 | 0:11.33 | 1:34.22 [5] | 1:22.45 [6] | 1:10.22 [5] | 0:58.29 [5] | 0:46.52 [6] | 0:34.89 [6] | 0:23.28 [5] | 0:34.89 | +0 |
| | | Jason Taylor | | 400m | 400m | (0:11.77) | (0:12.23) | (0:11.93) | (0:11.77) | (0:11.63) | (0:11.61) | (0:11.33) | | |
| 6 | 5 | ROCK 'N' SOL | 9 | 65.0 | 0:11.31 | 1:34.22 [6] | 1:22.10 [8] | 1:09.73 [8] | 0:57.80 [8] | 0:46.20 [8] | 0:34.75 [7] | 0:23.14 [7] | 0:34.75 | -1 |
| | | Justin Stanley | | 400m | 400m | (0:12.12) | (0:12.37) | (0:11.93) | (0:11.60) | (0:11.45) | (0:11.61) | (0:11.31) | | |
| 7 | 8 | ABSOLUTE CHARMER | 7 | 64.8 | 0:11.40 | 1:34.36 [7] | 1:22.36 [7] | 1:09.99 [7] | 0:58.10 [7] | 0:46.46 [7] | 0:34.89 [7] | 0:23.16 [8] | 0:34.89 | +4 |
| | | Tahlia Fenlon | | 400m | 400m | (0:12.00) | (0:12.37) | (0:11.89) | (0:11.64) | (0:11.57) | (0:11.73) | (0:11.40) | | |
| 8 | 4 | MOENAVE | 8 | 64.6 | 0:11.57 | 1:34.59 [8] | 1:22.92 [4] | 1:10.77 [3] | 0:59.09 [2] | 0:47.45 [2] | 0:35.77 [2] | 0:23.74 [4] | 0:35.77 | +5 |
| | | Nikki Olzard | | 400m | 400m | (0:11.67) | (0:12.15) | (0:11.68) | (0:11.64) | (0:11.68) | (0:12.03) | (0:11.57) | | |

Scratched: Shadow Goddess (#9)

NA

Report Created: Tue 19 September 2023 14:24 GM (Note: Timing is based on position data)

[] Ranking at each section and finish .:-..- No data available at this section

No data available at this sec No data available SCN Saddle cloth number
DNF Did not finish
DNT Did not track





Mackay QLD Professional

Race 3: Horse of Year-In Bel's Shadow BM70 Handicap - 1560m

19 September 2023 - 13:57



Track Rating: Good 3, Weather: Overcast, Rail Position: True

 Section
 200m
 Last 600m

 Field Times
 0:11.65 (0:11.65)
 0:34.43

| Rank | TAB | B Horse/Jockey | Barrier | Top Speed [km/h] | Fastest Section | | Margin | | Distance Travelled [m] |
|------|-----|------------------|---------|---------------------|--------------------|-------------|---------|---------|---------------------------|
| 1 | 6 | FRECKLE ROCK | 5 | 66.0 | 0:11.14 | 0:11.65 [1] | 1:33.05 | 0:34.43 | |
| | | McKenzie Apel | | 400m | 400m | (0:11.65) | | | |
| 2 | 1 | SVINDAL | 1 | 66.2 | 0:11.19 | 0:11.64 [3] | 2.5L | 0:34.45 | 3 -1 |
| | | Adrian Layt | | 400m | 400m | (0:11.64) | | | |
| 3 | 3 | CLASS OF ROYALTY | 2 | 66.3 | 0:11.14 | 0:11.80 [2] | 2.7L | 0:34.68 | 3 +2 |
| | | Ryan Wiggins | | 400m | 400m | (0:11.80) | | | |
| 4 | 2 | OVERSEAS | 6 | 65.0 | 0:11.34 | 0:11.82 [5] | 6.5L | 0:35.08 | +5 |
| | | Ashley Butler | | 400m | 400m | (0:11.82) | | | |
| 5 | 7 | SUCH A WHIT | 3 | 65.3 | 0:11.33 | 0:11.95 [4] | 6.7L | 0:34.89 | +0 |
| | | Jason Taylor | | 400m | 400m | (0:11.95) | | | |
| 6 | 5 | ROCK 'N' SOL | 9 | 65.0 | 0:11.31 | 0:11.83 [6] | 6.8L | 0:34.75 | 5 -1 |
| | | Justin Stanley | | 400m | 400m | (0:11.83) | | | |
| 7 | 8 | ABSOLUTE CHARMER | 7 | 64.8 | 0:11.40 | 0:11.76 [8] | 7.6L | 0:34.89 | +4 |
| | | Tahlia Fenlon | | 400m | 400m | (0:11.76) | | | |
| 8 | 4 | MOENAVE | 8 | 64.6 | 0:11.57 | 0:12.17 [7] | 8.9L | 0:35.77 | +5 |
| | | Nikki Olzard | | 400m | 400m | (0:12.17) | | | |

Scratched: Shadow Goddess (#9)

NA

Report Created: Tue 19 September 2023 14:24 GM (Note: Timing is based on position data)

[] Ranking at each section and finish
---- No data available at this section

No data available at this section No data available SCN Saddle cloth number
DNF Did not finish
DNT Did not track





Horse/Jockey Name Freckle Rock Final Rank 1 Fastest Section Time (Section) 0:11.14 (400m) Top Speed [km/h] (Section) 66.0 (400m) Race State Finished



Mackay QLD Professional

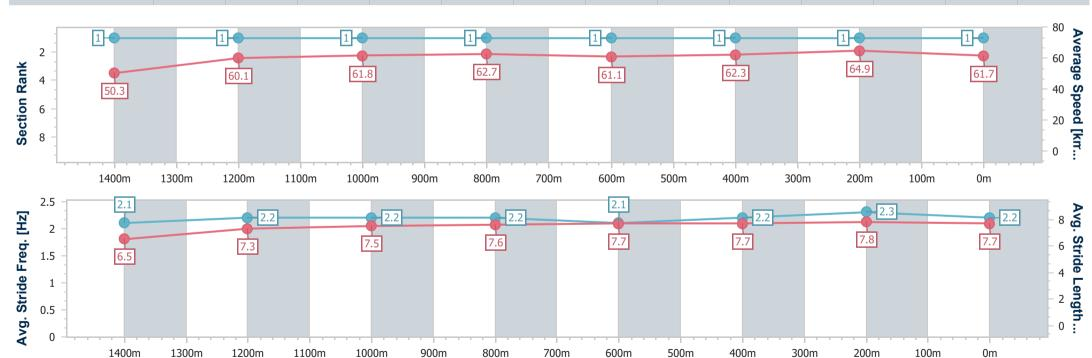
Race 3: Horse of Year-In Bel's Shadow BM70 Handicap - 1560m



19 September 2023 - 13:57

Track Rating: Good 3, Weather: Overcast, Rail Position: True

| Section | Overall | 1400m | 1200m | 1000m | 800m | 600m | 400m | 200m | |
|------------------------|--------------------------|--------------------------|--------------------------|--------------------------|--------------------------|--------------------------|--------------------------|--------------------------|--|
| Section Times | 1:33.05 [1] (0:11.46) | 1:21.59 [1] (0:12.14) | 1:09.45 [1] (0:11.70) | 0:57.75 [1] (0:11.50) | 0:46.25 [1] (0:11.82) | 0:34.43 [1] (0:11.64) | 0:22.79 [1] (0:11.14) | 0:11.65 [1] (0:11.65) | |
| Average Speed [km/h] | 50.3 | 60.1 | 61.8 | 62.7 | 61.1 | 62.3 | 64.9 | 61.7 | |
| Top Speed [km/h] | 60.9 | 62.0 | 62.8 | 63.1 | 62.0 | 64.5 | 66.0 | 64.8 | |
| Avg. Dist. to Rail [m] | 6.0 | 2.9 | 1.5 | 0.8 | 0.8 | 1.0 | 2.9 | 4.1 | |
| Avg. Stride Freq. [Hz] | 2.1 | 2.2 | 2.2 | 2.2 | 2.1 | 2.2 | 2.3 | 2.2 | |
| Avg. Stride Length [m] | 6.5 | 7.3 | 7.5 | 7.6 | 7.7 | 7.7 | 7.8 | 7.7 | |



Report Created: Tue 19 September 2023 14:24 GMT+10

[] Ranking at each section and finish

-:--- No data available at this section

NA No data available



Page 3/10



Horse/Jockey Name Final Rank 2 Fastest Section Time (Section) Top Speed [km/h] (Section) Race State Svindal 2 66.2 (400m) Finished



Mackay QLD Professional

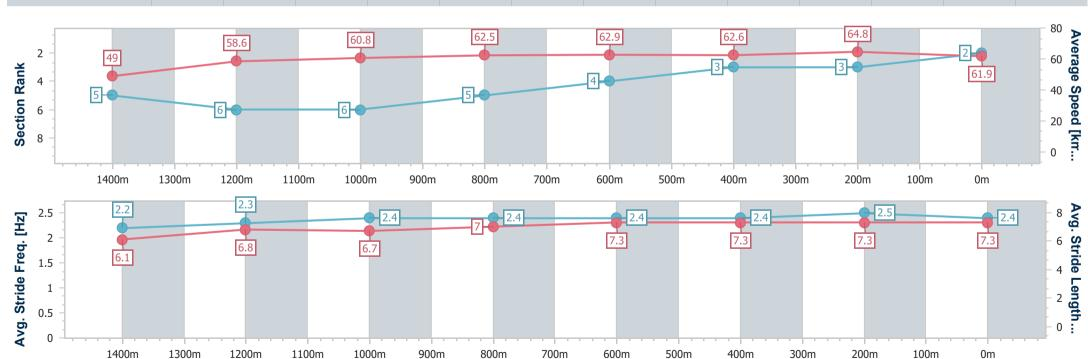
Race 3: Horse of Year-In Bel's Shadow BM70 Handicap - 1560m



19 September 2023 - 13:57

Track Rating: Good 3, Weather: Overcast, Rail Position: True

| Section | Overall | 1400m | 1200m | 1000m | 800m | 600m | 400m | 200m |
|------------------------|--------------------------|--------------------------|--------------------------|--------------------------|--------------------------|--------------------------|--------------------------|--------------------------|
| Section Times | 1:33.50 [2] (0:11.73) | 1:21.77 [5] (0:12.41) | 1:09.36 [6] (0:11.88) | 0:57.48 [6] (0:11.56) | 0:45.92 [5] (0:11.49) | 0:34.43 [4] (0:11.60) | 0:22.83 [3] (0:11.19) | 0:11.64 [3] (0:11.64) |
| Average Speed [km/h] | 49.0 | 58.6 | 60.8 | 62.5 | 62.9 | 62.6 | 64.8 | 61.9 |
| Top Speed [km/h] | 58.5 | 59.3 | 61.4 | 63.6 | 63.4 | 63.6 | 66.2 | 65.9 |
| Avg. Dist. to Rail [m] | 3.6 | 1.5 | 1.5 | 0.9 | 1.1 | 1.2 | 5.6 | 7.8 |
| Avg. Stride Freq. [Hz] | 2.2 | 2.3 | 2.4 | 2.4 | 2.4 | 2.4 | 2.5 | 2.4 |
| Avg. Stride Length [m] | 6.1 | 6.8 | 6.7 | 7.0 | 7.3 | 7.3 | 7.3 | 7.3 |



Report Created: Tue 19 September 2023 14:24 GMT+10

[] Ranking at each section and finish

-:--- No data available at this section

NA No data available



Page 4/10



Horse/Jockey Name Class Of Royalty Final Rank 3 Fastest Section Time (Section) Top Speed [km/h] (Section) 66.3 (400m) Race State Finished



Mackay QLD Professional

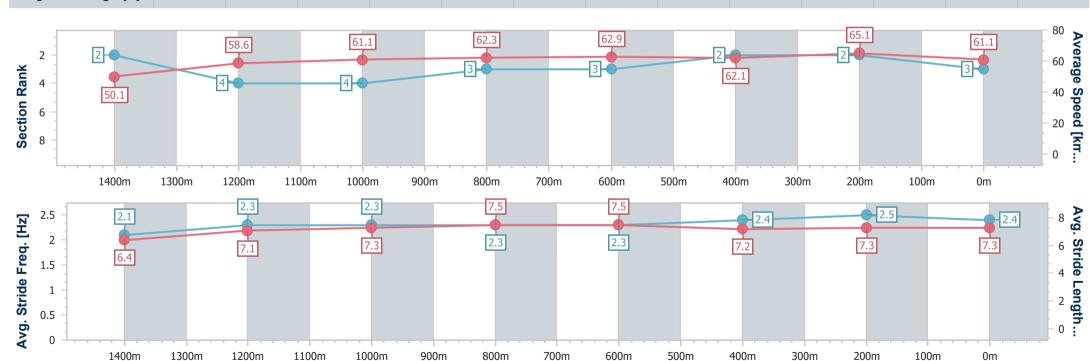
Race 3: Horse of Year-In Bel's Shadow BM70 Handicap - 1560m



19 September 2023 - 13:57

Track Rating: Good 3, Weather: Overcast, Rail Position: True

| Section | Overall | 1400m | 1200m | 1000m | 800m | 600m | 400m | 200m | | |
|------------------------|--------------------------|--------------------------|--------------------------|--------------------------|--------------------------|--------------------------|--------------------------|--------------------------|--|--|
| Section Times | 1:33.53 [3] (0:11.52) | 1:22.01 [2] (0:12.39) | 1:09.62 [4] (0:11.81) | 0:57.81 [4] (0:11.65) | 0:46.16 [3] (0:11.48) | 0:34.68 [3] (0:11.74) | 0:22.94 [2] (0:11.14) | 0:11.80 [2] (0:11.80) | | |
| Average Speed [km/h] | 50.1 | 58.6 | 61.1 | 62.3 | 62.9 | 62.1 | 65.1 | 61.1 | | |
| Top Speed [km/h] | 58.8 | 59.9 | 62.1 | 62.8 | 63.8 | 63.6 | 66.3 | 64.2 | | |
| Avg. Dist. to Rail [m] | 3.7 | 1.7 | 1.8 | 1.9 | 1.2 | 1.8 | 4.5 | 6.2 | | |
| Avg. Stride Freq. [Hz] | 2.1 | 2.3 | 2.3 | 2.3 | 2.3 | 2.4 | 2.5 | 2.4 | | |
| Avg. Stride Length [m] | 6.4 | 7.1 | 7.3 | 7.5 | 7.5 | 7.2 | 7.3 | 7.3 | | |



Report Created: Tue 19 September 2023 14:24 GMT+10

[] Ranking at each section and finish

-:--- No data available at this section

NA No data available





| Horse/Jockey Name | Overseas |
|--------------------------------|----------------|
| Final Rank | 4 |
| Fastest Section Time (Section) | 0:11.34 (400m) |
| Top Speed [km/h] (Section) | 65.0 (400m) |
| Race State | Finished |



Mackay QLD Professional

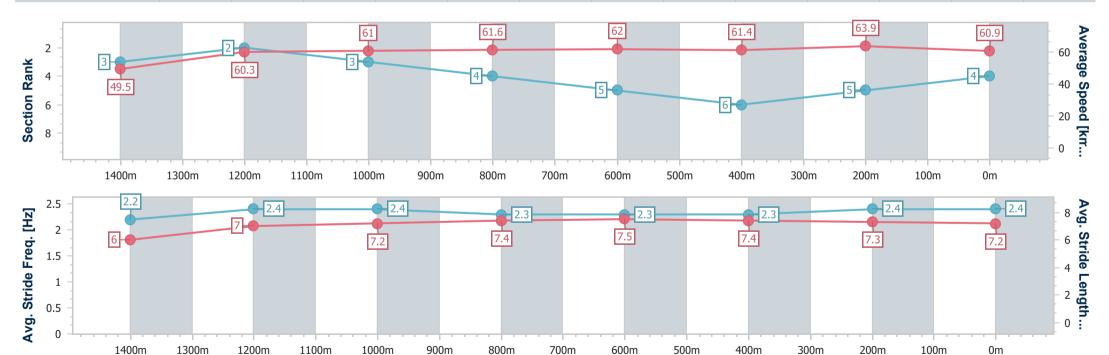
Race 3: Horse of Year-In Bel's Shadow BM70 Handicap - 1560m



19 September 2023 - 13:57

Track Rating: Good 3, Weather: Overcast, Rail Position: True

| Section | Overall | 1400m | 1200m | 1000m | 800m | 600m | 400m | 200m | | | |
|------------------------|--------------------------|--------------------------|--------------------------|--------------------------|--------------------------|--------------------------|--------------------------|--------------------------|--|--|--|
| Section Times | 1:34.18 [4] (0:11.63) | 1:22.55 [3] (0:12.15) | 1:10.40 [2] (0:11.86) | 0:58.54 [3] (0:11.74) | 0:46.80 [4] (0:11.72) | 0:35.08 [5] (0:11.92) | 0:23.16 [6] (0:11.34) | 0:11.82 [5] (0:11.82) | | | |
| Average Speed [km/h] | 49.5 | 60.3 | 61.0 | 61.6 | 62.0 | 61.4 | 63.9 | 60.9 | | | |
| Top Speed [km/h] | 59.3 | 62.0 | 61.8 | 62.8 | 62.5 | 62.4 | 65.0 | 63.9 | | | |
| Avg. Dist. to Rail [m] | 6.6 | 3.8 | 2.3 | 2.1 | 2.3 | 2.1 | 3.8 | 4.2 | | | |
| Avg. Stride Freq. [Hz] | 2.2 | 2.4 | 2.4 | 2.3 | 2.3 | 2.3 | 2.4 | 2.4 | | | |
| Avg. Stride Length [m] | 6.0 | 7.0 | 7.2 | 7.4 | 7.5 | 7.4 | 7.3 | 7.2 | | | |



Report Created: Tue 19 September 2023 14:24 GMT+10

[] Ranking at each section and finish

-:--- No data available at this section

NA No data available



Page 6/10



Horse/Jockey Name Such A Whit Final Rank 5 Fastest Section Time (Section) Top Speed [km/h] (Section) Race State Such A Whit 5 65.3 (400m) Finished



Mackay QLD Professional

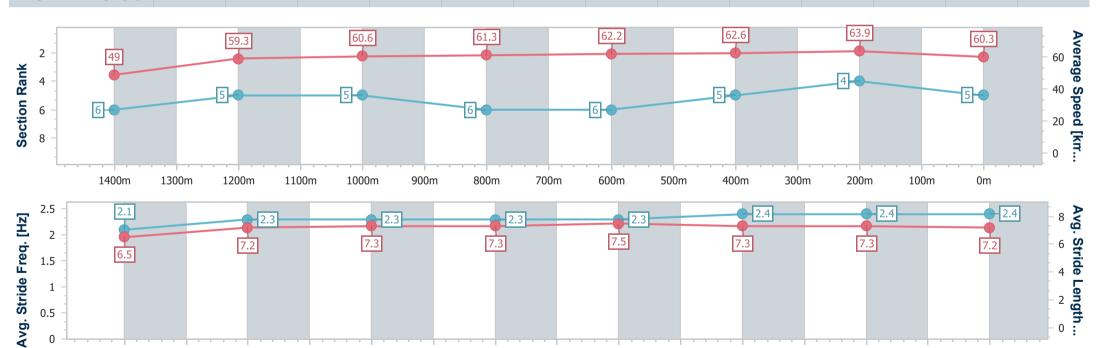
Race 3: Horse of Year-In Bel's Shadow BM70 Handicap - 1560m



19 September 2023 - 13:57

Track Rating: Good 3, Weather: Overcast, Rail Position: True

| Section | Overall | 1400m | 1200m | 1000m | 800m | 600m | 400m | 200m | | | |
|------------------------|--------------------------|--------------------------|--------------------------|--------------------------|--------------------------|--------------------------|--------------------------|--------------------------|--|--|---|
| Section Times | 1:34.22 [5] (0:11.77) | 1:22.45 [6] (0:12.23) | 1:10.22 [5] (0:11.93) | 0:58.29 [5] (0:11.77) | 0:46.52 [6] (0:11.63) | 0:34.89 [6] (0:11.61) | 0:23.28 [5] (0:11.33) | 0:11.95 [4] (0:11.95) | | | |
| Average Speed [km/h] | 49.0 | 59.3 | 60.6 | 61.3 | 62.2 | 62.6 | 63.9 | 60.3 | | | 1 |
| Top Speed [km/h] | 59.5 | 60.1 | 61.1 | 62.9 | 63.7 | 64.7 | 65.3 | 63.7 | | | |
| Avg. Dist. to Rail [m] | 5.0 | 1.8 | 1.3 | 1.0 | 1.4 | 1.5 | 5.1 | 8.3 | | | |
| Avg. Stride Freq. [Hz] | 2.1 | 2.3 | 2.3 | 2.3 | 2.3 | 2.4 | 2.4 | 2.4 | | | |
| Avg. Stride Length [m] | 6.5 | 7.2 | 7.3 | 7.3 | 7.5 | 7.3 | 7.3 | 7.2 | | | |



700m

600m

500m

400m

300m

200m

Report Created: Tue 19 September 2023 14:24 GMT+10

1300m

1200m

1100m

1000m

900m

800m

[] Ranking at each section and finish

-:--- No data available at this section

1400m

NA No data available



100m

0m

Page 7/10



Horse/Jockey Name Rock 'n' Sol Final Rank 6 Fastest Section Time (Section) 0:11.31 (400m) Top Speed [km/h] (Section) 65.0 (400m) Race State Finished



Mackay QLD Professional

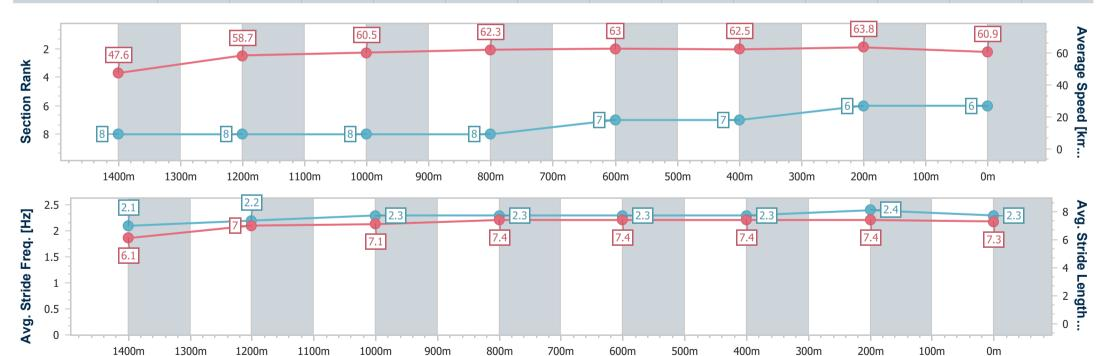
Race 3: Horse of Year-In Bel's Shadow BM70 Handicap - 1560m



19 September 2023 - 13:57

Track Rating: Good 3, Weather: Overcast, Rail Position: True

| Section | Overall | 1400m | 1200m | 1000m | 800m | 600m | 400m | 200m | | | |
|------------------------|--------------------------|--------------------------|--------------------------|--------------------------|--------------------------|--------------------------|--------------------------|--------------------------|--|--|--|
| Section Times | 1:34.22 [6] (0:12.12) | 1:22.10 [8] (0:12.37) | 1:09.73 [8] (0:11.93) | 0:57.80 [8] (0:11.60) | 0:46.20 [8] (0:11.45) | 0:34.75 [7] (0:11.61) | 0:23.14 [7] (0:11.31) | 0:11.83 [6] (0:11.83) | | | |
| Average Speed [km/h] | 47.6 | 58.7 | 60.5 | 62.3 | 63.0 | 62.5 | 63.8 | 60.9 | | | |
| Top Speed [km/h] | 58.9 | 59.1 | 61.6 | 62.9 | 63.3 | 63.1 | 65.0 | 64.3 | | | |
| Avg. Dist. to Rail [m] | 9.1 | 1.7 | 1.5 | 1.0 | 0.9 | 1.0 | 2.8 | 2.2 | | | |
| Avg. Stride Freq. [Hz] | 2.1 | 2.2 | 2.3 | 2.3 | 2.3 | 2.3 | 2.4 | 2.3 | | | |
| Avg. Stride Length [m] | 6.1 | 7.0 | 7.1 | 7.4 | 7.4 | 7.4 | 7.4 | 7.3 | | | |



Report Created: Tue 19 September 2023 14:24 GMT+10

[] Ranking at each section and finish

-:--- No data available at this section

NA No data available



Page 8/10



Horse/Jockey Name Absolute Charmer Final Rank 7 Fastest Section Time (Section) 0:11.40 (400m) Top Speed [km/h] (Section) 64.8 (400m) Race State Finished



Mackay QLD Professional

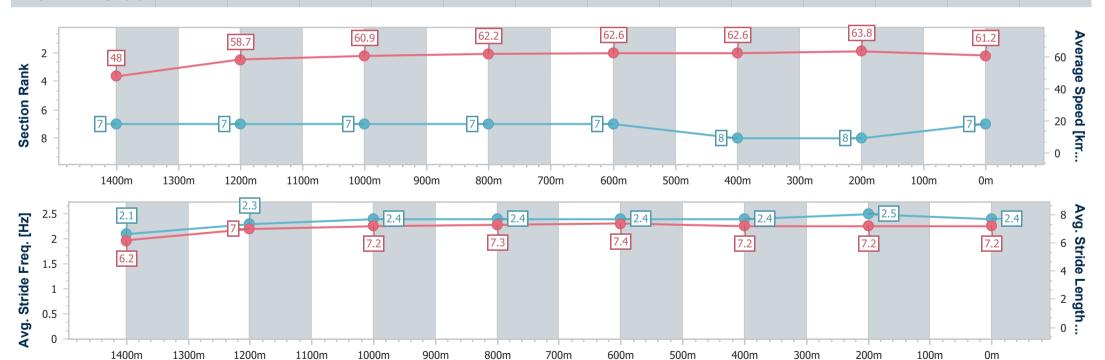
Race 3: Horse of Year-In Bel's Shadow BM70 Handicap - 1560m



19 September 2023 - 13:57

Track Rating: Good 3, Weather: Overcast, Rail Position: True

| Section | Overall | 1400m | 1200m | 1000m | 800m | 600m | 400m | 200m | | | |
|------------------------|--------------------------|--------------------------|--------------------------|--------------------------|--------------------------|--------------------------|--------------------------|--------------------------|--|--|--|
| Section Times | 1:34.36 [7] (0:12.00) | 1:22.36 [7] (0:12.37) | 1:09.99 [7] (0:11.89) | 0:58.10 [7] (0:11.64) | 0:46.46 [7] (0:11.57) | 0:34.89 [7] (0:11.73) | 0:23.16 [8] (0:11.40) | 0:11.76 [8] (0:11.76) | | | |
| Average Speed [km/h] | 48.0 | 58.7 | 60.9 | 62.2 | 62.6 | 62.6 | 63.8 | 61.2 | | | |
| Top Speed [km/h] | 57.0 | 60.7 | 62.0 | 63.7 | 63.4 | 63.7 | 64.8 | 64.4 | | | |
| Avg. Dist. to Rail [m] | 6.1 | 2.2 | 2.5 | 2.1 | 1.8 | 2.4 | 5.7 | 7.0 | | | |
| Avg. Stride Freq. [Hz] | 2.1 | 2.3 | 2.4 | 2.4 | 2.4 | 2.4 | 2.5 | 2.4 | | | |
| Avg. Stride Length [m] | 6.2 | 7.0 | 7.2 | 7.3 | 7.4 | 7.2 | 7.2 | 7.2 | | | |



Report Created: Tue 19 September 2023 14:24 GMT+10

[] Ranking at each section and finish

-:--- No data available at this section

NA No data available



Page 9/10



Horse/Jockey Name Final Rank Fastest Section Time (Section) Top Speed [km/h] (Section) Race State Moenave 8 0:11.57 (400m) 64.6 (400m) Finished



Mackay QLD Professional

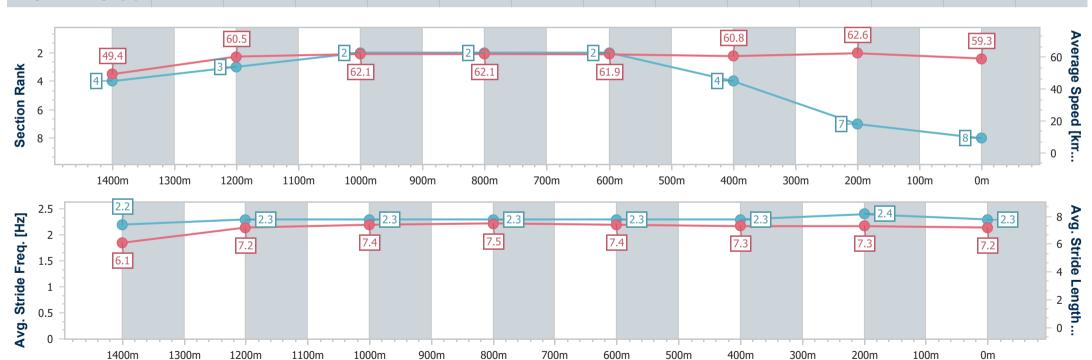
Race 3: Horse of Year-In Bel's Shadow BM70 Handicap - 1560m



19 September 2023 - 13:57

Track Rating: Good 3, Weather: Overcast, Rail Position: True

| Section | Overall | 1400m | 1200m | 1000m | 800m | 600m | 400m | 200m | | | |
|------------------------|--------------------------|--------------------------|--------------------------|--------------------------|--------------------------|--------------------------|--------------------------|--------------------------|--|--|--|
| Section Times | 1:34.59 [8] (0:11.67) | 1:22.92 [4] (0:12.15) | 1:10.77 [3] (0:11.68) | 0:59.09 [2] (0:11.64) | 0:47.45 [2] (0:11.68) | 0:35.77 [2] (0:12.03) | 0:23.74 [4] (0:11.57) | 0:12.17 [7] (0:12.17) | | | |
| Average Speed [km/h] | 49.4 | 60.5 | 62.1 | 62.1 | 61.9 | 60.8 | 62.6 | 59.3 | | | |
| Top Speed [km/h] | 59.6 | 61.5 | 62.3 | 62.8 | 62.7 | 62.6 | 64.6 | 62.4 | | | |
| Avg. Dist. to Rail [m] | 8.4 | 4.5 | 3.4 | 1.4 | 1.0 | 2.1 | 4.4 | 5.8 | | | |
| Avg. Stride Freq. [Hz] | 2.2 | 2.3 | 2.3 | 2.3 | 2.3 | 2.3 | 2.4 | 2.3 | | | |
| Avg. Stride Length [m] | 6.1 | 7.2 | 7.4 | 7.5 | 7.4 | 7.3 | 7.3 | 7.2 | | | |



Report Created: Tue 19 September 2023 14:24 GMT+10

[] Ranking at each section and finish

-:--- No data available at this section

NA No data available



Page 10/10