

### Race 7: Classic Raceday Sat 30th Sept BM55 Handicap - 1200m

19 September 2023 - 16:27



Track Rating: Good 3, Weather: Overcast, Rail Position: True

Section Field		5				Overall 1:10.19 (0:13.21)	1000m 0:56.98 (0:10.39)	800m 0:46.59 (0:11.06)	600m 0:35.53 (0:11.83)	400m 0:23.70 (0:11.50)	200m 0:12.20 (0:12.20)		Last 600m 0:35.53	
Rank	TAE	B Horse/Jockey	Barrier	Top Speed [km/h]	Fastest Section							Margin		Distance Travelled [m]
1	1	REAL KEY	8	68.4	0:10.69	1:10.19 [1]	0:56.69 [5]	0:46.00 [5]	0:35.02 [5]	0:23.61 [3]	0:12.16 [2]	1:10.19	0:35.02	
		Ashley Butler		1000m	1000m	(0:13.50)	(0:10.69)	(0:10.98)	(0:11.41)	(0:11.45)	(0:12.16)			
2	8	MICROWAVE JENNY	12	67.9	0:10.82	1:10.23 [2]	0:56.48 [8]	0:45.60 [8]	0:34.78 [8]	0:23.28 [7]	0:11.87 [7]	0.2L	0:34.78	+2
		Justin Stanley		800m	800m	(0:13.75)	(0:10.88)	(0:10.82)	(0:11.50)	(0:11.41)	(0:11.87)			
3	15	SCHATZI	1	70.3	0:10.49	1:10.27 [3]	0:56.80 [4]	0:46.31 [3]	0:35.34 [3]	0:23.61 [4]	0:12.05 [4]	0.4L	0:35.34	-10
		Adrian Layt		1000m	1000m	(0:13.47)	(0:10.49)	(0:10.97)	(0:11.73)	(0:11.56)	(0:12.05)			
4	2	MCNAIR	11	69.3	0:10.80	1:10.40 [4]	0:56.69 [7]	0:45.89 [7]	0:35.08 [7]	0:23.65 [6]	0:12.41 [1]	1.2L	0:35.08	-2
		Carl Spry		1000m	1000m	(0:13.71)	(0:10.80)	(0:10.81)	(0:11.43)	(0:11.24)	(0:12.41)			
5	7	CALL ME MARILYN	2	70.0	0:10.39	1:10.55 [5]	0:57.34 [1]	0:46.95 [1]	0:35.89 [1]	0:23.98 [2]	0:12.43 [3]	2L	0:35.89	-8
		Dan McGillivray		1000m	1000m	(0:13.21)	(0:10.39)	(0:11.06)	(0:11.91)	(0:11.55)	(0:12.43)			
6	4	BOLD ZIP	6	68.2	0:10.80	1:10.59 [6]	0:56.50 [9]	0:45.70 [10]	0:34.79 [10]	0:23.41 [10]	0:11.99 [10]	2.2L	0:34.79	-1
		Tessa Townsend		1000m	1000m	(0:14.09)	(0:10.80)	(0:10.91)	(0:11.38)	(0:11.42)	(0:11.99)			
7	14	MATERIAL MISTRESS	3	69.1	0:10.63	1:10.61 [7]	0:57.15 [3]	0:46.52 [4]	0:35.48 [4]	0:23.95 [5]	0:12.30 [6]	2.3L	0:35.48	-9
		Gabrielle Semmens		1000m	1000m	(0:13.46)	(0:10.63)	(0:11.04)	(0:11.53)	(0:11.65)	(0:12.30)			
8	10	SUPER VOGUE	5	69.7	0:10.76	1:10.71 [8]	0:57.16 [6]	0:46.40 [6]	0:35.49 [6]	0:23.73 [8]	0:12.21 [8]	2.8L	0:35.49	-10
		Scott Sheargold		1000m	1000m	(0:13.55)	(0:10.76)	(0:10.91)	(0:11.76)	(0:11.52)	(0:12.21)			
9	17	PRIVATE SECTOR	14	67.9	0:10.75	1:10.79 [9]	0:56.50 [11]	0:45.61 [11]	0:34.86 [11]	0:23.51 [11]	0:12.13 [11]	3.2L	0:34.86	+0
		Tahlia Fenlon		800m	800m	(0:14.29)	(0:10.89)	(0:10.75)	(0:11.35)	(0:11.38)	(0:12.13)			
10	11	SWEET FANTASY	15	70.6	0:10.74	1:10.81 [10]	0:56.72 [9]	0:45.92 [9]	0:35.18 [9]	0:23.74 [9]	0:12.26 [9]	3.4L	0:35.18	-4
		Adam Sewell		Overall	800m	(0:14.09)	(0:10.80)	(0:10.74)	(0:11.44)	(0:11.48)	(0:12.26)			

Scratched: Flying Shamus (#5), Step This Way (#9), Chatilly (#18), Nic Me Some (#3), Russian Whisper (#13), Hypothesize (#12), Sprites (#16)

DNT

Report Created: Tue 19 September 2023 16:48 GM (Note: Timing is based on position data)

[] Ranking at each section and finish No data available at this section

No data available NA

SCN Saddle cloth number DNF Did not finish Did not track



### Race 7: Classic Raceday Sat 30th Sept BM55 Handicap - 1200m

19 September 2023 - 16:27



Track Rating: Good 3, Weather: Overcast, Rail Position: True

Sec Fiel		n imes					Overall 1:10.19 (0:13.21)	1000m 0:56.98 (0:10.39)	800m 0:46.59 (0:11.06)	600m 0:35.53 (0:11.83)	400m 0:23.70 (0:11.50)	200m 0:12.20 (0:12.20)		Last 600m 0:35.53	
Ran	ık	TAB	Horse/Jockey	Barrier	Top Speed [km/h]	Fastest Section							Margin		Distance Travelled [m]
11		6	TRACK TALE	7	70.6	0:10.53	1:10.93 [11]	0:57.71 [2]	0:47.18 [2]	0:36.05 [2]	0:24.44 [1]	0:12.64 [5]	3.9L	0:36.05	-7
			McKenzie Apel		1000m	1000m	(0:13.22)	(0:10.53)	(0:11.13)	(0:11.61)	(0:11.80)	(0:12.64)			

Scratched: Flying Shamus (#5), Step This Way (#9), Chatilly (#18), Nic Me Some (#3), Russian Whisper (#13), Hypothesize (#12), Sprites (#16)



Page 2/13

NA



# Horse/Jockey Name Real Key Final Rank 1 Fastest Section Time (Section) 0:10.69 (1000m) Top Speed [km/h] (Section) 68.4 (1000m) Race State Finished



### Mackay QLD Professional

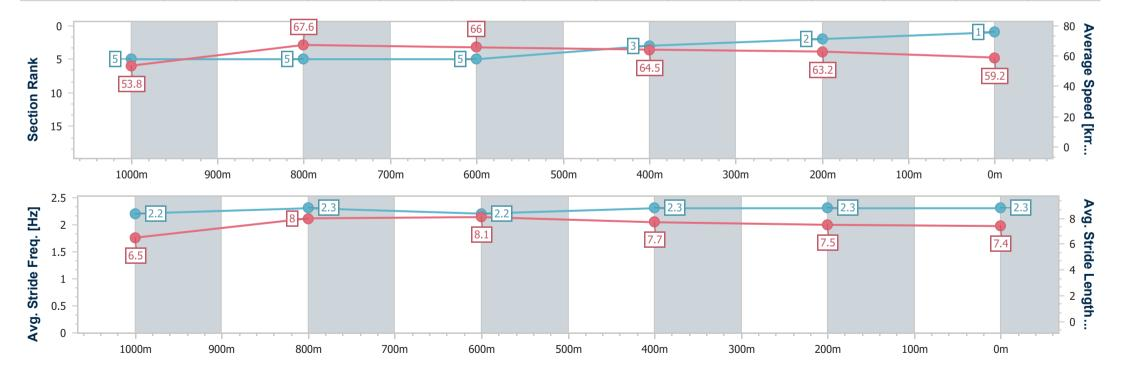
Race 7: Classic Raceday Sat 30th Sept BM55 Handicap - 1200m



19 September 2023 - 16:27

Track Rating: Good 3, Weather: Overcast, Rail Position: True

Section	Overall	1000m	800m	600m	400m	200m			
Section Times	1:10.19 [1] (0:13.50)	0:56.69 [5] (0:10.69)	0:46.00 [5] (0:10.98)	0:35.02 [5] (0:11.41)	0:23.61 [3] (0:11.45)	0:12.16 [2] (0:12.16)			
Average Speed [km/h]	53.8	67.6	66.0	64.5	63.2	59.2			
Top Speed [km/h]	68.0	68.4	67.8	65.2	64.6	62.4			
Avg. Dist. to Rail [m]	5.4	2.1	2.1	2.8	4.1	3.6			
Avg. Stride Freq. [Hz]	2.2	2.3	2.2	2.3	2.3	2.3			
Avg. Stride Length [m]	6.5	8.0	8.1	7.7	7.5	7.4			



Report Created: Tue 19 September 2023 16:48 GMT+10

[] Ranking at each section and finish

-:--- No data available at this section





Horse/Jockey Name	Microwave Jenny
Final Rank	2
Fastest Section Time (Section)	0:10.82 (800m)
Top Speed [km/h] (Section)	67.9 (800m)
Race State	Finished



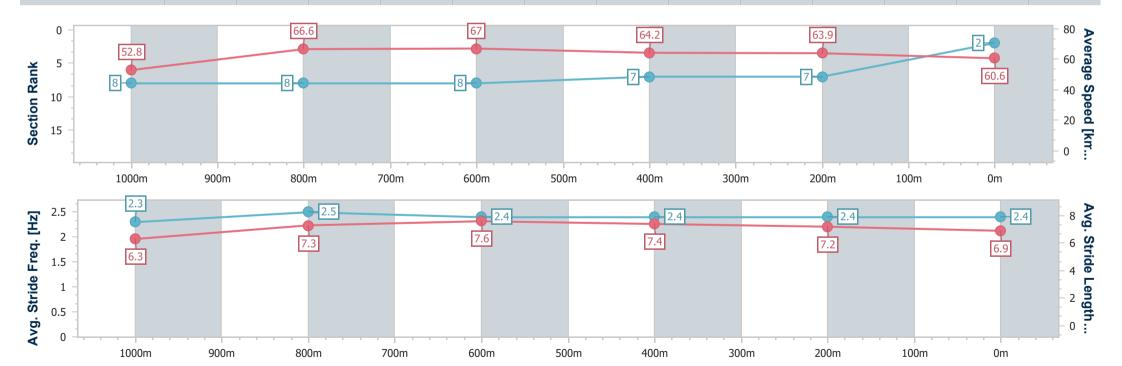
Race 7: Classic Raceday Sat 30th Sept BM55 Handicap - 1200m



19 September 2023 - 16:27

Track Rating: Good 3, Weather: Overcast, Rail Position: True

Section	Overall	1000m	800m	600m	400m	200m			
Section Times	1:10.23 [2] (0:13.75)	0:56.48 [8] (0:10.88)	0:45.60 [8] (0:10.82)	0:34.78 [8] (0:11.50)	0:23.28 [7] (0:11.41)	0:11.87 [7] (0:11.87)			
Average Speed [km/h]	52.8	66.6	67.0	64.2	63.9	60.6			
Top Speed [km/h]	65.9	67.2	67.9	65.8	64.2	63.9			
Avg. Dist. to Rail [m]	7.1	2.1	1.9	3.5	5.9	8.0			
Avg. Stride Freq. [Hz]	2.3	2.5	2.4	2.4	2.4	2.4			
Avg. Stride Length [m]	6.3	7.3	7.6	7.4	7.2	6.9			



Report Created: Tue 19 September 2023 16:48 GMT+10

[] Ranking at each section and finish

-:--- No data available at this section





## Horse/Jockey Name Schatzi Final Rank 3 Fastest Section Time (Section) 0:10.49 (1000m) Top Speed [km/h] (Section) 70.3 (1000m) Race State Finished



### Mackay QLD Professional

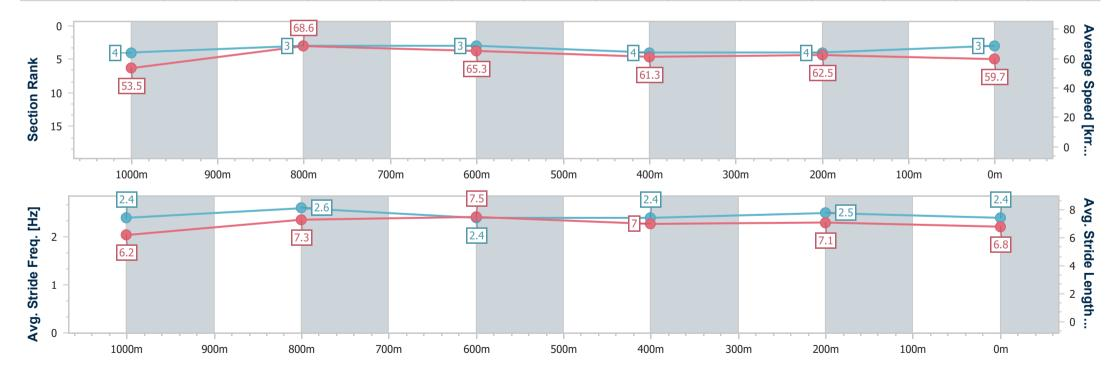
Race 7: Classic Raceday Sat 30th Sept BM55 Handicap - 1200m



19 September 2023 - 16:27

Track Rating: Good 3, Weather: Overcast, Rail Position: True

	Section	Overall	1000m	800m	600m	400m	200m
	Section Times	1:10.27 [3] (0:13.47)	0:56.80 [4] (0:10.49)	0:46.31 [3] (0:10.97)	0:35.34 [3] (0:11.73)	0:23.61 [4] (0:11.56)	0:12.05 [4] (0:12.05)
	Average Speed [km/h]	53.5	68.6	65.3	61.3	62.5	59.7
	Top Speed [km/h]	66.6	70.3	68.1	62.7	63.5	63.0
	Avg. Dist. to Rail [m]	1.2	0.6	1.0	0.9	1.8	1.4
	Avg. Stride Freq. [Hz]	2.4	2.6	2.4	2.4	2.5	2.4
4	Avg. Stride Length [m]	6.2	7.3	7.5	7.0	7.1	6.8



Report Created: Tue 19 September 2023 16:48 GMT+10

[] Ranking at each section and finish

-:--- No data available at this section

NA No data available



Page 5/13



## Horse/Jockey Name Mcnair Final Rank 4 Fastest Section Time (Section) 0:10.80 (1000m) Top Speed [km/h] (Section) 69.3 (1000m) Race State Finished



### Mackay QLD Professional

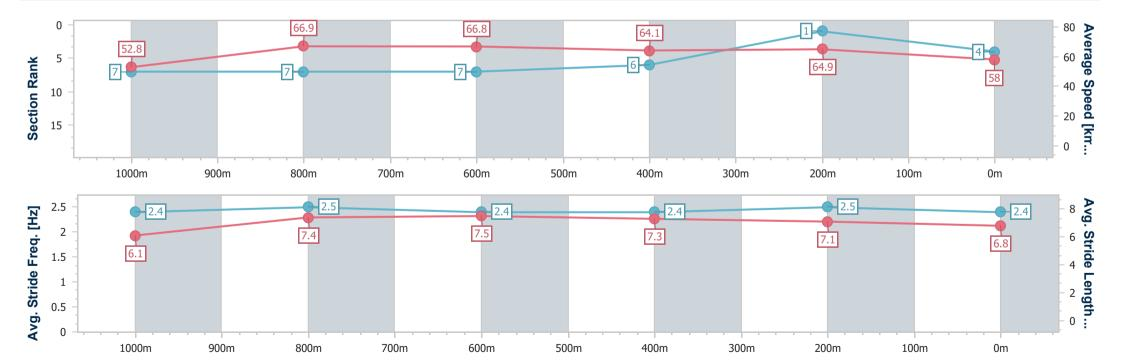
Race 7: Classic Raceday Sat 30th Sept BM55 Handicap - 1200m



19 September 2023 - 16:27

Track Rating: Good 3, Weather: Overcast, Rail Position: True

Section	Overall	1000m	800m	600m	400m	200m
Section Times	1:10.40 [4] (0:13.71)	0:56.69 [7] (0:10.80)	0:45.89 [7] (0:10.81)	0:35.08 [7] (0:11.43)	0:23.65 [6] (0:11.24)	0:12.41 [1] (0:12.41)
Average Speed [km/h]	52.8	66.9	66.8	64.1	64.9	58.0
Top Speed [km/h]	66.1	69.3	68.9	65.4	66.3	62.2
Avg. Dist. to Rail [m]	5.4	1.3	1.2	2.3	5.6	5.3
Avg. Stride Freq. [Hz]	2.4	2.5	2.4	2.4	2.5	2.4
Avg. Stride Length [m]	6.1	7.4	7.5	7.3	7.1	6.8



Report Created: Tue 19 September 2023 16:48 GMT+10

[] Ranking at each section and finish

-:--- No data available at this section

NA No data available



Page 6/13



Horse/Jockey Name	Call Me Marilyn
Final Rank	5
Fastest Section Time (Section)	0:10.39 (1000m)
Top Speed [km/h] (Section)	70.0 (1000m)
Race State	Finished



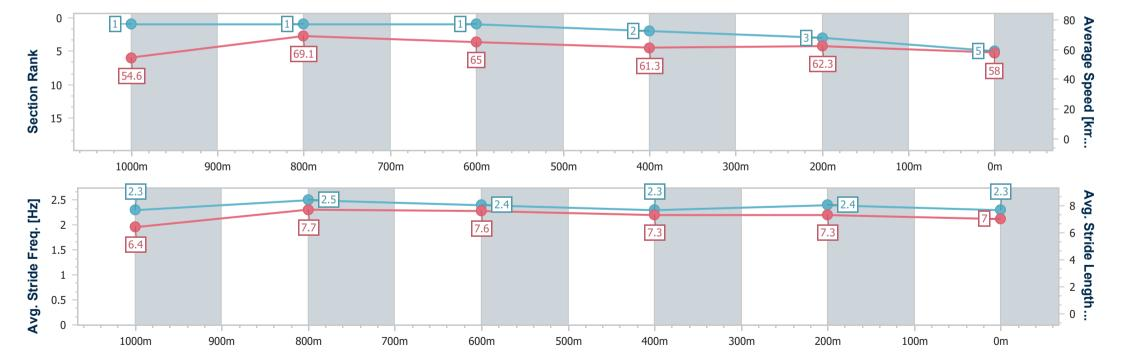
Race 7: Classic Raceday Sat 30th Sept BM55 Handicap - 1200m



19 September 2023 - 16:27

Track Rating: Good 3, Weather: Overcast, Rail Position: True

Section	Overall	1000m	800m	600m	400m	200m
Section Times	1:10.55 [5] (0:13.21)	0:57.34 [1] (0:10.39)	0:46.95 [1] (0:11.06)	0:35.89 [1] (0:11.91)	0:23.98 [2] (0:11.55)	0:12.43 [3] (0:12.43)
Average Speed [km/h]	54.6	69.1	65.0	61.3	62.3	58.0
Top Speed [km/h]	69.2	70.0	68.2	62.9	63.9	62.5
Avg. Dist. to Rail [m]	2.6	1.1	0.4	1.4	1.1	1.7
Avg. Stride Freq. [Hz]	2.3	2.5	2.4	2.3	2.4	2.3
Avg. Stride Length [m]	6.4	7.7	7.6	7.3	7.3	7.0



Report Created: Tue 19 September 2023 16:48 GMT+10

[] Ranking at each section and finish

-:--- No data available at this section





## Horse/Jockey Name Final Rank Fastest Section Time (Section) Top Speed [km/h] (Section) Race State Bold Zip 6 0:10.80 (1000m) 68.2 (1000m) Finished



### Mackay QLD Professional

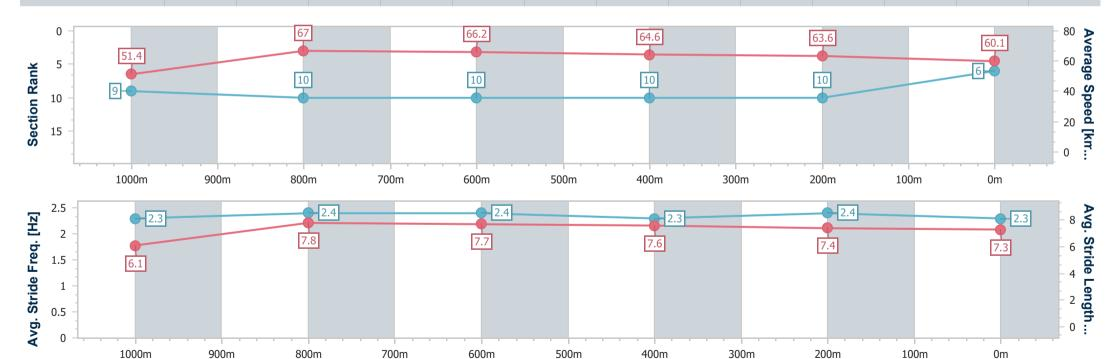
Race 7: Classic Raceday Sat 30th Sept BM55 Handicap - 1200m



19 September 2023 - 16:27

Track Rating: Good 3, Weather: Overcast, Rail Position: True

Section	Overall	1000m	800m	600m	400m	200m
Section Times	1:10.59 [6] (0:14.09)	0:56.50 [9] (0:10.80)	0:45.70 [10] (0:10.91)	0:34.79 [10] (0:11.38)	0:23.41 [10] (0:11.42)	0:11.99 [10] (0:11.99)
Average Speed [km/h]	51.4	67.0	66.2	64.6	63.6	60.1
Top Speed [km/h]	67.5	68.2	67.1	66.1	64.5	63.8
Avg. Dist. to Rail [m]	4.1	1.9	1.5	2.8	5.6	8.5
Avg. Stride Freq. [Hz]	2.3	2.4	2.4	2.3	2.4	2.3
Avg. Stride Length [m]	6.1	7.8	7.7	7.6	7.4	7.3



Report Created: Tue 19 September 2023 16:48 GMT+10

[] Ranking at each section and finish

-:--- No data available at this section





Horse/Jockey Name	Material Mistress
Final Rank	7
Fastest Section Time (Section)	0:10.63 (1000m)
Top Speed [km/h] (Section)	69.1 (1000m)
Race State	Finished



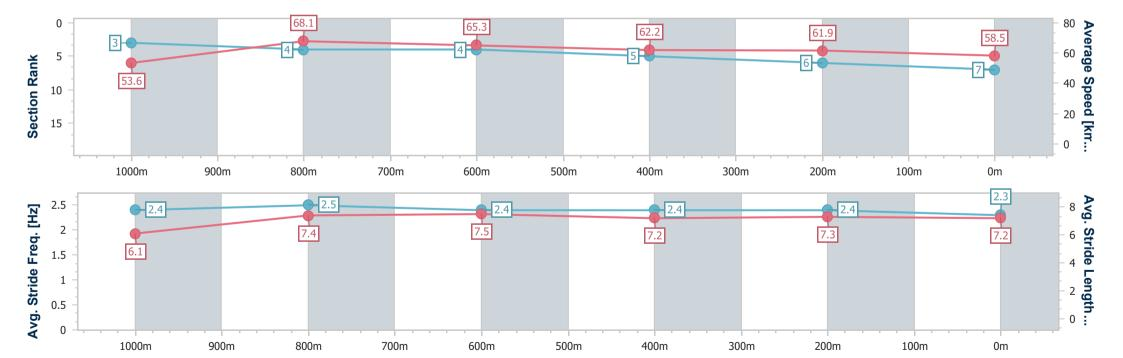
Race 7: Classic Raceday Sat 30th Sept BM55 Handicap - 1200m



19 September 2023 - 16:27

Track Rating: Good 3, Weather: Overcast, Rail Position: True

Section	Overall	1000m	800m	600m	400m	200m
Section Times	1:10.61 [7] (0:13.46)	0:57.15 [3] (0:10.63)	0:46.52 [4] (0:11.04)	0:35.48 [4] (0:11.53)	0:23.95 [5] (0:11.65)	0:12.30 [6] (0:12.30)
Average Speed [km/h]	53.6	68.1	65.3	62.2	61.9	58.5
Top Speed [km/h]	66.5	69.1	66.9	63.2	62.3	62.3
Avg. Dist. to Rail [m]	2.7	1.8	0.6	0.4	2.8	6.0
Avg. Stride Freq. [Hz]	2.4	2.5	2.4	2.4	2.4	2.3
Avg. Stride Length [m]	6.1	7.4	7.5	7.2	7.3	7.2



Report Created: Tue 19 September 2023 16:48 GMT+10

[] Ranking at each section and finish

-:--- No data available at this section

NA No data available



Page 9/13



### Horse/Jockey Name Final Rank Fastest Section Time (Section) Top Speed [km/h] (Section) Race State Super Vogue 8 0:10.76 (1000m) 69.7 (1000m) Finished



### Mackay QLD Professional

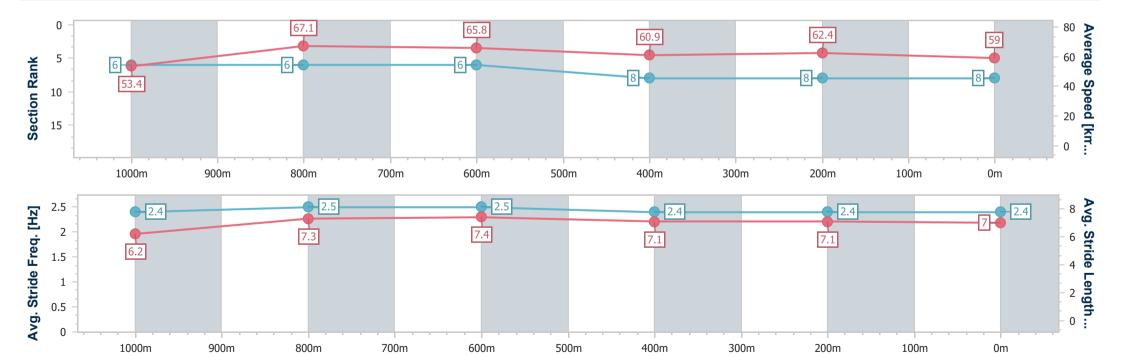
Race 7: Classic Raceday Sat 30th Sept BM55 Handicap - 1200m



19 September 2023 - 16:27

Track Rating: Good 3, Weather: Overcast, Rail Position: True

Section	Overall	1000m	800m	600m	400m	200m
Section Times	1:10.71 [8] (0:13.55)	0:57.16 [6] (0:10.76)	0:46.40 [6] (0:10.91)	0:35.49 [6] (0:11.76)	0:23.73 [8] (0:11.52)	0:12.21 [8] (0:12.21)
Average Speed [km/h]	53.4	67.1	65.8	60.9	62.4	59.0
Top Speed [km/h]	66.3	69.7	68.7	62.0	63.5	62.8
Avg. Dist. to Rail [m]	3.9	1.0	0.8	0.9	1.4	2.9
Avg. Stride Freq. [Hz]	2.4	2.5	2.5	2.4	2.4	2.4
Avg. Stride Length [m]	6.2	7.3	7.4	7.1	7.1	7.0



Report Created: Tue 19 September 2023 16:48 GMT+10

[] Ranking at each section and finish

-:--- No data available at this section

NA No data available



Page 10/13



Horse/Jockey Name	Private Sector
Final Rank	9
Fastest Section Time (Section)	0:10.75 (800m)
Top Speed [km/h] (Section)	67.9 (800m)
Race State	Finished



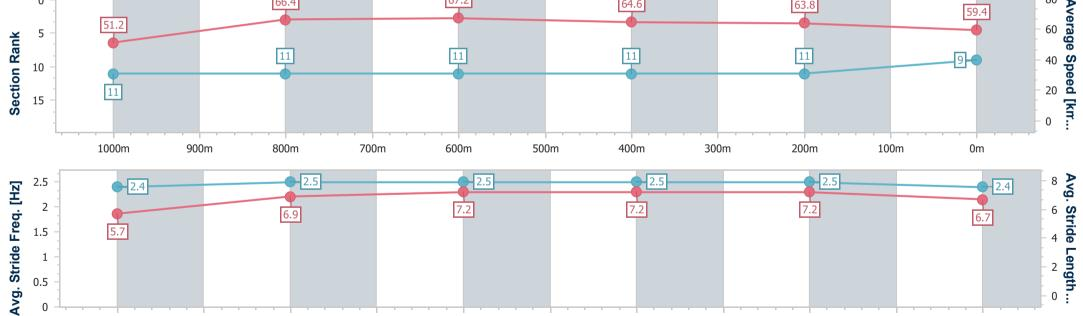
Race 7: Classic Raceday Sat 30th Sept BM55 Handicap - 1200m



19 September 2023 - 16:27

Track Rating: Good 3, Weather: Overcast, Rail Position: True

Section	Overall	1000m	800m	600m	400m	200m			
Section Times	1:10.79 [9] (0:14.29)	0:56.50 [11] (0:10.89)	0:45.61 [11] (0:10.75)	0:34.86 [11] (0:11.35)	0:23.51 [11] (0:11.38)	0:12.13 [11] (0:12.13)			
Average Speed [km/h]	51.2	66.4	67.2	64.6	63.8	59.4			
Top Speed [km/h]	66.4	67.1	67.9	66.4	64.2	62.6			
Avg. Dist. to Rail [m]	7.1	1.8	1.1	2.3	3.0	1.5			
Avg. Stride Freq. [Hz]	2.4	2.5	2.5	2.5	2.5	2.4			
Avg. Stride Length [m]	5.7	6.9	7.2	7.2	7.2	6.7			



500m

400m

300m

200m

Report Created: Tue 19 September 2023 16:48 GMT+10

900m

800m

700m

600m

[] Ranking at each section and finish

-:--- No data available at this section

1000m

NA No data available



0m

100m



Horse/Jockey Name	Sweet Fantasy
Final Rank	10
Fastest Section Time (Section)	0:10.74 (800m)
Top Speed [km/h] (Section)	70.6 (Overall)
Race State	Finished



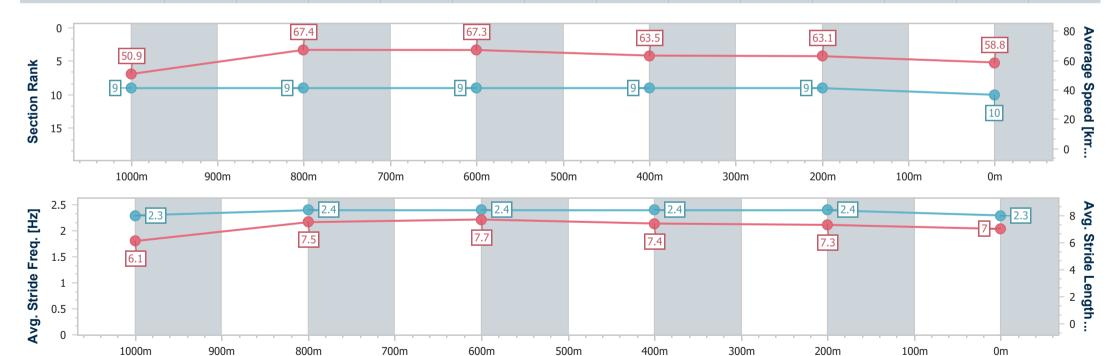
Race 7: Classic Raceday Sat 30th Sept BM55 Handicap - 1200m



19 September 2023 - 16:27

Track Rating: Good 3, Weather: Overcast, Rail Position: True

Section	Overall	1000m	800m	600m	400m	200m
Section Times	1:10.81 [10] (0:14.09)	0:56.72 [9] (0:10.80)	0:45.92 [9] (0:10.74)	0:35.18 [9] (0:11.44)	0:23.74 [9] (0:11.48)	0:12.26 [9] (0:12.26)
Average Speed [km/h]	50.9	67.4	67.3	63.5	63.1	58.8
Top Speed [km/h]	70.6	70.6	68.8	65.0	64.1	61.6
Avg. Dist. to Rail [m]	4.9	1.0	1.2	1.4	3.9	6.7
Avg. Stride Freq. [Hz]	2.3	2.4	2.4	2.4	2.4	2.3
Avg. Stride Length [m]	6.1	7.5	7.7	7.4	7.3	7.0



Report Created: Tue 19 September 2023 16:48 GMT+10

[] Ranking at each section and finish

-:--- No data available at this section





## Horse/Jockey Name Track Tale Final Rank 11 Fastest Section Time (Section) 0:10.53 (1000m) Top Speed [km/h] (Section) 70.6 (1000m) Race State Finished



### Mackay QLD Professional

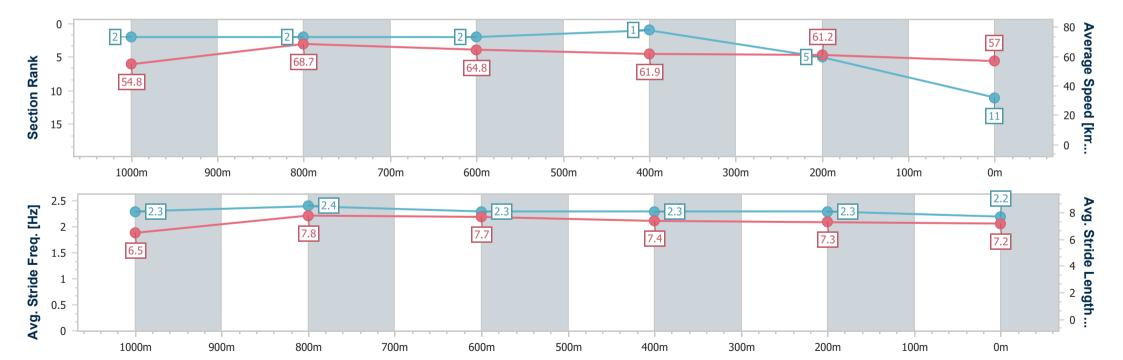
Race 7: Classic Raceday Sat 30th Sept BM55 Handicap - 1200m



19 September 2023 - 16:27

Track Rating: Good 3, Weather: Overcast, Rail Position: True

Section	Overall	1000m	800m	600m	400m	200m
Section Times	1:10.93 [11] (0:13.22)	0:57.71 [2] (0:10.53)	0:47.18 [2] (0:11.13)	0:36.05 [2] (0:11.61)	0:24.44 [1] (0:11.80)	0:12.64 [5] (0:12.64)
Average Speed [km/h]	54.8	68.7	64.8	61.9	61.2	57.0
Top Speed [km/h]	68.7	70.6	66.6	63.8	62.1	59.8
Avg. Dist. to Rail [m]	5.7	1.8	0.7	0.5	2.4	5.3
Avg. Stride Freq. [Hz]	2.3	2.4	2.3	2.3	2.3	2.2
Avg. Stride Length [m]	6.5	7.8	7.7	7.4	7.3	7.2



Report Created: Tue 19 September 2023 16:48 GMT+10

[] Ranking at each section and finish

-:--- No data available at this section

