

Sunshine Coast QLD Professional

Race 1: THE LAKEHOUSE QTIS Three-Year-Old Maiden Handicap - 1600m



24 September 2023 - 13:15

Track Rating: Good 4, Weather: Overcast, Rail Position: +2m Entire

Section Field		s				Overall 1:38.67 (0:13.65)	1400m 1:25.02 (0:11.51)	1200m 1:13.51 (0:12.31)	1000m 1:01.20 (0:12.96)	800m 0:48.24 (0:13.05)	600m 0:35.19 (0:12.32)	400m 0:22.87 (0:11.42)	Last 600m 0:35.19	
Rank	TA	B Horse/Jockey	Barrier	Top Speed [km/h]	Fastest Section									Distance Travelled [m]
1	6	PORTOROSA	8	65.0	0:11.36	1:38.67 [1]	1:24.87 [2]	1:13.26 [2]	1:00.98 [2]	0:48.03 [2]	0:35.05 [2]	0:22.81 [2]	0:35.05	
		Damien Thornton		200m	400m	(0:13.80)	(0:11.61)	(0:12.28)	(0:12.95)	(0:12.98)	(0:12.24)	(0:11.36)		
2	8	POWER PACK	2	64.3	0:11.33	1:39.17 [2]	1:25.05 [6]	1:13.38 [6]	1:01.16 [7]	0:48.29 [7]	0:35.24 [6]	0:23.00 [6]	0:35.24	+1
		Emily Lang		400m	400m	(0:14.12)	(0:11.67)	(0:12.22)	(0:12.87)	(0:13.05)	(0:12.24)	(0:11.33)		
3	5	FLYWHEEL	4	64.9	0:11.44	1:39.17 [3]	1:25.30 [4]	1:13.57 [4]	1:01.32 [4]	0:48.40 [4]	0:35.34 [5]	0:23.13 [5]	0:35.34	+3
		Taylor Marshall		1400m	400m	(0:13.87)	(0:11.73)	(0:12.25)	(0:12.92)	(0:13.06)	(0:12.21)	(0:11.44)		
4	2	LISSARO	9	65.3	0:11.21	1:39.22 [4]	1:24.80 [8]	1:13.15 [8]	1:01.01 [8]	0:48.05 [8]	0:35.02 [8]	0:22.81 [8]	0:35.02	-1
		Rikki Jamieson		400m	400m	(0:14.42)	(0:11.65)	(0:12.14)	(0:12.96)	(0:13.03)	(0:12.21)	(0:11.21)		
5	4	AUTUMN SHOW	5	64.5	0:11.49	1:39.56 [5]	1:25.44 [7]	1:13.74 [7]	1:01.66 [5]	0:48.71 [5]	0:35.84 [3]	0:23.56 [4]	0:35.84	-1
		Justin Huxtable		1400m	400m	(0:14.12)	(0:11.70)	(0:12.08)	(0:12.95)	(0:12.87)	(0:12.28)	(0:11.49)		
6	1	STORM FORCE TEN	3	64.3	0:11.68	1:40.18 [6]	1:26.38 [2]	1:14.65 [3]	1:02.40 [3]	0:49.49 [3]	0:36.45 [4]	0:24.19 [3]	0:36.45	-3
		Bailey Wheeler		Overall	400m	(0:13.80)	(0:11.73)	(0:12.25)	(0:12.91)	(0:13.04)	(0:12.26)	(0:11.68)		
7	7	FAMILY BONDING	1	63.1	0:11.66	1:40.20 [7]	1:26.09 [5]	1:14.42 [5]	1:02.22 [6]	0:49.33 [6]	0:36.24 [7]	0:23.97 [7]	0:36.24	-2
		Micheal Hellyer		1400m	400m	(0:14.11)	(0:11.67)	(0:12.20)	(0:12.89)	(0:13.09)	(0:12.27)	(0:11.66)		
8	9	INTRANSIGENT	6	65.3	0:11.51	1:40.63 [8]	1:26.98 [1]	1:15.47 [1]	1:03.16 [1]	0:50.20 [1]	0:37.15 [1]	0:24.83 [1]	0:37.15	-3
		Ben Thompson		Overall	1400m	(0:13.65)	(0:11.51)	(0:12.31)	(0:12.96)	(0:13.05)	(0:12.32)	(0:11.94)		

Scratched: Victory Roll (#3)

NA

Report Created: Sun 24 September 2023 13:47 GM (Note: Timing is based on position data)

[] Ranking at each section and finish .:-..- No data available at this section

No data available at this s

SCN Saddle cloth number
DNF Did not finish
DNT Did not track





Sunshine Coast QLD Professional

Race 1: THE LAKEHOUSE QTIS Three-Year-Old Maiden Handicap - 1600m



24 September 2023 - 13:15

Track Rating: Good 4, Weather: Overcast, Rail Position: +2m Entire

Section		200m	Last 600m
Field Times		0:11.45	0:35.19
		(0:11.45)	
Donk TAD Harras/Jackey	Dawies Ten Chard Footest	Mannin	

Rank	TAB	Horse/Jockey	Barrier	Top Speed [km/h]	Fastest Section		Margin		Distance Travelled [m]
1	6	PORTOROSA	8	65.0	0:11.36	0:11.45 [1]	1:38.67	0:35.05	
		Damien Thornton		200m	400m	(0:11.45)			
2	8	POWER PACK	2	64.3	0:11.33	0:11.67 [4]	2.8L	0:35.24	+1
		Emily Lang		400m	400m	(0:11.67)			
3	5	FLYWHEEL	4	64.9	0:11.44	0:11.69 [2]	2.9L	0:35.34	+3
		Taylor Marshall		1400m	400m	(0:11.69)			
4	2	LISSARO	9	65.3	0:11.21	0:11.60 [5]	3.1L	0:35.02	-1
		Rikki Jamieson		400m	400m	(0:11.60)			
5	4	AUTUMN SHOW	5	64.5	0:11.49	0:12.07 [3]	4.9L	0:35.84	-1
		Justin Huxtable		1400m	400m	(0:12.07)			
6	1	STORM FORCE TEN	3	64.3	0:11.68	0:12.51 [6]	8.4L	0:36.45	-3
		Bailey Wheeler		Overall	400m	(0:12.51)			
7	7	FAMILY BONDING	1	63.1	0:11.66	0:12.31 [8]	8.5L	0:36.24	-2
		Micheal Hellyer		1400m	400m	(0:12.31)			
8	9	INTRANSIGENT	6	65.3	0:11.51	0:12.89 [7]	11L	0:37.15	-3
		Ben Thompson		Overall	1400m	(0:12.89)			

Scratched: Victory Roll (#3)

NA

Report Created: Sun 24 September 2023 13:47 GM (Note: Timing is based on position data)

[] Ranking at each section and finish .:-.- No data available at this section

No data available at this section No data available

SCN Saddle cloth number
DNF Did not finish
DNT Did not track





Horse/Jockey Name Portorosa Final Rank 1 Fastest Section Time (Section) 0:11.36 (400m) Top Speed [km/h] (Section) 65.0 (200m) Race State Finished



Sunshine Coast QLD Professional

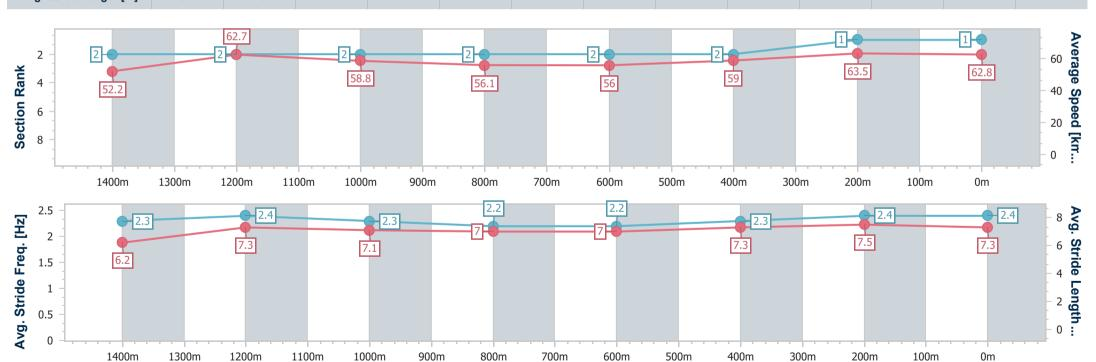
Race 1: THE LAKEHOUSE QTIS Three-Year-Old Maiden Handicap - 1600m



24 September 2023 - 13:15

Track Rating: Good 4, Weather: Overcast, Rail Position: +2m Entire

Section	Overall	1400m	1200m	1000m	800m	600m	400m	200m	
Section Times	1:38.67 [1] (0:13.80)	1:24.87 [2] (0:11.61)	1:13.26 [2] (0:12.28)	1:00.98 [2] (0:12.95)	0:48.03 [2] (0:12.98)	0:35.05 [2] (0:12.24)	0:22.81 [2] (0:11.36)	0:11.45 [1] (0:11.45)	
Average Speed [km/h]	52.2	62.7	58.8	56.1	56.0	59.0	63.5	62.8	
Top Speed [km/h]	64.7	64.4	61.4	57.3	57.2	61.8	64.6	65.0	
Avg. Dist. to Rail [m]	9.6	5.5	3.7	3.3	1.5	0.8	3.0	4.5	
Avg. Stride Freq. [Hz]	2.3	2.4	2.3	2.2	2.2	2.3	2.4	2.4	
Avg. Stride Length [m]	6.2	7.3	7.1	7.0	7.0	7.3	7.5	7.3	



Report Created: Sun 24 September 2023 13:47 GMT+10

[] Ranking at each section and finish

-:--- No data available at this section

NA No data available



Page 3/10



Horse/Jockey Name Power Pack Final Rank 2 Fastest Section Time (Section) 0:11.33 (400m) Top Speed [km/h] (Section) 64.3 (400m) Race State Finished



Sunshine Coast QLD Professional

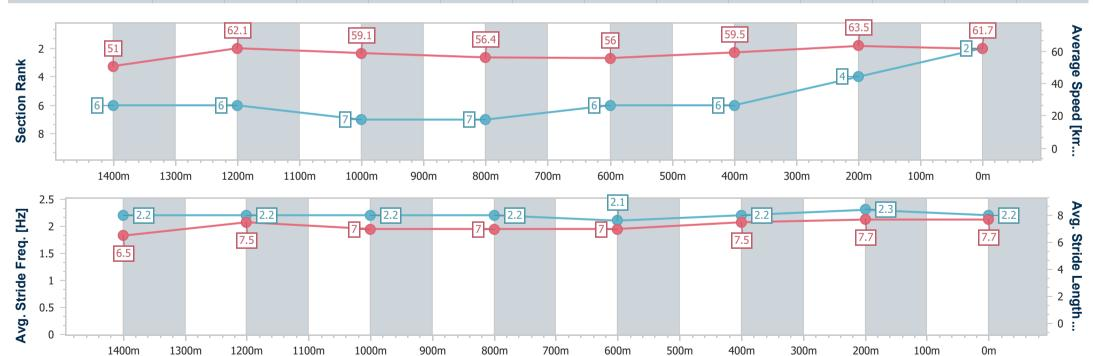
Race 1: THE LAKEHOUSE QTIS Three-Year-Old Maiden Handicap - 1600m



24 September 2023 - 13:15

Track Rating: Good 4, Weather: Overcast, Rail Position: +2m Entire

Section	Overall	1400m	1200m	1000m	800m	600m	400m	200m			
Section Times	1:39.17 [2] (0:14.12)	1:25.05 [6] (0:11.67)	1:13.38 [6] (0:12.22)	1:01.16 [7] (0:12.87)	0:48.29 [7] (0:13.05)	0:35.24 [6] (0:12.24)	0:23.00 [6] (0:11.33)	0:11.67 [4] (0:11.67)			
Average Speed [km/h]	51.0	62.1	59.1	56.4	56.0	59.5	63.5	61.7			
Top Speed [km/h]	62.8	63.2	60.2	57.2	57.7	62.9	64.3	63.1			
Avg. Dist. to Rail [m]	4.7	3.4	3.4	3.2	2.4	1.5	5.3	7.6			
Avg. Stride Freq. [Hz]	2.2	2.2	2.2	2.2	2.1	2.2	2.3	2.2			
Avg. Stride Length [m]	6.5	7.5	7.0	7.0	7.0	7.5	7.7	7.7			



Report Created: Sun 24 September 2023 13:47 GMT+10

[] Ranking at each section and finish

-:--- No data available at this section

NA No data available



Page 4/10



Horse/Jockey Name Flywheel Final Rank 3 Fastest Section Time (Section) 0:11.44 (400m) Top Speed [km/h] (Section) 64.9 (1400m) Race State Finished



Sunshine Coast QLD Professional

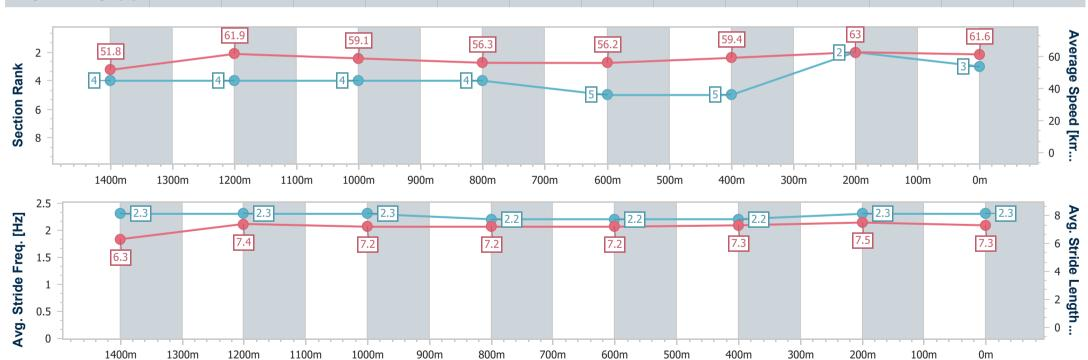
Race 1: THE LAKEHOUSE QTIS Three-Year-Old Maiden Handicap - 1600m



24 September 2023 - 13:15

Track Rating: Good 4, Weather: Overcast, Rail Position: +2m Entire

Section	Overall	1400m	1200m	1000m	800m	600m	400m	200m	
Section Times	1:39.17 [3] (0:13.87)	1:25.30 [4] (0:11.73)	1:13.57 [4] (0:12.25)	1:01.32 [4] (0:12.92)	0:48.40 [4] (0:13.06)	0:35.34 [5] (0:12.21)	0:23.13 [5] (0:11.44)	0:11.69 [2] (0:11.69)	
Average Speed [km/h]	51.8	61.9	59.1	56.3	56.2	59.4	63.0	61.6	
Top Speed [km/h]	64.1	64.9	61.0	57.7	57.3	61.8	64.1	63.0	
Avg. Dist. to Rail [m]	6.2	3.7	4.6	4.1	3.0	1.2	4.4	5.4	
Avg. Stride Freq. [Hz]	2.3	2.3	2.3	2.2	2.2	2.2	2.3	2.3	
Avg. Stride Length [m]	6.3	7.4	7.2	7.2	7.2	7.3	7.5	7.3	



Report Created: Sun 24 September 2023 13:47 GMT+10

[] Ranking at each section and finish

-:--- No data available at this section

NA No data available



Page 5/10



Horse/Jockey Name Lissaro Final Rank 4 Fastest Section Time (Section) Top Speed [km/h] (Section) Race State Lissaro 6 65.3 (400m) Finished



Sunshine Coast QLD Professional

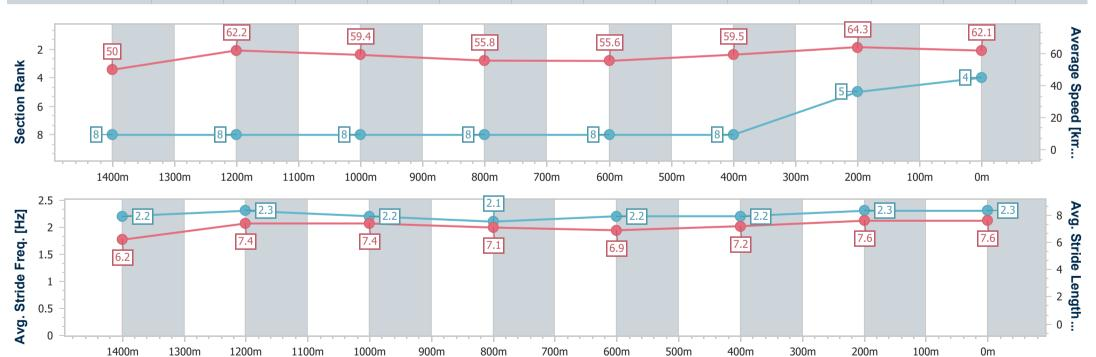
Race 1: THE LAKEHOUSE QTIS Three-Year-Old Maiden Handicap - 1600m



24 September 2023 - 13:15

Track Rating: Good 4, Weather: Overcast, Rail Position: +2m Entire

Section	Overall	1400m	1200m	1000m	800m	600m	400m	200m	
Section Times	1:39.22 [4] (0:14.42)	1:24.80 [8] (0:11.65)	1:13.15 [8] (0:12.14)	1:01.01 [8] (0:12.96)	0:48.05 [8] (0:13.03)	0:35.02 [8] (0:12.21)	0:22.81 [8] (0:11.21)	0:11.60 [5] (0:11.60)	
Average Speed [km/h]	50.0	62.2	59.4	55.8	55.6	59.5	64.3	62.1	
Top Speed [km/h]	62.4	63.2	60.3	57.0	57.3	62.6	65.3	64.2	
Avg. Dist. to Rail [m]	8.9	2.4	2.3	2.2	1.4	1.4	7.2	10.2	
Avg. Stride Freq. [Hz]	2.2	2.3	2.2	2.1	2.2	2.2	2.3	2.3	
Avg. Stride Length [m]	6.2	7.4	7.4	7.1	6.9	7.2	7.6	7.6	



Report Created: Sun 24 September 2023 13:47 GMT+10

[] Ranking at each section and finish

-:--- No data available at this section

NA No data available



Page 6/10





Sunshine Coast QLD Professional

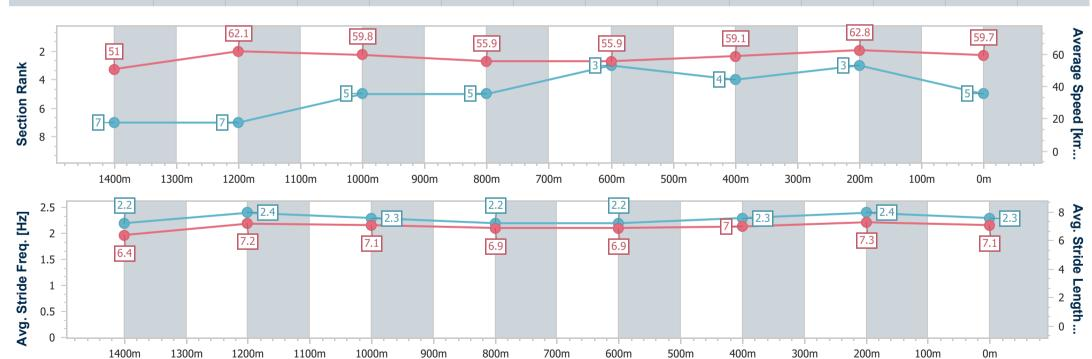
Race 1: THE LAKEHOUSE QTIS Three-Year-Old Maiden Handicap - 1600m



24 September 2023 - 13:15

Track Rating: Good 4, Weather: Overcast, Rail Position: +2m Entire

Section	Overall	1400m	1200m	1000m	800m	600m	400m	200m	
Section Times	1:39.56 [5] (0:14.12)	1:25.44 [7] (0:11.70)	1:13.74 [7] (0:12.08)	1:01.66 [5] (0:12.95)	0:48.71 [5] (0:12.87)	0:35.84 [3] (0:12.28)	0:23.56 [4] (0:11.49)	0:12.07 [3] (0:12.07)	
Average Speed [km/h]	51.0	62.1	59.8	55.9	55.9	59.1	62.8	59.7	
Top Speed [km/h]	64.3	64.5	61.7	57.4	57.2	61.4	63.8	62.0	
Avg. Dist. to Rail [m]	6.9	3.5	3.2	2.4	0.2	1.5	6.3	8.3	
Avg. Stride Freq. [Hz]	2.2	2.4	2.3	2.2	2.2	2.3	2.4	2.3	
Avg. Stride Length [m]	6.4	7.2	7.1	6.9	6.9	7.0	7.3	7.1	



Report Created: Sun 24 September 2023 13:47 GMT+10

[] Ranking at each section and finish

-:--.- No data available at this section

NA No data available



Page 7/10



Horse/Jockey Name Final Rank Fastest Section Time (Section) Top Speed [km/h] (Section) Race State Storm Force Ten 6 6 0:11.68 (400m) Finished



Sunshine Coast QLD Professional

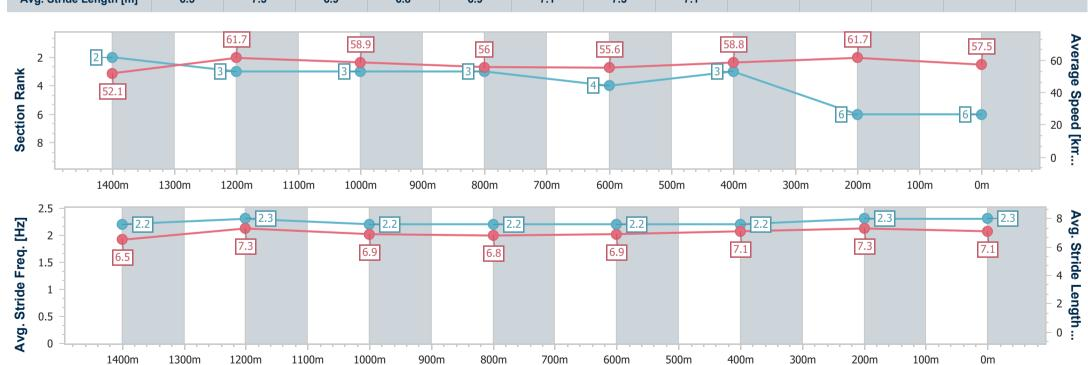
Race 1: THE LAKEHOUSE QTIS Three-Year-Old Maiden Handicap - 1600m



24 September 2023 - 13:15

Track Rating: Good 4, Weather: Overcast, Rail Position: +2m Entire

Section	Overall	1400m	1200m	1000m	800m	600m	400m	200m			
Section Times	1:40.18 [6] (0:13.80)	1:26.38 [2] (0:11.73)	1:14.65 [3] (0:12.25)	1:02.40 [3] (0:12.91)	0:49.49 [3] (0:13.04)	0:36.45 [4] (0:12.26)	0:24.19 [3] (0:11.68)	0:12.51 [6] (0:12.51)			
Average Speed [km/h]	52.1	61.7	58.9	56.0	55.6	58.8	61.7	57.5			
Top Speed [km/h]	64.3	63.6	60.7	56.9	57.5	60.8	63.0	59.8			
Avg. Dist. to Rail [m]	5.2	2.3	2.2	2.0	1.1	0.2	0.6	2.1			
Avg. Stride Freq. [Hz]	2.2	2.3	2.2	2.2	2.2	2.2	2.3	2.3			
Avg. Stride Length [m]	6.5	7.3	6.9	6.8	6.9	7.1	7.3	7.1			



Report Created: Sun 24 September 2023 13:47 GMT+10

[] Ranking at each section and finish

-:--- No data available at this section

NA No data available



Page 8/10



Horse/Jockey Name Family Bonding Final Rank 7 Fastest Section Time (Section) 0:11.66 (400m) Top Speed [km/h] (Section) 63.1 (1400m) Race State Finished



Sunshine Coast QLD Professional

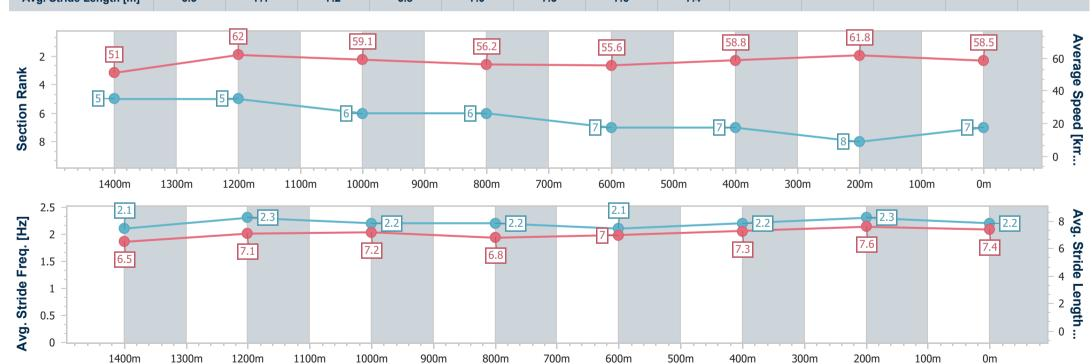
Race 1: THE LAKEHOUSE QTIS Three-Year-Old Maiden Handicap - 1600m



24 September 2023 - 13:15

Track Rating: Good 4, Weather: Overcast, Rail Position: +2m Entire

Section	Overall	1400m	1200m	1000m	800m	600m	400m	200m	
Section Times	1:40.20 [7] (0:14.11)	1:26.09 [5] (0:11.67)	1:14.42 [5] (0:12.20)	1:02.22 [6] (0:12.89)	0:49.33 [6] (0:13.09)	0:36.24 [7] (0:12.27)	0:23.97 [7] (0:11.66)	0:12.31 [8] (0:12.31)	
Average Speed [km/h]	51.0	62.0	59.1	56.2	55.6	58.8	61.8	58.5	
Top Speed [km/h]	62.9	63.1	60.6	57.1	57.1	61.4	62.7	60.9	
Avg. Dist. to Rail [m]	3.4	2.3	2.3	2.3	1.6	0.7	2.3	3.7	
Avg. Stride Freq. [Hz]	2.1	2.3	2.2	2.2	2.1	2.2	2.3	2.2	
Avg. Stride Length [m]	6.5	7.1	7.2	6.8	7.0	7.3	7.6	7.4	



Report Created: Sun 24 September 2023 13:47 GMT+10

[] Ranking at each section and finish

-:--- No data available at this section

NA No data available



Page 9/10



Horse/Jockey Name Intransigent Final Rank 8 Fastest Section Time (Section) 0:11.51 (1400m) Top Speed [km/h] (Section) 65.3 (Overall) Race State Finished



Sunshine Coast QLD Professional

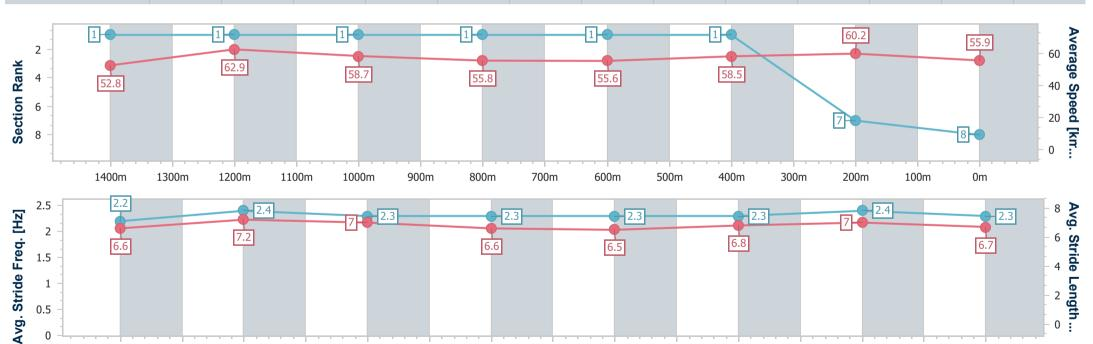
Race 1: THE LAKEHOUSE QTIS Three-Year-Old Maiden Handicap - 1600m



24 September 2023 - 13:15

Track Rating: Good 4, Weather: Overcast, Rail Position: +2m Entire

Section	Overall	1400m	1200m	1000m	800m	600m	400m	200m		
Section Times	1:40.63 [8] (0:13.65)	1:26.98 [1] (0:11.51)	1:15.47 [1] (0:12.31)	1:03.16 [1] (0:12.96)	0:50.20 [1] (0:13.05)	0:37.15 [1] (0:12.32)	0:24.83 [1] (0:11.94)	0:12.89 [7] (0:12.89)		
Average Speed [km/h]	52.8	62.9	58.7	55.8	55.6	58.5	60.2	55.9		
Top Speed [km/h]	65.3	65.0	61.6	56.9	56.8	61.6	61.6	59.0		
Avg. Dist. to Rail [m]	7.9	3.5	2.2	2.1	1.3	0.3	2.1	5.1		
Avg. Stride Freq. [Hz]	2.2	2.4	2.3	2.3	2.3	2.3	2.4	2.3		
Avg. Stride Length [m]	6.6	7.2	7.0	6.6	6.5	6.8	7.0	6.7		



700m

600m

500m

400m

Report Created: Sun 24 September 2023 13:47 GMT+10

1300m

1200m

1100m

1000m

900m

800m

[] Ranking at each section and finish

-:--- No data available at this section

1400m

NA No data available



100m

0m

Page 10/10

200m

300m