

Race 1: WIMMERS PREMIUM SOFT DRINKS QTIS Three-Year-Old BENCHMARK 65 Handicap - 1000m

29 September 2023 - 17:27



Track Rating: Good 4, Weather: Fine, Rail Position: +4m

Section Field		s				Overall 0:58.48 (0:13.47)	800m 0:45.01 (0:10.96)	600m 0:34.05 (0:11.30)	400m 0:22.75 (0:10.89)	200m 0:11.86 (0:11.86)		Last 600m 0:34.05	
Rank	TAB	B Horse/Jockey	Barrier	Top Speed [km/h]	Fastest Section						Margin		Distance Travelled [m]
1	5	OBEROI PRINCESS	1	67.3	0:10.88	0:58.48 [1]	0:44.93 [2]	0:33.90 [2]	0:22.74 [2]	0:11.86 [1]	0:58.48	0:33.90	
		Samantha Collett		800m	400m	(0:13.55)	(0:11.03)	(0:11.16)	(0:10.88)	(0:11.86)			
2	4	DOYLE	6	68.8	0:10.96	0:58.60 [2]	0:45.13 [1]	0:34.17 [1]	0:22.87 [1]	0:11.89 [2]	0.5L	0:34.17	+2
		Damien Thornton		800m	800m	(0:13.47)	(0:10.96)	(0:11.30)	(0:10.98)	(0:11.89)			
3	6	FROZEN MISS	3	67.3	0:10.99	0:58.74 [3]	0:45.14 [3]	0:34.09 [4]	0:22.76 [3]	0:11.77 [3]	1.3L	0:34.09	+6
		Taylor Marshall		800m	400m	(0:13.60)	(0:11.05)	(0:11.33)	(0:10.99)	(0:11.77)			
4	1	TOP FUN	4	67.6	0:11.02	0:58.93 [4]	0:45.08 [6]	0:34.06 [6]	0:22.79 [5]	0:11.71 [5]	2.3L	0:34.06	+7
		Emily Lang		800m	800m	(0:13.85)	(0:11.02)	(0:11.27)	(0:11.08)	(0:11.71)			
5	8	REVITUP CHARLIE	8	68.6	0:10.96	0:59.08 [5]	0:45.25 [5]	0:34.29 [5]	0:23.10 [4]	0:11.88 [4]	3.1L	0:34.29	+2
		Mark Du Plessis		800m	800m	(0:13.83)	(0:10.96)	(0:11.19)	(0:11.22)	(0:11.88)			
6	7	ONYABIKE CHARLIE	5	67.7	0:10.89	1:00.49 [6]	0:46.74 [4]	0:35.85 [3]	0:24.34 [6]	0:12.82 [6]	11.4L	0:35.85	+8
		Cejay Graham		800m	800m	(0:13.75)	(0:10.89)	(0:11.51)	(0:11.52)	(0:12.82)			

Scratched: Shot Of Whiskey (#2), Heartoni (#3)

Report Created: Fri 29 September 2023 18:03 GMT (Note: Timing is based on position data)

[] Ranking at each section and finish .:-.- No data available at this section

No data available

NA

SCN Saddle cloth number
DNF Did not finish
DNT Did not track





Horse/Jockey Name	Oberoi Princess
Final Rank	1
Fastest Section Time (Section)	0:10.88 (400m)
Top Speed [km/h] (Section)	67.3 (800m)
Race State	Finished



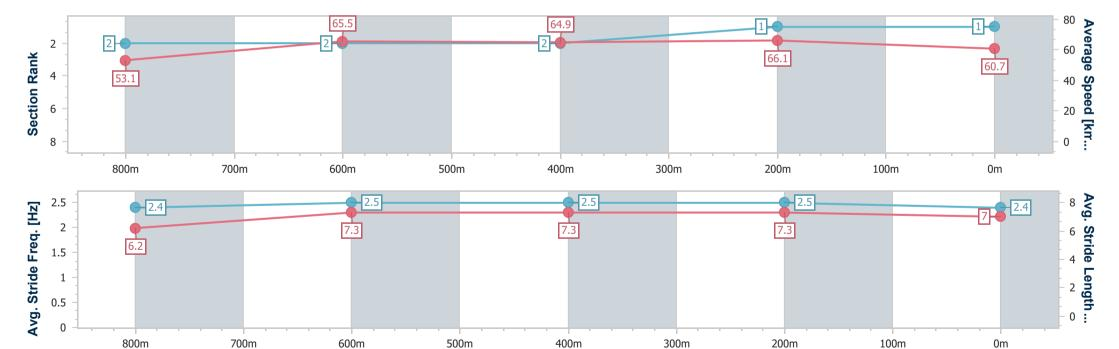
Race 1: WIMMERS PREMIUM SOFT DRINKS QTIS Three-Year-Old BENCHMARK 65 Handicap - 1000m



29 September 2023 - 17:27

Track Rating: Good 4, Weather: Fine, Rail Position: +4m

Section	Overall	800m	600m	400m	200m
Section Times	0:58.48 [1] (0:13.55)	0:44.93 [2] (0:11.03)	0:33.90 [2] (0:11.16)	0:22.74 [2] (0:10.88)	0:11.86 [1] (0:11.86)
Average Speed [km/h]	53.1	65.5	64.9	66.1	60.7
Top Speed [km/h]	67.2	67.3	65.7	67.2	64.1
Avg. Dist. to Rail [m]	2.2	1.1	0.8	3.2	4.6
Avg. Stride Freq. [Hz]	2.4	2.5	2.5	2.5	2.4
Avg. Stride Length [m]	6.2	7.3	7.3	7.3	7.0



Report Created: Fri 29 September 2023 18:03 GMT+10

[] Ranking at each section and finish

-:--- No data available at this section

NA No data available





Horse/Jockey Name	Doyle
Final Rank	2
Fastest Section Time (Section)	0:10.96 (800m)
Top Speed [km/h] (Section)	68.8 (800m)
Race State	Finished



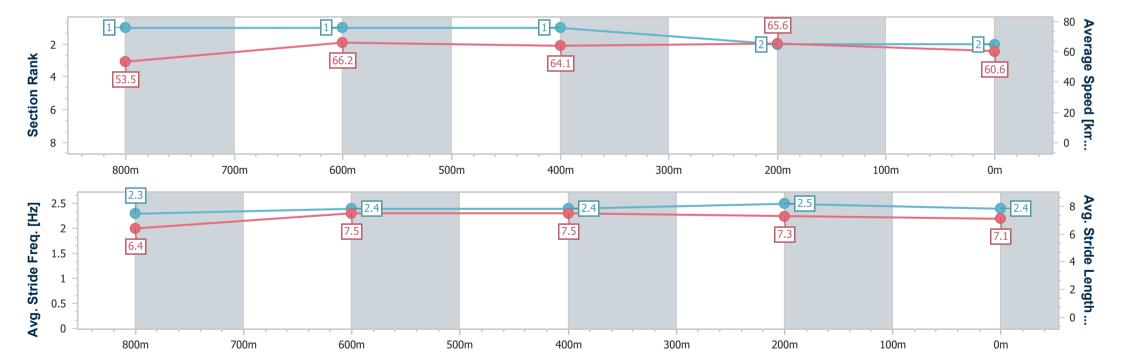
Race 1: WIMMERS PREMIUM SOFT DRINKS QTIS Three-Year-Old BENCHMARK 65 Handicap - 1000m



29 September 2023 - 17:27

Track Rating: Good 4, Weather: Fine, Rail Position: +4m

Section	Overall	800m	600m	400m	200m
Section Times	0:58.60 [2] (0:13.47)	0:45.13 [1] (0:10.96)	0:34.17 [1] (0:11.30)	0:22.87 [1] (0:10.98)	0:11.89 [2] (0:11.89)
Average Speed [km/h]	53.5	66.2	64.1	65.6	60.6
Top Speed [km/h]	68.4	68.8	65.5	67.0	64.2
Avg. Dist. to Rail [m]	6.2	2.5	1.2	2.2	3.7
Avg. Stride Freq. [Hz]	2.3	2.4	2.4	2.5	2.4
Avg. Stride Length [m]	6.4	7.5	7.5	7.3	7.1



Report Created: Fri 29 September 2023 18:03 GMT+10

[] Ranking at each section and finish

-:--- No data available at this section

NA No data available



Page 3/7



Horse/Jockey Name	Frozen Miss
Final Rank	3
Fastest Section Time (Section)	0:10.99 (400m)
Top Speed [km/h] (Section)	67.3 (800m)
Race State	Finished



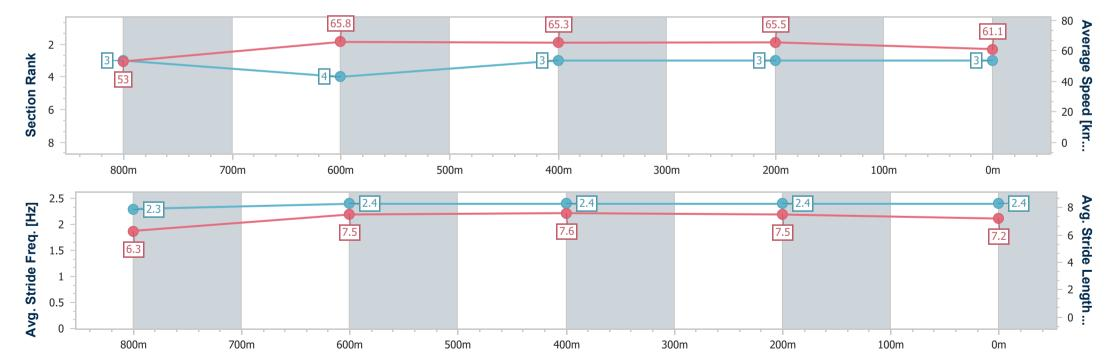
Race 1: WIMMERS PREMIUM SOFT DRINKS QTIS Three-Year-Old BENCHMARK 65 Handicap - 1000m



29 September 2023 - 17:27

Track Rating: Good 4, Weather: Fine, Rail Position: +4m

Section	Overall	800m	600m	400m	200m
Section Times	0:58.74 [3] (0:13.60)	0:45.14 [3] (0:11.05)	0:34.09 [4] (0:11.33)	0:22.76 [3] (0:10.99)	0:11.77 [3] (0:11.77)
Average Speed [km/h]	53.0	65.8	65.3	65.5	61.1
Top Speed [km/h]	67.0	67.3	66.4	66.1	65.2
Avg. Dist. to Rail [m]	3.6	2.9	4.5	5.5	7.5
Avg. Stride Freq. [Hz]	2.3	2.4	2.4	2.4	2.4
Avg. Stride Length [m]	6.3	7.5	7.6	7.5	7.2



Report Created: Fri 29 September 2023 18:03 GMT+10

[] Ranking at each section and finish

-:--- No data available at this section

NA No data available



Page 4/7



Horse/Jockey Name	Top Fun
Final Rank	4
Fastest Section Time (Section)	0:11.02 (800m)
Top Speed [km/h] (Section)	67.6 (800m)
Race State	Finished



Race 1: WIMMERS PREMIUM SOFT DRINKS QTIS Three-Year-Old BENCHMARK 65 Handicap - 1000m



29 September 2023 - 17:27

Track Rating: Good 4, Weather: Fine, Rail Position: +4m

Section Overall 800m 600m 400m 200m	Track Rating: Good 4, Weather: Fine, Rail Position: +4m			imoned		Otato	Ruoc	
(0:11.3.85) (0:11.02) (0:11.27) (0:11.08) (0:11.71) Average Speed [km/h] 52.0 66.4 65.5 65.0 61.5 Top Speed [km/h] 66.7 67.6 66.7 65.9 63.4 Avg. Dist. to Rail [m] 4.6 3.8 4.3 6.1 7.4 Avg. Stride Freq. [Hz] 2.3 2.5 2.5 2.4 2.4 Avg. Stride Length [m] 6.1 7.3 7.3 7.4 7.1 2 2 2 2 3 3 3 4 4 5 5 5 5 5 5 5 5 5 5 5		00m	400m	600m	800m	Overall	Section	
Top Speed [km/h] 66.7 67.6 66.7 65.9 63.4 Avg. Dist. to Rail [m] 4.6 3.8 4.3 6.1 7.4 Avg. Stride Freq. [htz] 2.3 2.5 2.5 2.4 2.4 Avg. Stride Length [m] 6.1 7.3 7.3 7.4 7.1 Avg. Stride Length [m] 6.1 5.5 65.5		1.71 [5] 11.71)	0:22.79 [5] (0:11.08)	0:34.06 [6] (0:11.27)	0:45.08 [6] (0:11.02)	0:58.93 [4] (0:13.85)	Section Times	
Avg. Stride Freq. [Hz] 2.3 2.5 2.5 2.4 2.4 Avg. Stride Length [m] 6.1 7.3 7.3 7.4 7.1 Avg. Stride Length [m] 6.1 5.0 5.5 5.5 5.5 5.5 5.5 5.5 5.5 5.5 5.5 5.5 5.5 5.5 5.5 5.5 5.5 5.5 5.5 5.5 5.5 5.5 5.5 5.5 5.5 5.5 5.5 5.5 5.5 5.5 5.5 5.5 5.5 5.5 5.5 5.5 5.5 5.5 5.5 5.5 5.5 5.5 5.5 5.5 5.5 5.5 5.5 5.5 5.5 5.5 5.5 5.5 5.5 5.5 5.5 5.5 5.5 5.5 5.5 5.5 5.5 5.5 5.5 5.5 5.5 5.5 5.5 5.5 5.5 5.5 5.5 5.5 5.5 5.5 5.5 5.5 5.5 5.5 5.5 5.5 5.5 5.5 5.5 5.5 5.5 5.5 5.5 5.5 5.5 5.5 5.5 5.5 5.5 5.5 5.5 5.5 5.5 5.5 5.5 5.5 5.5 5.5 5.5 5.5 5.5 5.5 5.5 5.5 5.5 5.5 5.5 5.5 5.5 5.5 5.5 5.5 5.5 5.5 5.5 5.5 5.5 5.5 5.5 5.5 5.5 5.5 5.5 5.5 5.5 5.5 5.5 5.5 5.5 5.5 5.5 5.5 5.5 5.5 5.5 5.5 5.5 5.5 5.5 5.5 5.5 5.5 5.5 5.5 5.5 5.5 5.5 5.5 5.5 5.5 5.5 5.5 5.5 5.5 5.5 5.5 5.5 5.5 5.5 5.5 5.5 5.5 5.5 5.5 5.5 5.5 5.5 5.5 5.5 5.5 5.5 5.5 5.5 5.5 5.5 5.5 5.5 5.5 5.5 5.5 5.5 5.5 5.5 5.5 5.5 5.5 5.5 5.5 5.5 5.5 5.5 5.5 5.5 5.5 5.5 5.5 5.5 5.5 5.5 5.5 5.5 5.5 5.5 5.5 5.5 5.5 5.5 5.5 5.5 5.5 5.5 5.5 5.5 5.5 5.5 5.5 5.5 5.5 5.5 5.5 5.5 5.5 5.5 5.5 5.5 5.5 5.5 5.5 5.5 5.5 5.5 5.5 5.5 5.5 5.5 5.5 5.5 5.5 5.5 5.5 5.5 5.5 5.5 5.5 5.5 5.5 5.5 5.5 5.5 5.5 5.5 5.5 5.5 5.5 5.5 5.5 5.5 5.5 5.5 5.5 5.5 5.5 5.5 5.5 5.5 5.5 5.5 5.5 5.5 5.5 5.5 5.5 5.5 5.5 5.5 5.5 5.5 5.5 5.5 5.5 5.5 5.5 5.5 5.5 5.5 5.5 5.5 5.5 5.5 5.5 5.5 5.5 5.5 5.5 5.5 5.5 5.5 5.5 5.5 5.5 5.5 5.5 5.5 5.5 5.5 5.5 5.5 5.5 5.5 5.5 5.5 5.5 5.5 5.5 5.5 5.5 5.5 5.5		61.5	65.0	65.5	66.4	52.0	verage Speed [km/h]	Av
Avg. Stride Freq. [Hz] 2.3 2.5 2.5 2.4 2.4 Avg. Stride Length [m] 6.1 7.3 7.3 7.4 7.1 Avg. Stride Length [m] 6.1 7.3 7.3 7.4 7.1		63.4	65.9	66.7	67.6	66.7	Top Speed [km/h]	-
Avg. Stride Length [m] 6.1 7.3 7.4 7.1 2		7.4	6.1	4.3	3.8	4.6	Avg. Dist. to Rail [m]	A
2		2.4	2.4	2.5	2.5	2.3	vg. Stride Freq. [Hz]	A۱
2 2 4 4 4 6 5 6 6 6 6 6 6 6 6 6 6 6 6 6 6 6		7.1	7.4	7.3	7.3	6.1	vg. Stride Length [m]	Av
2.5 b 2 2 2.5 7.3 7.4 7.1 6.1	60 geed kn	5		6			6 6 8	Section Rank
A V O	2.4	*[2.5	0m	70	2.5 - 2.3 2 - 1.5 - 6.1	Stride Freq. [H

400m

300m

200m

Report Created: Fri 29 September 2023 18:03 GMT+10

700m

600m

500m

[] Ranking at each section and finish

-:--- No data available at this section

800m

NA No data available



0m

100m



Horse/Jockey Name	Revitup Charlie
Final Rank	5
Fastest Section Time (Section)	0:10.96 (800m)
Top Speed [km/h] (Section)	68.6 (800m)
Race State	Finished

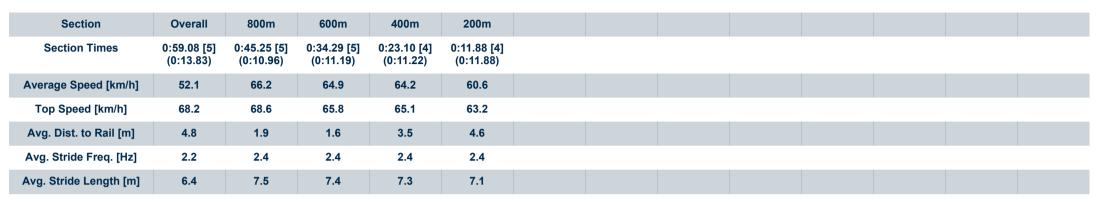


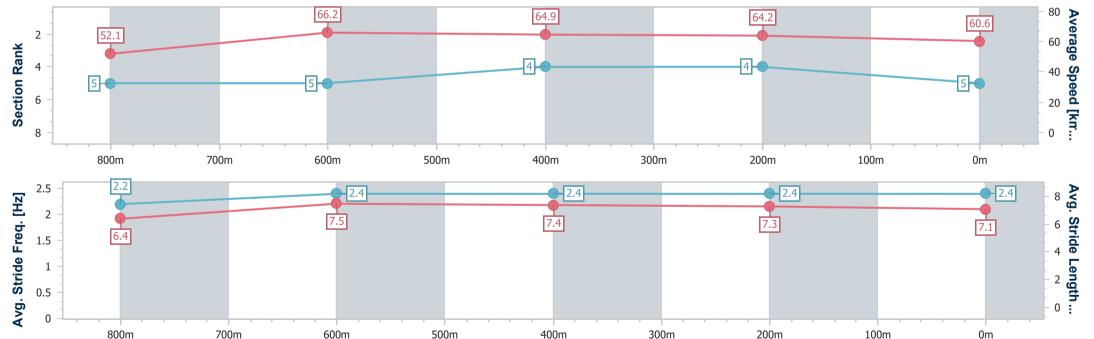
Race 1: WIMMERS PREMIUM SOFT DRINKS QTIS Three-Year-Old BENCHMARK 65 Handicap - 1000m



29 September 2023 - 17:27

Track Rating: Good 4, Weather: Fine, Rail Position: +4m





Report Created: Fri 29 September 2023 18:03 GMT+10

[] Ranking at each section and finish

-:--- No data available at this section

NA No data available





Horse/Jockey Name	Onyabike Charlie
Final Rank	6
Fastest Section Time (Section)	0:10.89 (800m)
Top Speed [km/h] (Section)	67.7 (800m)
Race State	Finished



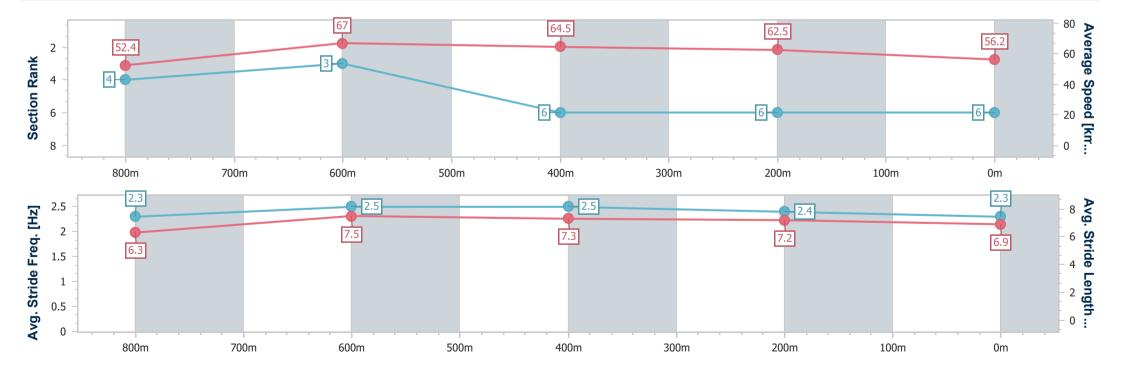
Race 1: WIMMERS PREMIUM SOFT DRINKS QTIS Three-Year-Old BENCHMARK 65 Handicap - 1000m



29 September 2023 - 17:27

Track Rating: Good 4, Weather: Fine, Rail Position: +4m

Section	Overall	800m	600m	400m	200m
Section Times	1:00.49 [6] (0:13.75)	0:46.74 [4] (0:10.89)	0:35.85 [3] (0:11.51)	0:24.34 [6] (0:11.52)	0:12.82 [6] (0:12.82)
Average Speed [km/h]	52.4	67.0	64.5	62.5	56.2
Top Speed [km/h]	66.7	67.7	65.4	64.3	59.6
Avg. Dist. to Rail [m]	4.7	3.4	5.4	7.0	5.8
Avg. Stride Freq. [Hz]	2.3	2.5	2.5	2.4	2.3
Avg. Stride Length [m]	6.3	7.5	7.3	7.2	6.9



Report Created: Fri 29 September 2023 18:03 GMT+10

[] Ranking at each section and finish

-:--- No data available at this section

NA No data available



Page 7/7