

Race 2: TAB WE'RE ON BENCHMARK 58 Handicap - 1100m



30 September 2023 - 14:04

Track Rating: Synthetic, Weather: Fine, Rail Position: True

Section Field		s				Overall 1:04.85 (0:07.70)	1000m 0:57.15 (0:10.40)	800m 0:46.75 (0:10.89)	600m 0:35.86 (0:11.17)	400m 0:24.69 (0:11.96)	200m 0:12.73 (0:12.73)		Last 600m 0:35.86	
Rank	TAE	B Horse/Jockey	Barrier	Top Speed [km/h]	Fastest Section							Margin		Distance Travelled [m]
1	2	COSMIC SERENADE	4	70.3	0:07.74	1:04.85 [1]	0:57.11 [2]	0:46.65 [2]	0:35.80 [2]	0:24.57 [2]	0:12.73 [2]	1:04.85	0:35.80	
		Jag Guthmann-Chester		1000m	Overall	(0:07.74)	(0:10.46)	(0:10.85)	(0:11.23)	(0:11.84)	(0:12.73)			
2	5	STAR OF ROBIGLEN	1	70.5	0:07.70	1:05.28 [2]	0:57.58 [1]	0:47.18 [1]	0:36.29 [1]	0:25.12 [1]	0:13.16 [1]	2.5L	0:36.29	+2
		Jai Williams		1000m	Overall	(0:07.70)	(0:10.40)	(0:10.89)	(0:11.17)	(0:11.96)	(0:13.16)			
3	3	SHINSHINTO	5	70.1	0:07.94	1:05.41 [3]	0:57.47 [4]	0:46.87 [5]	0:36.16 [5]	0:24.97 [4]	0:12.94 [3]	3.3L	0:36.16	+5
		Noel Callow		1000m	Overall	(0:07.94)	(0:10.60)	(0:10.71)	(0:11.19)	(0:12.03)	(0:12.94)			
4	4	POCKETROCKET	3	70.8	0:08.11	1:05.62 [4]	0:57.51 [6]	0:47.09 [4]	0:36.22 [6]	0:25.00 [5]	0:13.09 [4]	4.3L	0:36.22	+3
		Micheal Hellyer		1000m	Overall	(0:08.11)	(0:10.42)	(0:10.87)	(0:11.22)	(0:11.91)	(0:13.09)			
5	1	DASHING GEE GEE	6	70.9	0:08.02	1:06.41 [5]	0:58.39 [5]	0:47.86 [6]	0:37.22 [3]	0:26.00 [3]	0:13.58 [5]	8.8L	0:37.22	+7
		Emily Lang		1000m	Overall	(0:08.02)	(0:10.53)	(0:10.64)	(0:11.22)	(0:12.42)	(0:13.58)			
6	7	MADDISON'S MISSILE	2	70.0	0:07.86	1:06.52 [6]	0:58.66 [3]	0:48.21 [3]	0:37.31 [4]	0:25.82 [6]	0:13.25 [6]	9.3L	0:37.31	+1
		Stacey Callow		1000m	Overall	(0:07.86)	(0:10.45)	(0:10.90)	(0:11.49)	(0:12.57)	(0:13.25)			

Scratched: Almighty Rising (#6)

Report Created: Sat 30 September 2023 14:25 GM (Note: Timing is based on position data)

[] Ranking at each section and finish .:-..- No data available at this section

No data available

NA

SCN Saddle cloth number
DNF Did not finish

DNF Did not finishDNT Did not track





Horse/Jockey Name	Cosmic Serenade
Final Rank	1
Fastest Section Time (Section)	0:07.74 (Overall)
Top Speed [km/h] (Section)	70.3 (1000m)
Race State	Finished



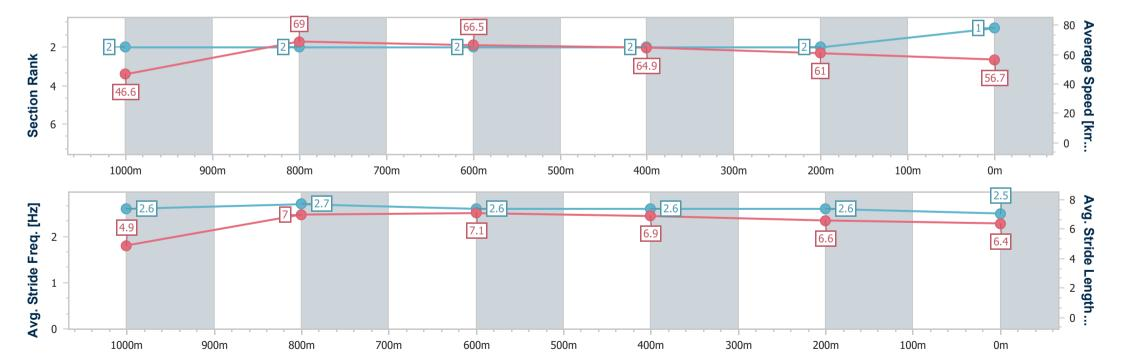
Race 2: TAB WE'RE ON BENCHMARK 58 Handicap - 1100m



30 September 2023 - 14:04

Track Rating: Synthetic, Weather: Fine, Rail Position: True

Section	Overall	1000m	800m	600m	400m	200m
Section Times	1:04.85 [1] (0:07.74)	0:57.11 [2] (0:10.46)	0:46.65 [2] (0:10.85)	0:35.80 [2] (0:11.23)	0:24.57 [2] (0:11.84)	0:12.73 [2] (0:12.73)
Average Speed [km/h]	46.6	69.0	66.5	64.9	61.0	56.7
Top Speed [km/h]	66.0	70.3	68.7	67.7	64.1	59.0
Avg. Dist. to Rail [m]	2.5	1.4	0.9	2.1	2.4	3.3
Avg. Stride Freq. [Hz]	2.6	2.7	2.6	2.6	2.6	2.5
Avg. Stride Length [m]	4.9	7.0	7.1	6.9	6.6	6.4



Report Created: Sat 30 September 2023 14:25 GMT+10

[] Ranking at each section and finish

-:--- No data available at this section

NA No data available



Page 2/7



Horse/Jockey Name Final Rank 2 Fastest Section Time (Section) Top Speed [km/h] (Section) Race State Star Of Robiglen 2 0:07.70 (Overall) 70.5 (1000m) Finished



Aquis Park Gold Coast Poly QLD Professional

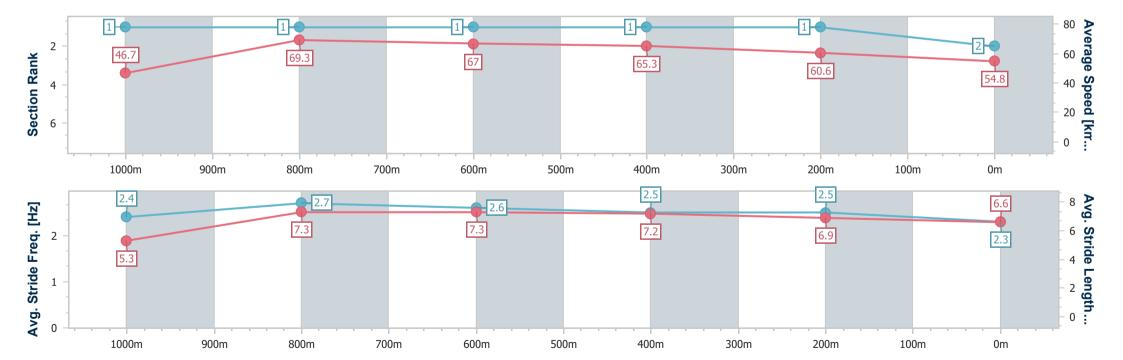
Race 2: TAB WE'RE ON BENCHMARK 58 Handicap - 1100m



30 September 2023 - 14:04

Track Rating: Synthetic, Weather: Fine, Rail Position: True

Section	Overall	1000m	800m	600m	400m	200m
Section Times	1:05.28 [2] (0:07.70)	0:57.58 [1] (0:10.40)	0:47.18 [1] (0:10.89)	0:36.29 [1] (0:11.17)	0:25.12 [1] (0:11.96)	0:13.16 [1] (0:13.16)
Average Speed [km/h]	46.7	69.3	67.0	65.3	60.6	54.8
Top Speed [km/h]	67.1	70.5	68.0	67.1	62.6	59.0
Avg. Dist. to Rail [m]	0.7	0.4	2.7	2.5	2.9	3.7
Avg. Stride Freq. [Hz]	2.4	2.7	2.6	2.5	2.5	2.3
Avg. Stride Length [m]	5.3	7.3	7.3	7.2	6.9	6.6



Report Created: Sat 30 September 2023 14:25 GMT+10

[] Ranking at each section and finish

-:--- No data available at this section

NA No data available



Page 3/7



Horse/Jockey Name	Shinshinto
Final Rank	3
Fastest Section Time (Section)	0:07.94 (Overall)
Top Speed [km/h] (Section)	70.1 (1000m)
Race State	Finished



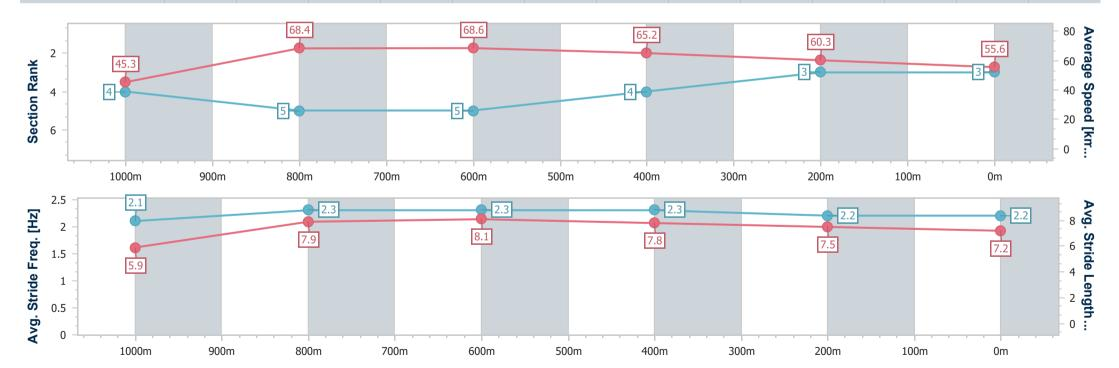
Race 2: TAB WE'RE ON BENCHMARK 58 Handicap - 1100m



30 September 2023 - 14:04

Track Rating: Synthetic, Weather: Fine, Rail Position: True

Section	Overall	1000m	800m	600m	400m	200m
Section Times	1:05.41 [3] (0:07.94)	0:57.47 [4] (0:10.60)	0:46.87 [5] (0:10.71)	0:36.16 [5] (0:11.19)	0:24.97 [4] (0:12.03)	0:12.94 [3] (0:12.94)
Average Speed [km/h]	45.3	68.4	68.6	65.2	60.3	55.6
Top Speed [km/h]	65.0	70.1	69.8	68.1	62.0	58.6
Avg. Dist. to Rail [m]	4.1	2.7	3.6	3.2	4.9	9.1
Avg. Stride Freq. [Hz]	2.1	2.3	2.3	2.3	2.2	2.2
Avg. Stride Length [m]	5.9	7.9	8.1	7.8	7.5	7.2



Report Created: Sat 30 September 2023 14:25 GMT+10

[] Ranking at each section and finish

-:--- No data available at this section **NA** No data available





Horse/Jockey Name	Pocketrocket
Final Rank	4
Fastest Section Time (Section)	0:08.11 (Overall)
Top Speed [km/h] (Section)	70.8 (1000m)
Race State	Finished



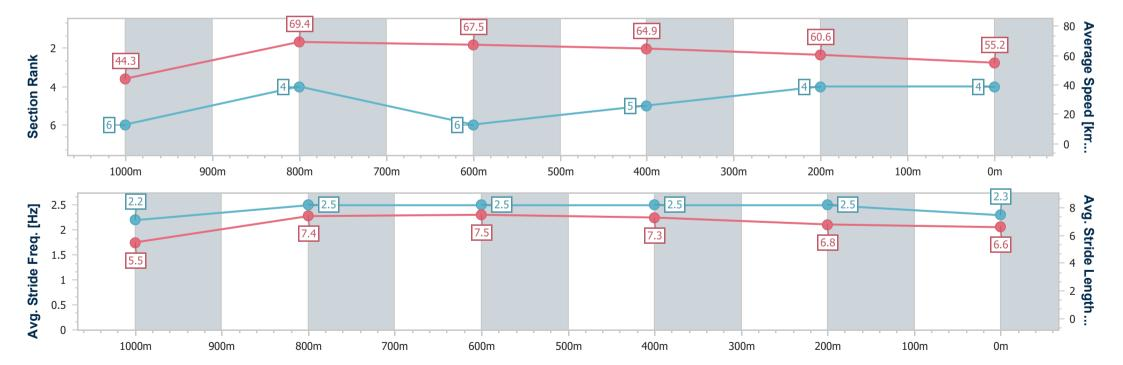
Race 2: TAB WE'RE ON BENCHMARK 58 Handicap - 1100m



30 September 2023 - 14:04

Track Rating: Synthetic, Weather: Fine, Rail Position: True

Section	Overall	1000m	800m	600m	400m	200m
Section Times	1:05.62 [4] (0:08.11)	0:57.51 [6] (0:10.42)	0:47.09 [4] (0:10.87)	0:36.22 [6] (0:11.22)	0:25.00 [5] (0:11.91)	0:13.09 [4] (0:13.09)
Average Speed [km/h]	44.3	69.4	67.5	64.9	60.6	55.2
Top Speed [km/h]	67.1	70.8	70.3	67.2	62.6	58.3
Avg. Dist. to Rail [m]	2.5	0.8	3.8	2.7	1.8	3.2
Avg. Stride Freq. [Hz]	2.2	2.5	2.5	2.5	2.5	2.3
Avg. Stride Length [m]	5.5	7.4	7.5	7.3	6.8	6.6



Report Created: Sat 30 September 2023 14:25 GMT+10

[] Ranking at each section and finish

-:--- No data available at this section

NA No data available



Page 5/7



Horse/Jockey Name	Dashing Gee Gee
Final Rank	5
Fastest Section Time (Section)	0:08.02 (Overall)
Top Speed [km/h] (Section)	70.9 (1000m)
Race State	Finished

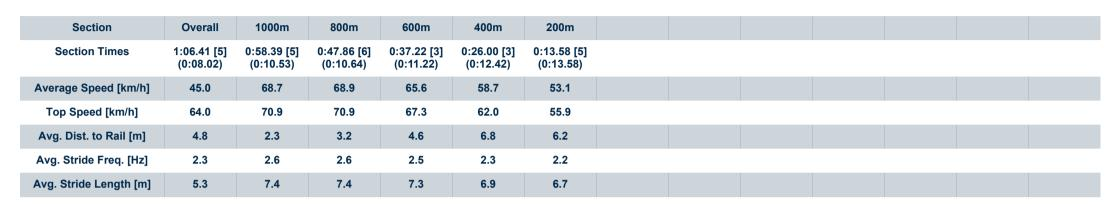


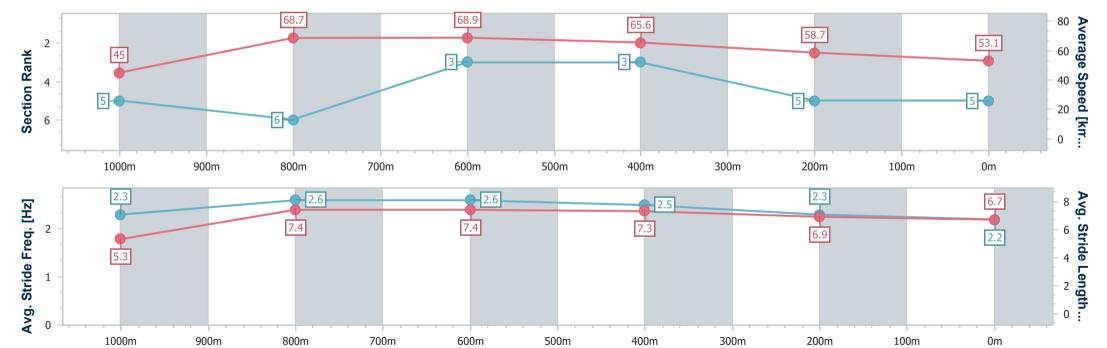
Race 2: TAB WE'RE ON BENCHMARK 58 Handicap - 1100m



30 September 2023 - 14:04

Track Rating: Synthetic, Weather: Fine, Rail Position: True





Report Created: Sat 30 September 2023 14:25 GMT+10

[] Ranking at each section and finish

-:--- No data available at this section

NA No data available



Page 6/7



Horse/Jockey Name	Maddison's Missile
Final Rank	6
Fastest Section Time (Section)	0:07.86 (Overall)
Top Speed [km/h] (Section)	70.0 (1000m)
Race State	Finished



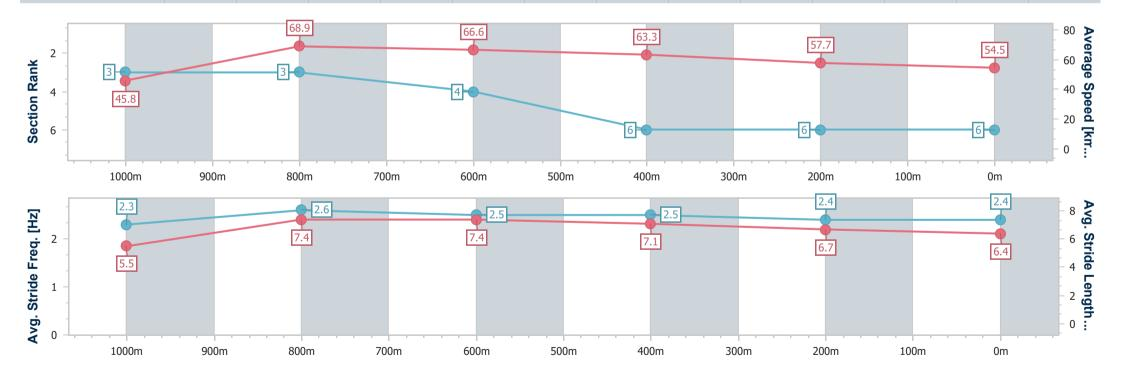
Race 2: TAB WE'RE ON BENCHMARK 58 Handicap - 1100m



30 September 2023 - 14:04

Track Rating: Synthetic, Weather: Fine, Rail Position: True

Section	Overall	1000m	800m	600m	400m	200m
Section Times	1:06.52 [6] (0:07.86)	0:58.66 [3] (0:10.45)	0:48.21 [3] (0:10.90)	0:37.31 [4] (0:11.49)	0:25.82 [6] (0:12.57)	0:13.25 [6] (0:13.25)
Average Speed [km/h]	45.8	68.9	66.6	63.3	57.7	54.5
Top Speed [km/h]	65.1	70.0	69.5	66.5	59.3	57.4
Avg. Dist. to Rail [m]	1.0	0.4	1.7	2.4	4.4	5.0
Avg. Stride Freq. [Hz]	2.3	2.6	2.5	2.5	2.4	2.4
Avg. Stride Length [m]	5.5	7.4	7.4	7.1	6.7	6.4



Report Created: Sat 30 September 2023 14:25 GMT+10

[] Ranking at each section and finish

-:--- No data available at this section

NA No data available



Page 7/7