

#### **Ipswich QLD Professional**

## Race 1: COLENSO JOINERY QTIS Three-Year-Old Maiden Handicap - 1680m



17 November 2023 - 12:22

Track Rating: Good 4, Weather: Fine, Rail Position: +4.0m Entire Course

Section Field		3				Overall 1:43.55 (0:18.41)	1400m 1:25.14 (0:11.31)	1200m 1:13.83 (0:12.02)	1000m 1:01.81 (0:12.43)	800m 0:49.38 (0:12.45)	600m 0:36.93 (0:12.41)	400m 0:24.52 (0:12.40)	Last 600m 0:36.93	
Rank	TAB	Horse/Jockey	Barrier	Top Speed [km/h]	Fastest Section									Distance Travelled [m]
1	6	IMPENDING ROSE	4	65.0	0:11.54	1:43.55 [1]	1:24.70 [6]	1:13.16 [6]	1:01.08 [6]	0:48.70 [6]	0:36.48 [6]	0:24.27 [4]	0:36.48	
		Ben Thompson		1400m	1400m	(0:18.85)	(0:11.54)	(0:12.08)	(0:12.38)	(0:12.22)	(0:12.21)	(0:12.15)		
2	3	THE GARF	6	65.4	0:11.22	1:43.63 [2]	1:24.07 [8]	1:12.85 [7]	1:00.98 [7]	0:48.62 [7]	0:36.32 [7]	0:24.10 [7]	0:36.32	-9
		Justin Huxtable		1400m	1400m	(0:19.56)	(0:11.22)	(0:11.87)	(0:12.36)	(0:12.30)	(0:12.22)	(0:12.33)		
3	1	DELARENTA	1	65.6	0:11.45	1:43.74 [3]	1:25.00 [5]	1:13.55 [5]	1:01.53 [5]	0:49.16 [5]	0:36.84 [4]	0:24.42 [5]	0:36.84	-8
		Casey Waddell		Overall	1400m	(0:18.74)	(0:11.45)	(0:12.02)	(0:12.37)	(0:12.32)	(0:12.42)	(0:12.40)		
4	9	PARIAH ON FIRE	5	64.8	0:11.45	1:43.74 [4]	1:25.10 [4]	1:13.65 [4]	1:01.57 [3]	0:49.16 [4]	0:36.70 [5]	0:24.24 [6]	0:36.70	-3
		Angela Jones		Overall	1400m	(0:18.64)	(0:11.45)	(0:12.08)	(0:12.41)	(0:12.46)	(0:12.46)	(0:12.24)		
5	2	PELE PRINCESS	7	65.6	0:11.23	1:43.80 [5]	1:24.25 [7]	1:13.02 [7]	1:01.07 [8]	0:48.65 [8]	0:36.47 [8]	0:24.17 [8]	0:36.47	-1
		Michael Cahill		Overall	1400m	(0:19.55)	(0:11.23)	(0:11.95)	(0:12.42)	(0:12.18)	(0:12.30)	(0:12.17)		
6	7	CHARPAT	8	66.2	0:11.40	1:43.83 [6]	1:25.37 [2]	1:13.97 [2]	1:01.87 [2]	0:49.49 [2]	0:37.03 [2]	0:24.80 [1]	0:37.03	-3
		Melea Castle		Overall	1400m	(0:18.46)	(0:11.40)	(0:12.10)	(0:12.38)	(0:12.46)	(0:12.23)	(0:12.49)		
7	8	MAGIC IN PARIS	9	65.5	0:11.49	1:44.88 [7]	1:26.29 [3]	1:14.80 [3]	1:02.71 [4]	0:50.34 [3]	0:38.02 [3]	0:25.79 [2]	0:38.02	+1
		Samantha Collett		1400m	1400m	(0:18.59)	(0:11.49)	(0:12.09)	(0:12.37)	(0:12.32)	(0:12.23)	(0:12.75)		
8	5	ROTH SAYALLOFUS	3	67.1	0:11.31	1:46.95 [8]	1:28.54 [1]	1:17.23 [1]	1:05.21 [1]	0:52.78 [1]	0:40.33 [1]	0:27.83 [3]	0:40.33	-7
		Jake Bayliss		Overall	1400m	(0:18.41)	(0:11.31)	(0:12.02)	(0:12.43)	(0:12.45)	(0:12.50)	(0:13.28)		

Scratched: Bilpa Morea (#4)

NA

Report Created: Fri 17 November 2023 19:32 GMT (Note: Timing is based on position data)

[] Ranking at each section and finish .:-..- No data available at this section

No data available

l

SCN Saddle cloth number

DNF Did not finishDNT Did not track



Page 1/10



#### **Ipswich QLD Professional**

## Race 1: COLENSO JOINERY QTIS Three-Year-Old Maiden Handicap - 1680m

Ipswichturfclub

17 November 2023 - 12:22

Track Rating: Good 4, Weather: Fine, Rail Position: +4.0m Entire Course

 
 Section
 200m
 Last 600m

 Field Times
 0:12.12 (0:12.12)
 0:36.93

Rank	TAB	Horse/Jockey	Barrier	Top Speed [km/h]	Fastest Section		Margin		Distance Travelled [m]
1	6	IMPENDING ROSE	4	65.0	0:11.54	0:12.12 [1]	1:43.55	0:36.4	3
		Ben Thompson		1400m	1400m	(0:12.12)			
2	3	THE GARF	6	65.4	0:11.22	0:11.77 [7]	0.4L	0:36.3	2 -9
		Justin Huxtable		1400m	1400m	(0:11.77)			
3	1	DELARENTA	1	65.6	0:11.45	0:12.02 [3]	0.9L	0:36.8	4 -8
		Casey Waddell		Overall	1400m	(0:12.02)			
4	9	PARIAH ON FIRE	5	64.8	0:11.45	0:12.00 [4]	1L	0:36.7	-3
		Angela Jones		Overall	1400m	(0:12.00)			
5	2	PELE PRINCESS	7	65.6	0:11.23	0:12.00 [5]	1.2L	0:36.4	7 -1
		Michael Cahill		Overall	1400m	(0:12.00)			
6	7	CHARPAT	8	66.2	0:11.40	0:12.31 [2]	1.4L	0:37.0	3 -3
		Melea Castle		Overall	1400m	(0:12.31)			
7	8	MAGIC IN PARIS	9	65.5	0:11.49	0:13.04 [6]	7.4L	0:38.0	2 +1
		Samantha Collett		1400m	1400m	(0:13.04)			
8	5	ROTH SAYALLOFUS	3	67.1	0:11.31	0:14.55 [8]	19.4L	0:40.3	3 -7
		Jake Bayliss		Overall	1400m	(0:14.55)			

Scratched: Bilpa Morea (#4)

NA

Report Created: Fri 17 November 2023 19:32 GMT (Note: Timing is based on position data)

[] Ranking at each section and finish .:-..- No data available at this section

No data available

SCN Saddle cloth number
DNF Did not finish
DNT Did not track





## Horse/Jockey Name Impending Rose Final Rank 1 Fastest Section Time (Section) 0:11.54 (1400m) Top Speed [km/h] (Section) 65.0 (1400m) Race State Finished



#### **Ipswich QLD Professional**

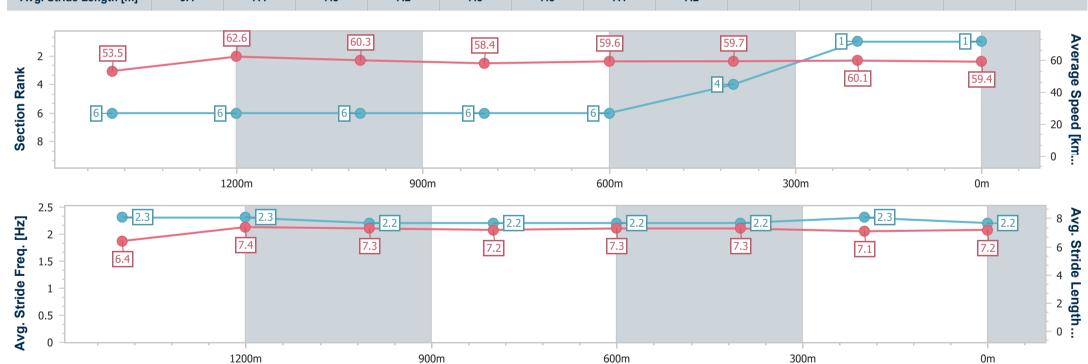
### Race 1: COLENSO JOINERY QTIS Three-Year-Old Maiden Handicap - 1680m



17 November 2023 - 12:22

Track Rating: Good 4, Weather: Fine, Rail Position: +4.0m Entire
Course

Section	Overall	1400m	1200m	1000m	800m	600m	400m	200m			
Section Times	1:43.55 [1] (0:18.85)	1:24.70 [6] (0:11.54)	1:13.16 [6] (0:12.08)	1:01.08 [6] (0:12.38)	0:48.70 [6] (0:12.22)	0:36.48 [6] (0:12.21)	0:24.27 [4] (0:12.15)	0:12.12 [1] (0:12.12)			
Average Speed [km/h]	53.5	62.6	60.3	58.4	59.6	59.7	60.1	59.4			
Top Speed [km/h]	64.6	65.0	61.7	59.1	60.5	60.5	60.6	60.5			
Avg. Dist. to Rail [m]	3.0	1.0	2.5	2.0	3.2	3.4	3.2	1.6			
Avg. Stride Freq. [Hz]	2.3	2.3	2.2	2.2	2.2	2.2	2.3	2.2			
Avg. Stride Length [m]	6.4	7.4	7.3	7.2	7.3	7.3	7.1	7.2			



Report Created: Fri 17 November 2023 19:32 GMT+10

[] Ranking at each section and finish

-:--- No data available at this section





# Horse/Jockey Name The Garf Final Rank 2 Fastest Section Time (Section) Top Speed [km/h] (Section) Race State The Garf 0:11.22 (1400m) Finished



#### **Ipswich QLD Professional**

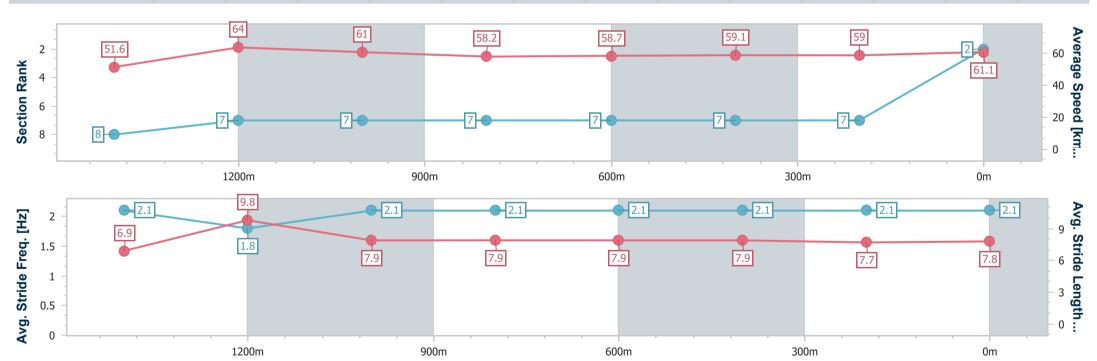
### Race 1: COLENSO JOINERY QTIS Three-Year-Old Maiden Handicap - 1680m



17 November 2023 - 12:22

Track Rating: Good 4, Weather: Fine, Rail Position: +4.0m Entire Course

Section	Overall	1400m	1200m	1000m	800m	600m	400m	200m			
Section Times	1:43.63 [2] (0:19.56)	1:24.07 [8] (0:11.22)	1:12.85 [7] (0:11.87)	1:00.98 [7] (0:12.36)	0:48.62 [7] (0:12.30)	0:36.32 [7] (0:12.22)	0:24.10 [7] (0:12.33)	0:11.77 [7] (0:11.77)			
Average Speed [km/h]	51.6	64.0	61.0	58.2	58.7	59.1	59.0	61.1			
Top Speed [km/h]	65.4	65.4	62.7	59.8	59.9	60.3	61.6	61.8			
Avg. Dist. to Rail [m]	3.0	0.6	1.1	0.6	1.1	1.2	2.8	3.6			
Avg. Stride Freq. [Hz]	2.1	1.8	2.1	2.1	2.1	2.1	2.1	2.1			
Avg. Stride Length [m]	6.9	9.8	7.9	7.9	7.9	7.9	7.7	7.8			



Report Created: Fri 17 November 2023 19:32 GMT+10

Page 4/10

[] Ranking at each section and finish-:--- No data available at this section





# Horse/Jockey Name Final Rank Fastest Section Time (Section) Top Speed [km/h] (Section) Race State Delarenta 3 0:11.45 (1400m) Finished



#### **Ipswich QLD Professional**

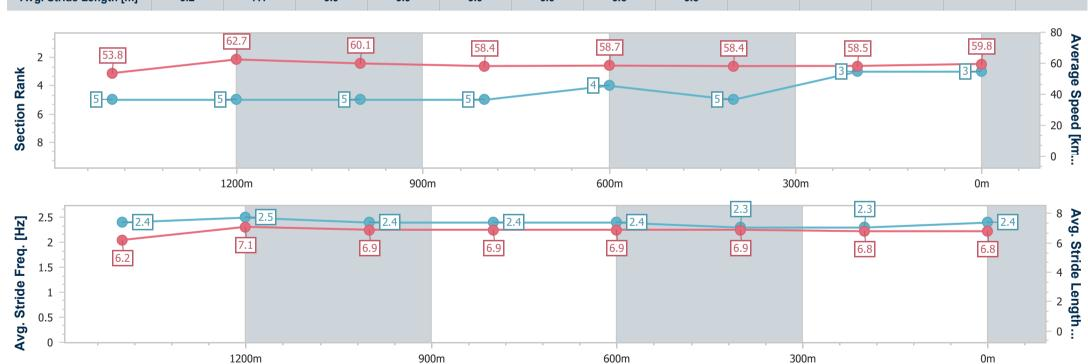
### Race 1: COLENSO JOINERY QTIS Three-Year-Old Maiden Handicap - 1680m



17 November 2023 - 12:22

Track Rating: Good 4, Weather: Fine, Rail Position: +4.0m Entire Course

Section	Overall	1400m	1200m	1000m	800m	600m	400m	200m
Section Times	1:43.74 [3 (0:18.74)		1:13.55 [5] (0:12.02)	1:01.53 [5] (0:12.37)	0:49.16 [5] (0:12.32)	0:36.84 [4] (0:12.42)	0:24.42 [5] (0:12.40)	0:12.02 [3] (0:12.02)
Average Speed [km	/h] 53.8	62.7	60.1	58.4	58.7	58.4	58.5	59.8
Top Speed [km/h	65.6	64.6	61.9	59.3	59.6	59.3	58.8	60.2
Avg. Dist. to Rail [	m] 1.2	0.5	1.0	0.6	1.6	1.9	1.9	2.2
Avg. Stride Freq. [l	lz] 2.4	2.5	2.4	2.4	2.4	2.3	2.3	2.4
Avg. Stride Length	[m] 6.2	7.1	6.9	6.9	6.9	6.9	6.8	6.8



Report Created: Fri 17 November 2023 19:32 GMT+10

[] Ranking at each section and finish

-:--- No data available at this section





## Horse/Jockey Name Pariah On Fire Final Rank 4 Fastest Section Time (Section) 0:11.45 (1400m) Top Speed [km/h] (Section) 64.8 (Overall) Race State Finished



#### **Ipswich QLD Professional**

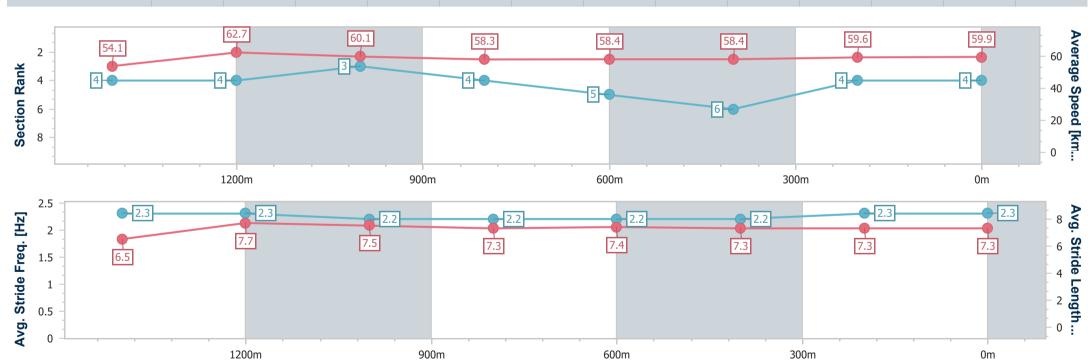
### Race 1: COLENSO JOINERY QTIS Three-Year-Old Maiden Handicap - 1680m



17 November 2023 - 12:22

Track Rating: Good 4, Weather: Fine, Rail Position: +4.0m Entire
Course

Section	Overall	1400m	1200m	1000m	800m	600m	400m	200m			
Section Times	1:43.74 [4] (0:18.64)	1:25.10 [4] (0:11.45)	1:13.65 [4] (0:12.08)	1:01.57 [3] (0:12.41)	0:49.16 [4] (0:12.46)	0:36.70 [5] (0:12.46)	0:24.24 [6] (0:12.24)	0:12.00 [4] (0:12.00)			
Average Speed [km/h]	54.1	62.7	60.1	58.3	58.4	58.4	59.6	59.9			
Top Speed [km/h]	64.8	64.5	62.1	58.7	59.7	59.5	60.9	60.5			
Avg. Dist. to Rail [m]	2.5	0.7	2.1	1.9	2.8	2.9	3.9	5.4			
Avg. Stride Freq. [Hz]	2.3	2.3	2.2	2.2	2.2	2.2	2.3	2.3			
Avg. Stride Length [m]	6.5	7.7	7.5	7.3	7.4	7.3	7.3	7.3			



Report Created: Fri 17 November 2023 19:32 GMT+10

Page 6/10

[] Ranking at each section and finish

-:--- No data available at this section





#### 



#### **Ipswich QLD Professional**

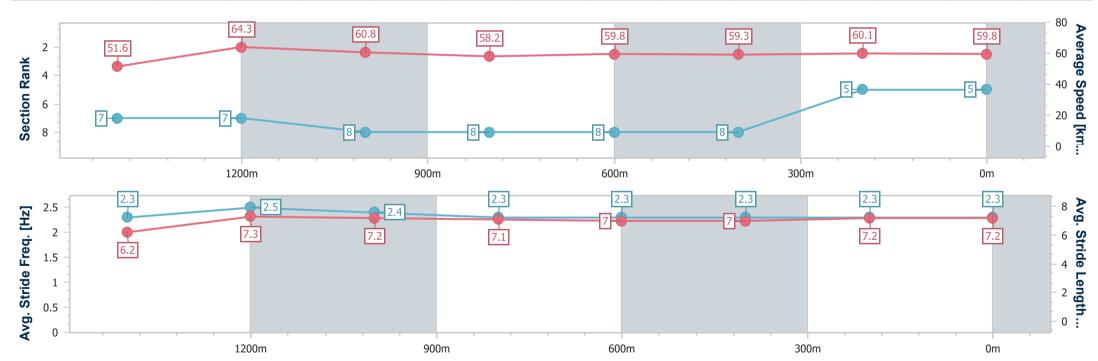
### Race 1: COLENSO JOINERY QTIS Three-Year-Old Maiden Handicap - 1680m



17 November 2023 - 12:22

Track Rating: Good 4, Weather: Fine, Rail Position: +4.0m Entire Course

Section	Overall	1400m	1200m	1000m	800m	600m	400m	200m			
Section Times	1:43.80 [5] (0:19.55)	1:24.25 [7] (0:11.23)	1:13.02 [7] (0:11.95)	1:01.07 [8] (0:12.42)	0:48.65 [8] (0:12.18)	0:36.47 [8] (0:12.30)	0:24.17 [8] (0:12.17)	0:12.00 [5] (0:12.00)			
Average Speed [km/h]	51.6	64.3	60.8	58.2	59.8	59.3	60.1	59.8			
Top Speed [km/h]	65.6	65.6	62.2	59.1	60.4	60.1	60.7	60.4			
Avg. Dist. to Rail [m]	4.5	0.8	2.3	2.0	2.9	3.5	4.6	7.1			
Avg. Stride Freq. [Hz]	2.3	2.5	2.4	2.3	2.3	2.3	2.3	2.3			
Avg. Stride Length [m]	6.2	7.3	7.2	7.1	7.0	7.0	7.2	7.2			



Report Created: Fri 17 November 2023 19:32 GMT+10

[] Ranking at each section and finish

-:--- No data available at this section





# Horse/Jockey Name Charpat Final Rank 6 Fastest Section Time (Section) Top Speed [km/h] (Section) Race State Charpat 6 Charpat Final Rank Final Rank Finished



#### **Ipswich QLD Professional**

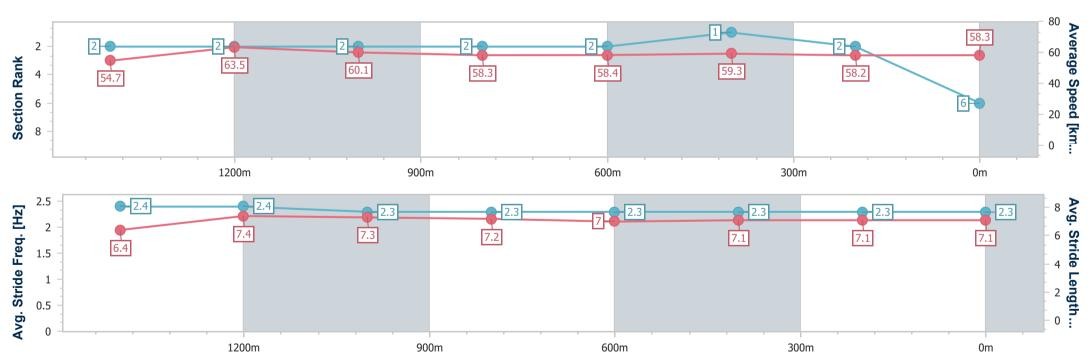
### Race 1: COLENSO JOINERY QTIS Three-Year-Old Maiden Handicap - 1680m



17 November 2023 - 12:22

Track Rating: Good 4, Weather: Fine, Rail Position: +4.0m Entire Course

Section	Overall	1400m	1200m	1000m	800m	600m	400m	200m			
Section Times	1:43.83 [6] (0:18.46)	1:25.37 [2] (0:11.40)	1:13.97 [2] (0:12.10)	1:01.87 [2] (0:12.38)	0:49.49 [2] (0:12.46)	0:37.03 [2] (0:12.23)	0:24.80 [1] (0:12.49)	0:12.31 [2] (0:12.31)			
Average Speed [km/h]	54.7	63.5	60.1	58.3	58.4	59.3	58.2	58.3			
Top Speed [km/h]	66.2	66.1	61.5	58.7	58.9	60.0	59.5	59.4			
Avg. Dist. to Rail [m]	5.5	1.3	2.3	1.7	2.6	2.6	1.7	0.3			
Avg. Stride Freq. [Hz]	2.4	2.4	2.3	2.3	2.3	2.3	2.3	2.3			
Avg. Stride Length [m]	6.4	7.4	7.3	7.2	7.0	7.1	7.1	7.1			



Report Created: Fri 17 November 2023 19:32 GMT+10

[] Ranking at each section and finish

-:--- No data available at this section

NA No data available



Page 8/10



# Horse/Jockey Name Magic In Paris Final Rank 7 Fastest Section Time (Section) 0:11.49 (1400m) Top Speed [km/h] (Section) 65.5 (1400m) Race State Finished



#### **Ipswich QLD Professional**

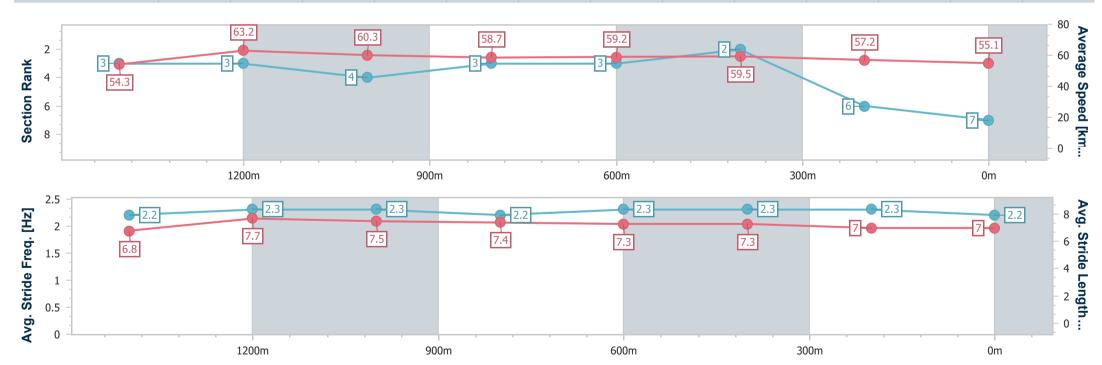
Race 1: COLENSO JOINERY QTIS Three-Year-Old Maiden Handicap - 1680m



17 November 2023 - 12:22

Track Rating: Good 4, Weather: Fine, Rail Position: +4.0m Entire
Course

Section	Overall	1400m	1200m	1000m	800m	600m	400m	200m	
Section Times	1:44.88 [7] (0:18.59)	1:26.29 [3] (0:11.49)	1:14.80 [3] (0:12.09)	1:02.71 [4] (0:12.37)	0:50.34 [3] (0:12.32)	0:38.02 [3] (0:12.23)	0:25.79 [2] (0:12.75)	0:13.04 [6] (0:13.04)	
Average Speed [km/h]	54.3	63.2	60.3	58.7	59.2	59.5	57.2	55.1	
Top Speed [km/h]	65.5	65.5	61.9	59.8	60.0	60.1	58.8	56.0	
Avg. Dist. to Rail [m]	6.1	2.2	3.2	2.8	3.3	3.4	3.3	2.9	
Avg. Stride Freq. [Hz]	2.2	2.3	2.3	2.2	2.3	2.3	2.3	2.2	
Avg. Stride Length [m]	6.8	7.7	7.5	7.4	7.3	7.3	7.0	7.0	



Report Created: Fri 17 November 2023 19:32 GMT+10

[] Ranking at each section and finish

-:--- No data available at this section

NA No data available



Page 9/10



# Horse/Jockey Name Final Rank Fastest Section Time (Section) Top Speed [km/h] (Section) Race State Roth Sayallofus 8 0:11.31 (1400m) 67.1 (Overall) Finished



#### **Ipswich QLD Professional**

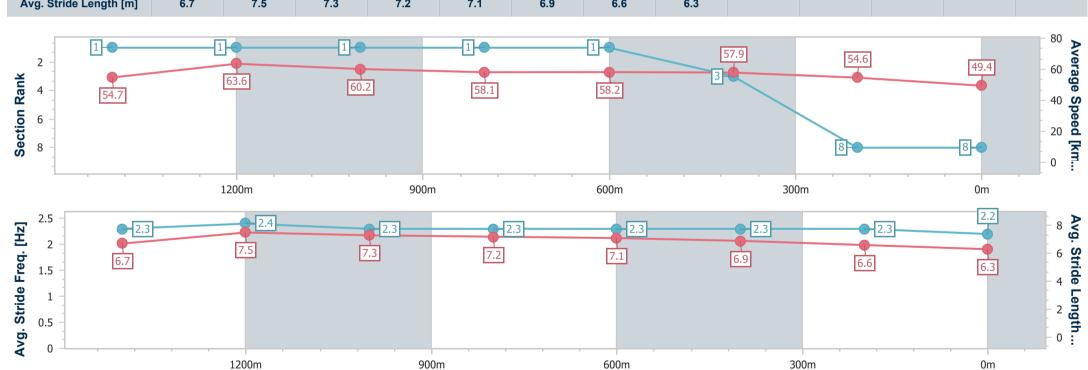
### Race 1: COLENSO JOINERY QTIS Three-Year-Old Maiden Handicap - 1680m



17 November 2023 - 12:22

Track Rating: Good 4, Weather: Fine, Rail Position: +4.0m Entire Course

Section	Overall	1400m	1200m	1000m	800m	600m	400m	200m		
Section Times	1:46.95 [8] (0:18.41)	1:28.54 [1] (0:11.31)	1:17.23 [1] (0:12.02)	1:05.21 [1] (0:12.43)	0:52.78 [1] (0:12.45)	0:40.33 [1] (0:12.50)	0:27.83 [3] (0:13.28)	0:14.55 [8] (0:14.55)		
Average Speed [km/h]	54.7	63.6	60.2	58.1	58.2	57.9	54.6	49.4		
Top Speed [km/h]	67.1	65.3	61.5	58.5	58.6	59.0	56.6	52.5		
Avg. Dist. to Rail [m]	2.0	0.8	1.4	1.0	2.0	1.7	1.8	1.6		
Avg. Stride Freq. [Hz]	2.3	2.4	2.3	2.3	2.3	2.3	2.3	2.2		
Avg. Stride Length [m]	6.7	7.5	7.3	7.2	7.1	6.9	6.6	6.3		



Report Created: Fri 17 November 2023 19:32 GMT+10

Page 10/10

[] Ranking at each section and finish .:-..- No data available at this section

-:--.- No data available at the NA No data available

