

Doomben QLD Professional Race 2: ROAD TO MAGIC MILLIONS ON SALE NOW Class 1 Plate -1050m 22 November 2023 - 14:28



Track Rating: Heavy 9, Weather: Overcast, Rail Position: +10m Entire Course

Section Field		s				Overall 1:01.03 (0:05.08)	1000m 0:55.95 (0:11.25)	800m 0:44.70 (0:11.36)	600m 0:33.34 (0:11.37)	400m 0:21.97 (0:10.75)	200m 0:11.22 (0:11.22)		Last 600m 0:33.34	
Rank	TAE	B Horse/Jockey	Barrier	Top Speed [km/h]	Fastest Section							Margin		Distance Travelled [m]
1	7	BEZIQUE	5	67.9	0:05.08	1:01.03 [1]	0:55.95 [1]	0:44.70 [1]	0:33.34 [1]	0:21.97 [1]	0:11.22 [1]	1:01.03	0:33.34	
		Ben Thompson		400m	Overall	(0:05.08)	(0:11.25)	(0:11.36)	(0:11.37)	(0:10.75)	(0:11.22)			
2	1	BETTER BE NORDY	2	68.1	0:05.37	1:01.55 [2]	0:56.18 [5]	0:44.71 [4]	0:33.37 [4]	0:22.15 [4]	0:11.37 [3]	3.06L	0:33.37	+3
		Robbie Dolan		400m	Overall	(0:05.37)	(0:11.47)	(0:11.34)	(0:11.22)	(0:10.78)	(0:11.37)			
3	8	SHARKOSPHERE	3	67.1	0:05.15	1:01.86 [3]	0:56.71 [2]	0:45.35 [2]	0:33.85 [2]	0:22.62 [2]	0:11.68 [2]	4.83L	0:33.85	+3
		Ryan Wiggins		400m	Overall	(0:05.15)	(0:11.36)	(0:11.50)	(0:11.23)	(0:10.94)	(0:11.68)			
4	5	WHISKY DREAM	9	67.2	0:05.39	1:01.88 [4]	0:56.49 [6]	0:44.87 [5]	0:33.52 [5]	0:22.22 [5]	0:11.41 [5]	4.96L	0:33.52	+3
		Cejay Graham		400m	Overall	(0:05.39)	(0:11.62)	(0:11.35)	(0:11.30)	(0:10.81)	(0:11.41)			
5	2	CHASETON	4	66.4	0:05.24	1:02.20 [5]	0:56.96 [3]	0:45.42 [3]	0:34.05 [3]	0:22.83 [3]	0:11.81 [4]	6.84L	0:34.05	+5
		Taylor Marshall		400m	Overall	(0:05.24)	(0:11.54)	(0:11.37)	(0:11.22)	(0:11.02)	(0:11.81)			
6	6	BERNMARK	7	66.2	0:05.37	1:02.94 [6]	0:57.57 [4]	0:45.75 [6]	0:34.37 [6]	0:23.15 [6]	0:12.15 [6]	11.23L	0:34.37	+3
		Martin Harley		400m	Overall	(0:05.37)	(0:11.82)	(0:11.38)	(0:11.22)	(0:11.00)	(0:12.15)			

Scratched: Ships Ahoy (#3), The Fixer (#4), Tycoon Mistress (#9)

Report Created: Wed 22 November 2023 14:43 GM (Note: Timing is based on position data)

- [] Ranking at each section and finish
- -:--- No data available at this section

NA No data available

SCN Saddle cloth number DNF Did not finish

DNT Did not track



Page 1/7

Horse/Jockey Name	Bezique
Final Rank	1
Fastest Section Time (Section)	0:05.08 (Overall)
Top Speed [km/h] (Section)	67.9 (400m)
Race State	Finished



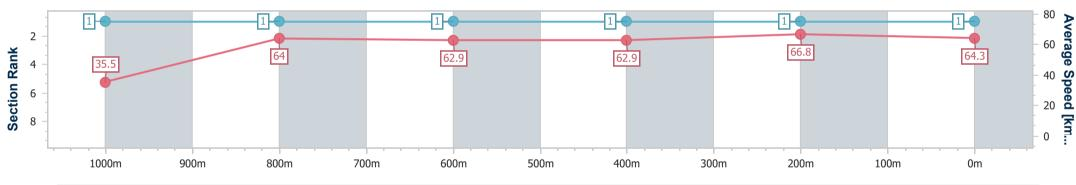
Doomben QLD Professional Race 2: ROAD TO MAGIC MILLIONS ON SALE NOW Class 1

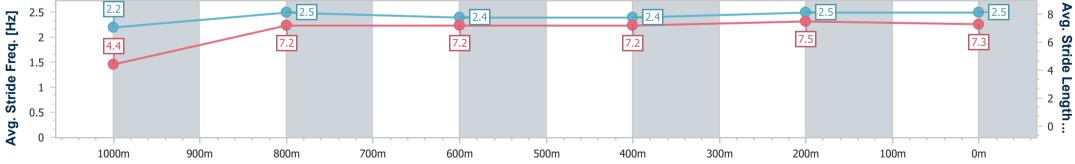
Plate - 1050m

22 November 2023 - 14:28 Track Rating: Heavy 9, Weather: Overcast, Rail Position: +10m Entire Course

BRISBANE RACING CLUB

Section	Overall	1000m	800m	600m	400m	200m				
Section Times	1:01.03 [1] (0:05.08)	0:55.95 [1] (0:11.25)	0:44.70 [1] (0:11.36)	0:33.34 [1] (0:11.37)	0:21.97 [1] (0:10.75)	0:11.22 [1] (0:11.22)				
Average Speed [km/h]	35.5	64.0	62.9	62.9	66.8	64.3				
Top Speed [km/h]	58.0	65.7	64.7	64.7	67.9	67.1				
Avg. Dist. to Rail [m]	4.2	1.7	1.3	1.0	1.0	1.2				
Avg. Stride Freq. [Hz]	2.2	2.5	2.4	2.4	2.5	2.5				
Avg. Stride Length [m]	4.4	7.2	7.2	7.2	7.5	7.3				





Report Created: Wed 22 November 2023 14:43 GMT+10

[] Ranking at each section and finish

-:--- No data available at this section

NA No data available



Page 2/7

Horse/Jockey Name	Better Be Nordy
Final Rank	2
Fastest Section Time (Section)	0:05.37 (Overall)
Top Speed [km/h] (Section)	68.1 (400m)
Race State	Finished



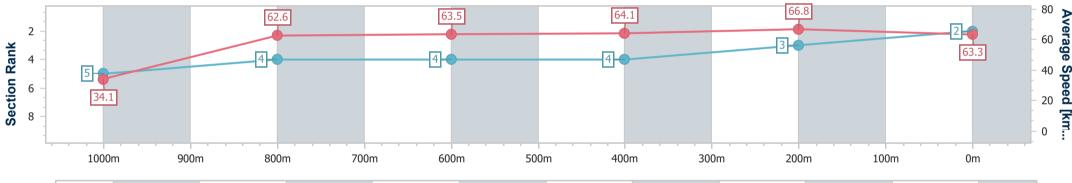
Doomben QLD Professional

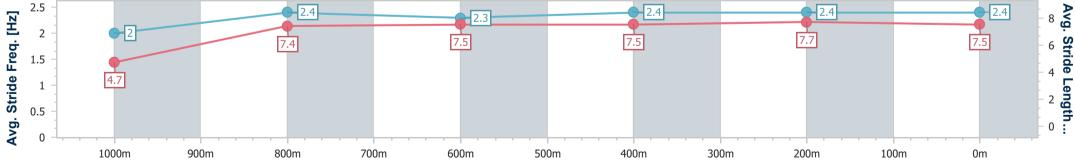
Race 2: ROAD TO MAGIC MILLIONS ON SALE NOW Class 1 Plate - 1050m 22 November 2023 - 14:28



Track Rating: Heavy 9, Weather: Overcast, Rail Position: +10m Entire Course

Section	Overall	1000m	800m	600m	400m	200m				
Section Times	1:01.55 [2] (0:05.37)	0:56.18 [5] (0:11.47)	0:44.71 [4] (0:11.34)	0:33.37 [4] (0:11.22)	0:22.15 [4] (0:10.78)	0:11.37 [3] (0:11.37)				
Average Speed [km/h]	34.1	62.6	63.5	64.1	66.8	63.3				
Top Speed [km/h]	57.0	65.1	64.9	65.5	68.1	66.5				
Avg. Dist. to Rail [m]	1.9	0.6	0.2	0.4	0.3	0.5				
Avg. Stride Freq. [Hz]	2.0	2.4	2.3	2.4	2.4	2.4				
Avg. Stride Length [m]	4.7	7.4	7.5	7.5	7.7	7.5				





Report Created: Wed 22 November 2023 14:43 GMT+10

[] Ranking at each section and finish

-:--- No data available at this section

NA No data available



Page 3/7

Sharkosphere
3
0:05.15 (Overall)
67.1 (400m)
Finished



Doomben QLD Professional

Race 2: ROAD TO MAGIC MILLIONS ON SALE NOW Class 1 Plate - 1050m 22 November 2023 - 14:28

data processed by

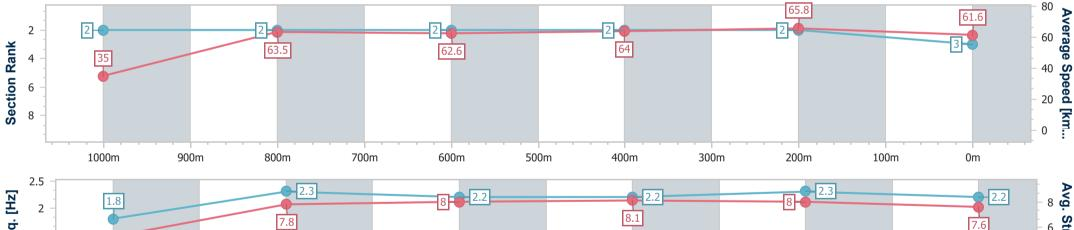


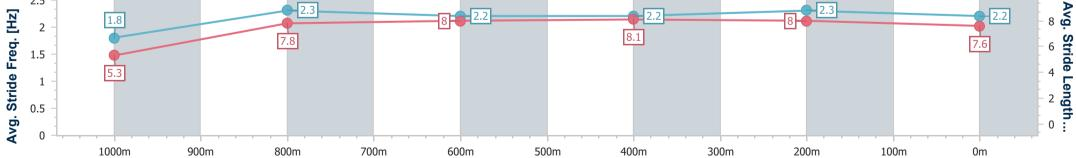
Page 4/7

TRIPLESDATA

Track Rating: Heavy 9, Weather: Overcast, Rail Position: +10m Entire Course

Section	Overall	1000m	800m	600m	400m	200m				
Section Times	1:01.86 [3] (0:05.15)	0:56.71 [2] (0:11.36)	0:45.35 [2] (0:11.50)	0:33.85 [2] (0:11.23)	0:22.62 [2] (0:10.94)	0:11.68 [2] (0:11.68)				
Average Speed [km/h]	35.0	63.5	62.6	64.0	65.8	61.6				
Top Speed [km/h]	56.7	65.3	63.5	65.1	67.1	65.4				
Avg. Dist. to Rail [m]	2.4	0.8	0.4	0.5	1.2	2.4				
Avg. Stride Freq. [Hz]	1.8	2.3	2.2	2.2	2.3	2.2				
Avg. Stride Length [m]	5.3	7.8	8.0	8.1	8.0	7.6				





Report Created: Wed 22 November 2023 14:43 GMT+10

[] Ranking at each section and finish

-:--- No data available at this section

NA No data available

E

Т

Horse/Jockey Name	Whisky Dream
Final Rank	4
Fastest Section Time (Section)	0:05.39 (Overall)
Fop Speed [km/h] (Section)	67.2 (400m)
Race State	Finished



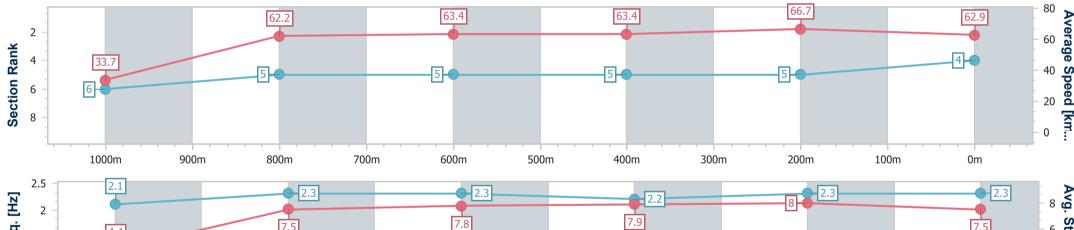
Doomben QLD Professional

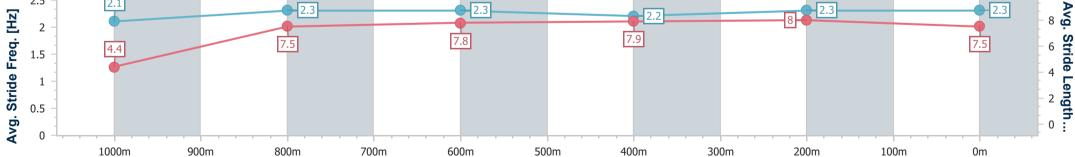
Race 2: ROAD TO MAGIC MILLIONS ON SALE NOW Class 1 Plate - 1050m 22 November 2023 - 14:28



Track Rating: Heavy 9, Weather: Overcast, Rail Position: +10m Entire Course

Section	Overall	1000m	800m	600m	400m	200m				
Section Times	1:01.88 [4] (0:05.39)	0:56.49 [6] (0:11.62)	0:44.87 [5] (0:11.35)	0:33.52 [5] (0:11.30)	0:22.22 [5] (0:10.81)	0:11.41 [5] (0:11.41)				
Average Speed [km/h]	33.7	62.2	63.4	63.4	66.7	62.9				
Top Speed [km/h]	53.6	65.1	65.1	65.9	67.2	65.6				
Avg. Dist. to Rail [m]	7.2	2.7	0.3	0.9	1.0	1.3				
Avg. Stride Freq. [Hz]	2.1	2.3	2.3	2.2	2.3	2.3				
Avg. Stride Length [m]	4.4	7.5	7.8	7.9	8.0	7.5				





Report Created: Wed 22 November 2023 14:43 GMT+10

[] Ranking at each section and finish

-:--- No data available at this section

NA No data available



Page 5/7

Horse/Jockey Name	Chaseton
Final Rank	5
Fastest Section Time (Section)	0:05.24 (Overall)
Top Speed [km/h] (Section)	66.4 (400m)
Race State	Finished



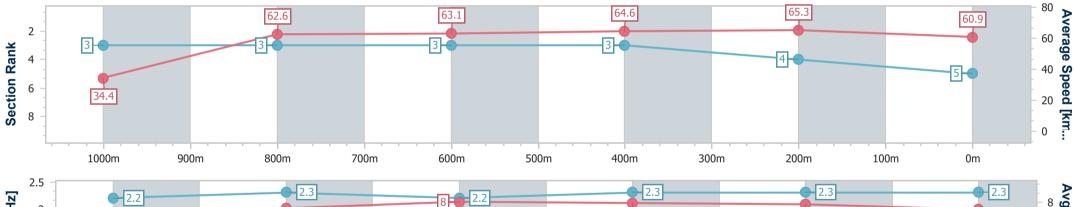
Doomben QLD Professional

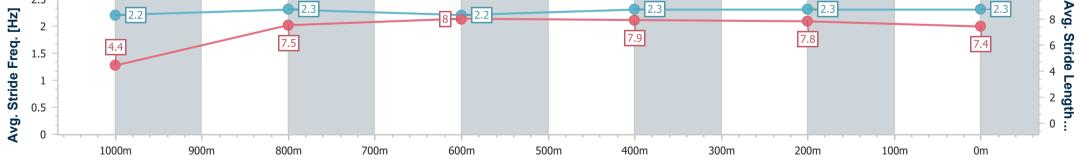
Race 2: ROAD TO MAGIC MILLIONS ON SALE NOW Class 1 Plate - 1050m 22 November 2023 - 14:28



Track Rating: Heavy 9, Weather: Overcast, Rail Position: +10m Entire Course

Section	Overall	1000m	800m	600m	400m	200m				
Section Times	1:02.20 [5] (0:05.24)	0:56.96 [3] (0:11.54)	0:45.42 [3] (0:11.37)	0:34.05 [3] (0:11.22)	0:22.83 [3] (0:11.02)	0:11.81 [4] (0:11.81)				
Average Speed [km/h]	34.4	62.6	63.1	64.6	65.3	60.9				
Top Speed [km/h]	55.8	64.1	64.2	66.0	66.4	63.0				
Avg. Dist. to Rail [m]	4.0	1.8	0.4	0.8	2.6	2.6				
Avg. Stride Freq. [Hz]	2.2	2.3	2.2	2.3	2.3	2.3				
Avg. Stride Length [m]	4.4	7.5	8.0	7.9	7.8	7.4				





Report Created: Wed 22 November 2023 14:43 GMT+10

[] Ranking at each section and finish

-:--- No data available at this section

NA No data available



Page 6/7

Bernmark
6
0:05.37 (Overall)
66.2 (400m)
Finished



TAB

Race 2: ROAD TO MAGIC MILLIONS ON SALE NOW Class 1 Plate - 1050m 22 November 2023 - 14:28

data processed by

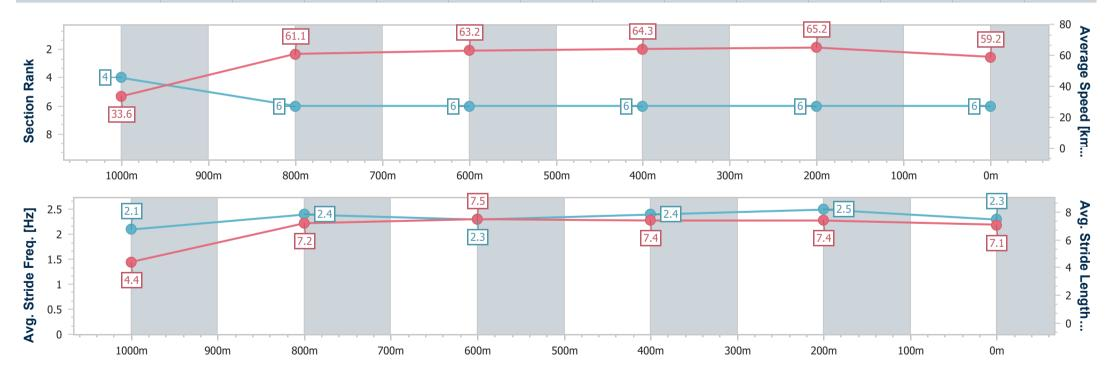


Page 7/7

TRIPLESDATA

Track Rating: Heavy 9, Weather: Overcast, Rail Position: +10m Entire Course

Section	Overall	1000m	800m	600m	400m	200m				
Section Times	1:02.94 [6] (0:05.37)	0:57.57 [4] (0:11.82)	0:45.75 [6] (0:11.38)	0:34.37 [6] (0:11.22)	0:23.15 [6] (0:11.00)	0:12.15 [6] (0:12.15)				
Average Speed [km/h]	33.6	61.1	63.2	64.3	65.2	59.2				
Top Speed [km/h]	52.1	64.7	64.4	65.5	66.2	63.6				
Avg. Dist. to Rail [m]	5.9	1.5	0.5	0.5	0.8	0.6				
Avg. Stride Freq. [Hz]	2.1	2.4	2.3	2.4	2.5	2.3				
Avg. Stride Length [m]	4.4	7.2	7.5	7.4	7.4	7.1				



Report Created: Wed 22 November 2023 14:43 GMT+10

[] Ranking at each section and finish

-:--- No data available at this section

NA No data available