

Race 3: KOBAYASHI AT AQUIS Colts, Geldings and Entires Maiden Handicap - 1350m

22 November 2023 - 15:03



Track Rating: Heavy 8, Weather: Overcast, Rail Position: +10m Entire Course

Sectio Field 1		3				Overall 1:21.00 (0:11.10)	1200m 1:09.90 (0:10.98)	1000m 0:58.92 (0:11.70)	800m 0:47.22 (0:12.26)	600m 0:34.96 (0:11.84)	400m 0:23.12 (0:11.19)	Last 600m 0:34.96	
Rank	TAB	B Horse/Jockey	Barrier	Top Speed [km/h]	Fastest Section								Distance Travelled [m]
1	1	LOVEWILLCOMELATER	1	65.9	0:11.06	1:21.00 [1]	1:09.88 [2]	0:58.68 [3]	0:46.95 [3]	0:34.63 [3]	0:22.99 [3]	0:34.63	
		Martin Harley		400m	400m	(0:11.12)	(0:11.20)	(0:11.73)	(0:12.32)	(0:11.64)	(0:11.06)		
2	5	SEVENTIES HIT	9	66.6	0:10.98	1:21.11 [2]	1:10.01 [1]	0:59.03 [1]	0:47.33 [1]	0:35.07 [1]	0:23.23 [1]	0:35.07	+11
		Jag Guthmann-Chester		1200m	1200m	(0:11.10)	(0:10.98)	(0:11.70)	(0:12.26)	(0:11.84)	(0:11.25)		
3	9	OCEAN HONOUR	10	66.7	0:11.09	1:21.58 [3]	1:10.45 [3]	0:59.36 [2]	0:47.67 [2]	0:35.33 [2]	0:23.61 [2]	0:35.33	+6
		Mark Du Plessis		1200m	1200m	(0:11.13)	(0:11.09)	(0:11.69)	(0:12.34)	(0:11.72)	(0:11.34)		
4	3	FREE CARRY	2	66.4	0:11.24	1:21.92 [4]	1:10.59 [5]	0:59.26 [5]	0:47.59 [5]	0:35.41 [5]	0:23.67 [5]	0:35.41	+1
		James Orman		1200m	400m	(0:11.33)	(0:11.33)	(0:11.67)	(0:12.18)	(0:11.74)	(0:11.24)		
5	6	KITEMA	3	65.0	0:11.31	1:21.93 [5]	1:10.49 [6]	0:59.10 [6]	0:47.51 [6]	0:35.36 [6]	0:23.65 [6]	0:35.36	+5
		Ryan Maloney		400m	400m	(0:11.44)	(0:11.39)	(0:11.59)	(0:12.15)	(0:11.71)	(0:11.31)		
6	2	MISTER HEMSWORTH	4	65.8	0:11.21	1:22.15 [6]	1:10.45 [7]	0:59.24 [7]	0:47.62 [7]	0:35.33 [7]	0:23.49 [7]	0:35.33	+2
		Ben Thompson		400m	1200m	(0:11.70)	(0:11.21)	(0:11.62)	(0:12.29)	(0:11.84)	(0:11.23)		
7	13	RIDE FOR LUCK	5	64.9	0:11.24	1:22.36 [7]	1:11.12 [4]	0:59.86 [4]	0:48.19 [4]	0:35.96 [4]	0:24.33 [4]	0:35.96	+6
		Damien Thornton		400m	Overall	(0:11.24)	(0:11.26)	(0:11.67)	(0:12.23)	(0:11.63)	(0:11.48)		

Scratched: Holy Trojan (#12), Mystic Mac (#11), Nitrogen (#4), Central Park (#7), John's Road (#8), Rich Again (#10)

Report Created: Wed 22 November 2023 15:15 GM (Note: Timing is based on position data)

[]

NA

Ranking at each section and finish No data available at this section

SCN Saddle cloth number

DNF Did not finish DNT Did not track





Race 3: KOBAYASHI AT AQUIS Colts, Geldings and Entires Maiden Handicap - 1350m

22 November 2023 - 15:03



Track Rating: Heavy 8, Weather: Overcast, Rail Position: +10m Entire Course

Section	200m	Last 600m
Field Times	0:11.93	0:34.96
	(0:11.93)	

Rank	TAB	Horse/Jockey	Barrier	Top Speed [km/h]	Fastest Section		Margin		Distance Travelled [m]
1	1	LOVEWILLCOMELATER	1	65.9	0:11.06	0:11.93 [1]	1:21.00	0:34.63	
		Martin Harley		400m	400m	(0:11.93)			
2	5	SEVENTIES HIT	9	66.6	0:10.98	0:11.98 [2]	0.63L	0:35.07	+11
		Jag Guthmann-Chester		1200m	1200m	(0:11.98)			
3	9	OCEAN HONOUR	10	66.7	0:11.09	0:12.27 [3]	3.41L	0:35.33	+6
		Mark Du Plessis		1200m	1200m	(0:12.27)			
4	3	FREE CARRY	2	66.4	0:11.24	0:12.43 [4]	5.39L	0:35.41	+1
		James Orman		1200m	400m	(0:12.43)			
5	6	KITEMA	3	65.0	0:11.31	0:12.34 [6]	5.48L	0:35.36	+5
		Ryan Maloney		400m	400m	(0:12.34)			
6	2	MISTER HEMSWORTH	4	65.8	0:11.21	0:12.26 [7]	6.77L	0:35.33	+2
		Ben Thompson		400m	1200m	(0:12.26)			
7	13	RIDE FOR LUCK	5	64.9	0:11.24	0:12.85 [5]	7.96L	0:35.96	+6
		Damien Thornton		400m	Overall	(0:12.85)			

Scratched: Holy Trojan (#12), Mystic Mac (#11), Nitrogen (#4), Central Park (#7), John's Road (#8), Rich Again (#10)

Report Created: Wed 22 November 2023 15:15 GM (Note: Timing is based on position data)

[] Ranking at each section and finish .:-..- No data available at this section

No data available

NA

SCN Saddle cloth number
DNF Did not finish
DNT Did not track





Horse/Jockey Name	Lovewillcomelater
Final Rank	1
Fastest Section Time (Section)	0:11.06 (400m)
Top Speed [km/h] (Section)	65.9 (400m)
Race State	Finished



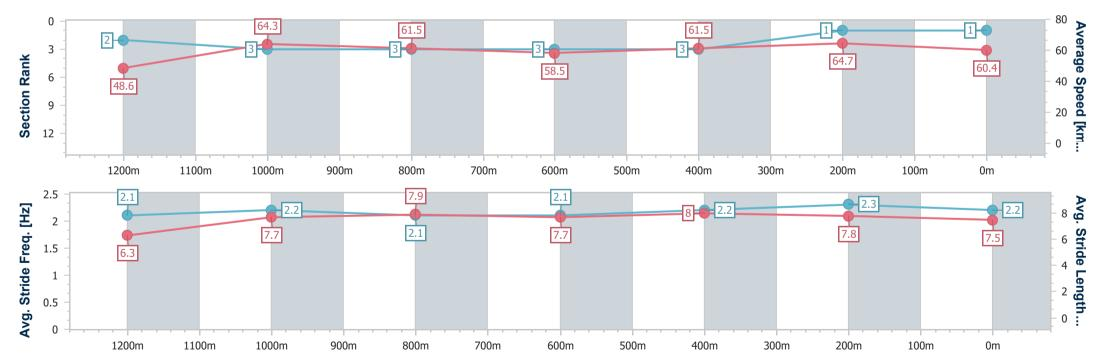
Race 3: KOBAYASHI AT AQUIS Colts, Geldings and Entires
Maiden Handicap - 1350m



22 November 2023 - 15:03

Track Rating: Heavy 8, Weather: Overcast, Rail Position: +10m Entire Course

Section	Overall	1200m	1000m	800m	600m	400m	200m
Section Times	1:21.00 [1] (0:11.12)	1:09.88 [2] (0:11.20)	0:58.68 [3] (0:11.73)	0:46.95 [3] (0:12.32)	0:34.63 [3] (0:11.64)	0:22.99 [3] (0:11.06)	0:11.93 [1] (0:11.93)
Average Speed [km/h]	48.6	64.3	61.5	58.5	61.5	64.7	60.4
Top Speed [km/h]	64.5	65.3	63.7	59.5	63.5	65.9	63.9
Avg. Dist. to Rail [m]	2.1	0.6	0.4	0.6	1.2	1.7	1.9
Avg. Stride Freq. [Hz]	2.1	2.2	2.1	2.1	2.2	2.3	2.2
Avg. Stride Length [m]	6.3	7.7	7.9	7.7	8.0	7.8	7.5



Report Created: Wed 22 November 2023 15:15 GMT+10

[] Ranking at each section and finish

-:--- No data available at this section





Horse/Jockey Name	Seventies Hit
Final Rank	2
Fastest Section Time (Section)	0:10.98 (1200m)
Top Speed [km/h] (Section)	66.6 (1200m)
Race State	Finished



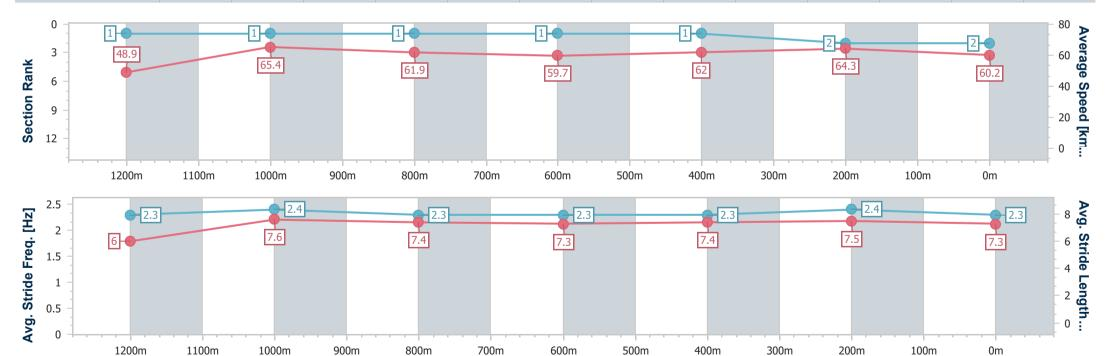
Race 3: KOBAYASHI AT AQUIS Colts, Geldings and Entires Maiden Handicap - 1350m



22 November 2023 - 15:03

Track Rating: Heavy 8, Weather: Overcast, Rail Position: +10m Entire Course

Section	Overall	1200m	1000m	800m	600m	400m	200m
Section Times	1:21.11 [2] (0:11.10)	1:10.01 [1] (0:10.98)	0:59.03 [1] (0:11.70)	0:47.33 [1] (0:12.26)	0:35.07 [1] (0:11.84)	0:23.23 [1] (0:11.25)	0:11.98 [2] (0:11.98)
Average Speed [km/h]	48.9	65.4	61.9	59.7	62.0	64.3	60.2
Top Speed [km/h]	64.9	66.6	65.9	60.2	64.6	65.6	63.9
Avg. Dist. to Rail [m]	5.1	1.0	1.5	3.5	3.6	4.0	4.8
Avg. Stride Freq. [Hz]	2.3	2.4	2.3	2.3	2.3	2.4	2.3
Avg. Stride Length [m]	6.0	7.6	7.4	7.3	7.4	7.5	7.3



Report Created: Wed 22 November 2023 15:15 GMT+10

[] Ranking at each section and finish

-:--- No data available at this section





Horse/Jockey Name	Ocean Honour
Final Rank	3
Fastest Section Time (Section)	0:11.09 (1200m)
Top Speed [km/h] (Section)	66.7 (1200m)
Race State	Finished



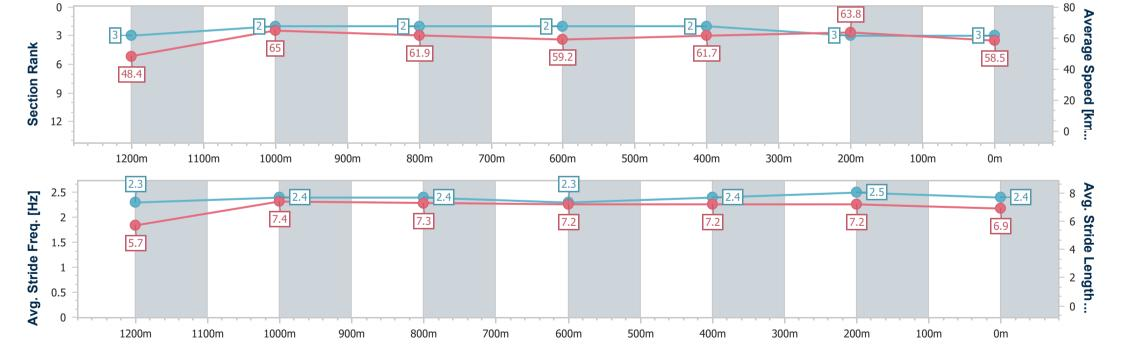
Race 3: KOBAYASHI AT AQUIS Colts, Geldings and Entires
Maiden Handicap - 1350m



22 November 2023 - 15:03

Track Rating: Heavy 8, Weather: Overcast, Rail Position: +10m Entire Course

Section	Overall	1200m	1000m	800m	600m	400m	200m			
Section Times	1:21.58 [3] (0:11.13)	1:10.45 [3] (0:11.09)	0:59.36 [2] (0:11.69)	0:47.67 [2] (0:12.34)	0:35.33 [2] (0:11.72)	0:23.61 [2] (0:11.34)	0:12.27 [3] (0:12.27)			
Average Speed [km/h]	48.4	65.0	61.9	59.2	61.7	63.8	58.5			
Top Speed [km/h]	66.1	66.7	64.8	60.1	63.9	64.4	63.7			
Avg. Dist. to Rail [m]	7.2	1.2	0.9	2.8	1.2	4.0	2.9			
Avg. Stride Freq. [Hz]	2.3	2.4	2.4	2.3	2.4	2.5	2.4			
Avg. Stride Length [m]	5.7	7.4	7.3	7.2	7.2	7.2	6.9			



Report Created: Wed 22 November 2023 15:15 GMT+10

[] Ranking at each section and finish

-:--- No data available at this section

NA No data available



Page 5/9



Horse/Jockey Name	Free Carry
Final Rank	4
Fastest Section Time (Section)	0:11.24 (400m)
Top Speed [km/h] (Section)	66.4 (1200m)
Race State	Finished



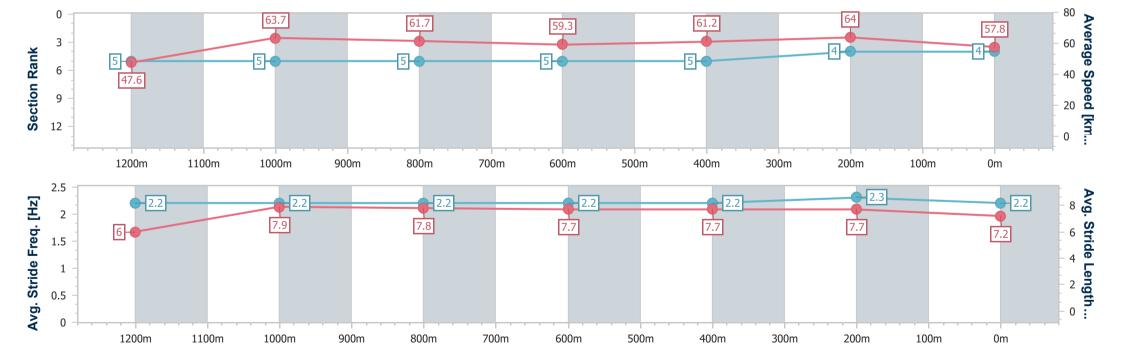
Race 3: KOBAYASHI AT AQUIS Colts, Geldings and Entires
Maiden Handicap - 1350m



22 November 2023 - 15:03

Track Rating: Heavy 8, Weather: Overcast, Rail Position: +10m Entire Course

Section	Overall	1200m	1000m	800m	600m	400m	200m
Section Times	1:21.92 [4] (0:11.33)	1:10.59 [5] (0:11.33)	0:59.26 [5] (0:11.67)	0:47.59 [5] (0:12.18)	0:35.41 [5] (0:11.74)	0:23.67 [5] (0:11.24)	0:12.43 [4] (0:12.43)
Average Speed [km/h]	47.6	63.7	61.7	59.3	61.2	64.0	57.8
Top Speed [km/h]	65.6	66.4	63.7	60.1	63.0	65.3	62.6
Avg. Dist. to Rail [m]	2.0	0.6	0.4	0.3	0.4	0.3	0.9
Avg. Stride Freq. [Hz]	2.2	2.2	2.2	2.2	2.2	2.3	2.2
Avg. Stride Length [m]	6.0	7.9	7.8	7.7	7.7	7.7	7.2



Report Created: Wed 22 November 2023 15:15 GMT+10

[] Ranking at each section and finish

-:--- No data available at this section





Horse/Jockey Name	Kitema
Final Rank	5
Fastest Section Time (Section)	0:11.31 (400m)
Top Speed [km/h] (Section)	65.0 (400m)
Race State	Finished



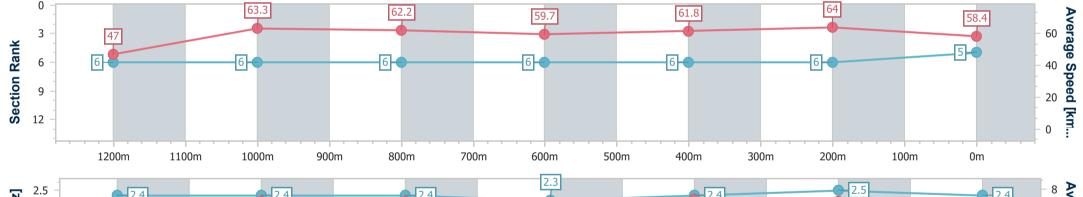
Race 3: KOBAYASHI AT AQUIS Colts, Geldings and Entires
Maiden Handicap - 1350m

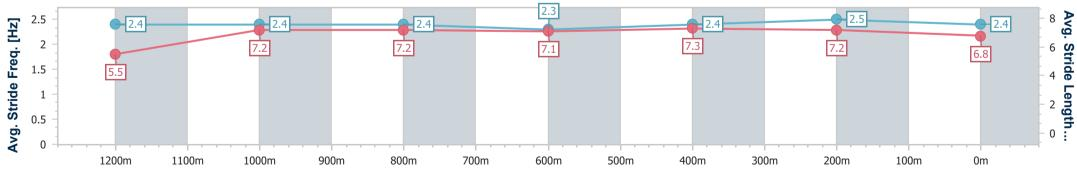


22 November 2023 - 15:03

Track Rating: Heavy 8, Weather: Overcast, Rail Position: +10m Entire Course

Section	Overall	1200m	1000m	800m	600m	400m	200m				
Section	Overali	1200111	1000111	800111	600111	400111	200111				
Section Times	1:21.93 [5] (0:11.44)	1:10.49 [6] (0:11.39)	0:59.10 [6] (0:11.59)	0:47.51 [6] (0:12.15)	0:35.36 [6] (0:11.71)	0:23.65 [6] (0:11.31)	0:12.34 [6] (0:12.34)				
Average Speed [km/h]	47.0	63.3	62.2	59.7	61.8	64.0	58.4				
Top Speed [km/h]	63.5	64.8	64.4	61.1	64.7	65.0	62.2				
Avg. Dist. to Rail [m]	2.9	8.0	0.5	1.5	1.2	4.7	3.5				
Avg. Stride Freq. [Hz]	2.4	2.4	2.4	2.3	2.4	2.5	2.4				
Avg. Stride Length [m]	5.5	7.2	7.2	7.1	7.3	7.2	6.8				
0											
U		63.3		62.2		F0.7		61.8	64	F0.4	





Report Created: Wed 22 November 2023 15:15 GMT+10

[] Ranking at each section and finish

-:--- No data available at this section





Horse/Jockey Name	Mister Hemsworth
Final Rank	6
Fastest Section Time (Section)	0:11.21 (1200m)
Top Speed [km/h] (Section)	65.8 (400m)
Race State	Finished



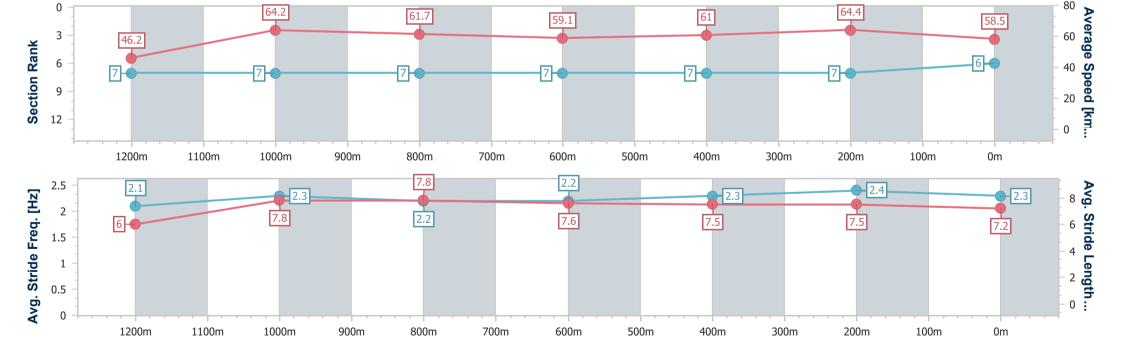
Race 3: KOBAYASHI AT AQUIS Colts, Geldings and Entires
Maiden Handicap - 1350m



22 November 2023 - 15:03

Track Rating: Heavy 8, Weather: Overcast, Rail Position: +10m Entire Course

Section	Overall	1200m	1000m	800m	600m	400m	200m
Section Times	1:22.15 [6] (0:11.70)	1:10.45 [7] (0:11.21)	0:59.24 [7] (0:11.62)	0:47.62 [7] (0:12.29)	0:35.33 [7] (0:11.84)	0:23.49 [7] (0:11.23)	0:12.26 [7] (0:12.26)
Average Speed [km/h]	46.2	64.2	61.7	59.1	61.0	64.4	58.5
Top Speed [km/h]	64.8	65.3	62.8	61.3	63.5	65.8	62.7
Avg. Dist. to Rail [m]	3.4	0.4	0.7	1.4	0.7	1.8	0.8
Avg. Stride Freq. [Hz]	2.1	2.3	2.2	2.2	2.3	2.4	2.3
Avg. Stride Length [m]	6.0	7.8	7.8	7.6	7.5	7.5	7.2



Report Created: Wed 22 November 2023 15:15 GMT+10

[] Ranking at each section and finish

-:--- No data available at this section

NA No data available



Page 8/9



Horse/Jockey Name	Ride For Luck
Final Rank	7
Fastest Section Time (Section)	0:11.24 (Overall)
Top Speed [km/h] (Section)	64.9 (400m)
Race State	Finished



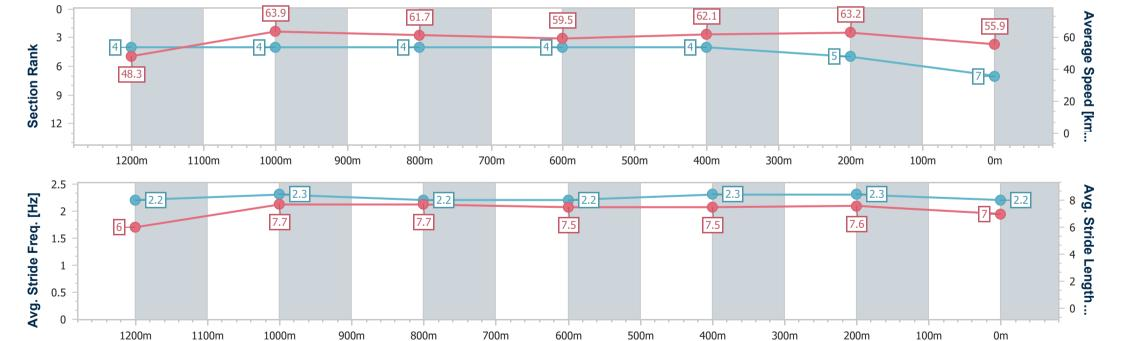
Race 3: KOBAYASHI AT AQUIS Colts, Geldings and Entires
Maiden Handicap - 1350m



22 November 2023 - 15:03

Track Rating: Heavy 8, Weather: Overcast, Rail Position: +10m Entire Course

Section	Overall	1200m	1000m	800m	600m	400m	200m			
Section Times	1:22.36 [7] (0:11.24)	1:11.12 [4] (0:11.26)	0:59.86 [4] (0:11.67)	0:48.19 [4] (0:12.23)	0:35.96 [4] (0:11.63)	0:24.33 [4] (0:11.48)	0:12.85 [5] (0:12.85)			
Average Speed [km/h]	48.3	63.9	61.7	59.5	62.1	63.2	55.9			
Top Speed [km/h]	64.5	64.7	63.3	60.0	64.4	64.9	60.9			
Avg. Dist. to Rail [m]	4.3	0.9	1.1	1.8	1.0	4.7	5.2			
Avg. Stride Freq. [Hz]	2.2	2.3	2.2	2.2	2.3	2.3	2.2			
Avg. Stride Length [m]	6.0	7.7	7.7	7.5	7.5	7.6	7.0			



Report Created: Wed 22 November 2023 15:15 GMT+10

[] Ranking at each section and finish

-:--- No data available at this section

