

Doomben QLD Professional Race 7: BRC ASCOT SUNSETS SERIES BENCHMARK 68 Handicap -1110m 22 November 2023 - 17:25



Track Rating: Heavy 8, Weather: Overcast, Rail Position: +10m Entire Course

Section Field		S				Overall 1:05.42 (0:08.63)	1000m 0:56.79 (0:10.75)	800m 0:46.04 (0:11.59)	600m 0:34.45 (0:11.28)	400m 0:23.17 (0:11.20)	200m 0:11.97 (0:11.97)		Last 600m 0:34.45	
Rank	TAE	3 Horse/Jockey	Barrier	Top Speed [km/h]	Fastest Section							Margin		Distance Travelled [m]
1	7	MAID TO FIT	14	70.0	0:08.68	1:05.42 [1]	0:56.74 [3]	0:45.95 [2]	0:34.45 [1]	0:23.17 [1]	0:11.97 [1]	1:05.42	0:34.45	
		James Orman		1000m	Overall	(0:08.68)	(0:10.79)	(0:11.50)	(0:11.28)	(0:11.20)	(0:11.97)			
2	10	LATAKIA	10	67.8	0:08.72	1:05.78 [2]	0:57.06 [5]	0:46.18 [4]	0:34.63 [4]	0:23.15 [5]	0:11.95 [5]	2.1L	0:34.63	+5
		Ben Thompson		1000m	Overall	(0:08.72)	(0:10.88)	(0:11.55)	(0:11.48)	(0:11.20)	(0:11.95)			
3	1	TRAMONTO	8	67.8	0:08.70	1:05.86 [3]	0:57.16 [4]	0:46.31 [3]	0:34.70 [5]	0:23.31 [4]	0:12.16 [3]	2.61L	0:34.70	+0
		Yvette Lewis		1000m	Overall	(0:08.70)	(0:10.85)	(0:11.61)	(0:11.39)	(0:11.15)	(0:12.16)			
4	9	ISLAND MAGIC	1	66.6	0:08.86	1:05.89 [4]	0:57.03 [8]	0:45.88 [9]	0:34.27 [9]	0:22.70 [10]	0:11.65 [10]	2.76L	0:34.27	+1
		Cejay Graham		400m	Overall	(0:08.86)	(0:11.15)	(0:11.61)	(0:11.57)	(0:11.05)	(0:11.65)			
5	19	TARPS	6	66.9	0:08.86	1:05.90 [5]	0:57.04 [8]	0:46.07 [6]	0:34.91 [3]	0:23.54 [3]	0:12.34 [2]	2.81L	0:34.91	+2
		Jake Molloy		1000m	Overall	(0:08.86)	(0:10.97)	(0:11.16)	(0:11.37)	(0:11.20)	(0:12.34)			
6	13	PACIFIC PADRINO	4	66.7	0:08.82	1:05.97 [6]	0:57.15 [7]	0:46.15 [5]	0:34.53 [6]	0:23.01 [6]	0:11.90 [7]	3.23L	0:34.53	-3
		Dan McGillivray		1000m	Overall	(0:08.82)	(0:11.00)	(0:11.62)	(0:11.52)	(0:11.11)	(0:11.90)			
7	5	CAESARIS	7	66.6	0:08.68	1:06.07 [7]	0:57.39 [2]	0:46.21 [7]	0:34.57 [7]	0:23.10 [7]	0:12.11 [6]	3.84L	0:34.57	+4
		Ryan Maloney		1000m	Overall	(0:08.68)	(0:11.18)	(0:11.64)	(0:11.47)	(0:10.99)	(0:12.11)			
8	3	KING OF THE DESERT	11	70.3	0:08.63	1:06.54 [8]	0:57.91 [1]	0:47.16 [1]	0:35.57 [2]	0:24.26 [2]	0:12.79 [4]	6.61L	0:35.57	-2
		Melea Castle		1000m	Overall	(0:08.63)	(0:10.75)	(0:11.59)	(0:11.31)	(0:11.47)	(0:12.79)			
9	8	GEE BEE ESS	16	66.6	0:08.99	1:06.65 [9]	0:57.66 [10]	0:46.43 [10]	0:34.94 [10]	0:23.53 [8]	0:12.51 [8]	7.23L	0:34.94	+5
		Andrew Mallyon		400m	Overall	(0:08.99)	(0:11.23)	(0:11.49)	(0:11.41)	(0:11.02)	(0:12.51)			
10	12	RADIANT REMI	19	67.8	0:08.78	1:06.69 [10]	0:57.91 [6]	0:46.73 [8]	0:35.13 [8]	0:23.53 [9]	0:12.48 [9]	7.45L	0:35.13	+4
		Angela Jones		400m	Overall	(0:08.78)	(0:11.18)	(0:11.60)	(0:11.60)	(0:11.05)	(0:12.48)			

Scratched: Applecross (#18), Barbary Royale (#20), Nord Lyon (#4), Reeanon (#14), The Billionaire (#2), Just Super (#16), Fumiko (#6), Nicci De Rosa (#11), Pacific Atlantic (#15), Beefeaters (#17)

Report Created: Wed 22 November 2023 17:43 GM (Note: Timing is based on position data)

- [] Ranking at each section and finish
- -:--- No data available at this section
- NA No data available

- SCN Saddle cloth number DNF Did not finish
- DNT Did not track



Page 1/11

Horse/Jockey Name	Maid To Fit
Final Rank	1
Fastest Section Time (Section)	0:08.68 (Overall)
Top Speed [km/h] (Section)	70.0 (1000m)
Race State	Finished

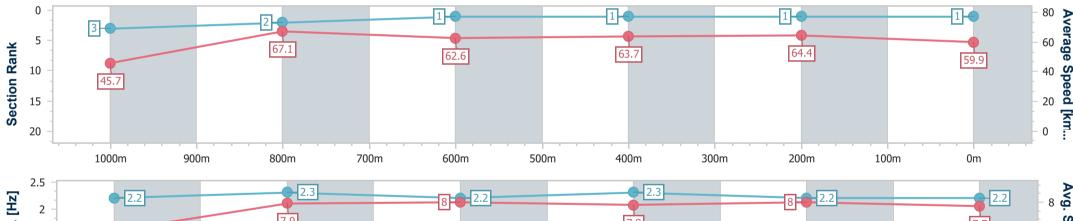


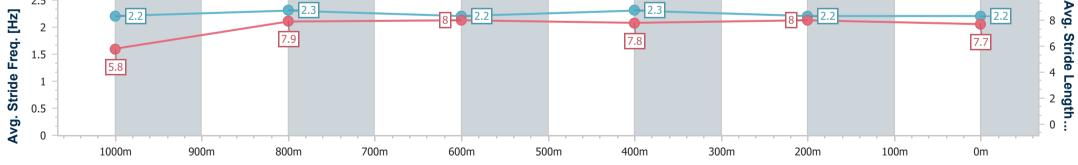
Race 7: BRC ASCOT SUNSETS SERIES BENCHMARK 68 Handicap - 1110m 22 November 2023 - 17:25



Track Rating: Heavy 8, Weather: Overcast, Rail Position: +10m Entire Course

Section	Overall	1000m	800m	600m	400m	200m				
Section Times	1:05.42 [1] (0:08.68)	0:56.74 [3] (0:10.79)	0:45.95 [2] (0:11.50)	0:34.45 [1] (0:11.28)	0:23.17 [1] (0:11.20)	0:11.97 [1] (0:11.97)				
Average Speed [km/h]	45.7	67.1	62.6	63.7	64.4	59.9				
Top Speed [km/h]	66.7	70.0	64.9	66.1	65.6	63.8				
Avg. Dist. to Rail [m]	7.1	2.4	0.4	0.5	0.7	0.5				
Avg. Stride Freq. [Hz]	2.2	2.3	2.2	2.3	2.2	2.2				
Avg. Stride Length [m]	5.8	7.9	8.0	7.8	8.0	7.7				





Report Created: Wed 22 November 2023 17:43 GMT+10

- [] Ranking at each section and finish
- -:--- No data available at this section
- **NA** No data available



Page 2/11

Horse/Jockey Name	Latakia
Final Rank	2
Fastest Section Time (Section)	0:08.72 (Overall)
Top Speed [km/h] (Section)	67.8 (1000m)
Race State	Finished

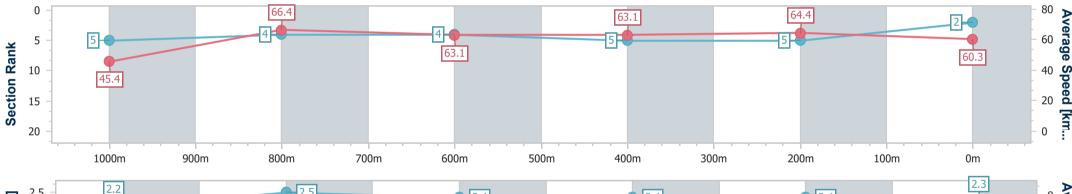


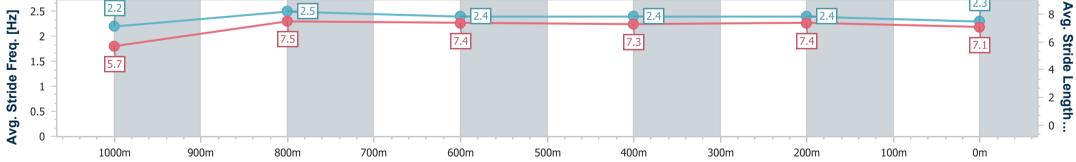
Race 7: BRC ASCOT SUNSETS SERIES BENCHMARK 68 Handicap - 1110m 22 November 2023 - 17:25



Track Rating: Heavy 8, Weather: Overcast, Rail Position: +10m Entire Course

Section	Overall	1000m	800m	600m	400m	200m				
Section Times	1:05.78 [2] (0:08.72)	0:57.06 [5] (0:10.88)	0:46.18 [4] (0:11.55)	0:34.63 [4] (0:11.48)	0:23.15 [5] (0:11.20)	0:11.95 [5] (0:11.95)				
Average Speed [km/h]	45.4	66.4	63.1	63.1	64.4	60.3				
Top Speed [km/h]	65.7	67.8	66.2	64.6	66.8	63.8				
Avg. Dist. to Rail [m]	5.2	3.0	1.7	1.6	2.9	4.3				
Avg. Stride Freq. [Hz]	2.2	2.5	2.4	2.4	2.4	2.3				
Avg. Stride Length [m]	5.7	7.5	7.4	7.3	7.4	7.1				





Report Created: Wed 22 November 2023 17:43 GMT+10

- [] Ranking at each section and finish
- -:--- No data available at this section
- **NA** No data available



Page 3/11

7

Horse/Jockey Name	Tramonto
Final Rank	3
Fastest Section Time (Section)	0:08.70 (Overall)
Top Speed [km/h] (Section)	67.8 (1000m)
Race State	Finished



Race 7: BRC ASCOT SUNSETS SERIES BENCHMARK 68 Handicap - 1110m 22 November 2023 - 17:25

data processed by

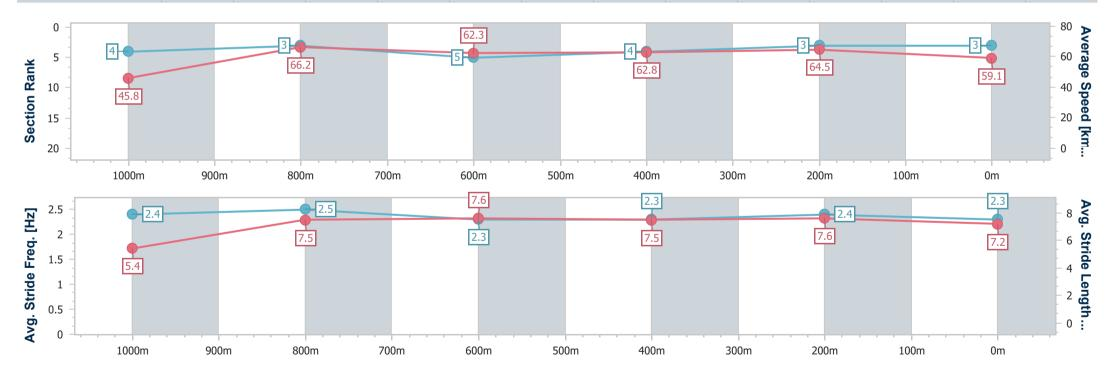


Page 4/11

TRIPLESDATA

Track Rating: Heavy 8, Weather: Overcast, Rail Position: +10m Entire Course

Section	Overall	1000m	800m	600m	400m	200m				
Section Times	1:05.86 [3] (0:08.70)	0:57.16 [4] (0:10.85)	0:46.31 [3] (0:11.61)	0:34.70 [5] (0:11.39)	0:23.31 [4] (0:11.15)	0:12.16 [3] (0:12.16)				
Average Speed [km/h]	45.8	66.2	62.3	62.8	64.5	59.1				
Top Speed [km/h]	65.4	67.8	65.5	64.0	65.6	64.2				
Avg. Dist. to Rail [m]	4.2	1.2	0.5	1.2	1.1	2.8				
Avg. Stride Freq. [Hz]	2.4	2.5	2.3	2.3	2.4	2.3				
Avg. Stride Length [m]	5.4	7.5	7.6	7.5	7.6	7.2				



Report Created: Wed 22 November 2023 17:43 GMT+10

[] Ranking at each section and finish

-:--- No data available at this section

NA No data available

Horse/Jockey Name	Island Magic
Final Rank	4
Fastest Section Time (Section)	0:08.86 (Overall)
Top Speed [km/h] (Section)	66.6 (400m)
Race State	Finished



TAB

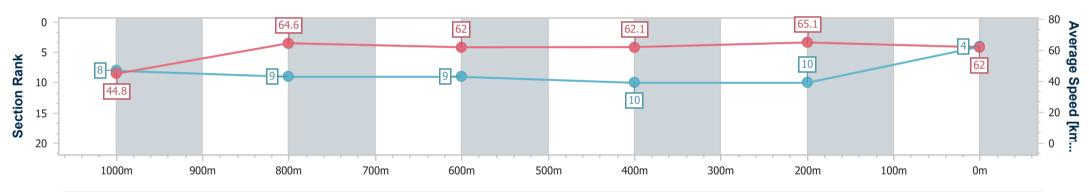
Doomben QLD Professional Race 7: BRC ASCOT SUNSETS SERIES BENCHMARK 68

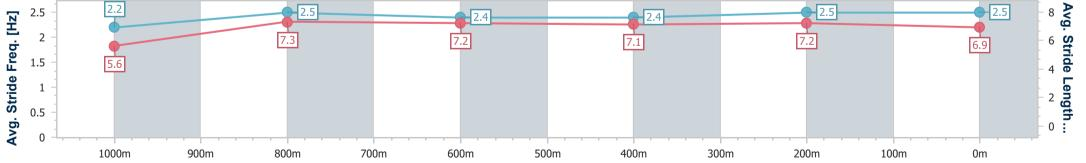
Handicap - 1110m 22 November 2023 - 17:25

Track Rating: Heavy 8, Weather: Overcast, Rail Position: +10m **Entire Course**



Section Overall 1000m 800m 600m 400m 200m Section Times 1:05.89 [4] 0:57.03 [8] 0:45.88 [9] 0:22.70 [10] 0:11.65 [10] 0:34.27 [9] (0:08.86) (0:11.15) (0:11.61) (0:11.57) (0:11.05) (0:11.65) Average Speed [km/h] 44.8 65.1 62.0 64.6 62.0 62.1 62.7 64.3 Top Speed [km/h] 65.8 64.7 63.7 66.6 0.8 Avg. Dist. to Rail [m] 0.8 0.3 0.2 0.3 0.7 2.2 2.5 2.4 2.4 2.5 2.5 Avg. Stride Freq. [Hz] Avg. Stride Length [m] 5.6 7.3 7.2 7.1 7.2 6.9





Report Created: Wed 22 November 2023 17:43 GMT+10

[] Ranking at each section and finish

No data available at this section -1-----

NA No data available



Page 5/11

Horse/Jockey Name	Tarps
Final Rank	5
Fastest Section Time (Section)	0:08.86 (Overall)
Top Speed [km/h] (Section)	66.9 (1000m)
Race State	Finished



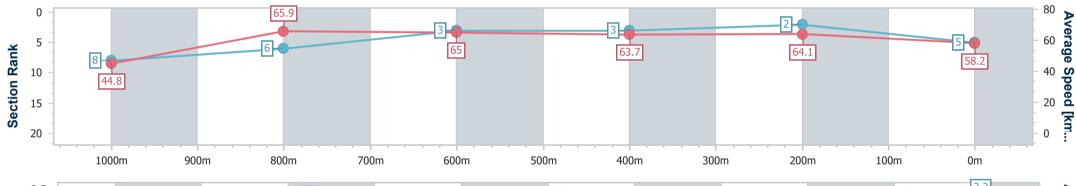
Race 7: BRC ASCOT SUNSETS SERIES BENCHMARK 68 Handicap - 1110m 22 November 2023 - 17:25

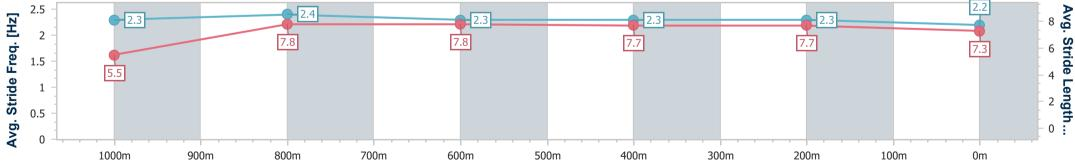


Track Rating: Heavy 8, Weather: Overcast, Rail Position: +10m Entire Course

Section	Overall	1000m	800m	600m	400m	200m				
Section Times	1:05.90 [5] (0:08.86)	0:57.04 [8] (0:10.97)	0:46.07 [6] (0:11.16)	0:34.91 [3] (0:11.37)	0:23.54 [3] (0:11.20)	0:12.34 [2] (0:12.34)				
Average Speed [km/h]	44.8	65.9	65.0	63.7	64.1	58.2				
Top Speed [km/h]	63.8	66.9	66.3	64.9	65.0	63.5				
Avg. Dist. to Rail [m]	2.9	2.0	1.9	0.8	0.7	0.5				
Avg. Stride Freq. [Hz]	2.3	2.4	2.3	2.3	2.3	2.2				
Avg. Stride Length [m]	5.5	7.8	7.8	7.7	7.7	7.3				

TAB





Report Created: Wed 22 November 2023 17:43 GMT+10

[] Ranking at each section and finish

-:--- No data available at this section

NA No data available



Page 6/11

Horse/Jockey Name	Pacific Padrino
Final Rank	6
Fastest Section Time (Section)	0:08.82 (Overall)
Top Speed [km/h] (Section)	66.7 (1000m)
Race State	Finished



Race 7: BRC ASCOT SUNSETS SERIES BENCHMARK 68 Handicap - 1110m 22 November 2023 - 17:25

data processed by

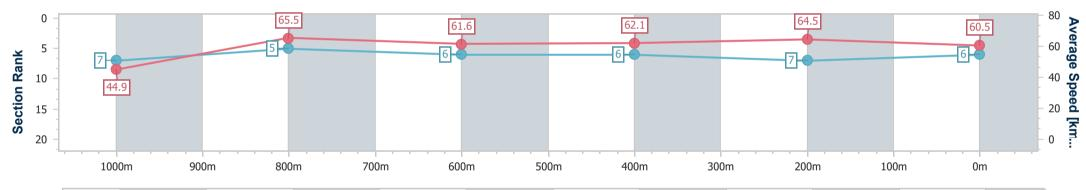


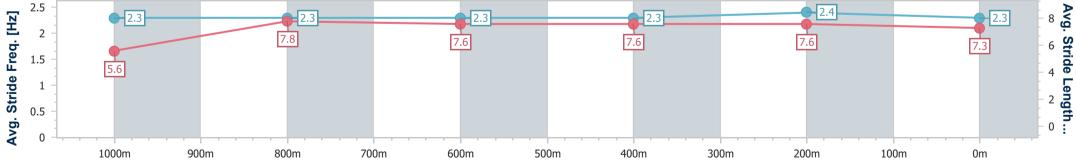
Page 7/11

TRIPLESDATA

Track Rating: Heavy 8, Weather: Overcast, Rail Position: +10m Entire Course

Section	Overall	1000m	800m	600m	400m	200m				
Section Times	1:05.97 [6] (0:08.82)	0:57.15 [7] (0:11.00)	0:46.15 [5] (0:11.62)	0:34.53 [6] (0:11.52)	0:23.01 [6] (0:11.11)	0:11.90 [7] (0:11.90)				
Average Speed [km/h]	44.9	65.5	61.6	62.1	64.5	60.5				
Top Speed [km/h]	64.0	66.7	64.0	64.1	66.2	64.3				
Avg. Dist. to Rail [m]	1.9	0.4	0.6	1.5	1.9	2.5				
Avg. Stride Freq. [Hz]	2.3	2.3	2.3	2.3	2.4	2.3				
Avg. Stride Length [m]	5.6	7.8	7.6	7.6	7.6	7.3				





Report Created: Wed 22 November 2023 17:43 GMT+10

[] Ranking at each section and finish

-:--- No data available at this section

NA No data available

Horse/Jockey Name	Caesaris
Final Rank	7
Fastest Section Time (Section)	0:08.68 (Overall)
Top Speed [km/h] (Section)	66.6 (1000m)
Race State	Finished

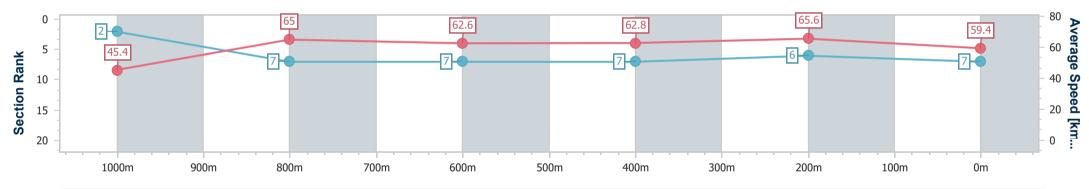


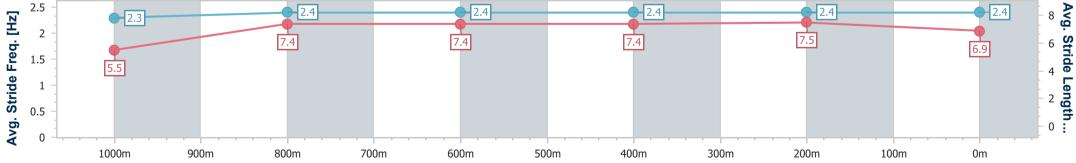
Race 7: BRC ASCOT SUNSETS SERIES BENCHMARK 68 Handicap - 1110m 22 November 2023 - 17:25



Track Rating: Heavy 8, Weather: Overcast, Rail Position: +10m Entire Course

Section	Overall	1000m	800m	600m	400m	200m				
Section Times	1:06.07 [7] (0:08.68)	0:57.39 [2] (0:11.18)	0:46.21 [7] (0:11.64)	0:34.57 [7] (0:11.47)	0:23.10 [7] (0:10.99)	0:12.11 [6] (0:12.11)				
Average Speed [km/h]	45.4	65.0	62.6	62.8	65.6	59.4				
Top Speed [km/h]	64.2	66.6	65.5	63.8	66.3	64.6				
Avg. Dist. to Rail [m]	3.4	2.0	2.3	1.0	2.5	3.9				
Avg. Stride Freq. [Hz]	2.3	2.4	2.4	2.4	2.4	2.4				
Avg. Stride Length [m]	5.5	7.4	7.4	7.4	7.5	6.9				





Report Created: Wed 22 November 2023 17:43 GMT+10

- [] Ranking at each section and finish
- -:--- No data available at this section
- NA No data available



Page 8/11

Horse/Jockey Name	King Of The Desert
Final Rank	8
Fastest Section Time (Section)	0:08.63 (Overall)
Top Speed [km/h] (Section)	70.3 (1000m)
Race State	Finished

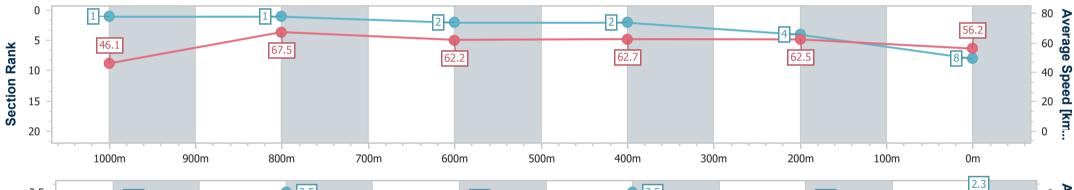


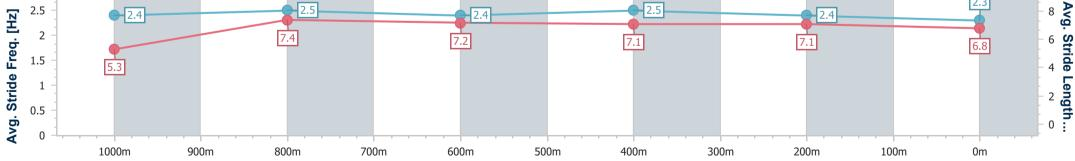
Race 7: BRC ASCOT SUNSETS SERIES BENCHMARK 68 Handicap - 1110m 22 November 2023 - 17:25



Track Rating: Heavy 8, Weather: Overcast, Rail Position: +10m Entire Course

Section	Overall	1000m	800m	600m	400m	200m		
Section Times	1:06.54 [8] (0:08.63)	0:57.91 [1] (0:10.75)	0:47.16 [1] (0:11.59)	0:35.57 [2] (0:11.31)	0:24.26 [2] (0:11.47)	0:12.79 [4] (0:12.79)		
Average Speed [km/h]	46.1	67.5	62.2	62.7	62.5	56.2		
Top Speed [km/h]	67.9	70.3	64.2	63.3	63.8	60.7		
Avg. Dist. to Rail [m]	9.4	3.7	0.8	2.5	3.0	3.0		
Avg. Stride Freq. [Hz]	2.4	2.5	2.4	2.5	2.4	2.3		
Avg. Stride Length [m]	5.3	7.4	7.2	7.1	7.1	6.8		





Report Created: Wed 22 November 2023 17:43 GMT+10

- [] Ranking at each section and finish
- -:--- No data available at this section
- NA No data available



Page 9/11

Horse/Jockey NameGee Bee EssFinal Rank9Fastest Section Time (Section)0:08.99 (Overall)Top Speed [km/h] (Section)66.6 (400m)Race StateFinished		
Fastest Section Time (Section)0:08.99 (Overall)Top Speed [km/h] (Section)66.6 (400m)	Horse/Jockey Name	Gee Bee Ess
Top Speed [km/h] (Section) 66.6 (400m)	Final Rank	9
	Fastest Section Time (Section)	0:08.99 (Overall)
Race State Finished	Top Speed [km/h] (Section)	66.6 (400m)
	Race State	Finished

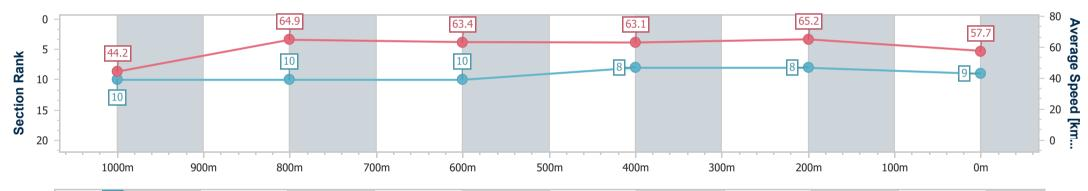


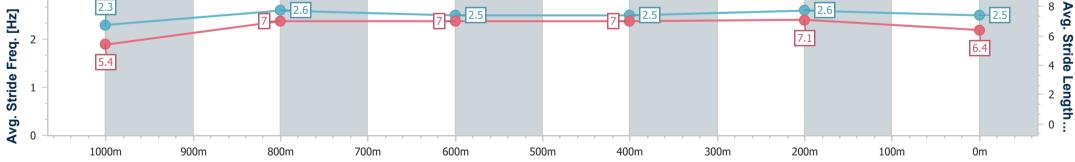
Race 7: BRC ASCOT SUNSETS SERIES BENCHMARK 68 Handicap - 1110m 22 November 2023 - 17:25



Track Rating: Heavy 8, Weather: Overcast, Rail Position: +10m Entire Course

Section	Overall	1000m	800m	600m	400m	200m				
Section Times	1:06.65 [9] (0:08.99)	0:57.66 [10] (0:11.23)	0:46.43 [10] (0:11.49)	0:34.94 [10] (0:11.41)	0:23.53 [8] (0:11.02)	0:12.51 [8] (0:12.51)				
Average Speed [km/h]	44.2	64.9	63.4	63.1	65.2	57.7				
Top Speed [km/h]	64.1	66.0	66.5	65.1	66.6	63.3				
Avg. Dist. to Rail [m]	8.8	4.2	2.2	0.7	2.2	4.8				
Avg. Stride Freq. [Hz]	2.3	2.6	2.5	2.5	2.6	2.5				
Avg. Stride Length [m]	5.4	7.0	7.0	7.0	7.1	6.4				





Report Created: Wed 22 November 2023 17:43 GMT+10

[] Ranking at each section and finish

-:--- No data available at this section

NA No data available



Page 10/11

Horse/Jockey Name	Radiant Remi
Final Rank	10
Fastest Section Time (Section)	0:08.78 (Overall)
Top Speed [km/h] (Section)	67.8 (400m)
Race State	Finished

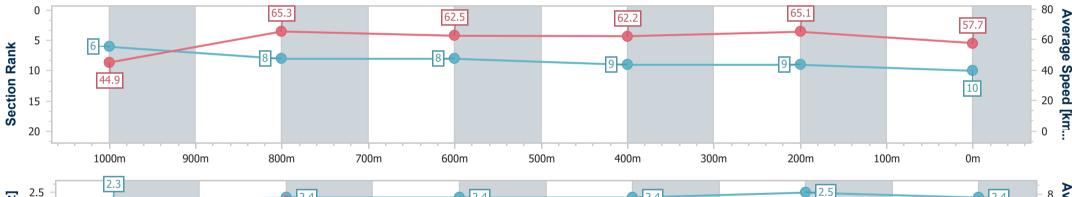


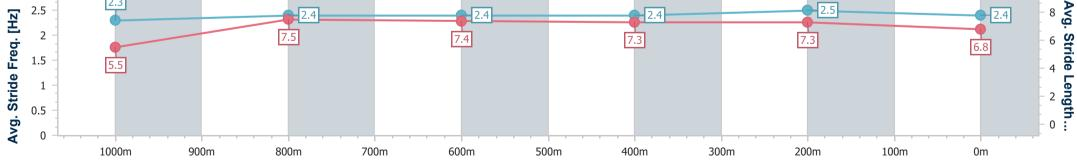
Race 7: BRC ASCOT SUNSETS SERIES BENCHMARK 68 Handicap - 1110m 22 November 2023 - 17:25



Track Rating: Heavy 8, Weather: Overcast, Rail Position: +10m Entire Course

Section	Overall	1000m	800m	600m	400m	200m				
Section Times	1:06.69 [10] (0:08.78)	0:57.91 [6] (0:11.18)	0:46.73 [8] (0:11.60)	0:35.13 [8] (0:11.60)	0:23.53 [9] (0:11.05)	0:12.48 [9] (0:12.48)				
Average Speed [km/h]	44.9	65.3	62.5	62.2	65.1	57.7				
Top Speed [km/h]	63.8	66.4	65.1	64.3	67.8	62.7				
Avg. Dist. to Rail [m]	9.7	4.7	1.5	0.7	2.4	5.4				
Avg. Stride Freq. [Hz]	2.3	2.4	2.4	2.4	2.5	2.4				
Avg. Stride Length [m]	5.5	7.5	7.4	7.3	7.3	6.8				





Report Created: Wed 22 November 2023 17:43 GMT+10

[] Ranking at each section and finish

-:--- No data available at this section

NA No data available



Page 11/11