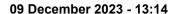


Race 3: EUREKA STUD PHELAN READY - 1000m





Track Rating: Good 4, Weather: Fine, Rail Position: True

| Section Field | | s | | | | Overall 0:59.20 (0:13.91) | 800m 0:45.29 (0:10.84) | 600m 0:34.45 (0:11.11) | 400m 0:23.34 (0:11.20) | 200m 0:12.14 (0:12.14) | | Last 600m 0:34.45 | |
|---------------|-----|------------------|---------|---------------------|--------------------|---------------------------------|------------------------------|------------------------------|------------------------------|------------------------------|---------|----------------------|---------------------------|
| Rank | TAE | 3 Horse/Jockey | Barrier | Top Speed [km/h] | Fastest Section | | | | | | Margin | - | Distance Travelled [m] |
| 1 | 5 | BEAU DAZZLER | 1 | 66.8 | 0:10.95 | 0:59.20 [1] | 0:45.18 [2] | 0:34.23 [3] | 0:23.12 [3] | 0:11.95 [3] | 0:59.20 | 0:34.23 | |
| | | Robbie Dolan | | 800m | 800m | (0:14.02) | (0:10.95) | (0:11.11) | (0:11.17) | (0:11.95) | | | |
| 2 | 2 | MISHANI EXPLORER | 3 | 68.0 | 0:10.84 | 0:59.31 [2] | 0:45.40 [1] | 0:34.56 [1] | 0:23.45 [1] | 0:12.25 [1] | 0.63L | 0:34.56 | -1 |
| | | Samantha Collett | | 800m | 800m | (0:13.91) | (0:10.84) | (0:11.11) | (0:11.20) | (0:12.25) | | | |
| 3 | 7 | BUTWEDID | 4 | 70.1 | 0:10.70 | 0:59.34 [3] | 0:45.29 [3] | 0:34.59 [2] | 0:23.47 [2] | 0:12.28 [2] | 0.84L | 0:34.59 | -4 |
| | | Damien Thornton | | Overall | 800m | (0:14.05) | (0:10.70) | (0:11.12) | (0:11.19) | (0:12.28) | | | |
| 4 | 4 | MISHANI HERCULES | 2 | 67.9 | 0:10.86 | 0:59.59 [4] | 0:45.46 [4] | 0:34.60 [4] | 0:23.51 [4] | 0:12.32 [4] | 2.27L | 0:34.60 | +2 |
| | | Ben Thompson | | 800m | 800m | (0:14.13) | (0:10.86) | (0:11.09) | (0:11.19) | (0:12.32) | | | |

Scratched: Spywire (#1), Boomroux (#3), Invading Jilly (#6)

Report Created: Sat 9 December 2023 18:18 GMT+ (Note: Timing is based on position data)



No data available at this section No data available

SCN Saddle cloth number DNF Did not finish DNT Did not track





| Horse/Jockey Name | Beau Dazzler |
|--------------------------------|----------------|
| Final Rank | 1 |
| Fastest Section Time (Section) | 0:10.95 (800m) |
| Top Speed [km/h] (Section) | 66.8 (800m) |
| Race State | Finished |



Race 3: EUREKA STUD PHELAN READY - 1000m

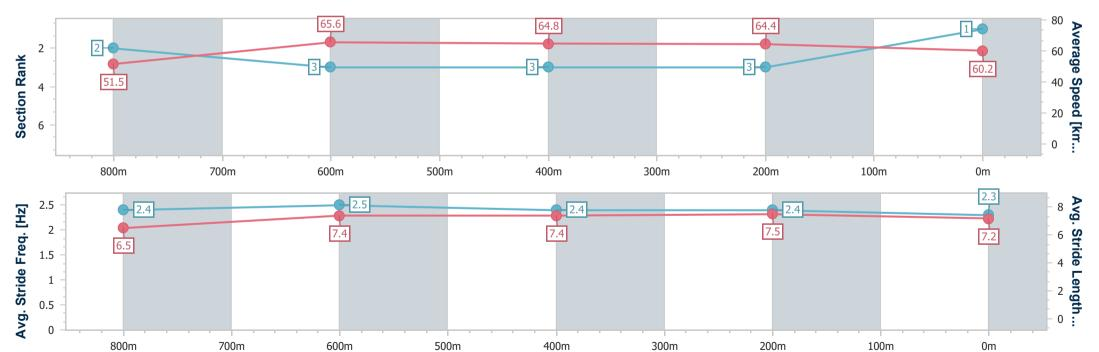


09 December 2023 - 13:14

Track Rating: Good 4, Weather: Fine, Rail Position: True

BRISBANE RACING CLUB

| Section | Overall | 800m | 600m | 400m | 200m |
|------------------------|--------------------------|--------------------------|--------------------------|--------------------------|--------------------------|
| Section Times | 0:59.20 [1] (0:14.02) | 0:45.18 [2] (0:10.95) | 0:34.23 [3] (0:11.11) | 0:23.12 [3] (0:11.17) | 0:11.95 [3] (0:11.95) |
| Average Speed [km/h] | 51.5 | 65.6 | 64.8 | 64.4 | 60.2 |
| Top Speed [km/h] | 66.5 | 66.8 | 66.5 | 66.5 | 63.4 |
| Avg. Dist. to Rail [m] | 1.6 | 0.3 | 0.5 | 1.4 | 0.6 |
| Avg. Stride Freq. [Hz] | 2.4 | 2.5 | 2.4 | 2.4 | 2.3 |
| Avg. Stride Length [m] | 6.5 | 7.4 | 7.4 | 7.5 | 7.2 |



Report Created: Sat 9 December 2023 18:18 GMT+10

Ranking at each section and finish []

No data available at this section -:----

No data available NA



Page 2/5



| Horse/Jockey Name | Mishani Explorer |
|--------------------------------|------------------|
| Final Rank | 2 |
| Fastest Section Time (Section) | 0:10.84 (800m) |
| Top Speed [km/h] (Section) | 68.0 (800m) |
| Race State | Finished |



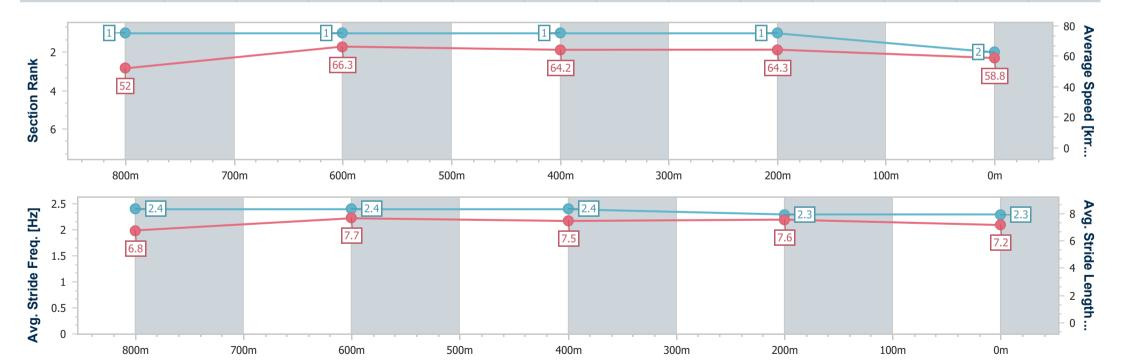
Race 3: EUREKA STUD PHELAN READY - 1000m



09 December 2023 - 13:14

Track Rating: Good 4, Weather: Fine, Rail Position: True

| Section | Overall | 800m | 600m | 400m | 200m | | | |
|------------------------|--------------------------|--------------------------|--------------------------|--------------------------|--------------------------|--|--|--|
| Section Times | 0:59.31 [2] (0:13.91) | 0:45.40 [1] (0:10.84) | 0:34.56 [1] (0:11.11) | 0:23.45 [1] (0:11.20) | 0:12.25 [1] (0:12.25) | | | |
| Average Speed [km/h] | 52.0 | 66.3 | 64.2 | 64.3 | 58.8 | | | |
| Top Speed [km/h] | 67.6 | 68.0 | 65.7 | 65.4 | 62.6 | | | |
| Avg. Dist. to Rail [m] | 5.3 | 0.7 | 1.7 | 0.6 | 0.5 | | | |
| Avg. Stride Freq. [Hz] | 2.4 | 2.4 | 2.4 | 2.3 | 2.3 | | | |
| Avg. Stride Length [m] | 6.8 | 7.7 | 7.5 | 7.6 | 7.2 | | | |



Report Created: Sat 9 December 2023 18:18 GMT+10

[] Ranking at each section and finish

-:--- No data available at this section

NA No data available





| Horse/Jockey Name | Butwedid |
|--------------------------------|----------------|
| Final Rank | 3 |
| Fastest Section Time (Section) | 0:10.70 (800m) |
| Top Speed [km/h] (Section) | 70.1 (Overall) |
| Race State | Finished |



Race 3: EUREKA STUD PHELAN READY - 1000m

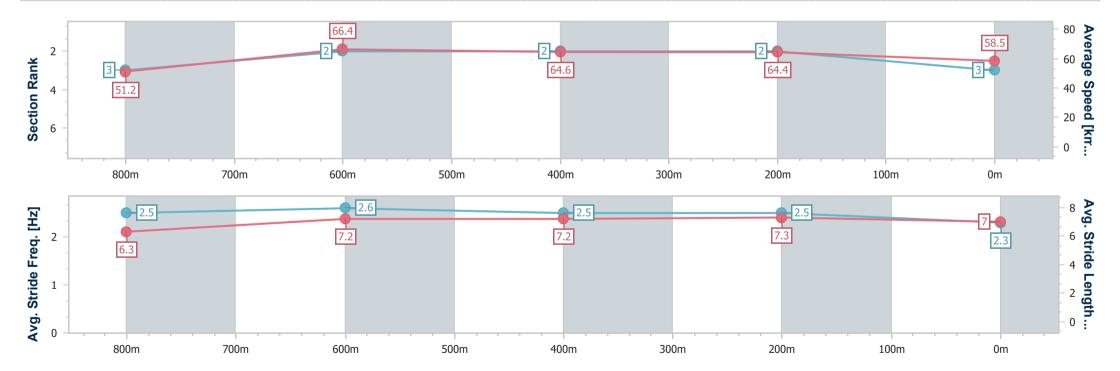


09 December 2023 - 13:14

Track Rating: Good 4, Weather: Fine, Rail Position: True



| Section | Overall | 800m | 600m | 400m | 200m |
|------------------------|--------------------------|--------------------------|--------------------------|--------------------------|--------------------------|
| Section Times | 0:59.34 [3] (0:14.05) | 0:45.29 [3] (0:10.70) | 0:34.59 [2] (0:11.12) | 0:23.47 [2] (0:11.19) | 0:12.28 [2] (0:12.28) |
| Average Speed [km/h] | 51.2 | 66.4 | 64.6 | 64.4 | 58.5 |
| Top Speed [km/h] | 70.1 | 69.6 | 65.5 | 65.4 | 62.1 |
| Avg. Dist. to Rail [m] | 2.9 | 2.1 | 1.0 | 1.3 | 0.7 |
| Avg. Stride Freq. [Hz] | 2.5 | 2.6 | 2.5 | 2.5 | 2.3 |
| | | 7.2 | 7.2 | 7.3 | 7.0 |



Report Created: Sat 9 December 2023 18:18 GMT+10

Ranking at each section and finish []

No data available at this section -:----

No data available NA





| Horse/Jockey Name | Mishani Hercules |
|--------------------------------|------------------|
| Final Rank | 4 |
| Fastest Section Time (Section) | 0:10.86 (800m) |
| Top Speed [km/h] (Section) | 67.9 (800m) |
| Race State | Finished |



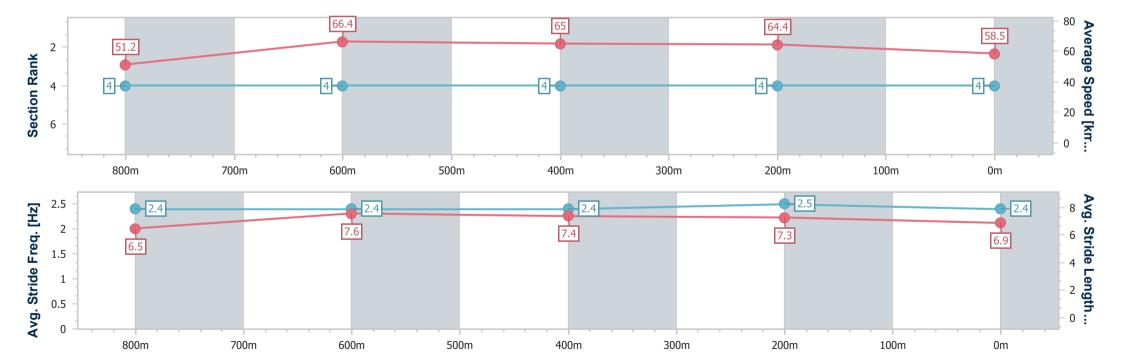
Race 3: EUREKA STUD PHELAN READY - 1000m



09 December 2023 - 13:14

Track Rating: Good 4, Weather: Fine, Rail Position: True

| Section | Overall | 800m | 600m | 400m | 200m |
|------------------------|--------------------------|--------------------------|--------------------------|--------------------------|--------------------------|
| Section Times | 0:59.59 [4] (0:14.13) | 0:45.46 [4] (0:10.86) | 0:34.60 [4] (0:11.09) | 0:23.51 [4] (0:11.19) | 0:12.32 [4] (0:12.32) |
| Average Speed [km/h] | 51.2 | 66.4 | 65.0 | 64.4 | 58.5 |
| Top Speed [km/h] | 67.6 | 67.9 | 66.0 | 66.0 | 62.8 |
| Avg. Dist. to Rail [m] | 3.1 | 0.2 | 1.0 | 2.9 | 3.6 |
| Avg. Stride Freq. [Hz] | 2.4 | 2.4 | 2.4 | 2.5 | 2.4 |
| Avg. Stride Length [m] | 6.5 | 7.6 | 7.4 | 7.3 | 6.9 |



Report Created: Sat 9 December 2023 18:18 GMT+10

[] Ranking at each section and finish

-:--- No data available at this section

NA No data available



Page 5/5