

Eagle Farm QLD Professional

Race 7: LADBROKES SAME RACE MULTI Class 2 Handicap - 1200m

13 December 2023 - 17:05



Track Rating: Good 4, Weather: Fine, Rail Position: +7m Entire

Sectio Field		5				Overall 1:09.78 (0:13.34)	1000m 0:56.44 (0:10.67)	800m 0:45.77 (0:11.07)	600m 0:34.70 (0:11.35)	400m 0:23.35 (0:11.18)	200m 0:12.17 (0:12.17)		Last 600m 0:34.70	
Rank	TAE	B Horse/Jockey	Barrier	Top Speed [km/h]	Fastest Section							Margin		Distance Travelled [m]
1	2	FLYING MIKKI	9	69.2	0:10.78	1:09.78 [1]	0:56.32 [4]	0:45.54 [4]	0:34.34 [4]	0:23.11 [4]	0:12.00 [3]	1:09.78	0:34.34	
		Kyle Wilson-Taylor		1000m	1000m	(0:13.46)	(0:10.78)	(0:11.20)	(0:11.23)	(0:11.11)	(0:12.00)			
2	3	LATAKIA	13	70.0	0:10.72	1:09.94 [2]	0:56.58 [2]	0:45.86 [2]	0:34.69 [2]	0:23.48 [2]	0:12.20 [2]	0.94L	0:34.69	-1
		James Orman		1000m	1000m	(0:13.36)	(0:10.72)	(0:11.17)	(0:11.21)	(0:11.28)	(0:12.20)			
3	4	SPACESHIP	11	69.3	0:10.67	1:10.01 [3]	0:56.67 [1]	0:46.00 [1]	0:34.93 [1]	0:23.58 [1]	0:12.40 [1]	1.37L	0:34.93	+1
		Michael Rodd		1000m	1000m	(0:13.34)	(0:10.67)	(0:11.07)	(0:11.35)	(0:11.18)	(0:12.40)			
4	5	TARPS	7	68.4	0:10.80	1:10.02 [4]	0:56.29 [5]	0:45.49 [5]	0:34.24 [6]	0:23.13 [6]	0:12.07 [4]	1.43L	0:34.24	+1
		Bailey Wheeler		1000m	1000m	(0:13.73)	(0:10.80)	(0:11.25)	(0:11.11)	(0:11.06)	(0:12.07)			
5	11	ROMANOVA	4	68.3	0:10.76	1:10.70 [5]	0:57.26 [3]	0:46.50 [3]	0:35.40 [3]	0:24.15 [3]	0:12.69 [5]	5.45L	0:35.40	-4
		Jim Byrne		1000m	1000m	(0:13.44)	(0:10.76)	(0:11.10)	(0:11.25)	(0:11.46)	(0:12.69)			
6	9	KERNEL BOOM	3	67.6	0:10.89	1:10.94 [6]	0:57.09 [6]	0:46.20 [6]	0:35.13 [7]	0:24.13 [5]	0:12.78 [6]	6.85L	0:35.13	-11
		Martin Harley		1000m	1000m	(0:13.85)	(0:10.89)	(0:11.07)	(0:11.00)	(0:11.35)	(0:12.78)			
7	6	WESTERN SPRINGS	1	68.1	0:10.75	1:11.92 [7]	0:57.81 [8]	0:47.06 [8]	0:36.04 [8]	0:24.71 [8]	0:13.04 [8]	12.59L	0:36.04	-6
		Angela Jones		1000m	1000m	(0:14.11)	(0:10.75)	(0:11.02)	(0:11.33)	(0:11.67)	(0:13.04)			
8	1	HEAD LEGISLATOR	6	68.0	0:10.83	1:12.26 [8]	0:58.34 [7]	0:47.51 [7]	0:36.48 [5]	0:25.07 [7]	0:13.42 [7]	14.59L	0:36.48	-2
		Brodie Loy		1000m	1000m	(0:13.92)	(0:10.83)	(0:11.03)	(0:11.41)	(0:11.65)	(0:13.42)			

Scratched: Bauhinia Rock (#7), Consenza (#8), Midori Fuji (#13), Gerrymander (#12), Six Sides (#10)

Report Created: Wed 13 December 2023 18:00 GM (Note: Timing is based on position data)

- [] Ranking at each section and finish
- -:--- No data available at this section

NA No data available

SCN Saddle cloth number DNF Did not finish

NT Did not fins

DNT Did not track



Page 1/9

Horse/Jockey Name	Flying Mikki
Final Rank	1
Fastest Section Time (Section)	0:10.78 (1000m)
Гор Speed [km/h] (Section)	69.2 (1000m)
Race State	Finished



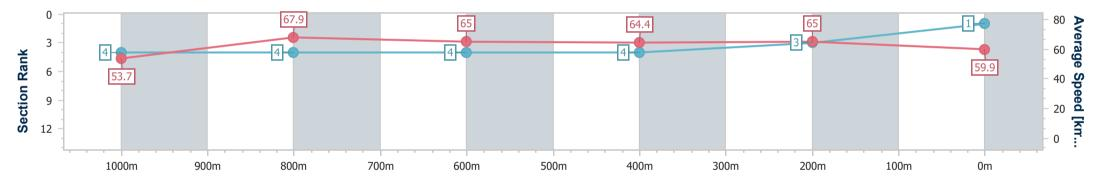
Eagle Farm QLD Professional Race 7: LADBROKES SAME RACE MULTI Class 2 Handicap

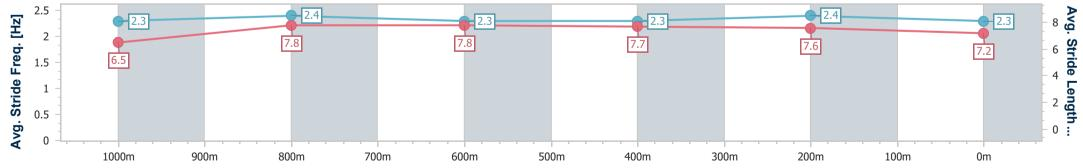




Track Rating: Good 4, Weather: Fine, Rail Position: +7m Entire

Section	Overall	1000m	800m	600m	400m	200m
Section Times	1:09.78 [1] (0:13.46)	0:56.32 [4] (0:10.78)	0:45.54 [4] (0:11.20)	0:34.34 [4] (0:11.23)	0:23.11 [4] (0:11.11)	0:12.00 [3] (0:12.00)
Average Speed [km/h]	53.7	67.9	65.0	64.4	65.0	59.9
Top Speed [km/h]	67.1	69.2	66.9	65.2	66.0	63.5
Avg. Dist. to Rail [m]	4.7	2.9	2.5	1.5	3.1	4.4
Avg. Stride Freq. [Hz]	2.3	2.4	2.3	2.3	2.4	2.3
Avg. Stride Length [m]	6.5	7.8	7.8	7.7	7.6	7.2





Report Created: Wed 13 December 2023 18:00 GMT+10

[] Ranking at each section and finish

-:--- No data available at this section

NA No data available



Page 2/9

Horse/Jockey Name	Latakia
Final Rank	2
Fastest Section Time (Section)	0:10.72 (1000m)
Top Speed [km/h] (Section)	70.0 (1000m)
Race State	Finished



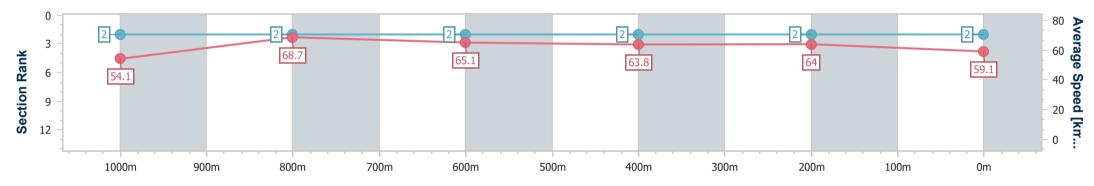
Eagle Farm QLD Professional Race 7: LADBROKES SAME RACE MULTI Class 2 Handicap -1200m

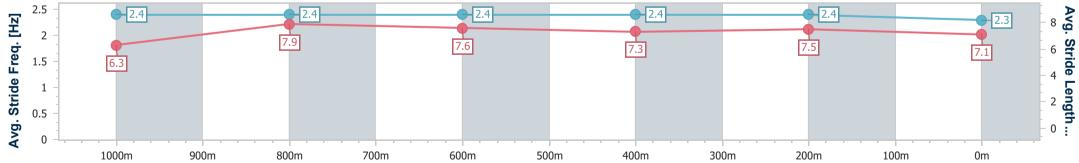




Track Rating: Good 4, Weather: Fine, Rail Position: +7m Entire

Section	Overall	1000m	800m	600m	400m	200m			
Section Times	1:09.94 [2] (0:13.36)	0:56.58 [2] (0:10.72)	0:45.86 [2] (0:11.17)	0:34.69 [2] (0:11.21)	0:23.48 [2] (0:11.28)	0:12.20 [2] (0:12.20)			
Average Speed [km/h]	54.1	68.7	65.1	63.8	64.0	59.1			
Top Speed [km/h]	68.7	70.0	66.3	65.4	65.9	61.7			
Avg. Dist. to Rail [m]	7.2	3.8	2.0	1.0	1.2	2.0			
Avg. Stride Freq. [Hz]	2.4	2.4	2.4	2.4	2.4	2.3			
Avg. Stride Length [m]	6.3	7.9	7.6	7.3	7.5	7.1			





Report Created: Wed 13 December 2023 18:00 GMT+10

[] Ranking at each section and finish

-:--- No data available at this section

NA No data available



Page 3/9

Horse/Jockey Name	Spaceship
Final Rank	3
Fastest Section Time (Section)	0:10.67 (1000m)
Top Speed [km/h] (Section)	69.3 (1000m)
Race State	Finished



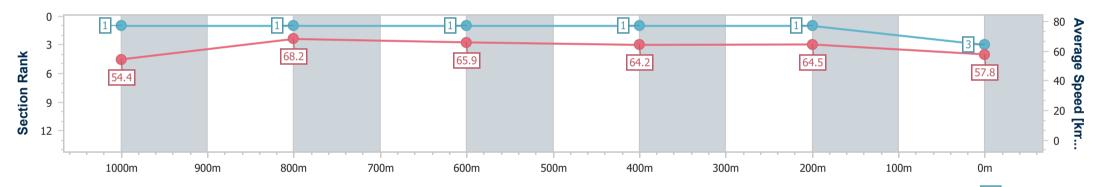
Eagle Farm QLD Professional Race 7: LADBROKES SAME RACE MULTI Class 2 Handicap

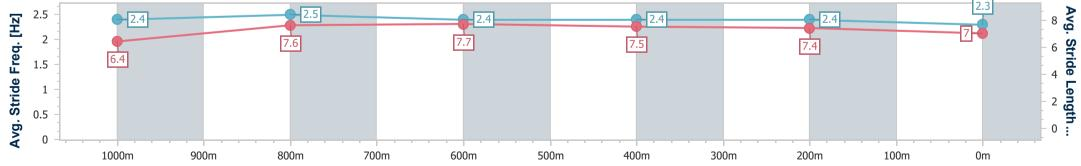




Track Rating: Good 4, Weather: Fine, Rail Position: +7m Entire

Section	Overall	1000m	800m	600m	400m	200m				
Section Times	1:10.01 [3] (0:13.34)	0:56.67 [1] (0:10.67)	0:46.00 [1] (0:11.07)	0:34.93 [1] (0:11.35)	0:23.58 [1] (0:11.18)	0:12.40 [1] (0:12.40)				
Average Speed [km/h]	54.4	68.2	65.9	64.2	64.5	57.8				
Top Speed [km/h]	68.5	69.3	66.6	65.1	65.9	62.0				
Avg. Dist. to Rail [m]	6.3	2.4	3.1	2.0	2.7	2.7				
Avg. Stride Freq. [Hz]	2.4	2.5	2.4	2.4	2.4	2.3				
Avg. Stride Length [m]	6.4	7.6	7.7	7.5	7.4	7.0				





Report Created: Wed 13 December 2023 18:00 GMT+10

[] Ranking at each section and finish

-:--- No data available at this section

NA No data available




Page 4/9

Horse/Jockey Name	Tarps
Final Rank	4
Fastest Section Time (Section)	0:10.80 (1000m)
Top Speed [km/h] (Section)	68.4 (1000m)
Race State	Finished



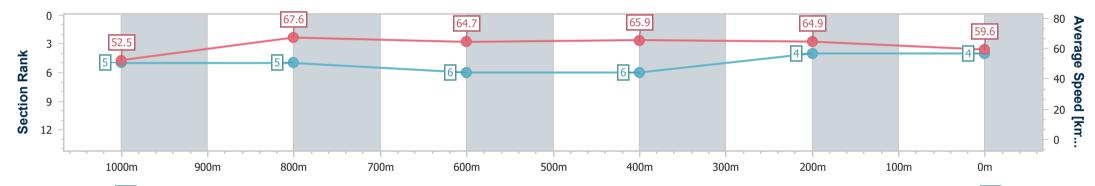
Eagle Farm QLD Professional Race 7: LADBROKES SAME RACE MULTI Class 2 Handicap -

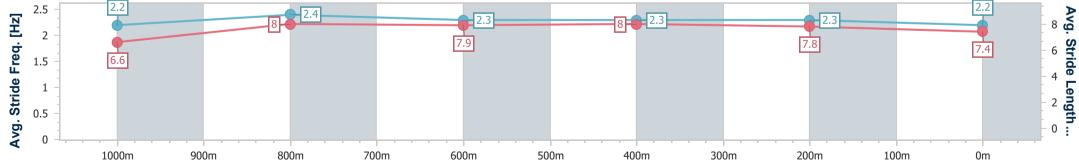




Track Rating: Good 4, Weather: Fine, Rail Position: +7m Entire

Section	Overall	1000m	800m	600m	400m	200m				
Section Times	1:10.02 [4] (0:13.73)	0:56.29 [5] (0:10.80)	0:45.49 [5] (0:11.25)	0:34.24 [6] (0:11.11)	0:23.13 [6] (0:11.06)	0:12.07 [4] (0:12.07)				
Average Speed [km/h]	52.5	67.6	64.7	65.9	64.9	59.6				
Top Speed [km/h]	68.3	68.4	67.4	68.2	68.4	63.1				
Avg. Dist. to Rail [m]	3.7	2.3	3.6	2.2	5.0	5.7				
Avg. Stride Freq. [Hz]	2.2	2.4	2.3	2.3	2.3	2.2				
Avg. Stride Length [m]	6.6	8.0	7.9	8.0	7.8	7.4				





Report Created: Wed 13 December 2023 18:00 GMT+10

[] Ranking at each section and finish

-:--- No data available at this section

NA No data available




Page 5/9

Horse/Jockey Name	Romanova
Final Rank	5
Fastest Section Time (Section)	0:10.76 (1000m)
Top Speed [km/h] (Section)	68.3 (1000m)
Race State	Finished



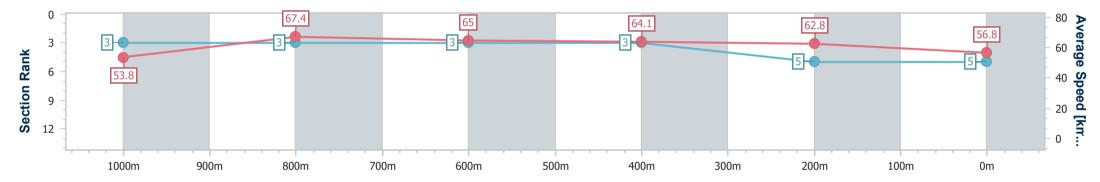
Eagle Farm QLD Professional Race 7: LADBROKES SAME RACE MULTI Class 2 Handicap -

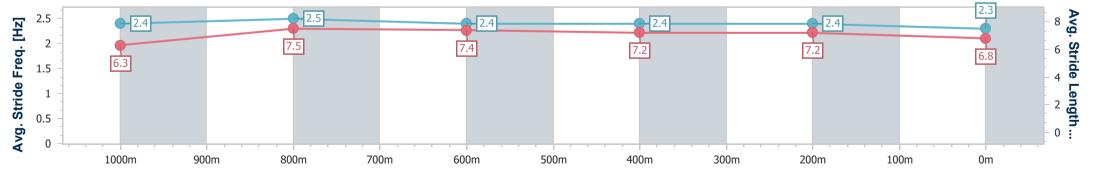




Track Rating: Good 4, Weather: Fine, Rail Position: +7m Entire

Section	Overall	1000m	800m	600m	400m	200m			
Section Times	1:10.70 [5] (0:13.44)	0:57.26 [3] (0:10.76)	0:46.50 [3] (0:11.10)	0:35.40 [3] (0:11.25)	0:24.15 [3] (0:11.46)	0:12.69 [5] (0:12.69)			
Average Speed [km/h]	53.8	67.4	65.0	64.1	62.8	56.8			
Top Speed [km/h]	67.9	68.3	66.3	64.4	64.2	60.6			
Avg. Dist. to Rail [m]	2.0	1.5	0.9	0.3	1.1	2.6			
Avg. Stride Freq. [Hz]	2.4	2.5	2.4	2.4	2.4	2.3			
Avg. Stride Length [m]	6.3	7.5	7.4	7.2	7.2	6.8			





Report Created: Wed 13 December 2023 18:00 GMT+10

[] Ranking at each section and finish

-:--- No data available at this section

NA No data available




Page 6/9

Horse/Jockey Name	Kernel Boom
Final Rank	6
Fastest Section Time (Section)	0:10.89 (1000m)
Гор Speed [km/h] (Section)	67.6 (1000m)
Race State	Finished



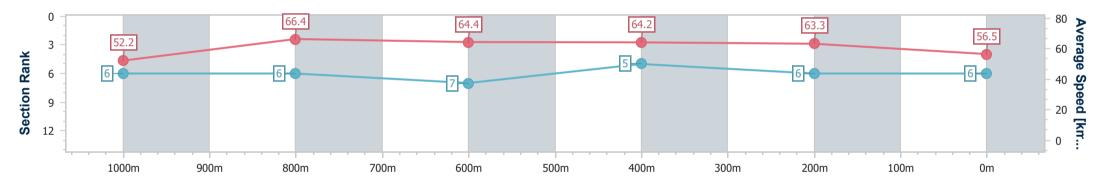
Eagle Farm QLD Professional Race 7: LADBROKES SAME RACE MULTI Class 2 Handicap -

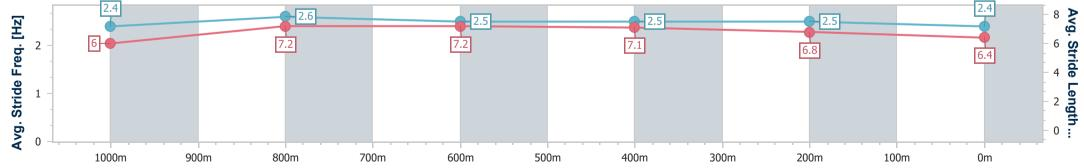




Track Rating: Good 4, Weather: Fine, Rail Position: +7m Entire

Section	Overall	1000m	800m	600m	400m	200m				
Section Times	1:10.94 [6] (0:13.85)	0:57.09 [6] (0:10.89)	0:46.20 [6] (0:11.07)	0:35.13 [7] (0:11.00)	0:24.13 [5] (0:11.35)	0:12.78 [6] (0:12.78)				
Average Speed [km/h]	52.2	66.4	64.4	64.2	63.3	56.5				
Top Speed [km/h]	66.6	67.6	66.4	65.1	64.8	61.0				
Avg. Dist. to Rail [m]	1.5	0.9	1.9	3.5	1.4	3.7				
Avg. Stride Freq. [Hz]	2.4	2.6	2.5	2.5	2.5	2.4				
Avg. Stride Length [m]	6.0	7.2	7.2	7.1	6.8	6.4				





Report Created: Wed 13 December 2023 18:00 GMT+10

[] Ranking at each section and finish

-:--- No data available at this section

NA No data available



Page 7/9

Horse/Jockey Name	Western Springs
Final Rank	7
Fastest Section Time (Section)	0:10.75 (1000m)
Top Speed [km/h] (Section)	68.1 (1000m)
Race State	Finished

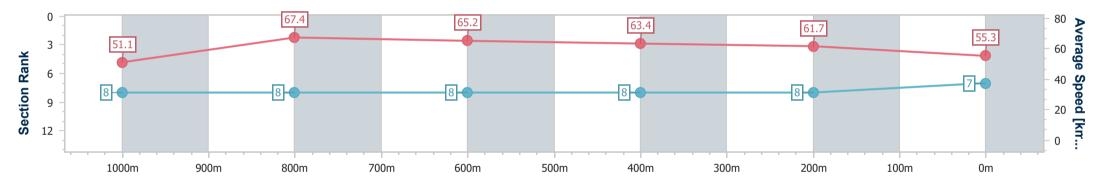


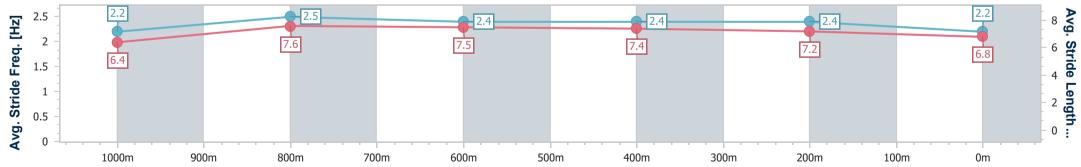
Eagle Farm QLD Professional Race 7: LADBROKES SAME RACE MULTI Class 2 Handicap -1200m



13 December 2023 - 17:05 Track Rating: Good 4, Weather: Fine, Rail Position: +7m Entire

Section	Overall	1000m	800m	600m	400m	200m				
Section Times	1:11.92 [7] (0:14.11)	0:57.81 [8] (0:10.75)	0:47.06 [8] (0:11.02)	0:36.04 [8] (0:11.33)	0:24.71 [8] (0:11.67)	0:13.04 [8] (0:13.04)				
Average Speed [km/h]	51.1	67.4	65.2	63.4	61.7	55.3				
Top Speed [km/h]	65.3	68.1	67.1	64.0	63.7	59.4				
Avg. Dist. to Rail [m]	0.7	0.7	0.3	0.4	0.8	1.1				
Avg. Stride Freq. [Hz]	2.2	2.5	2.4	2.4	2.4	2.2				
Avg. Stride Length [m]	6.4	7.6	7.5	7.4	7.2	6.8				





Report Created: Wed 13 December 2023 18:00 GMT+10

[] Ranking at each section and finish

No data available at this section $\{a_i^*\}_{i=1,\dots,n-1}$

No data available NA




Page 8/9

Horse/Jockey Name	Head Legislator
Final Rank	8
Fastest Section Time (Section)	0:10.83 (1000m)
Top Speed [km/h] (Section)	68.0 (1000m)
Race State	Finished



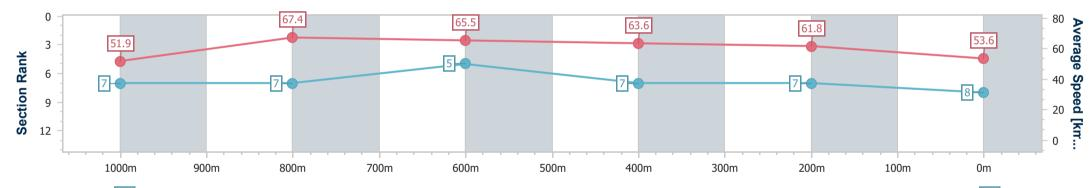
Eagle Farm QLD Professional Race 7: LADBROKES SAME RACE MULTI Class 2 Handicap

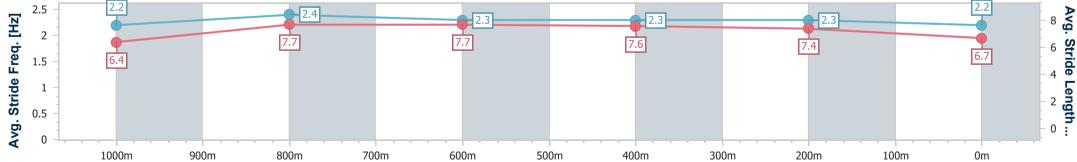




Track Rating: Good 4, Weather: Fine, Rail Position: +7m Entire

Section	Overall	1000m	800m	600m	400m	200m				
Section Times	1:12.26 [8] (0:13.92)	0:58.34 [7] (0:10.83)	0:47.51 [7] (0:11.03)	0:36.48 [5] (0:11.41)	0:25.07 [7] (0:11.65)	0:13.42 [7] (0:13.42)				
Average Speed [km/h]	51.9	67.4	65.5	63.6	61.8	53.6				
Top Speed [km/h]	66.3	68.0	67.6	64.1	64.1	58.6				
Avg. Dist. to Rail [m]	2.8	2.8	1.7	1.3	2.8	2.5				
Avg. Stride Freq. [Hz]	2.2	2.4	2.3	2.3	2.3	2.2				
Avg. Stride Length [m]	6.4	7.7	7.7	7.6	7.4	6.7				





Report Created: Wed 13 December 2023 18:00 GMT+10

[] Ranking at each section and finish

-:--- No data available at this section

NA No data available



Page 9/9