

## **Sunshine Coast QLD Professional**

## Race 2: HIGGINS COATINGS Class 4 Handicap - 1400m



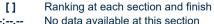
26 December 2023 - 13:55

Track Rating: Soft 7, Weather: Overcast, Rail Position: +3m

| Section Field |     | 5               |         |                     |                    | Overall<br>1:24.20<br>(0:13.98) | 1200m<br>1:10.22<br>(0:11.11) | 1000m<br>0:59.11<br>(0:11.27) | 800m<br>0:47.84<br>(0:11.92) | 600m<br>0:35.92<br>(0:12.24) | 400m<br>0:23.68<br>(0:11.32) | Last 600m<br>0:35.92 |                           |
|---------------|-----|-----------------|---------|---------------------|--------------------|---------------------------------|-------------------------------|-------------------------------|------------------------------|------------------------------|------------------------------|----------------------|---------------------------|
| Rank          | TAB | Horse/Jockey    | Barrier | Top Speed<br>[km/h] | Fastest<br>Section |                                 |                               |                               |                              |                              |                              |                      | Distance<br>Travelled [m] |
| 1             | 1   | HOLLYWOOD NORTH | 2       | 66.1                | 0:11.21            | 1:24.20 [1]                     | 1:10.13 [3]                   | 0:58.91 [2]                   | 0:47.37 [2]                  | 0:35.33 [2]                  | 0:23.57 [2]                  | 0:35.33              |                           |
|               |     | Jasper Franklin |         | 400m                | 400m               | (0:14.07)                       | (0:11.22)                     | (0:11.54)                     | (0:12.04)                    | (0:11.76)                    | (0:11.21)                    |                      |                           |
| 2             | 7   | CRAZY BRAVE     | 1       | 65.2                | 0:11.36            | 1:24.83 [2]                     | 1:10.85 [1]                   | 0:59.41 [4]                   | 0:47.72 [3]                  | 0:35.78 [3]                  | 0:24.02 [3]                  | 0:35.78              | +2                        |
|               |     | Damien Thornton |         | 400m                | 400m               | (0:13.98)                       | (0:11.44)                     | (0:11.69)                     | (0:11.94)                    | (0:11.76)                    | (0:11.36)                    |                      |                           |
| 3             | 3   | HE KNOWS        | 7       | 65.5                | 0:11.39            | 1:24.85 [3]                     | 1:10.57 [6]                   | 0:59.16 [5]                   | 0:47.42 [5]                  | 0:35.51 [5]                  | 0:23.63 [5]                  | 0:35.51              | +3                        |
|               |     | Angela Jones    |         | 600m                | 400m               | (0:14.28)                       | (0:11.41)                     | (0:11.74)                     | (0:11.91)                    | (0:11.88)                    | (0:11.39)                    |                      |                           |
| 4             | 10  | BRAVE ENOUGH    | 9       | 68.4                | 0:10.83            | 1:25.10 [4]                     | 1:10.84 [5]                   | 1:00.01 [1]                   | 0:48.74 [1]                  | 0:36.82 [1]                  | 0:24.58 [1]                  | 0:36.82              | +0                        |
|               |     | Tiffani Brooker |         | 1200m               | 1200m              | (0:14.26)                       | (0:10.83)                     | (0:11.27)                     | (0:11.92)                    | (0:12.24)                    | (0:11.77)                    |                      |                           |
| 5             | 2   | MASTER MARKO    | 3       | 65.3                | 0:11.42            | 1:25.45 [5]                     | 1:11.30 [4]                   | 0:59.71 [6]                   | 0:47.94 [6]                  | 0:36.08 [6]                  | 0:24.15 [6]                  | 0:36.08              | +4                        |
|               |     | Jaden Lloyd     |         | 400m                | 400m               | (0:14.15)                       | (0:11.59)                     | (0:11.77)                     | (0:11.86)                    | (0:11.93)                    | (0:11.42)                    |                      |                           |
| 6             | 8   | HOOKS           | 6       | 65.4                | 0:11.38            | 1:26.03 [6]                     | 1:11.46 [7]                   | 1:00.08 [7]                   | 0:48.27 [7]                  | 0:36.40 [7]                  | 0:24.54 [7]                  | 0:36.40              | +8                        |
|               |     | Todd Banks      |         | 600m                | 1200m              | (0:14.57)                       | (0:11.38)                     | (0:11.81)                     | (0:11.87)                    | (0:11.86)                    | (0:11.51)                    |                      |                           |
| 7             | 5   | FLYING ROTHE    | 10      | 64.8                | 0:11.40            | 1:26.12 [7]                     | 1:12.11 [2]                   | 1:00.71 [3]                   | 0:48.98 [4]                  | 0:37.02 [4]                  | 0:24.93 [4]                  | 0:37.02              | +7                        |
|               |     | Robbie Dolan    |         | 1200m               | 1200m              | (0:14.01)                       | (0:11.40)                     | (0:11.73)                     | (0:11.96)                    | (0:12.09)                    | (0:11.85)                    |                      |                           |

Scratched: Summer In Siam (#4), Majestics Request (#6), Charlie's Case (#9)





NA





## **Sunshine Coast QLD Professional**

## Race 2: HIGGINS COATINGS Class 4 Handicap - 1400m



26 December 2023 - 13:55

Track Rating: Soft 7, Weather: Overcast, Rail Position: +3m

| Section<br>Field |     | <b>;</b>        |         |                     |                    | 200m<br>0:12.36<br>(0:12.36) |         |  | Last 600r<br>0:35.92 | n                         |
|------------------|-----|-----------------|---------|---------------------|--------------------|------------------------------|---------|--|----------------------|---------------------------|
| Rank             | TAB | Horse/Jockey    | Barrier | Top Speed<br>[km/h] | Fastest<br>Section |                              | Margin  |  |                      | Distance<br>Travelled [m] |
| 1                | 1   | HOLLYWOOD NORTH | 2       | 66.1                | 0:11.21            | 0:12.36 [1]                  | 1:24.20 |  | 0:35.33              |                           |
|                  |     | Jasper Franklin |         | 400m                | 400m               | (0:12.36)                    |         |  |                      |                           |
| 2                | 7   | CRAZY BRAVE     | 1       | 65.2                | 0:11.36            | 0:12.66 [2]                  | 3.5L    |  | 0:35.78              | +2                        |
|                  |     | Damien Thornton |         | 400m                | 400m               | (0:12.66)                    |         |  |                      |                           |
| 3                | 3   | HE KNOWS        | 7       | 65.5                | 0:11.39            | 0:12.24 [4]                  | 3.6L    |  | 0:35.51              | +3                        |
|                  |     | Angela Jones    |         | 600m                | 400m               | (0:12.24)                    |         |  |                      |                           |
| 4                | 10  | BRAVE ENOUGH    | 9       | 68.4                | 0:10.83            | 0:12.81 [3]                  | 4.9L    |  | 0:36.82              | +0                        |
|                  |     | Tiffani Brooker |         | 1200m               | 1200m              | (0:12.81)                    |         |  |                      |                           |
| 5                | 2   | MASTER MARKO    | 3       | 65.3                | 0:11.42            | 0:12.73 [5]                  | 6.9L    |  | 0:36.08              | +4                        |
|                  |     | Jaden Lloyd     |         | 400m                | 400m               | (0:12.73)                    |         |  |                      |                           |
| 6                | 8   | HOOKS           | 6       | 65.4                | 0:11.38            | 0:13.03 [6]                  | 10.2L   |  | 0:36.40              | +8                        |
|                  |     | Todd Banks      |         | 600m                | 1200m              | (0:13.03)                    |         |  |                      |                           |
| 7                | 5   | FLYING ROTHE    | 10      | 64.8                | 0:11.40            | 0:13.08 [7]                  | 10.6L   |  | 0:37.02              | +7                        |
|                  |     | Robbie Dolan    |         | 1200m               | 1200m              | (0:13.08)                    |         |  |                      |                           |

Scratched: Summer In Siam (#4), Majestics Request (#6), Charlie's Case (#9)







# Horse/Jockey Name Final Rank Fastest Section Time (Section) Top Speed [km/h] (Section) Race State Hollywood North 1 66.1 (400m) Finished



### **Sunshine Coast QLD Professional**

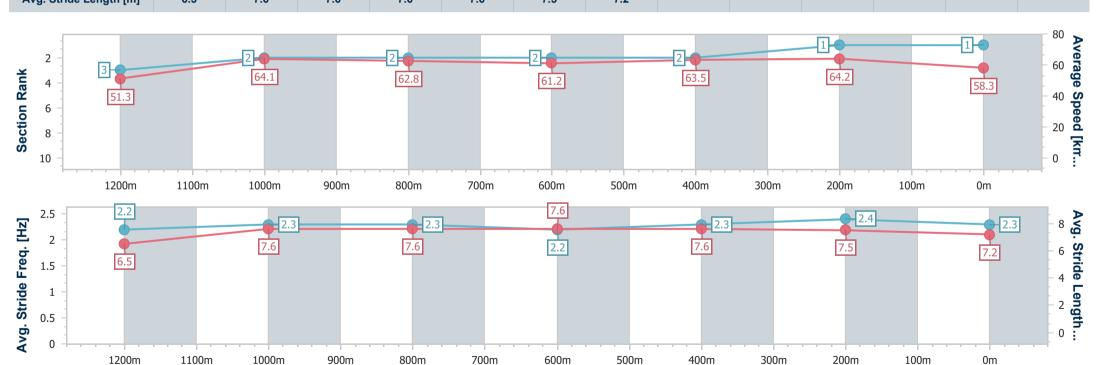
Race 2: HIGGINS COATINGS Class 4 Handicap - 1400m



26 December 2023 - 13:55

Track Rating: Soft 7, Weather: Overcast, Rail Position: +3m

| Section                | Overall                  | 1200m                    | 1000m                    | 800m                     | 600m                     | 400m                     | 200m                     |
|------------------------|--------------------------|--------------------------|--------------------------|--------------------------|--------------------------|--------------------------|--------------------------|
| Section Times          | 1:24.20 [1]<br>(0:14.07) | 1:10.13 [3]<br>(0:11.22) | 0:58.91 [2]<br>(0:11.54) | 0:47.37 [2]<br>(0:12.04) | 0:35.33 [2]<br>(0:11.76) | 0:23.57 [2]<br>(0:11.21) | 0:12.36 [1]<br>(0:12.36) |
| Average Speed [km/h]   | 51.3                     | 64.1                     | 62.8                     | 61.2                     | 63.5                     | 64.2                     | 58.3                     |
| Top Speed [km/h]       | 63.7                     | 65.9                     | 64.7                     | 62.0                     | 64.2                     | 66.1                     | 62.0                     |
| Avg. Dist. to Rail [m] | 6.9                      | 4.7                      | 2.5                      | 3.7                      | 6.2                      | 11.0                     | 13.1                     |
| Avg. Stride Freq. [Hz] | 2.2                      | 2.3                      | 2.3                      | 2.2                      | 2.3                      | 2.4                      | 2.3                      |
| Avg. Stride Length [m] | 6.5                      | 7.6                      | 7.6                      | 7.6                      | 7.6                      | 7.5                      | 7.2                      |



Report Created: Tue 26 December 2023 14:21 GMT+10

[] Ranking at each section and finish

-:--- No data available at this section

NA No data available



Page 3/9



# Horse/Jockey Name Crazy Brave Final Rank 2 Fastest Section Time (Section) 0:11.36 (400m) Top Speed [km/h] (Section) 65.2 (400m) Race State Finished



### **Sunshine Coast QLD Professional**

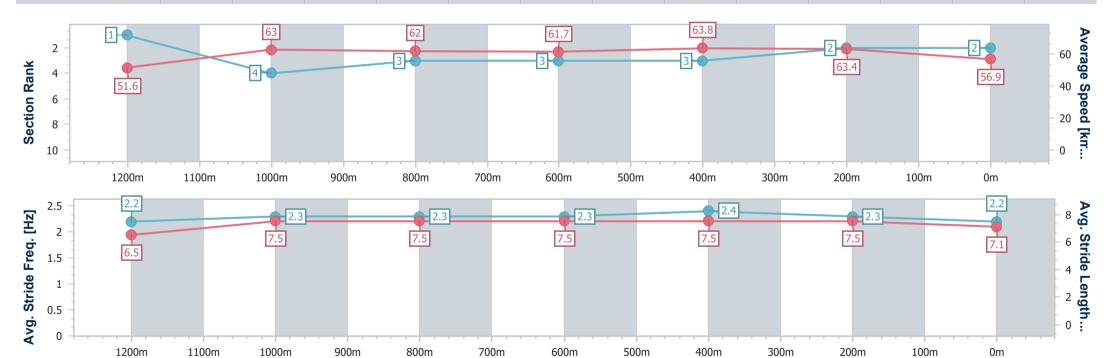
Race 2: HIGGINS COATINGS Class 4 Handicap - 1400m



26 December 2023 - 13:55

Track Rating: Soft 7, Weather: Overcast, Rail Position: +3m

| Section                | Overall                  | 1200m                    | 1000m                    | 800m                     | 600m                     | 400m                     | 200m                     |
|------------------------|--------------------------|--------------------------|--------------------------|--------------------------|--------------------------|--------------------------|--------------------------|
| Section Times          | 1:24.83 [2]<br>(0:13.98) | 1:10.85 [1]<br>(0:11.44) | 0:59.41 [4]<br>(0:11.69) | 0:47.72 [3]<br>(0:11.94) | 0:35.78 [3]<br>(0:11.76) | 0:24.02 [3]<br>(0:11.36) | 0:12.66 [2]<br>(0:12.66) |
| Average Speed [km/h]   | 51.6                     | 63.0                     | 62.0                     | 61.7                     | 63.8                     | 63.4                     | 56.9                     |
| Top Speed [km/h]       | 63.1                     | 63.9                     | 63.1                     | 62.6                     | 65.1                     | 65.2                     | 61.4                     |
| Avg. Dist. to Rail [m] | 5.8                      | 4.4                      | 3.4                      | 4.2                      | 6.7                      | 11.1                     | 11.0                     |
| Avg. Stride Freq. [Hz] | 2.2                      | 2.3                      | 2.3                      | 2.3                      | 2.4                      | 2.3                      | 2.2                      |
| Avg. Stride Length [m] | 6.5                      | 7.5                      | 7.5                      | 7.5                      | 7.5                      | 7.5                      | 7.1                      |



Report Created: Tue 26 December 2023 14:21 GMT+10

[] Ranking at each section and finish

-:--- No data available at this section





## Horse/Jockey Name He Knows Final Rank 3 Fastest Section Time (Section) 0:11.39 (400m) Top Speed [km/h] (Section) 65.5 (600m)

Finished



### Sunshine Coast QLD Professional

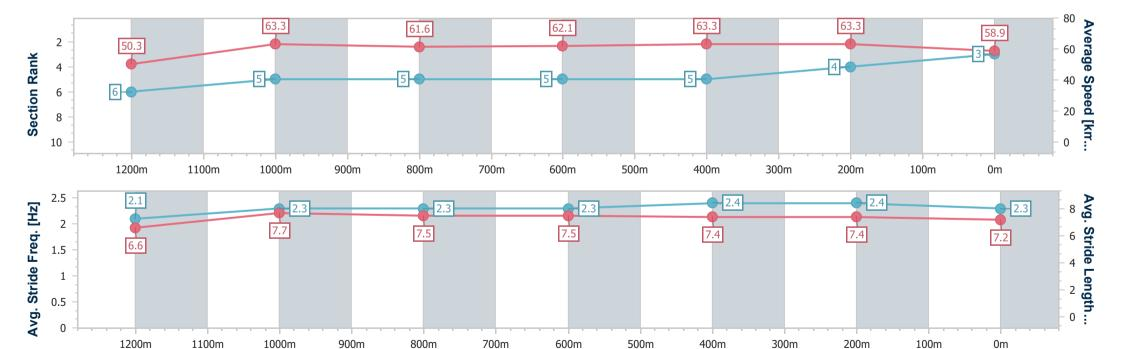
Race 2: HIGGINS COATINGS Class 4 Handicap - 1400m



26 December 2023 - 13:55

Track Rating: Soft 7, Weather: Overcast, Rail Position: +3m

| Section                | Overall                  | 1200m                    | 1000m                    | 800m                     | 600m                     | 400m                     | 200m                     |
|------------------------|--------------------------|--------------------------|--------------------------|--------------------------|--------------------------|--------------------------|--------------------------|
| Section Times          | 1:24.85 [3]<br>(0:14.28) | 1:10.57 [6]<br>(0:11.41) | 0:59.16 [5]<br>(0:11.74) | 0:47.42 [5]<br>(0:11.91) | 0:35.51 [5]<br>(0:11.88) | 0:23.63 [5]<br>(0:11.39) | 0:12.24 [4]<br>(0:12.24) |
| Average Speed [km/h]   | 50.3                     | 63.3                     | 61.6                     | 62.1                     | 63.3                     | 63.3                     | 58.9                     |
| Top Speed [km/h]       | 62.5                     | 63.9                     | 63.6                     | 63.0                     | 65.5                     | 64.7                     | 62.0                     |
| Avg. Dist. to Rail [m] | 6.9                      | 2.9                      | 2.0                      | 4.3                      | 7.8                      | 11.7                     | 11.6                     |
| Avg. Stride Freq. [Hz] | 2.1                      | 2.3                      | 2.3                      | 2.3                      | 2.4                      | 2.4                      | 2.3                      |
| Avg. Stride Length [m] | 6.6                      | 7.7                      | 7.5                      | 7.5                      | 7.4                      | 7.4                      | 7.2                      |



Report Created: Tue 26 December 2023 14:21 GMT+10

[] Ranking at each section and finish

-:--- No data available at this section





# Horse/Jockey Name Final Rank Fastest Section Time (Section) Top Speed [km/h] (Section) Race State Brave Enough 4 0:10.83 (1200m) 68.4 (1200m) Finished



### **Sunshine Coast QLD Professional**

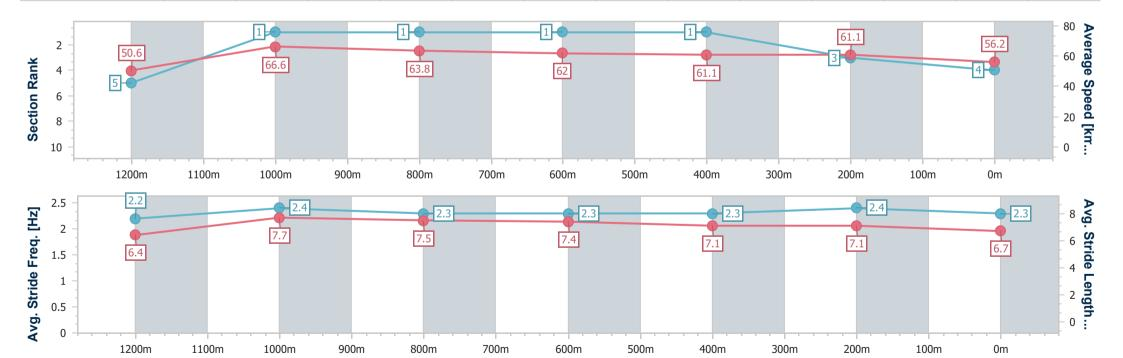
Race 2: HIGGINS COATINGS Class 4 Handicap - 1400m



26 December 2023 - 13:55

Track Rating: Soft 7, Weather: Overcast, Rail Position: +3m

| Section                | Overall                  | 1200m                    | 1000m                    | 800m                     | 600m                     | 400m                     | 200m                     |
|------------------------|--------------------------|--------------------------|--------------------------|--------------------------|--------------------------|--------------------------|--------------------------|
| Section Times          | 1:25.10 [4]<br>(0:14.26) | 1:10.84 [5]<br>(0:10.83) | 1:00.01 [1]<br>(0:11.27) | 0:48.74 [1]<br>(0:11.92) | 0:36.82 [1]<br>(0:12.24) | 0:24.58 [1]<br>(0:11.77) | 0:12.81 [3]<br>(0:12.81) |
| Average Speed [km/h]   | 50.6                     | 66.6                     | 63.8                     | 62.0                     | 61.1                     | 61.1                     | 56.2                     |
| Top Speed [km/h]       | 65.7                     | 68.4                     | 66.0                     | 63.4                     | 62.8                     | 62.0                     | 61.0                     |
| Avg. Dist. to Rail [m] | 7.3                      | 2.5                      | 1.3                      | 3.8                      | 6.1                      | 9.7                      | 12.5                     |
| Avg. Stride Freq. [Hz] | 2.2                      | 2.4                      | 2.3                      | 2.3                      | 2.3                      | 2.4                      | 2.3                      |
| Avg. Stride Length [m] | 6.4                      | 7.7                      | 7.5                      | 7.4                      | 7.1                      | 7.1                      | 6.7                      |



Report Created: Tue 26 December 2023 14:21 GMT+10

[] Ranking at each section and finish

-:--- No data available at this section

NA No data available



Page 6/9



| Horse/Jockey Name              | Master Marko   |
|--------------------------------|----------------|
| Final Rank                     | 5              |
| Fastest Section Time (Section) | 0:11.42 (400m) |
| Top Speed [km/h] (Section)     | 65.3 (400m)    |
| Race State                     | Finished       |



### Sunshine Coast QLD Professional

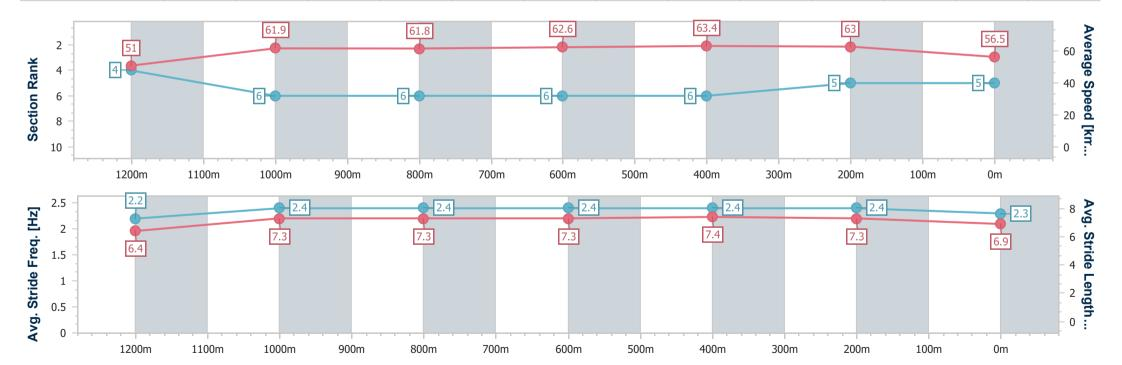
Race 2: HIGGINS COATINGS Class 4 Handicap - 1400m



26 December 2023 - 13:55

Track Rating: Soft 7, Weather: Overcast, Rail Position: +3m

| Section                | Overall                  | 1200m                    | 1000m                    | 800m                     | 600m                     | 400m                     | 200m                     |
|------------------------|--------------------------|--------------------------|--------------------------|--------------------------|--------------------------|--------------------------|--------------------------|
| Section Times          | 1:25.45 [5]<br>(0:14.15) | 1:11.30 [4]<br>(0:11.59) | 0:59.71 [6]<br>(0:11.77) | 0:47.94 [6]<br>(0:11.86) | 0:36.08 [6]<br>(0:11.93) | 0:24.15 [6]<br>(0:11.42) | 0:12.73 [5]<br>(0:12.73) |
| Average Speed [km/h]   | 51.0                     | 61.9                     | 61.8                     | 62.6                     | 63.4                     | 63.0                     | 56.5                     |
| Top Speed [km/h]       | 62.6                     | 64.4                     | 63.6                     | 64.5                     | 64.9                     | 65.3                     | 60.8                     |
| Avg. Dist. to Rail [m] | 7.1                      | 4.1                      | 3.1                      | 5.2                      | 8.2                      | 11.3                     | 13.2                     |
| Avg. Stride Freq. [Hz] | 2.2                      | 2.4                      | 2.4                      | 2.4                      | 2.4                      | 2.4                      | 2.3                      |
| Avg. Stride Length [m] | 6.4                      | 7.3                      | 7.3                      | 7.3                      | 7.4                      | 7.3                      | 6.9                      |



Report Created: Tue 26 December 2023 14:21 GMT+10

[] Ranking at each section and finish

No data available at this section -:----

No data available NA



Page 7/9



# Horse/Jockey Name Final Rank Fastest Section Time (Section) Top Speed [km/h] (Section) Race State Hooks 6 0:11.38 (1200m) Finished



### Sunshine Coast QLD Professional

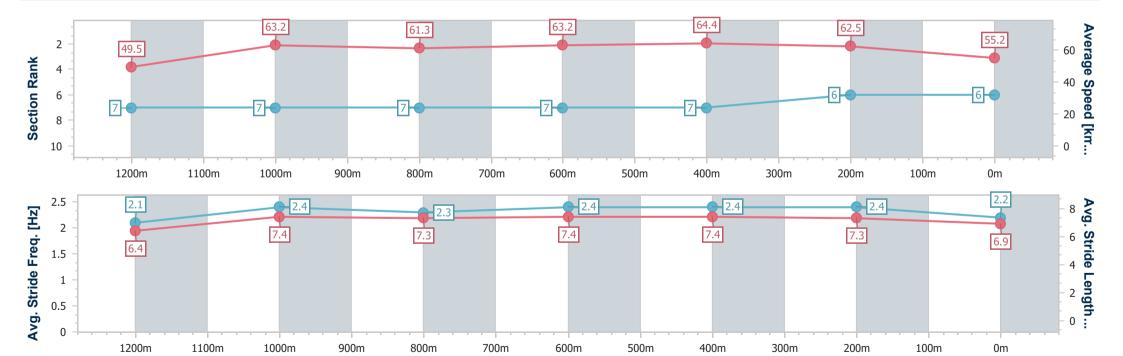
Race 2: HIGGINS COATINGS Class 4 Handicap - 1400m



26 December 2023 - 13:55

Track Rating: Soft 7, Weather: Overcast, Rail Position: +3m

| Section                | Overall                  | 1200m                    | 1000m                    | 800m                     | 600m                     | 400m                     | 200m                     |
|------------------------|--------------------------|--------------------------|--------------------------|--------------------------|--------------------------|--------------------------|--------------------------|
| Section Times          | 1:26.03 [6]<br>(0:14.57) | 1:11.46 [7]<br>(0:11.38) | 1:00.08 [7]<br>(0:11.81) | 0:48.27 [7]<br>(0:11.87) | 0:36.40 [7]<br>(0:11.86) | 0:24.54 [7]<br>(0:11.51) | 0:13.03 [6]<br>(0:13.03) |
| Average Speed [km/h]   | 49.5                     | 63.2                     | 61.3                     | 63.2                     | 64.4                     | 62.5                     | 55.2                     |
| Top Speed [km/h]       | 61.8                     | 64.8                     | 62.9                     | 65.2                     | 65.4                     | 64.9                     | 60.1                     |
| Avg. Dist. to Rail [m] | 6.2                      | 2.7                      | 2.0                      | 6.2                      | 10.2                     | 14.3                     | 12.7                     |
| Avg. Stride Freq. [Hz] | 2.1                      | 2.4                      | 2.3                      | 2.4                      | 2.4                      | 2.4                      | 2.2                      |
| Avg. Stride Length [m] | 6.4                      | 7.4                      | 7.3                      | 7.4                      | 7.4                      | 7.3                      | 6.9                      |



Report Created: Tue 26 December 2023 14:21 GMT+10

[] Ranking at each section and finish

-:--- No data available at this section





| Horse/Jockey Name              | Flying Rothe    |
|--------------------------------|-----------------|
| Final Rank                     | 7               |
| Fastest Section Time (Section) | 0:11.40 (1200m) |
| Top Speed [km/h] (Section)     | 64.8 (1200m)    |
| Race State                     | Finished        |



### Sunshine Coast QLD Professional

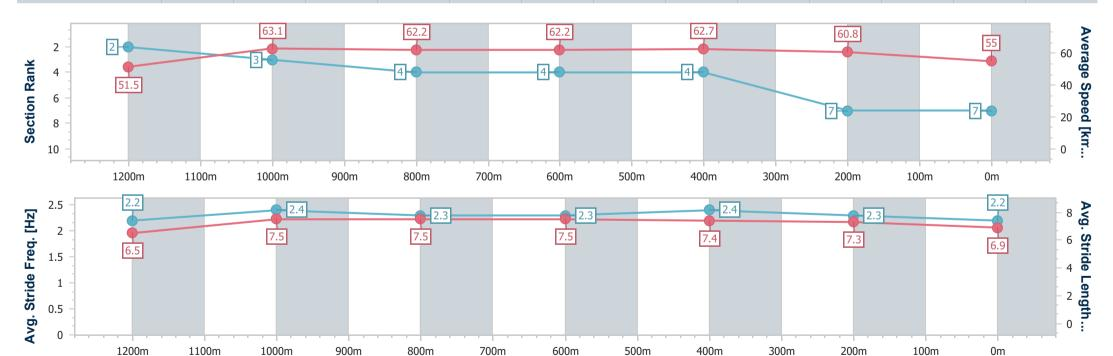
Race 2: HIGGINS COATINGS Class 4 Handicap - 1400m



26 December 2023 - 13:55

Track Rating: Soft 7, Weather: Overcast, Rail Position: +3m

| Section                | Overall                  | 1200m                    | 1000m                    | 800m                     | 600m                     | 400m                     | 200m                     |
|------------------------|--------------------------|--------------------------|--------------------------|--------------------------|--------------------------|--------------------------|--------------------------|
| Section Times          | 1:26.12 [7]<br>(0:14.01) | 1:12.11 [2]<br>(0:11.40) | 1:00.71 [3]<br>(0:11.73) | 0:48.98 [4]<br>(0:11.96) | 0:37.02 [4]<br>(0:12.09) | 0:24.93 [4]<br>(0:11.85) | 0:13.08 [7]<br>(0:13.08) |
| Average Speed [km/h]   | 51.5                     | 63.1                     | 62.2                     | 62.2                     | 62.7                     | 60.8                     | 55.0                     |
| Top Speed [km/h]       | 63.4                     | 64.8                     | 62.6                     | 63.4                     | 63.4                     | 63.0                     | 58.1                     |
| Avg. Dist. to Rail [m] | 11.4                     | 6.2                      | 4.1                      | 6.0                      | 8.7                      | 11.7                     | 10.7                     |
| Avg. Stride Freq. [Hz] | 2.2                      | 2.4                      | 2.3                      | 2.3                      | 2.4                      | 2.3                      | 2.2                      |
| Avg. Stride Length [m] | 6.5                      | 7.5                      | 7.5                      | 7.5                      | 7.4                      | 7.3                      | 6.9                      |



Report Created: Tue 26 December 2023 14:21 GMT+10

[] Ranking at each section and finish

-:--- No data available at this section

