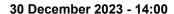


Race 4: MAGIC MILLIONS BENCHMARK 90 Handicap - 1050m





Track Rating: Soft 5, Weather: Overcast, Rail Position: +3m Entire

Section Field		s				Overall 1:00.29 (0:04.87)	1000m 0:55.42 (0:10.90)	800m 0:44.52 (0:10.66)	600m 0:33.86 (0:10.73)	400m 0:23.13 (0:11.08)	200m 0:12.05 (0:12.05)		Last 600m 0:33.86	
Rank	TAB	3 Horse/Jockey	Barrier	Top Speed [km/h]	Fastest Section							Margin		Distance Travelled [m]
1	5	SITUATION ROOM	1	70.0	0:05.06	1:00.29 [1]	0:55.23 [4]	0:44.19 [4]	0:33.50 [4]	0:22.22 [8]	0:11.74 [4]	1:00.29	0:33.50	
		Angela Jones		800m	Overall	(0:05.06)	(0:11.04)	(0:10.69)	(0:11.28)	(0:10.48)	(0:11.74)			
2	6	HARDWARE LANE	3	68.2	0:05.16	1:00.35 [2]	0:55.19 [6]	0:44.04 [7]	0:33.33 [7]	0:22.59 [5]	0:11.64 [6]	0.36L	0:33.33	-10
		Ryan Maloney		800m	Overall	(0:05.16)	(0:11.15)	(0:10.71)	(0:10.74)	(0:10.95)	(0:11.64)			
3	3	SMART IMAGE	8	69.7	0:05.03	1:00.42 [3]	0:55.39 [3]	0:44.65 [1]	0:33.99 [1]	0:23.04 [3]	0:12.10 [2]	0.77L	0:33.99	-3
		Damien Thornton		1000m	Overall	(0:05.03)	(0:10.74)	(0:10.66)	(0:10.95)	(0:10.94)	(0:12.10)			
4	2	ORBISYN	9	70.2	0:05.19	1:00.50 [4]	0:55.31 [7]	0:44.57 [2]	0:34.06 [2]	0:23.34 [1]	0:12.26 [1]	1.26L	0:34.06	-6
		Ben Thompson		1000m	Overall	(0:05.19)	(0:10.74)	(0:10.51)	(0:10.72)	(0:11.08)	(0:12.26)			
5	9	EMPEROR	5	69.8	0:05.21	1:00.52 [5]	0:55.31 [8]	0:44.08 [8]	0:33.35 [8]	0:22.57 [7]	0:11.86 [5]	1.39L	0:33.35	+2
		Robbie Dolan		800m	Overall	(0:05.21)	(0:11.23)	(0:10.73)	(0:10.78)	(0:10.71)	(0:11.86)			
6	10	MR GALAZI	4	69.0	0:04.97	1:00.76 [6]	0:55.79 [2]	0:44.73 [3]	0:34.18 [3]	0:23.39 [2]	0:12.28 [3]	2.77L	0:34.18	-5
		Georgina Cartwright		800m	Overall	(0:04.97)	(0:11.06)	(0:10.55)	(0:10.79)	(0:11.11)	(0:12.28)			
7	8	GLORIOUS RUBY	2	68.5	0:04.87	1:00.96 [7]	0:56.09 [1]	0:44.72 [6]	0:34.05 [5]	0:23.08 [6]	0:12.04 [8]	3.98L	0:34.05	-7
		Tyler Schiller		800m	Overall	(0:04.87)	(0:11.37)	(0:10.67)	(0:10.97)	(0:11.04)	(0:12.04)			
8	1	MISHANI SNIPER	10	67.6	0:05.09	1:01.10 [8]	0:56.01 [5]	0:44.87 [5]	0:34.18 [6]	0:23.53 [4]	0:12.28 [7]	4.79L	0:34.18	-11
		Jake Molloy		800m	Overall	(0:05.09)	(0:11.14)	(0:10.69)	(0:10.65)	(0:11.25)	(0:12.28)			

Scratched: Perseids (#7), Constant Flight (#4)

Report Created: Sat 30 December 2023 14:16 GMT (Note: Timing is based on position data)

[] Ranking at each section and finish .:-..- No data available at this section

NA

No data available at this section No data available

SCN Saddle cloth number
DNF Did not finish
DNT Did not track





Horse/Jockey Name	Situation Room
Final Rank	1
Fastest Section Time (Section)	0:05.06 (Overall)
Top Speed [km/h] (Section)	70.0 (800m)
Race State	Finished



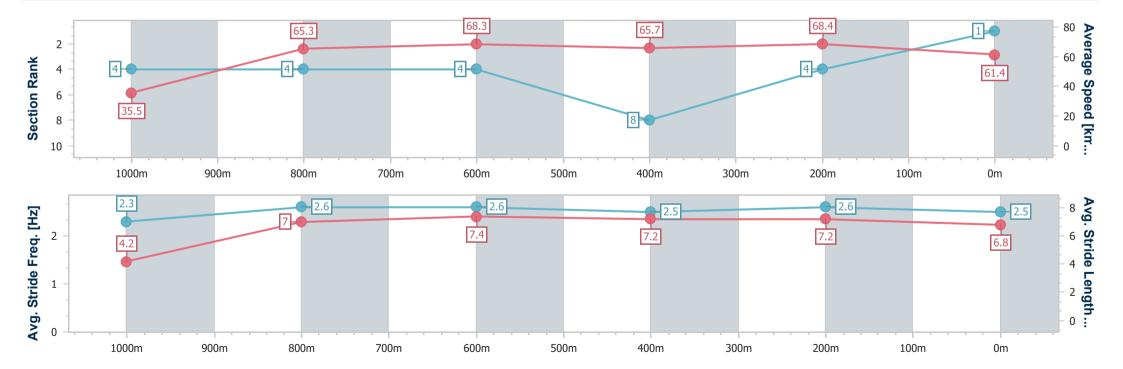
Race 4: MAGIC MILLIONS BENCHMARK 90 Handicap - 1050m



30 December 2023 - 14:00

Track Rating: Soft 5, Weather: Overcast, Rail Position: +3m Entire $\frac{D \cdot R \cdot R \cdot B}{R \cdot A \cdot C \cdot I \cdot N \cdot G} \cdot C \cdot L \cdot U \cdot B$

Section	Overall	1000m	800m	600m	400m	200m				
Section Times	1:00.29 [1] (0:05.06)	0:55.23 [4] (0:11.04)	0:44.19 [4] (0:10.69)	0:33.50 [4] (0:11.28)	0:22.22 [8] (0:10.48)	0:11.74 [4] (0:11.74)				
Average Speed [km/h]	35.5	65.3	68.3	65.7	68.4	61.4				
Top Speed [km/h]	55.9	69.0	70.0	68.9	69.2	67.4				
Avg. Dist. to Rail [m]	0.4	0.3	3.2	5.2	1.6	3.2				
Avg. Stride Freq. [Hz]	2.3	2.6	2.6	2.5	2.6	2.5				
Avg. Stride Length [m]	4.2	7.0	7.4	7.2	7.2	6.8				



Report Created: Sat 30 December 2023 14:16 GMT+10

[] Ranking at each section and finish

-:--- No data available at this section

NA No data available



Page 2/9



Horse/Jockey Name	Hardware Lane
Final Rank	2
Fastest Section Time (Section)	0:05.16 (Overall)
Top Speed [km/h] (Section)	68.2 (800m)
Race State	Finished



Race 4: MAGIC MILLIONS BENCHMARK 90 Handicap - 1050m

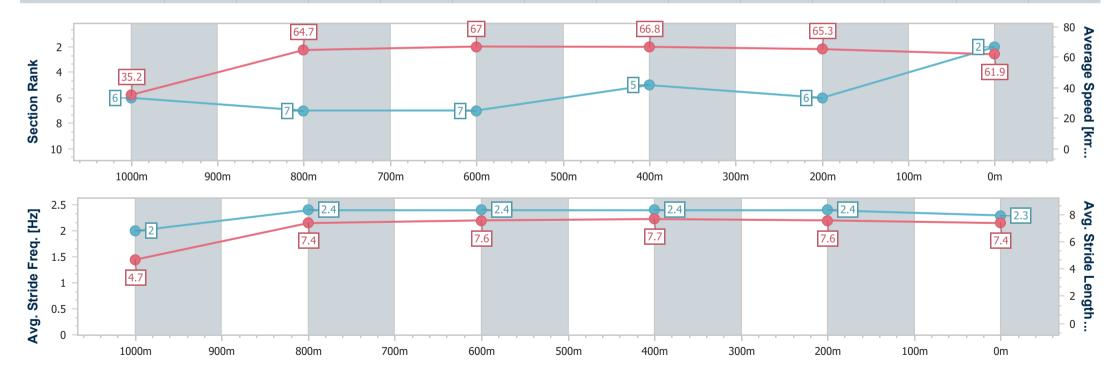


30 December 2023 - 14:00

BRISBANE

Track Rating: Soft 5, Weather: Overcast, Rail Position: +3m Entire

Section	Overall	1000m	800m	600m	400m	200m
Section Times	1:00.35 [2] (0:05.16)	0:55.19 [6] (0:11.15)	0:44.04 [7] (0:10.71)	0:33.33 [7] (0:10.74)	0:22.59 [5] (0:10.95)	0:11.64 [6] (0:11.64)
Average Speed [km/h]	35.2	64.7	67.0	66.8	65.3	61.9
Top Speed [km/h]	54.2	67.8	68.2	67.6	67.0	64.5
Avg. Dist. to Rail [m]	3.3	0.8	0.3	1.3	1.2	1.0
Avg. Stride Freq. [Hz]	2.0	2.4	2.4	2.4	2.4	2.3
Avg. Stride Length [m]	4.7	7.4	7.6	7.7	7.6	7.4



Report Created: Sat 30 December 2023 14:16 GMT+10

Ranking at each section and finish []

No data available at this section -:----

No data available NA





Horse/Jockey Name Final Rank Fastest Section Time (Section) Top Speed [km/h] (Section) Race State Smart Image 0:05.03 (Overall) 69.7 (1000m) Finished



Doomben QLD Professional

Race 4: MAGIC MILLIONS BENCHMARK 90 Handicap - 1050m

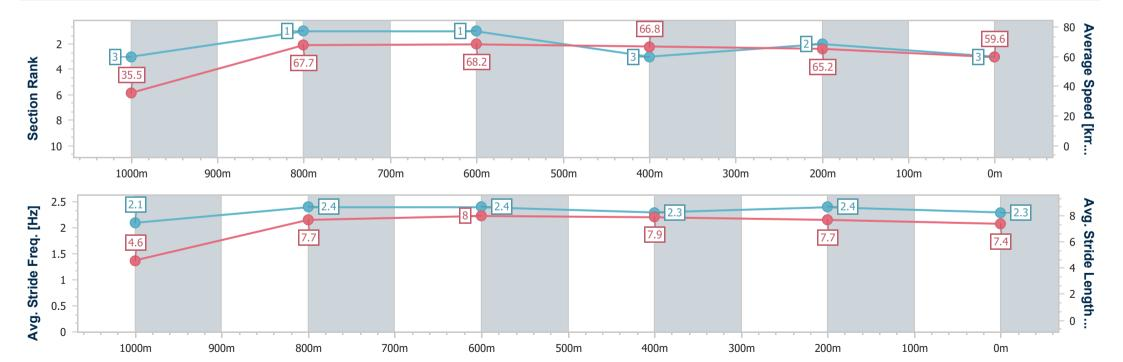


30 December 2023 - 14:00

BRISBANE RACING CLUB

Track Rating: Soft 5, Weather: Overcast, Rail Position: +3m Entire

Section	Overall	1000m	800m	600m	400m	200m				
Section Times	1:00.42 [3] (0:05.03)	0:55.39 [3] (0:10.74)	0:44.65 [1] (0:10.66)	0:33.99 [1] (0:10.95)	0:23.04 [3] (0:10.94)	0:12.10 [2] (0:12.10)				
Average Speed [km/h]	35.5	67.7	68.2	66.8	65.2	59.6				
Top Speed [km/h]	58.1	69.7	69.2	68.4	66.5	63.5				
Avg. Dist. to Rail [m]	4.9	3.1	2.6	2.7	3.6	2.2				
Avg. Stride Freq. [Hz]	2.1	2.4	2.4	2.3	2.4	2.3				
Avg. Stride Length [m]	4.6	7.7	8.0	7.9	7.7	7.4				



Report Created: Sat 30 December 2023 14:16 GMT+10

[] Ranking at each section and finish

-:--- No data available at this section

NA No data available



Page 4/9



Horse/Jockey Name	Orbisyn
Final Rank	4
Fastest Section Time (Section)	0:05.19 (Overall)
Top Speed [km/h] (Section)	70.2 (1000m)
Pace State	Finished



Race 4: MAGIC MILLIONS BENCHMARK 90 Handicap - 1050m

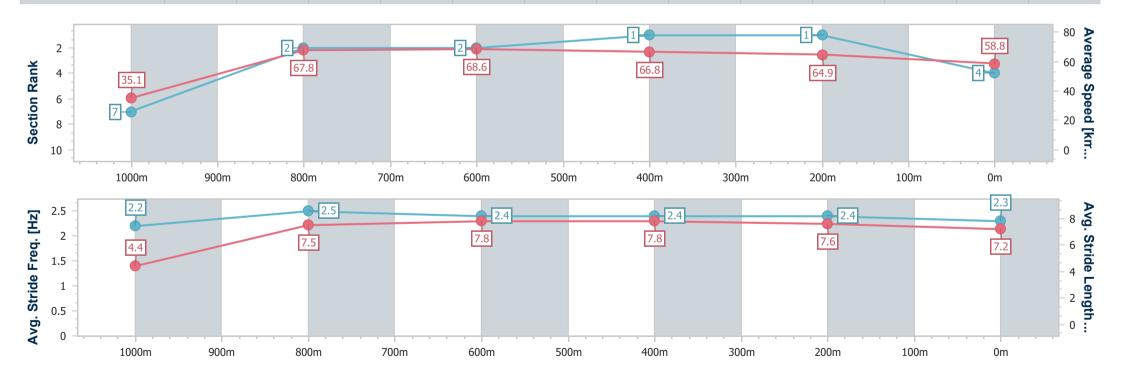


30 December 2023 - 14:00

Track Rating: Soft 5, Weather: Overcast, Rail Position: +3m Entire

BRISBANE

Section	Overall	1000m	800m	600m	400m	200m
Section Times	1:00.50 [4] (0:05.19)	0:55.31 [7] (0:10.74)	0:44.57 [2] (0:10.51)	0:34.06 [2] (0:10.72)	0:23.34 [1] (0:11.08)	0:12.26 [1] (0:12.26)
Average Speed [km/h]	35.1	67.8	68.6	66.8	64.9	58.8
Top Speed [km/h]	57.9	70.2	69.8	68.5	66.1	62.8
Avg. Dist. to Rail [m]	6.8	5.5	0.5	0.9	0.7	0.6
Avg. Stride Freq. [Hz]	2.2	2.5	2.4	2.4	2.4	2.3
Avg. Stride Length [m]	4.4	7.5	7.8	7.8	7.6	7.2



Report Created: Sat 30 December 2023 14:16 GMT+10

[] Ranking at each section and finish

-:--- No data available at this section

NA No data available



Page 5/9



Horse/Jockey Name	Emperor
Final Rank	5
Fastest Section Time (Section)	0:05.21 (Overall)
Top Speed [km/h] (Section)	69.8 (800m)
Race State	Finished



Race 4: MAGIC MILLIONS BENCHMARK 90 Handicap - 1050m

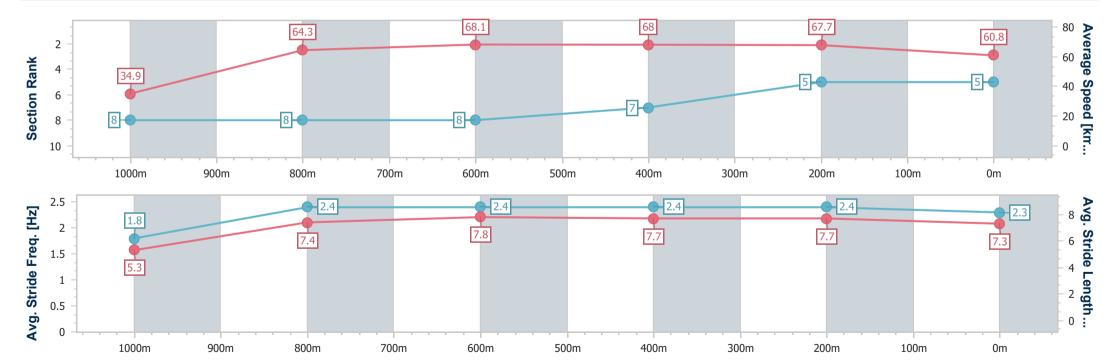


30 December 2023 - 14:00

BRISBANE

Track Rating: Soft 5, Weather: Overcast, Rail Position: +3m Entire

Section	Overall	1000m	800m	600m	400m	200m			
Section Times	1:00.52 [5] (0:05.21)	0:55.31 [8] (0:11.23)	0:44.08 [8] (0:10.73)	0:33.35 [8] (0:10.78)	0:22.57 [7] (0:10.71)	0:11.86 [5] (0:11.86)			
Average Speed [km/h]	34.9	64.3	68.1	68.0	67.7	60.8			
Top Speed [km/h]	54.7	67.4	69.8	68.9	69.0	65.0			
Avg. Dist. to Rail [m]	4.2	2.1	2.7	3.3	4.6	7.2			
Avg. Stride Freq. [Hz]	1.8	2.4	2.4	2.4	2.4	2.3			
Avg. Stride Length [m]	5.3	7.4	7.8	7.7	7.7	7.3			



Report Created: Sat 30 December 2023 14:16 GMT+10

Ranking at each section and finish []

No data available at this section -:----

No data available NA



Page 6/9



Horse/Jockey Name	Mr Galazi
Final Rank	6
Fastest Section Time (Section)	0:04.97 (Overall)
Top Speed [km/h] (Section)	69.0 (800m)
Race State	Finished



Race 4: MAGIC MILLIONS BENCHMARK 90 Handicap - 1050m

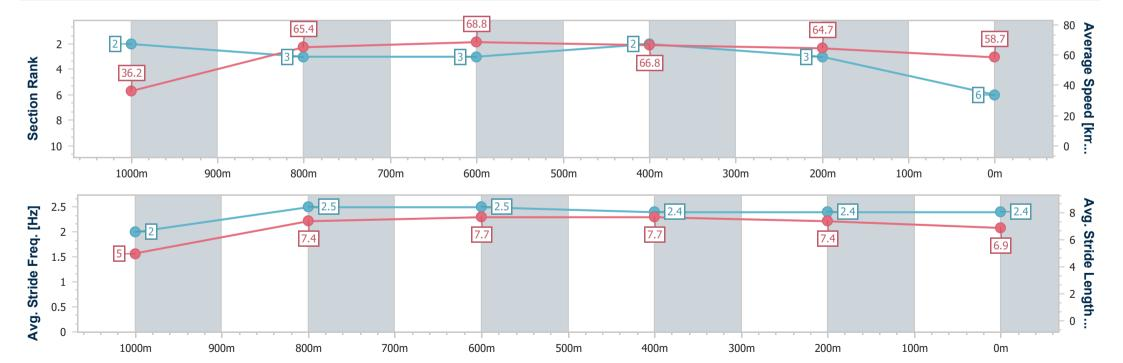


30 December 2023 - 14:00

BRISBANE

Track Rating: Soft 5, Weather: Overcast, Rail Position: +3m Entire

Section	Overall	1000m	800m	600m	400m	200m
Section Times	1:00.76 [6] (0:04.97)	0:55.79 [2] (0:11.06)	0:44.73 [3] (0:10.55)	0:34.18 [3] (0:10.79)	0:23.39 [2] (0:11.11)	0:12.28 [3] (0:12.28)
Average Speed [km/h]	36.2	65.4	68.8	66.8	64.7	58.7
Top Speed [km/h]	56.1	67.8	69.0	67.9	66.0	63.1
Avg. Dist. to Rail [m]	4.3	2.9	0.9	0.4	2.1	4.1
Avg. Stride Freq. [Hz]	2.0	2.5	2.5	2.4	2.4	2.4
Avg. Stride Length [m]	5.0	7.4	7.7	7.7	7.4	6.9



Report Created: Sat 30 December 2023 14:16 GMT+10

Ranking at each section and finish []

No data available at this section

No data available NA



Page 7/9



Horse/Jockey Name	Glorious Ruby
Final Rank	7
Fastest Section Time (Section)	0:04.87 (Overall)
Top Speed [km/h] (Section)	68.5 (800m)
Race State	Finished



Race 4: MAGIC MILLIONS BENCHMARK 90 Handicap - 1050m

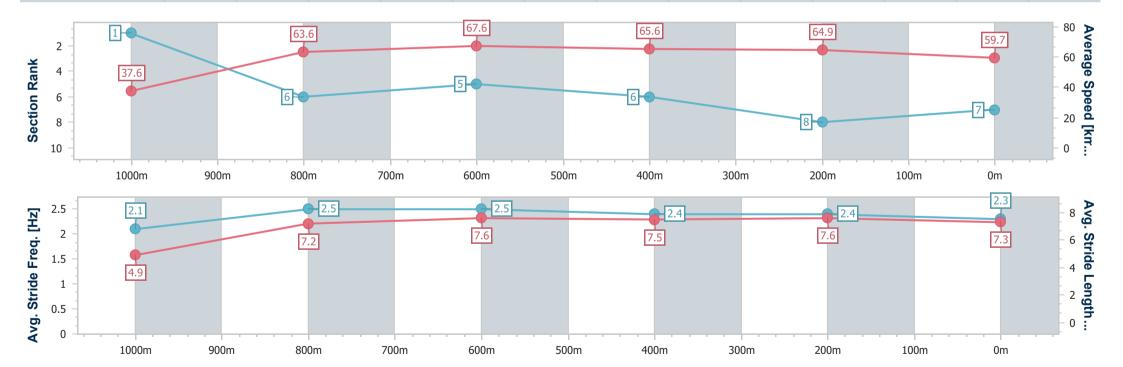


30 December 2023 - 14:00

Track Rating: Soft 5, Weather: Overcast, Rail Position: +3m Entire $\frac{R \ A \ C \ I \ N \ G \ C \ L \ U \ B}{R \ A \ C \ I \ N \ G \ C \ L \ U \ B}$

BRISBANE

Section	Overall	1000m	800m	600m	400m	200m				
Section Times	1:00.96 [7] (0:04.87)	0:56.09 [1] (0:11.37)	0:44.72 [6] (0:10.67)	0:34.05 [5] (0:10.97)	0:23.08 [6] (0:11.04)	0:12.04 [8] (0:12.04)				
Average Speed [km/h]	37.6	63.6	67.6	65.6	64.9	59.7				
Top Speed [km/h]	53.4	66.2	68.5	66.3	66.7	63.0				
Avg. Dist. to Rail [m]	2.1	2.0	1.1	1.2	1.5	0.3				
Avg. Stride Freq. [Hz]	2.1	2.5	2.5	2.4	2.4	2.3				
Avg. Stride Length [m]	4.9	7.2	7.6	7.5	7.6	7.3				



Report Created: Sat 30 December 2023 14:16 GMT+10

[] Ranking at each section and finish

No data available at this section -:----

No data available NA



Page 8/9



Horse/Jockey Name	Mishani Sniper
Final Rank	8
Fastest Section Time (Section)	0:05.09 (Overall)
Top Speed [km/h] (Section)	67.6 (800m)
Pace State	Finished



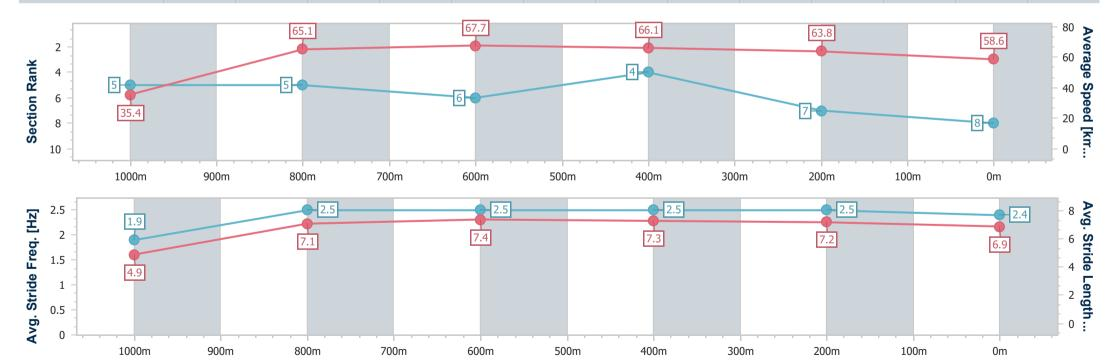
Race 4: MAGIC MILLIONS BENCHMARK 90 Handicap - 1050m



30 December 2023 - 14:00

Track Rating: Soft 5, Weather: Overcast, Rail Position: +3m Entire $\frac{S \times V \times S}{R \times C \times N \times G} \times V \times S$

Section	Overall	1000m	800m	600m	400m	200m
Section Times	1:01.10 [8] (0:05.09)	0:56.01 [5] (0:11.14)	0:44.87 [5] (0:10.69)	0:34.18 [6] (0:10.65)	0:23.53 [4] (0:11.25)	0:12.28 [7] (0:12.28)
Average Speed [km/h]	35.4	65.1	67.7	66.1	63.8	58.6
Top Speed [km/h]	55.4	67.2	67.6	66.7	64.4	62.5
Avg. Dist. to Rail [m]	7.3	4.6	0.8	3.2	1.3	0.2
Avg. Stride Freq. [Hz]	1.9	2.5	2.5	2.5	2.5	2.4
Avg. Stride Length [m]	4.9	7.1	7.4	7.3	7.2	6.9



Report Created: Sat 30 December 2023 14:16 GMT+10

[] Ranking at each section and finish

-:--- No data available at this section

NA No data available



Page 9/9