

Race 7: GREAT NORTHERN BENCHMARK 78 Handicap - 1100m

06 January 2024 - 17:26



Track Rating: Good 4, Weather: Overcast, Rail Position: True

| Secti Field | | s | | | | Overall 1:03.14 (0:08.11) | 1000m 0:55.03 (0:10.67) | 800m 0:44.36 (0:10.76) | 600m 0:33.60 (0:11.10) | 400m 0:22.50 (0:11.07) | 200m 0:11.43 (0:11.43) | | Last 600m 0:33.60 | |
|----------------|----|-----------------|---------|---------------------|--------------------|---------------------------------|-------------------------------|------------------------------|------------------------------|------------------------------|------------------------------|---------|----------------------|---------------------------|
| Rank | ТА | B Horse/Jockey | Barrier | Top Speed [km/h] | Fastest Section | | | | | | | Margin | | Distance Travelled [m] |
| 1 | 7 | WANDA ROX | 16 | 69.0 | 0:08.27 | 1:03.14 [1] | 0:54.87 [4] | 0:44.01 [4] | 0:33.38 [4] | 0:22.28 [4] | 0:11.37 [3] | 1:03.14 | 0:33.38 | |
| | | Savannah McCann | | 800m | Overall | (0:08.27) | (0:10.86) | (0:10.63) | (0:11.10) | (0:10.91) | (0:11.37) | | | |
| 2 | 14 | SKILORD | 3 | 66.6 | 0:08.24 | 1:03.19 [2] | 0:54.95 [3] | 0:44.04 [5] | 0:33.19 [5] | 0:22.15 [5] | 0:11.18 [5] | 0.2L | 0:33.19 | -4 |
| | | Jake Molloy | | 1000m | Overall | (0:08.24) | (0:10.91) | (0:10.85) | (0:11.04) | (0:10.97) | (0:11.18) | | | |
| 3 | 1 | REJOICED | 10 | 69.7 | 0:08.31 | 1:03.41 [3] | 0:55.10 [6] | 0:44.62 [2] | 0:33.87 [1] | 0:22.77 [1] | 0:11.70 [1] | 1.2L | 0:33.87 | -2 |
| | | Jai Williams | | 1000m | Overall | (0:08.31) | (0:10.48) | (0:10.75) | (0:11.10) | (0:11.07) | (0:11.70) | | | |
| 4 | 10 | PACIFIC PADRINO | 11 | 67.9 | 0:08.46 | 1:03.45 [4] | 0:54.99 [8] | 0:43.91 [9] | 0:32.94 [9] | 0:22.11 [8] | 0:11.23 [7] | 1.4L | 0:32.94 | -3 |
| | | Taylor Marshall | | 600m | Overall | (0:08.46) | (0:11.08) | (0:10.97) | (0:10.83) | (0:10.88) | (0:11.23) | | | |
| 5 | 8 | AMITY GAL | 4 | 67.3 | 0:08.28 | 1:03.58 [5] | 0:55.30 [5] | 0:44.24 [7] | 0:33.35 [6] | 0:22.36 [7] | 0:11.32 [8] | 2.2L | 0:33.35 | +0 |
| | | Tiffani Brooker | | 600m | Overall | (0:08.28) | (0:11.06) | (0:10.89) | (0:10.99) | (0:11.04) | (0:11.32) | | | |
| 6 | 3 | OVIDIUS | 8 | 69.1 | 0:08.11 | 1:03.59 [6] | 0:55.48 [1] | 0:44.81 [1] | 0:33.96 [2] | 0:22.91 [2] | 0:11.87 [2] | 2.3L | 0:33.96 | -3 |
| | | Yvette Lewis | | 1000m | Overall | (0:08.11) | (0:10.67) | (0:10.85) | (0:11.05) | (0:11.04) | (0:11.87) | | | |
| 7 | 11 | HARLEQUIN FIELD | 2 | 67.4 | 0:08.53 | 1:03.81 [7] | 0:55.28 [10] | 0:44.15 [10] | 0:33.08 [10] | 0:22.16 [10] | 0:11.32 [10] | 3.6L | 0:33.08 | -1 |
| | | Jaden Lloyd | | 400m | Overall | (0:08.53) | (0:11.13) | (0:11.07) | (0:10.92) | (0:10.84) | (0:11.32) | | | |
| 8 | 13 | DARE TO SHARE | 7 | 68.7 | 0:08.33 | 1:03.83 [8] | 0:55.50 [7] | 0:44.62 [6] | 0:33.60 [7] | 0:22.75 [6] | 0:11.66 [6] | 3.7L | 0:33.60 | +3 |
| | | Sariah Champkin | | 1000m | Overall | (0:08.33) | (0:10.88) | (0:11.02) | (0:10.85) | (0:11.09) | (0:11.66) | | | |
| 9 | 12 | SHOCK AND AWE | 6 | 68.9 | 0:08.23 | 1:03.99 [9] | 0:55.76 [2] | 0:45.12 [3] | 0:34.29 [3] | 0:23.15 [3] | 0:11.99 [4] | 4.5L | 0:34.29 | -5 |
| | | Micheal Hellyer | | 1000m | Overall | (0:08.23) | (0:10.64) | (0:10.83) | (0:11.14) | (0:11.16) | (0:11.99) | | | |
| 10 | 15 | GRANITE PRINCE | 1 | 66.7 | 0:08.46 | 1:04.08 [10] | 0:55.62 [9] | 0:44.66 [8] | 0:33.65 [8] | 0:22.69 [9] | 0:11.61 [9] | 4.9L | 0:33.65 | -4 |
| | | Kenji Yoshida | | 1000m | Overall | (0:08.46) | (0:10.96) | (0:11.01) | (0:10.96) | (0:11.08) | (0:11.61) | | | |

Scratched: Perseids (#2), Kooled (#4), Olympic Legend (#6), Hard Landing (#9), Duchess Bree (#16)

Report Created: Sat 6 January 2024 17:48 GMT+10 (Note: Timing is based on position data)

- [] Ranking at each section and finish
- -:--.- No data available at this section
- NA No data available

- SCN Saddle cloth number DNF Did not finish
- **DNT** Did not track



Page 1/13



Race 7: GREAT NORTHERN BENCHMARK 78 Handicap - 1100m

06 January 2024 - 17:26



Track Rating: Good 4, Weather: Overcast, Rail Position: True

| Section Field Tim | ies | | | | | Overall 1:03.14 (0:08.11) | 1000m 0:55.03 (0:10.67) | 800m 0:44.36 (0:10.76) | 600m 0:33.60 (0:11.10) | 400m 0:22.50 (0:11.07) | 200m 0:11.43 (0:11.43) | | Last 600m 0:33.60 | |
|----------------------|------|----------------|---------|---------------------|--------------------|---------------------------------|-------------------------------|------------------------------|------------------------------|------------------------------|------------------------------|--------|----------------------|---------------------------|
| Rank TA | AB H | lorse/Jockey | Barrier | Top Speed [km/h] | Fastest Section | | | | | | | Margin | | Distance Travelled [m] |
| 11 (| 5 A | MERICAN SAINT | 13 | 65.2 | 0:08.66 | 1:04.37 [11] | 0:55.71 [11] | 0:44.47 [11] | 0:33.38 [11] | 0:22.29 [11] | 0:11.26 [11] | 6.4L | 0:33.38 | -2 |
| | Jı | lustin Stanley | | 1000m | Overall | (0:08.66) | (0:11.24) | (0:11.09) | (0:11.09) | (0:11.03) | (0:11.26) | | | |

Scratched: Perseids (#2), Kooled (#4), Olympic Legend (#6), Hard Landing (#9), Duchess Bree (#16)

Report Created: Sat 6 January 2024 17:48 GMT+10 (Note: Timing is based on position data)

- [] Ranking at each section and finish
- -:--- No data available at this section

NA No data available

SCN Saddle cloth number DNF Did not finish

DNT Did not track



Page 2/13

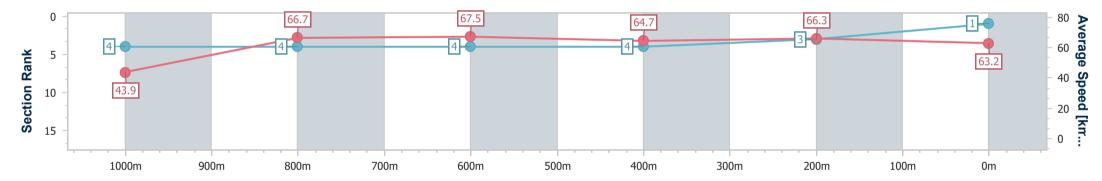
| Horse/Jockey Name | Wanda Rox |
|--------------------------------|-------------------|
| Final Rank | 1 |
| Fastest Section Time (Section) | 0:08.27 (Overall) |
| Top Speed [km/h] (Section) | 69.0 (800m) |
| Race State | Finished |

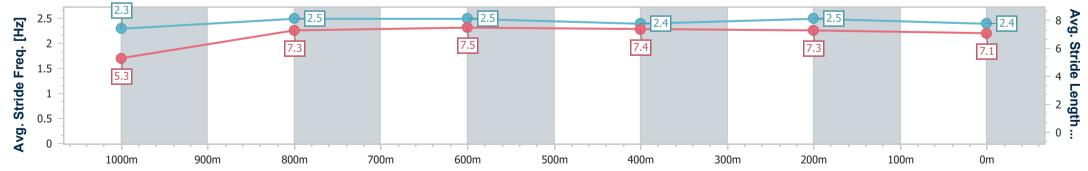
Race 7: GREAT NORTHERN BENCHMARK 78 Handicap -1100m 06 January 2024 - 17:26



Track Rating: Good 4, Weather: Overcast, Rail Position: True

| Section | Overall | 1000m | 800m | 600m | 400m | 200m | | | | |
|------------------------|--------------------------|--------------------------|--------------------------|--------------------------|--------------------------|--------------------------|--|--|--|--|
| Section Times | 1:03.14 [1] (0:08.27) | 0:54.87 [4] (0:10.86) | 0:44.01 [4] (0:10.63) | 0:33.38 [4] (0:11.10) | 0:22.28 [4] (0:10.91) | 0:11.37 [3] (0:11.37) | | | | |
| Average Speed [km/h] | 43.9 | 66.7 | 67.5 | 64.7 | 66.3 | 63.2 | | | | |
| Top Speed [km/h] | 64.4 | 68.3 | 69.0 | 66.0 | 66.5 | 66.2 | | | | |
| Avg. Dist. to Rail [m] | 12.2 | 4.6 | 0.3 | 0.8 | 1.8 | 3.6 | | | | |
| Avg. Stride Freq. [Hz] | 2.3 | 2.5 | 2.5 | 2.4 | 2.5 | 2.4 | | | | |
| Avg. Stride Length [m] | 5.3 | 7.3 | 7.5 | 7.4 | 7.3 | 7.1 | | | | |





Report Created: Sat 6 January 2024 17:48 GMT+10

[] Ranking at each section and finish

-:--- No data available at this section

NA No data available



Page 3/13

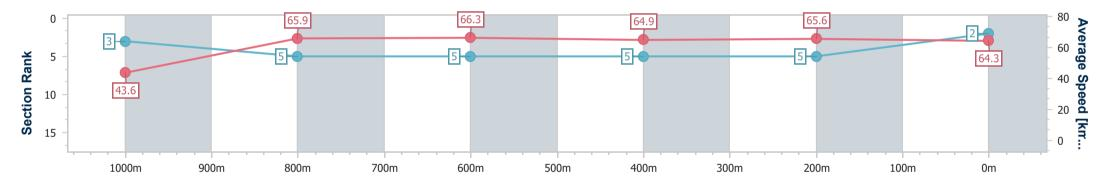
| Skilord |
|-------------------|
| 2 |
| 0:08.24 (Overall) |
| 66.6 (1000m) |
| Finished |
| |

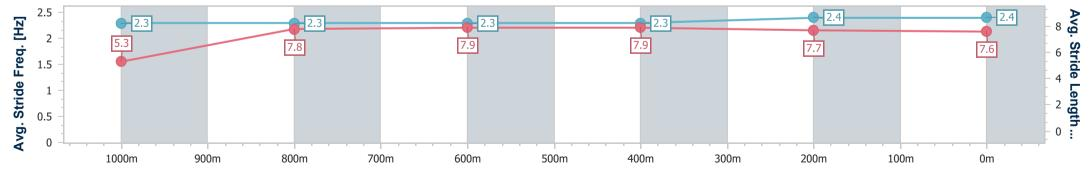
Race 7: GREAT NORTHERN BENCHMARK 78 Handicap -1100m 06 January 2024 - 17:26



Track Rating: Good 4, Weather: Overcast, Rail Position: True

| Section | Overall | 1000m | 800m | 600m | 400m | 200m | | | | |
|------------------------|--------------------------|--------------------------|--------------------------|--------------------------|--------------------------|--------------------------|--|--|--|--|
| Section Times | 1:03.19 [2] (0:08.24) | 0:54.95 [3] (0:10.91) | 0:44.04 [5] (0:10.85) | 0:33.19 [5] (0:11.04) | 0:22.15 [5] (0:10.97) | 0:11.18 [5] (0:11.18) | | | | |
| Average Speed [km/h] | 43.6 | 65.9 | 66.3 | 64.9 | 65.6 | 64.3 | | | | |
| Top Speed [km/h] | 63.2 | 66.6 | 66.6 | 66.0 | 66.3 | 66.4 | | | | |
| Avg. Dist. to Rail [m] | 4.3 | 0.7 | 1.3 | 1.1 | 0.5 | 0.4 | | | | |
| Avg. Stride Freq. [Hz] | 2.3 | 2.3 | 2.3 | 2.3 | 2.4 | 2.4 | | | | |
| Avg. Stride Length [m] | 5.3 | 7.8 | 7.9 | 7.9 | 7.7 | 7.6 | | | | |





Report Created: Sat 6 January 2024 17:48 GMT+10

[] Ranking at each section and finish

-:--- No data available at this section

NA No data available



Page 4/13

| Horse/Jockey Name | Rejoiced | | | | | | |
|--------------------------------|-------------------|--|--|--|--|--|--|
| Final Rank | 3 | | | | | | |
| Fastest Section Time (Section) | 0:08.31 (Overall) | | | | | | |
| Top Speed [km/h] (Section) | 69.7 (1000m) | | | | | | |
| Race State | Finished | | | | | | |

Ipswich QLD Professional Race 7: GREAT NORTHERN BENCHMARK 78 Handicap -

1100m 06 January 2024 - 17:26

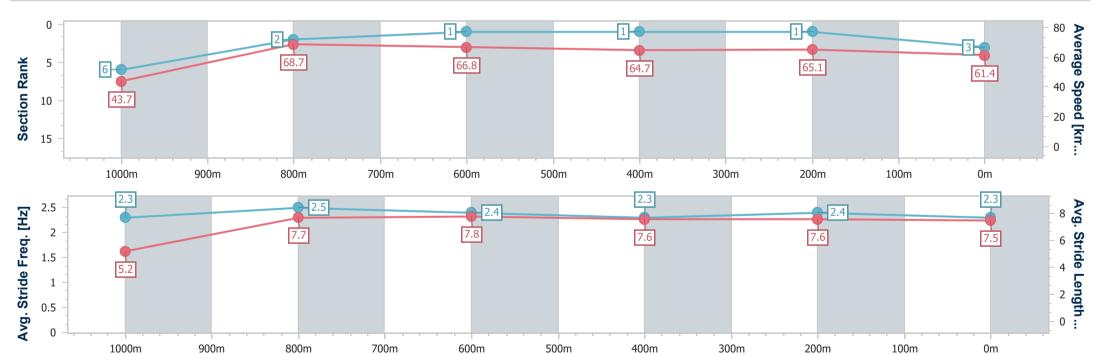


Page 5/13

data processed by

Track Rating: Good 4, Weather: Overcast, Rail Position: True

| Section | Overall | 1000m | 800m | 600m | 400m | 200m | | | | |
|------------------------|--------------------------|--------------------------|--------------------------|--------------------------|--------------------------|--------------------------|--|--|--|--|
| Section Times | 1:03.41 [3] (0:08.31) | 0:55.10 [6] (0:10.48) | 0:44.62 [2] (0:10.75) | 0:33.87 [1] (0:11.10) | 0:22.77 [1] (0:11.07) | 0:11.70 [1] (0:11.70) | | | | |
| Average Speed [km/h] | 43.7 | 68.7 | 66.8 | 64.7 | 65.1 | 61.4 | | | | |
| Top Speed [km/h] | 65.9 | 69.7 | 68.6 | 65.5 | 65.5 | 64.0 | | | | |
| Avg. Dist. to Rail [m] | 9.4 | 2.7 | 0.5 | 0.6 | 0.6 | 1.6 | | | | |
| Avg. Stride Freq. [Hz] | 2.3 | 2.5 | 2.4 | 2.3 | 2.4 | 2.3 | | | | |
| Avg. Stride Length [m] | 5.2 | 7.7 | 7.8 | 7.6 | 7.6 | 7.5 | | | | |



Report Created: Sat 6 January 2024 17:48 GMT+10

Ranking at each section and finish []

No data available at this section -0----

No data available NA

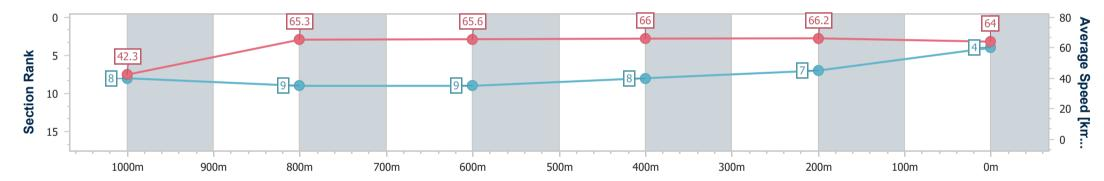
| Horse/Jockey Name | Pacific Padrino | | | | | | |
|--------------------------------|-------------------|--|--|--|--|--|--|
| Final Rank | 4 | | | | | | |
| Fastest Section Time (Section) | 0:08.46 (Overall) | | | | | | |
| Top Speed [km/h] (Section) | 67.9 (600m) | | | | | | |
| Race State | Finished | | | | | | |

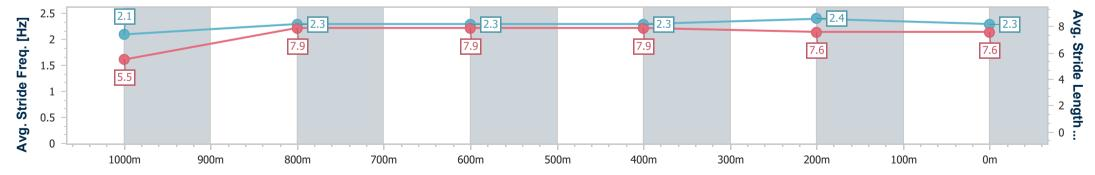
Race 7: GREAT NORTHERN BENCHMARK 78 Handicap -1100m 06 January 2024 - 17:26



Track Rating: Good 4, Weather: Overcast, Rail Position: True

| Section | Overall | 1000m | 800m | 600m | 400m | 200m | | | |
|------------------------|--------------------------|--------------------------|--------------------------|--------------------------|--------------------------|--------------------------|--|--|--|
| Section Times | 1:03.45 [4] (0:08.46) | 0:54.99 [8] (0:11.08) | 0:43.91 [9] (0:10.97) | 0:32.94 [9] (0:10.83) | 0:22.11 [8] (0:10.88) | 0:11.23 [7] (0:11.23) | | | |
| Average Speed [km/h] | 42.3 | 65.3 | 65.6 | 66.0 | 66.2 | 64.0 | | | |
| Top Speed [km/h] | 63.4 | 66.8 | 66.1 | 67.9 | 67.4 | 66.5 | | | |
| Avg. Dist. to Rail [m] | 10.4 | 2.5 | 0.6 | 0.8 | 0.8 | 3.6 | | | |
| Avg. Stride Freq. [Hz] | 2.1 | 2.3 | 2.3 | 2.3 | 2.4 | 2.3 | | | |
| Avg. Stride Length [m] | 5.5 | 7.9 | 7.9 | 7.9 | 7.6 | 7.6 | | | |





Report Created: Sat 6 January 2024 17:48 GMT+10

[] Ranking at each section and finish

-:--- No data available at this section

NA No data available



Page 6/13

| Horse/Jockey Name | Amity Gal |
|--------------------------------|-------------------|
| Final Rank | 5 |
| Fastest Section Time (Section) | 0:08.28 (Overall) |
| Top Speed [km/h] (Section) | 67.3 (600m) |
| Race State | Finished |

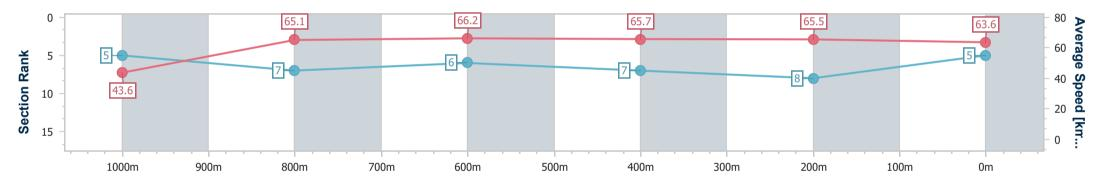
Ipswich QLD Professional

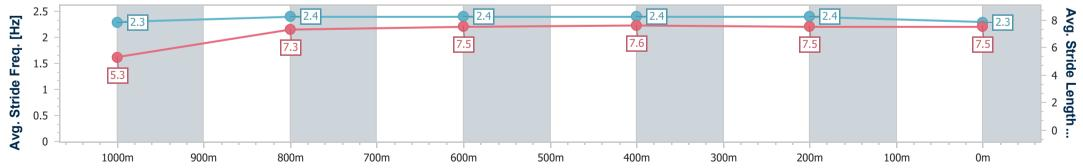
Race 7: GREAT NORTHERN BENCHMARK 78 Handicap -1100m 06 January 2024 - 17:26



Track Rating: Good 4, Weather: Overcast, Rail Position: True

| Section | Overall | 1000m | 800m | 600m | 400m | 200m | | | | |
|------------------------|--------------------------|--------------------------|--------------------------|--------------------------|--------------------------|--------------------------|--|--|--|--|
| Section Times | 1:03.58 [5] (0:08.28) | 0:55.30 [5] (0:11.06) | 0:44.24 [7] (0:10.89) | 0:33.35 [6] (0:10.99) | 0:22.36 [7] (0:11.04) | 0:11.32 [8] (0:11.32) | | | | |
| Average Speed [km/h] | 43.6 | 65.1 | 66.2 | 65.7 | 65.5 | 63.6 | | | | |
| Top Speed [km/h] | 62.6 | 66.5 | 66.9 | 67.3 | 65.9 | 65.4 | | | | |
| Avg. Dist. to Rail [m] | 4.9 | 1.4 | 0.2 | 0.7 | 1.7 | 5.3 | | | | |
| Avg. Stride Freq. [Hz] | 2.3 | 2.4 | 2.4 | 2.4 | 2.4 | 2.3 | | | | |
| Avg. Stride Length [m] | 5.3 | 7.3 | 7.5 | 7.6 | 7.5 | 7.5 | | | | |





Report Created: Sat 6 January 2024 17:48 GMT+10

Ranking at each section and finish []

No data available at this section -0----

No data available NA



Page 7/13

| Horse/Jockey Name | Ovidius |
|--------------------------------|-------------------|
| Final Rank | 6 |
| Fastest Section Time (Section) | 0:08.11 (Overall) |
| Top Speed [km/h] (Section) | 69.1 (1000m) |
| Race State | Finished |



1100m 06 January 2024 - 17:26



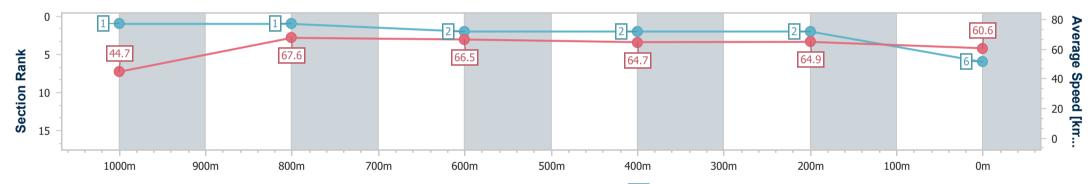
Page 8/13

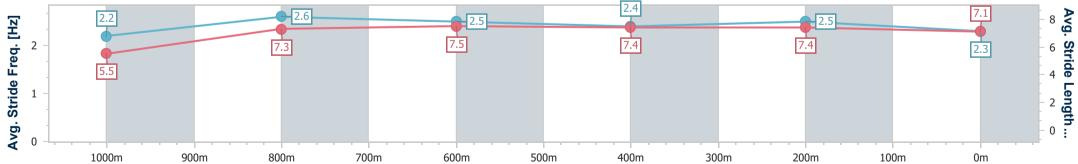
data processed by

Track Rating: Good 4, Weather: Overcast, Rail Position: True

| Section | Overall | 1000m | 800m | 600m | 400m | 200m | | | | |
|------------------------|--------------------------|--------------------------|--------------------------|--------------------------|--------------------------|--------------------------|--|--|--|--|
| Section Times | 1:03.59 [6] (0:08.11) | 0:55.48 [1] (0:10.67) | 0:44.81 [1] (0:10.85) | 0:33.96 [2] (0:11.05) | 0:22.91 [2] (0:11.04) | 0:11.87 [2] (0:11.87) | | | | |
| Average Speed [km/h] | 44.7 | 67.6 | 66.5 | 64.7 | 64.9 | 60.6 | | | | |
| Top Speed [km/h] | 65.5 | 69.1 | 67.1 | 66.7 | 65.6 | 63.2 | | | | |
| Avg. Dist. to Rail [m] | 9.3 | 3.0 | 0.8 | 0.9 | 1.0 | 0.6 | | | | |
| Avg. Stride Freq. [Hz] | 2.2 | 2.6 | 2.5 | 2.4 | 2.5 | 2.3 | | | | |
| Avg. Stride Length [m] | 5.5 | 7.3 | 7.5 | 7.4 | 7.4 | 7.1 | | | | |

RACING





Report Created: Sat 6 January 2024 17:48 GMT+10

Ranking at each section and finish []

No data available at this section -0----

No data available NA

| T |
|---|
|---|

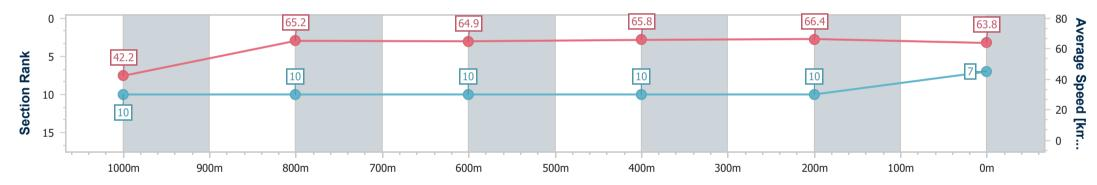
| Horse/Jockey Name | Harlequin Field |
|--------------------------------|-------------------|
| Final Rank | 7 |
| Fastest Section Time (Section) | 0:08.53 (Overall) |
| Top Speed [km/h] (Section) | 67.4 (400m) |
| Race State | Finished |

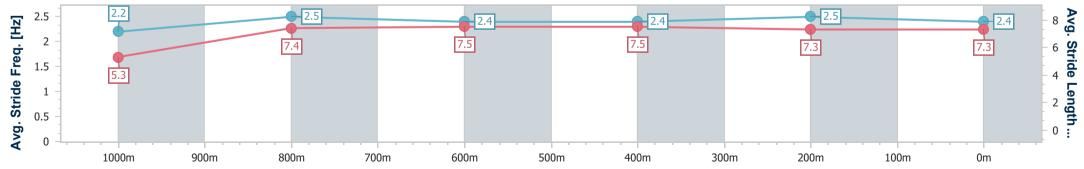
Race 7: GREAT NORTHERN BENCHMARK 78 Handicap -1100m 06 January 2024 - 17:26



Track Rating: Good 4, Weather: Overcast, Rail Position: True

| Section | Overall | 1000m | 800m | 600m | 400m | 200m | | | |
|------------------------|--------------------------|---------------------------|---------------------------|---------------------------|---------------------------|---------------------------|--|--|--|
| Section Times | 1:03.81 [7] (0:08.53) | 0:55.28 [10] (0:11.13) | 0:44.15 [10] (0:11.07) | 0:33.08 [10] (0:10.92) | 0:22.16 [10] (0:10.84) | 0:11.32 [10] (0:11.32) | | | |
| Average Speed [km/h] | 42.2 | 65.2 | 64.9 | 65.8 | 66.4 | 63.8 | | | |
| Top Speed [km/h] | 63.6 | 66.1 | 65.8 | 67.0 | 67.4 | 66.7 | | | |
| Avg. Dist. to Rail [m] | 4.8 | 1.8 | 0.6 | 0.6 | 2.0 | 7.3 | | | |
| Avg. Stride Freq. [Hz] | 2.2 | 2.5 | 2.4 | 2.4 | 2.5 | 2.4 | | | |
| Avg. Stride Length [m] | 5.3 | 7.4 | 7.5 | 7.5 | 7.3 | 7.3 | | | |





Report Created: Sat 6 January 2024 17:48 GMT+10

[] Ranking at each section and finish

-:--- No data available at this section

NA No data available



Page 9/13

| Horse/Jockey Name | Dare To Share |
|--------------------------------|-------------------|
| Final Rank | 8 |
| Fastest Section Time (Section) | 0:08.33 (Overall) |
| Top Speed [km/h] (Section) | 68.7 (1000m) |
| Race State | Finished |

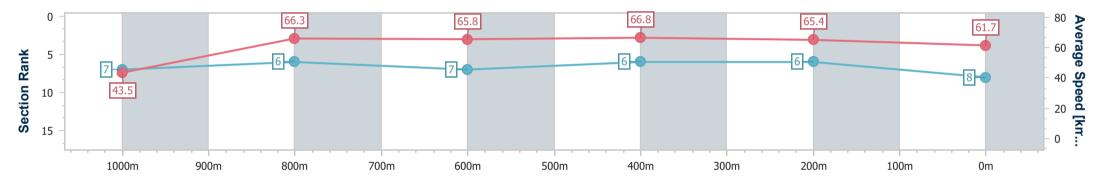


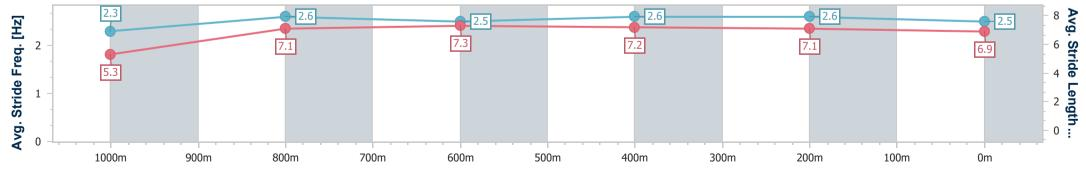
Race 7: GREAT NORTHERN BENCHMARK 78 Handicap -1100m 06 January 2024 - 17:26



Track Rating: Good 4, Weather: Overcast, Rail Position: True

| Section | Overall | 1000m | 800m | 600m | 400m | 200m | | | | |
|------------------------|--------------------------|--------------------------|--------------------------|--------------------------|--------------------------|--------------------------|--|--|--|--|
| Section Times | 1:03.83 [8] (0:08.33) | 0:55.50 [7] (0:10.88) | 0:44.62 [6] (0:11.02) | 0:33.60 [7] (0:10.85) | 0:22.75 [6] (0:11.09) | 0:11.66 [6] (0:11.66) | | | | |
| Average Speed [km/h] | 43.5 | 66.3 | 65.8 | 66.8 | 65.4 | 61.7 | | | | |
| Top Speed [km/h] | 63.6 | 68.7 | 66.5 | 67.4 | 66.1 | 64.3 | | | | |
| Avg. Dist. to Rail [m] | 8.5 | 3.1 | 1.1 | 1.4 | 3.0 | 7.3 | | | | |
| Avg. Stride Freq. [Hz] | 2.3 | 2.6 | 2.5 | 2.6 | 2.6 | 2.5 | | | | |
| Avg. Stride Length [m] | 5.3 | 7.1 | 7.3 | 7.2 | 7.1 | 6.9 | | | | |





Report Created: Sat 6 January 2024 17:48 GMT+10

[] Ranking at each section and finish

-:--- No data available at this section

NA No data available



Page 10/13

| | | Horse/Jockey Name | Shock Ar |
|--|--------------------------------|----------------------------|-----------|
| | | Final Rank | 9 |
| | Fastest Section Time (Section) | 0:08.23 (0 | |
| | | Top Speed [km/h] (Section) | 68.9 (100 |
| | | Race State | Finished |

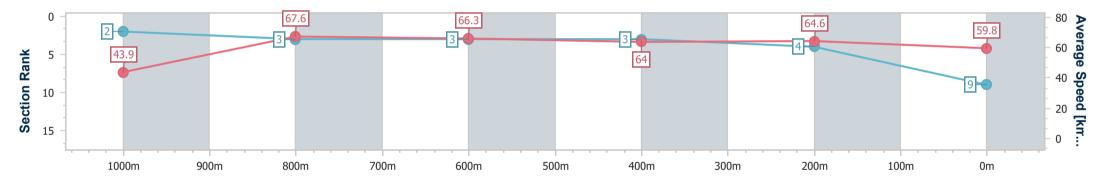
| ckey Name | Shock And Awe |
|-----------------------|-------------------|
| ık | 9 |
| ection Time (Section) | 0:08.23 (Overall) |
| ed [km/h] (Section) | 68.9 (1000m) |
| te | Finished |

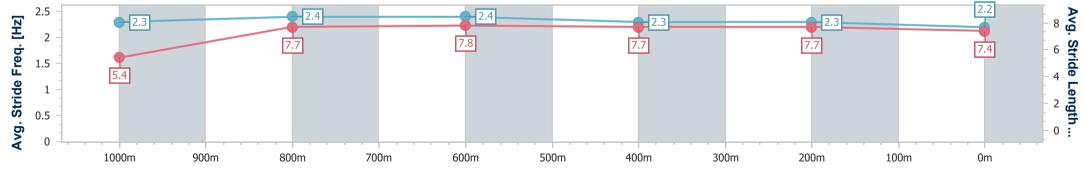
Race 7: GREAT NORTHERN BENCHMARK 78 Handicap -1100m 06 January 2024 - 17:26



Track Rating: Good 4, Weather: Overcast, Rail Position: True

| Section | Overall | 1000m | 800m | 600m | 400m | 200m | | | | |
|------------------------|--------------------------|--------------------------|--------------------------|--------------------------|--------------------------|--------------------------|--|--|--|--|
| Section Times | 1:03.99 [9] (0:08.23) | 0:55.76 [2] (0:10.64) | 0:45.12 [3] (0:10.83) | 0:34.29 [3] (0:11.14) | 0:23.15 [3] (0:11.16) | 0:11.99 [4] (0:11.99) | | | | |
| Average Speed [km/h] | 43.9 | 67.6 | 66.3 | 64.0 | 64.6 | 59.8 | | | | |
| Top Speed [km/h] | 65.2 | 68.9 | 67.0 | 65.2 | 65.4 | 62.8 | | | | |
| Avg. Dist. to Rail [m] | 6.8 | 1.5 | 1.3 | 1.4 | 1.0 | 2.4 | | | | |
| Avg. Stride Freq. [Hz] | 2.3 | 2.4 | 2.4 | 2.3 | 2.3 | 2.2 | | | | |
| Avg. Stride Length [m] | 5.4 | 7.7 | 7.8 | 7.7 | 7.7 | 7.4 | | | | |





Report Created: Sat 6 January 2024 17:48 GMT+10

[] Ranking at each section and finish

-:--- No data available at this section

NA No data available



Page 11/13

| Final Bank 40 | Horse/Jockey Name | Granite Prince |
|--|--------------------------------|-------------------|
| Final Rank 10 | Final Rank | 10 |
| Fastest Section Time (Section) 0:08.46 (Overall) | Fastest Section Time (Section) | 0:08.46 (Overall) |
| Top Speed [km/h] (Section) 66.7 (1000m) | Top Speed [km/h] (Section) | 66.7 (1000m) |
| Race State Finished | Race State | Finished |

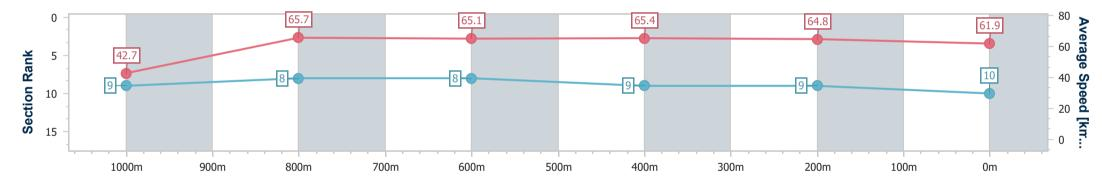
Ipswich QLD Professional 7: GREAT NORTHERN BENCHMARK 78 Handi

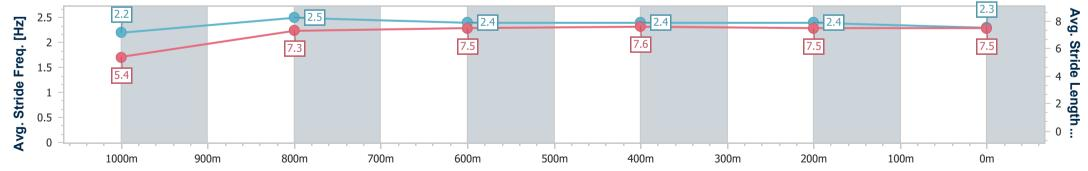
Race 7: GREAT NORTHERN BENCHMARK 78 Handicap -1100m 06 January 2024 - 17:26



Track Rating: Good 4, Weather: Overcast, Rail Position: True

| Section | Overall | 1000m | 800m | 600m | 400m | 200m | | | | |
|------------------------|---------------------------|--------------------------|--------------------------|--------------------------|--------------------------|--------------------------|--|--|--|--|
| Section Times | 1:04.08 [10] (0:08.46) | 0:55.62 [9] (0:10.96) | 0:44.66 [8] (0:11.01) | 0:33.65 [8] (0:10.96) | 0:22.69 [9] (0:11.08) | 0:11.61 [9] (0:11.61) | | | | |
| Average Speed [km/h] | 42.7 | 65.7 | 65.1 | 65.4 | 64.8 | 61.9 | | | | |
| Top Speed [km/h] | 62.3 | 66.7 | 65.9 | 66.5 | 65.6 | 64.1 | | | | |
| Avg. Dist. to Rail [m] | 2.7 | 0.4 | 0.6 | 0.7 | 1.0 | 0.6 | | | | |
| Avg. Stride Freq. [Hz] | 2.2 | 2.5 | 2.4 | 2.4 | 2.4 | 2.3 | | | | |
| Avg. Stride Length [m] | 5.4 | 7.3 | 7.5 | 7.6 | 7.5 | 7.5 | | | | |





Report Created: Sat 6 January 2024 17:48 GMT+10

[] Ranking at each section and finish

-:--- No data available at this section

NA No data available



Page 12/13

| Horse/Jockey Name |
|---------------------------|
| Final Rank |
| Fastest Section Time (Se |
| Top Speed [km/h] (Section |
| Race State |
| |

| orse/Jockey Name | American Saint |
|------------------------------|-------------------|
| nal Rank | 11 |
| stest Section Time (Section) | 0:08.66 (Overall) |
| p Speed [km/h] (Section) | 65.2 (1000m) |
| ice State | Finished |

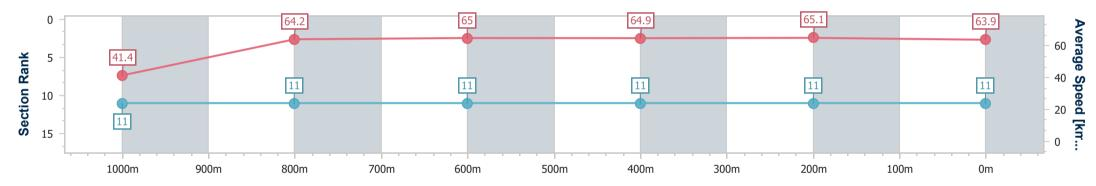
Ipswich QLD Professional Race 7: GREAT NORTHERN BENCHMARK 78 Handicap -

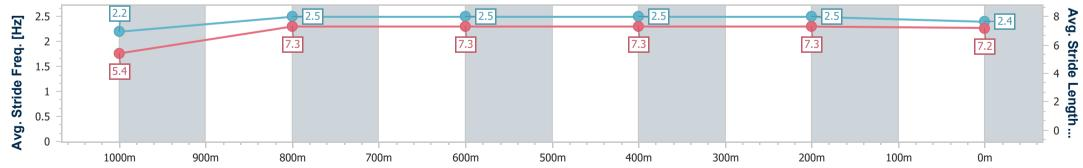
Race 7: GREAT NORTHERN BENCHMARK 78 Handicap -1100m 06 January 2024 - 17:26



Track Rating: Good 4, Weather: Overcast, Rail Position: True

| Section | Overall | 1000m | 800m | 600m | 400m | 200m |
|------------------------|---------------------------|---------------------------|---------------------------|---------------------------|---------------------------|---------------------------|
| Section Times | 1:04.37 [11] (0:08.66) | 0:55.71 [11] (0:11.24) | 0:44.47 [11] (0:11.09) | 0:33.38 [11] (0:11.09) | 0:22.29 [11] (0:11.03) | 0:11.26 [11] (0:11.26) |
| Average Speed [km/h] | 41.4 | 64.2 | 65.0 | 64.9 | 65.1 | 63.9 |
| Top Speed [km/h] | 60.8 | 65.2 | 65.2 | 65.2 | 65.2 | 64.7 |
| Avg. Dist. to Rail [m] | 10.7 | 2.1 | 0.2 | 0.8 | 0.8 | 0.6 |
| Avg. Stride Freq. [Hz] | 2.2 | 2.5 | 2.5 | 2.5 | 2.5 | 2.4 |
| Avg. Stride Length [m] | 5.4 | 7.3 | 7.3 | 7.3 | 7.3 | 7.2 |





Report Created: Sat 6 January 2024 17:48 GMT+10

[] Ranking at each section and finish

-:--- No data available at this section

NA No data available



Page 13/13