

Race 3: COASTLINE BMW iX2 Class 3 Plate - 1000m

27 January 2024 - 13:23



Track Rating: Soft 5, Weather: Fine, Rail Position: +3m Entire

Section Field Times				Overall 0:57.60 (0:13.19)	800m 0:44.41 (0:10.89)	600m 0:33.52 (0:11.24)	400m 0:22.28 (0:10.88)	200m 0:11.40 (0:11.40)		Last 600m 0:33.52			
Rank	TAI	B Horse/Jockey	Barrier	Top Speed [km/h]	Fastest Section						Margin		Distance Travelled [m]
1	6	ISLAND MAGIC	9	69.9	0:10.59	0:57.60 [1]	0:44.01 [7]	0:32.95 [7]	0:21.94 [6]	0:11.35 [5]	0:57.60	0:32.95	
		Ryan Maloney		400m	400m	(0:13.59)	(0:11.06)	(0:11.01)	(0:10.59)	(0:11.35)			
2	2	ORLABENT	4	68.8	0:10.73	0:57.63 [2]	0:44.21 [4]	0:33.33 [4]	0:22.12 [3]	0:11.39 [4]	0.1L	0:33.33	+2
		Andrew Mallyon		800m	400m	(0:13.42)	(0:10.88)	(0:11.21)	(0:10.73)	(0:11.39)			
3	7	PARTY SPIRIT	3	68.1	0:10.87	0:57.72 [3]	0:44.53 [1]	0:33.64 [1]	0:22.38 [2]	0:11.51 [2]	0.5L	0:33.64	-1
		Ben Thompson		800m	400m	(0:13.19)	(0:10.89)	(0:11.26)	(0:10.87)	(0:11.51)			
4	5	THIS IS ONE	1	67.2	0:10.88	0:57.81 [4]	0:44.56 [2]	0:33.59 [2]	0:22.49 [1]	0:11.61 [1]	0.9L	0:33.59	-4
		Jim Byrne		800m	400m	(0:13.25)	(0:10.97)	(0:11.10)	(0:10.88)	(0:11.61)			
5	12	EVERLASTING STARS	7	69.5	0:10.64	0:57.96 [5]	0:44.54 [5]	0:33.68 [3]	0:22.36 [5]	0:11.72 [3]	1.7L	0:33.68	-1
		Tahlia Fenlon		800m	400m	(0:13.42)	(0:10.86)	(0:11.32)	(0:10.64)	(0:11.72)			
6	11	SIX SIDES	2	67.5	0:10.77	0:58.03 [6]	0:44.64 [3]	0:33.65 [5]	0:22.46 [4]	0:11.69 [6]	2L	0:33.65	-2
		Nikita Beriman		800m	400m	(0:13.39)	(0:10.99)	(0:11.19)	(0:10.77)	(0:11.69)			
7	10	DIRTY DANCING	8	67.9	0:10.73	0:58.16 [7]	0:44.41 [8]	0:33.34 [9]	0:22.14 [9]	0:11.41 [8]	2.5L	0:33.34	-1
		Jake Bayliss		400m	400m	(0:13.75)	(0:11.07)	(0:11.20)	(0:10.73)	(0:11.41)			
8	3	REGAL EDITION	5	67.3	0:10.82	0:58.20 [8]	0:44.66 [6]	0:33.67 [6]	0:22.33 [7]	0:11.51 [7]	2.7L	0:33.67	-2
		Justin Huxtable		400m	400m	(0:13.54)	(0:10.99)	(0:11.34)	(0:10.82)	(0:11.51)			
9	8	ROSE OF SHIRAZ	12	68.2	0:10.92	0:58.75 [9]	0:44.97 [9]	0:33.94 [8]	0:22.84 [8]	0:11.92 [9]	5.7L	0:33.94	-1
		Mark Du Plessis		400m	400m	(0:13.78)	(0:11.03)	(0:11.10)	(0:10.92)	(0:11.92)			

Scratched: Secret Statement (#4), Artie Pantz (#9), Kanazawa (#1)

Report Created: Sat 27 January 2024 13:50 GMT+1 (Note: Timing is based on position data)

- [] Ranking at each section and finish
- No data available at this section -0-----

NA No data available SCN Saddle cloth number DNF Did not finish

DNT

Did not track



Page 1/10

Island Magic
1
0:10.59 (400m)
69.9 (400m)
Finished

Race 3: COASTLINE BMW iX2 Class 3 Plate - 1000m 27 January 2024 - 13:23



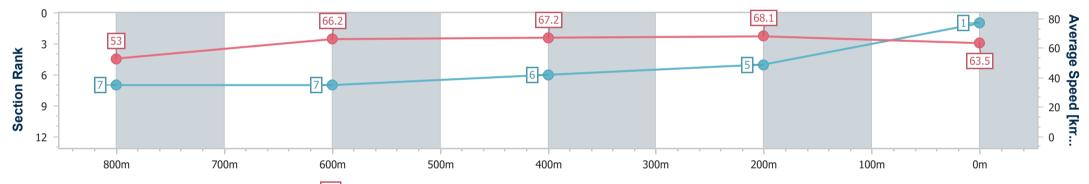
Page 2/10

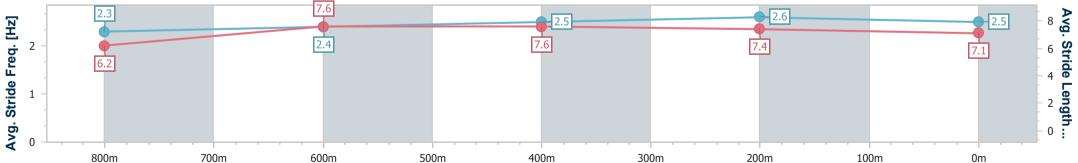
data processed by

Track Rating: Soft 5, Weather: Fine, Rail Position: +3m Entire

Section	Overall	800m	600m	400m	200m
Section Times	0:57.60 [1] (0:13.59)	0:44.01 [7] (0:11.06)	0:32.95 [7] (0:11.01)	0:21.94 [6] (0:10.59)	0:11.35 [5] (0:11.35)
Average Speed [km/h]	53.0	66.2	67.2	68.1	63.5
Top Speed [km/h]	66.4	67.8	68.6	69.9	67.2
Avg. Dist. to Rail [m]	8.2	4.5	4.9	10.4	12.9
Avg. Stride Freq. [Hz]	2.3	2.4	2.5	2.6	2.5
Avg. Stride Length [m]	6.2	7.6	7.6	7.4	7.1

RACING QUEENSLAND





Report Created: Sat 27 January 2024 13:50 GMT+10

[] Ranking at each section and finish

-:--.- No data available at this section

NA No data available

Orlabent
2
0:10.73 (400m)
68.8 (800m)
Finished

Race 3: COASTLINE BMW iX2 Class 3 Plate - 1000m 27 January 2024 - 13:23



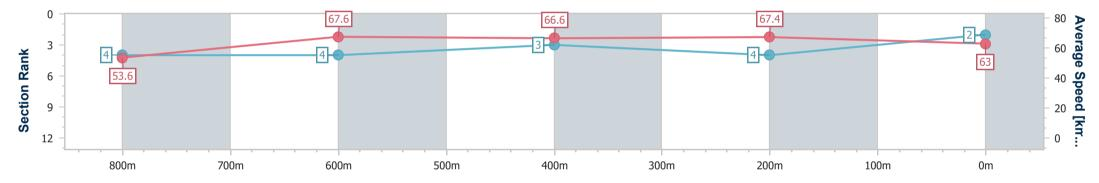
Page 3/10

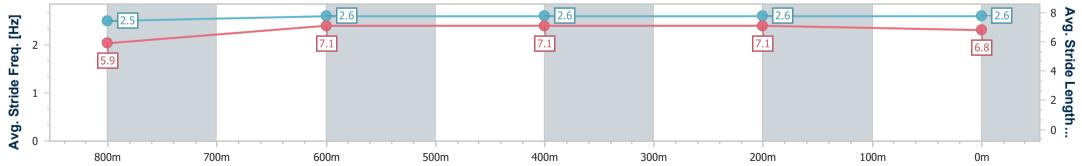
data processed by

Track Rating: Soft 5, Weather: Fine, Rail Position: +3m Entire

Section	Overall	800m	600m	400m	200m
Section Times	0:57.63 [2] (0:13.42)	0:44.21 [4] (0:10.88)	0:33.33 [4] (0:11.21)	0:22.12 [3] (0:10.73)	0:11.39 [4] (0:11.39)
Average Speed [km/h]	53.6	67.6	66.6	67.4	63.0
Top Speed [km/h]	67.3	68.8	67.6	68.0	66.1
Avg. Dist. to Rail [m]	5.6	4.5	6.7	11.0	12.2
Avg. Stride Freq. [Hz]	2.5	2.6	2.6	2.6	2.6
Avg. Stride Length [m]	5.9	7.1	7.1	7.1	6.8

RACING QUEENSLAND





Report Created: Sat 27 January 2024 13:50 GMT+10

[] Ranking at each section and finish

-:--- No data available at this section

NA No data available

Party Spirit
3
0:10.87 (400m)
68.1 (800m)
Finished

Race 3: COASTLINE BMW iX2 Class 3 Plate - 1000m 27 January 2024 - 13:23



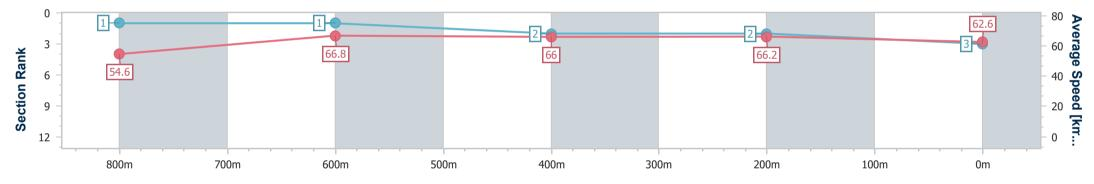
Page 4/10

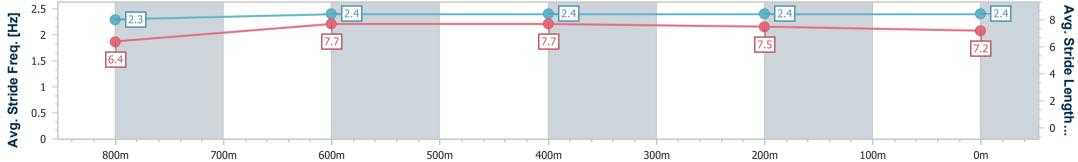
data processed by

Track Rating: Soft 5, Weather: Fine, Rail Position: +3m Entire

Section	Overall	800m	600m	400m	200m
Section Times	0:57.72 [3] (0:13.19)	0:44.53 [1] (0:10.89)	0:33.64 [1] (0:11.26)	0:22.38 [2] (0:10.87)	0:11.51 [2] (0:11.51)
Average Speed [km/h]	54.6	66.8	66.0	66.2	62.6
Top Speed [km/h]	67.4	68.1	67.9	67.8	64.7
Avg. Dist. to Rail [m]	4.8	2.8	5.3	7.9	8.0
Avg. Stride Freq. [Hz]	2.3	2.4	2.4	2.4	2.4
Avg. Stride Length [m]	6.4	7.7	7.7	7.5	7.2

RACING





Report Created: Sat 27 January 2024 13:50 GMT+10

[] Ranking at each section and finish

-:--- No data available at this section

NA No data available

1	

E

Т

Horse/Jockey Name This Is	One
Final Rank 4	
Fastest Section Time (Section) 0:10.88	(400m)
Top Speed [km/h] (Section) 67.2 (8	00m)
Race State Finish	ed

Sunshine Coast QLD Professional

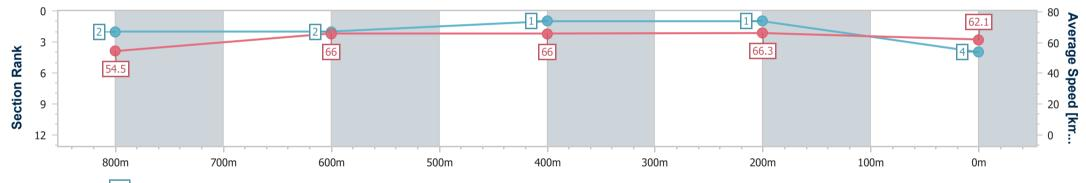
Race 3: COASTLINE BMW iX2 Class 3 Plate - 1000m 27 January 2024 - 13:23

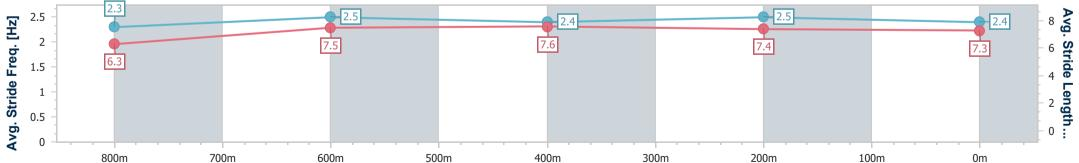


Track Rating: Soft 5, Weather: Fine, Rail Position: +3m Entire

Section	Overall	800m	600m	400m	200m				
Section Times	0:57.81 [4] (0:13.25)	0:44.56 [2] (0:10.97)	0:33.59 [2] (0:11.10)	0:22.49 [1] (0:10.88)	0:11.61 [1] (0:11.61)				
Average Speed [km/h]	54.5	66.0	66.0	66.3	62.1				
Top Speed [km/h]	67.2	67.2	66.5	66.9	64.9				
Avg. Dist. to Rail [m]	2.8	2.8	2.6	5.5	6.0				
Avg. Stride Freq. [Hz]	2.3	2.5	2.4	2.5	2.4				
Avg. Stride Length [m]	6.3	7.5	7.6	7.4	7.3				

RACING GUEENSLAND





Report Created: Sat 27 January 2024 13:50 GMT+10

[] Ranking at each section and finish

-:--- No data available at this section

NA No data available



Page 5/10

E

Т

Horse/Jockey Name	Everlasting Stars
Final Rank	5
Fastest Section Time (Section)	0:10.64 (400m)
Top Speed [km/h] (Section)	69.5 (800m)
Race State	Finished

Sunshine Coast QLD Professional

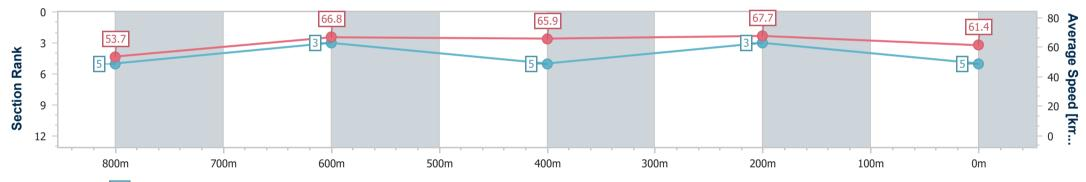
Race 3: COASTLINE BMW iX2 Class 3 Plate - 1000m

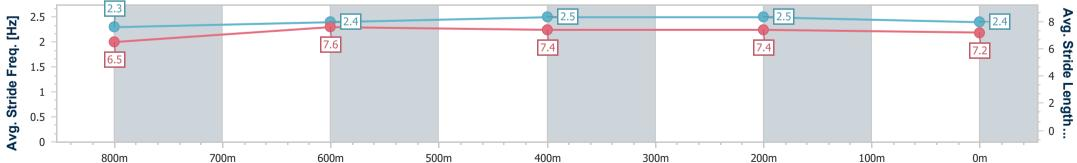


27 January 2024 - 13:23 Track Rating: Soft 5, Weather: Fine, Rail Position: +3m Entire

Section	Overall	800m	600m	400m	200m
Section Times	0:57.96 [5] (0:13.42)	0:44.54 [5] (0:10.86)	0:33.68 [3] (0:11.32)	0:22.36 [5] (0:10.64)	0:11.72 [3] (0:11.72)
Average Speed [km/h]	53.7	66.8	65.9	67.7	61.4
Top Speed [km/h]	69.5	69.5	67.6	68.6	65.5
Avg. Dist. to Rail [m]	4.0	2.2	6.0	6.9	6.9
Avg. Stride Freq. [Hz]	2.3	2.4	2.5	2.5	2.4
Avg. Stride Length [m]	6.5	7.6	7.4	7.4	7.2

RACING GUEENSLAND





Report Created: Sat 27 January 2024 13:50 GMT+10

[] Ranking at each section and finish

-:--- No data available at this section

NA No data available



Page 6/10

Horse/Jockey Name	Six Sides
Final Rank	6
Fastest Section Time (Section)	0:10.77 (400m)
Top Speed [km/h] (Section)	67.5 (800m)
Race State	Finished

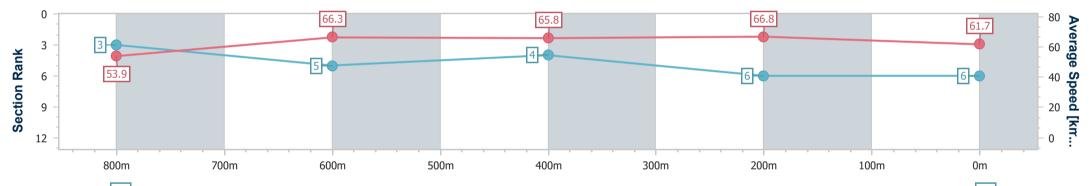
Race 3: COASTLINE BMW iX2 Class 3 Plate - 1000m 27 January 2024 - 13:23

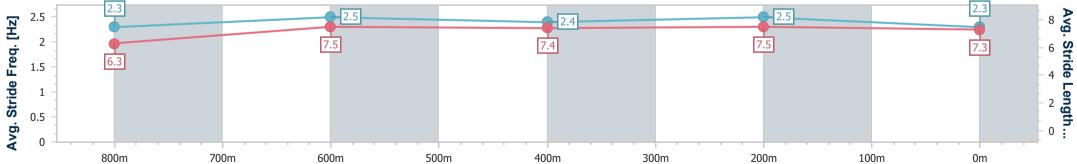


Track Rating: Soft 5, Weather: Fine, Rail Position: +3m Entire

Section	Overall	800m	600m	400m	200m
Section Times	0:58.03 [6] (0:13.39)	0:44.64 [3] (0:10.99)	0:33.65 [5] (0:11.19)	0:22.46 [4] (0:10.77)	0:11.69 [6] (0:11.69)
Average Speed [km/h]	53.9	66.3	65.8	66.8	61.7
Top Speed [km/h]	66.4	67.5	66.8	67.4	65.5
Avg. Dist. to Rail [m]	4.4	2.9	4.0	6.7	8.4
Avg. Stride Freq. [Hz]	2.3	2.5	2.4	2.5	2.3
Avg. Stride Length [m]	6.3	7.5	7.4	7.5	7.3

RACING QUEENSLAND





Report Created: Sat 27 January 2024 13:50 GMT+10

[] Ranking at each section and finish

-:--- No data available at this section

NA No data available



Page 7/10

Horse/Jockey Name	Dirty Dancing
Final Rank	7
Fastest Section Time (Section)	0:10.73 (400m)
Top Speed [km/h] (Section)	67.9 (400m)
Race State	Finished

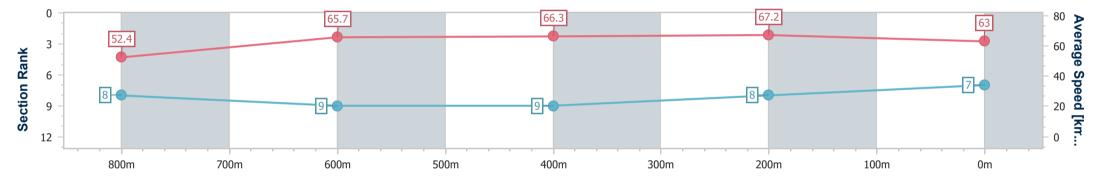
Race 3: COASTLINE BMW iX2 Class 3 Plate - 1000m

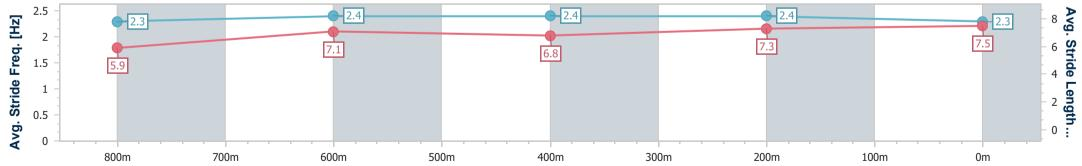


27 January 2024 - 13:23 Track Rating: Soft 5, Weather: Fine, Rail Position: +3m Entire

Section	Overall	800m	600m	400m	200m
Section Times	0:58.16 [7] (0:13.75)	0:44.41 [8] (0:11.07)	0:33.34 [9] (0:11.20)	0:22.14 [9] (0:10.73)	0:11.41 [8] (0:11.41)
Average Speed [km/h]	52.4	65.7	66.3	67.2	63.0
Top Speed [km/h]	64.8	67.0	66.8	67.9	66.3
Avg. Dist. to Rail [m]	7.0	3.0	5.3	8.0	7.9
Avg. Stride Freq. [Hz]	2.3	2.4	2.4	2.4	2.3
Avg. Stride Length [m]	5.9	7.1	6.8	7.3	7.5

RACING GUEENSLAND





Report Created: Sat 27 January 2024 13:50 GMT+10

[] Ranking at each section and finish

-:--- No data available at this section

NA No data available



Page 8/10

Horse/Jockey Name	Regal Edition
Final Rank	8
Fastest Section Time (Section)	0:10.82 (400m)
Top Speed [km/h] (Section)	67.3 (400m)
Race State	Finished

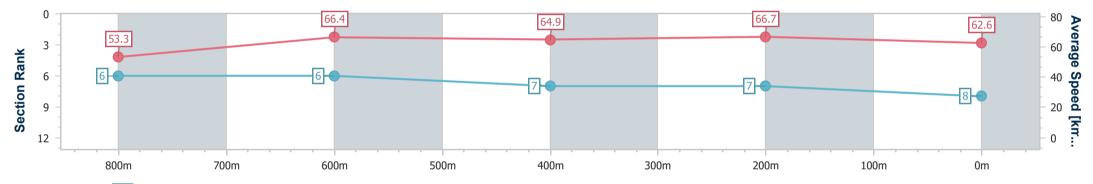
Race 3: COASTLINE BMW iX2 Class 3 Plate - 1000m 27 January 2024 - 13:23

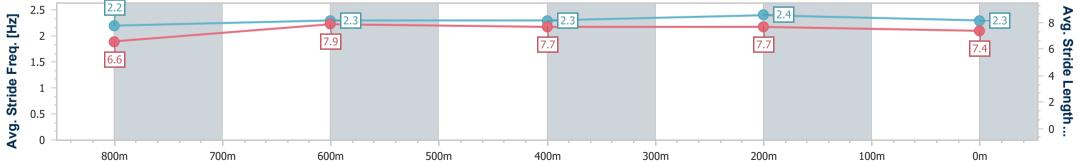


Track Rating: Soft 5, Weather: Fine, Rail Position: +3m Entire

Section	Overall	800m	600m	400m	200m				
Section Times	0:58.20 [8] (0:13.54)	0:44.66 [6] (0:10.99)	0:33.67 [6] (0:11.34)	0:22.33 [7] (0:10.82)	0:11.51 [7] (0:11.51)				
Average Speed [km/h]	53.3	66.4	64.9	66.7	62.6				
Top Speed [km/h]	66.1	67.2	66.8	67.3	65.2				
Avg. Dist. to Rail [m]	5.7	3.4	4.2	7.9	10.5				
Avg. Stride Freq. [Hz]	2.2	2.3	2.3	2.4	2.3				
Avg. Stride Length [m]	6.6	7.9	7.7	7.7	7.4				

RACING GUEENSLAND





Report Created: Sat 27 January 2024 13:50 GMT+10

[] Ranking at each section and finish

-:--- No data available at this section

NA No data available



Page 9/10

Horse/Jockey Name	Rose Of Shiraz
Final Rank	9
Fastest Section Time (Section)	0:10.92 (400m)
Top Speed [km/h] (Section)	68.2 (400m)
Race State	Finished

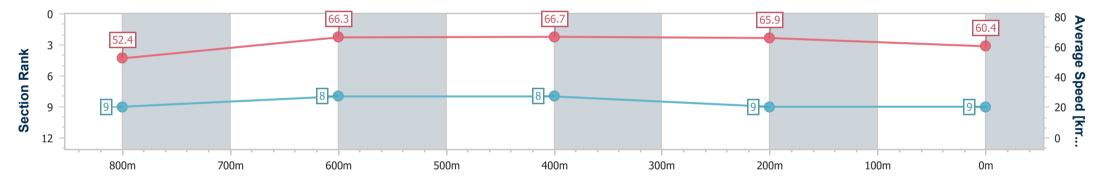
Race 3: COASTLINE BMW iX2 Class 3 Plate - 1000m

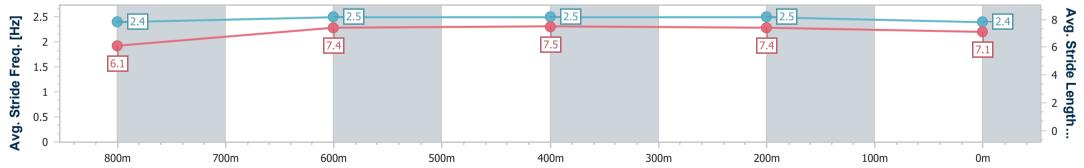


27 January 2024 - 13:23 Track Rating: Soft 5, Weather: Fine, Rail Position: +3m Entire

Section	Overall	800m	600m	400m	200m
Section Times	0:58.75 [9] (0:13.78)	0:44.97 [9] (0:11.03)	0:33.94 [8] (0:11.10)	0:22.84 [8] (0:10.92)	0:11.92 [9] (0:11.92)
Average Speed [km/h]	52.4	66.3	66.7	65.9	60.4
Top Speed [km/h]	65.0	68.0	67.7	68.2	64.5
Avg. Dist. to Rail [m]	10.0	4.2	5.1	7.4	6.0
Avg. Stride Freq. [Hz]	2.4	2.5	2.5	2.5	2.4
Avg. Stride Length [m]	6.1	7.4	7.5	7.4	7.1

RACING GUEENSLAND





Report Created: Sat 27 January 2024 13:50 GMT+10

[] Ranking at each section and finish

-:--- No data available at this section

NA No data available



Page 10/10