

Sunshine Coast QLD Professional

Race 5: COASTLINE BMW XM QTIS Three-Year-Old Handicap - 1000m

27 January 2024 - 14:34



Track Rating: Good 4, Weather: Fine, Rail Position: +3m Entire

Section Field		5				Overall 0:57.00 (0:12.83)	800m 0:44.17 (0:10.75)	600m 0:33.42 (0:11.05)	400m 0:22.37 (0:10.83)	200m 0:11.54 (0:11.54)		Last 600m 0:33.42	
Rank	TAE	3 Horse/Jockey	Barrier	Top Speed [km/h]	Fastest Section						Margin		Distance Travelled [m]
1	6	HIGHBAR	7	69.5	0:10.74	0:57.00 [1]	0:44.17 [1]	0:33.32 [2]	0:22.28 [2]	0:11.54 [1]	0:57.00	0:33.32	
		Mark Du Plessis		Overall	400m	(0:12.83)	(0:10.85)	(0:11.04)	(0:10.74)	(0:11.54)			
2	10	VINDICTA	4	69.2	0:10.78	0:57.31 [2]	0:44.33 [3]	0:33.53 [4]	0:22.43 [4]	0:11.65 [2]	1.8L	0:33.53	-3
		Jake Bayliss		800m	400m	(0:12.98)	(0:10.80)	(0:11.10)	(0:10.78)	(0:11.65)			
3	2	BOSSED UP	6	69.5	0:10.83	0:57.60 [3]	0:44.45 [6]	0:33.62 [6]	0:22.55 [5]	0:11.69 [5]	3.3L	0:33.62	-2
		James Orman		800m	800m	(0:13.15)	(0:10.83)	(0:11.07)	(0:10.86)	(0:11.69)			
4	7	INSTAGOOD	11	69.4	0:10.85	0:57.71 [4]	0:44.41 [8]	0:33.56 [8]	0:22.63 [6]	0:11.60 [7]	3.8L	0:33.56	+4
		Ben Thompson		800m	800m	(0:13.30)	(0:10.85)	(0:10.93)	(0:11.03)	(0:11.60)			
5	9	SPIRIT OF BRODIE	3	69.9	0:10.67	0:57.95 [5]	0:44.87 [4]	0:34.20 [3]	0:23.20 [3]	0:12.12 [3]	5.1L	0:34.20	-6
		Andrew Mallyon		800m	800m	(0:13.08)	(0:10.67)	(0:11.00)	(0:11.08)	(0:12.12)			
6	11	CONSTANT CAFE	8	69.3	0:10.82	0:58.02 [6]	0:44.88 [5]	0:34.06 [5]	0:22.92 [9]	0:11.90 [8]	5.4L	0:34.06	+2
		Jim Byrne		Overall	800m	(0:13.14)	(0:10.82)	(0:11.14)	(0:11.02)	(0:11.90)			
7	8	LADY INVADER	5	72.3	0:10.69	0:58.05 [7]	0:45.16 [2]	0:34.47 [1]	0:23.42 [1]	0:12.22 [4]	5.5L	0:34.47	-5
		Tahlia Fenlon		Overall	800m	(0:12.89)	(0:10.69)	(0:11.05)	(0:11.20)	(0:12.22)			
8	5	MISHANI GANGSTER	10	69.1	0:10.82	0:58.18 [8]	0:44.81 [9]	0:33.99 [9]	0:23.08 [8]	0:12.08 [6]	6.3L	0:33.99	-5
		Samantha Collett		Overall	800m	(0:13.37)	(0:10.82)	(0:10.91)	(0:11.00)	(0:12.08)			
9	1	BEAUTANTES	2	68.6	0:10.77	0:58.43 [9]	0:45.18 [7]	0:34.41 [7]	0:23.35 [7]	0:12.16 [9]	7.6L	0:34.41	-6
		Cejay Graham		800m	800m	(0:13.25)	(0:10.77)	(0:11.06)	(0:11.19)	(0:12.16)			

Scratched: Femme Fatale (#3), Malaboom (#4)

Report Created: Sat 27 January 2024 16:02 GMT+1 (Note: Timing is based on position data)

[] Ranking at each section and finish

-:--- No data available at this section

NA No data available

SCN Saddle cloth number DNF Did not finish

NE Did not init

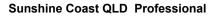
DNT Did not track



Page 1/10

Т

ighbar
10.74 (400m)
9.5 (Overall)
inished



Race 5: COASTLINE BMW XM QTIS Three-Year-Old Handicap - S 1000m



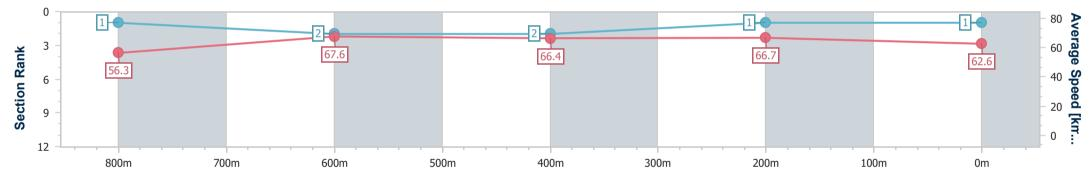
Page 2/10

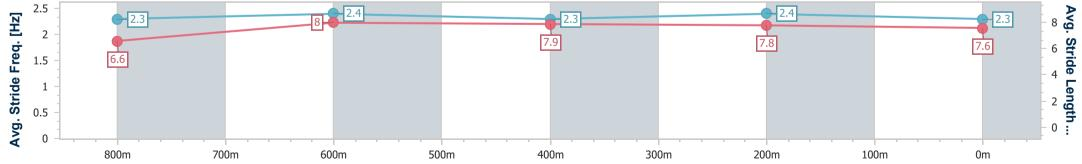
TRIPLESDATA

27 January 2024 - 14:34 Track Rating: Good 4, Weather: Fine, Rail Position: +3m Entire

data processed by

Section	Overall	800m	600m	400m	200m
Section Times	0:57.00 [1] (0:12.83)	0:44.17 [1] (0:10.85)	0:33.32 [2] (0:11.04)	0:22.28 [2] (0:10.74)	0:11.54 [1] (0:11.54)
Average Speed [km/h]	56.3	67.6	66.4	66.7	62.6
Top Speed [km/h]	69.5	69.5	67.8	68.0	66.2
Avg. Dist. to Rail [m]	7.2	4.7	3.0	2.5	2.7
Avg. Stride Freq. [Hz]	2.3	2.4	2.3	2.4	2.3
Avg. Stride Length [m]	6.6	8.0	7.9	7.8	7.6





Report Created: Sat 27 January 2024 16:02 GMT+10

[] Ranking at each section and finish

-:--- No data available at this section

Т

Vindicta
2
0:10.78 (400m)
69.2 (800m)
Finished



Sunshine Coast QLD Professional

Race 5: COASTLINE BMW XM QTIS Three-Year-Old Handicap - S 1000m



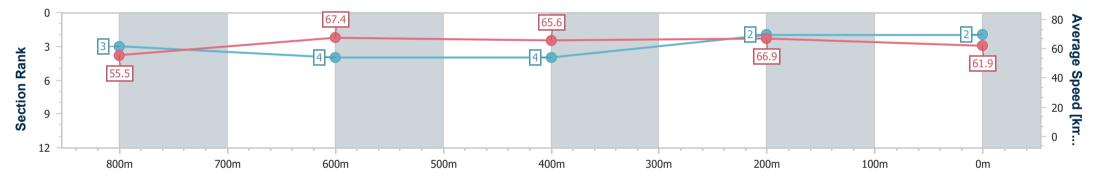
Page 3/10

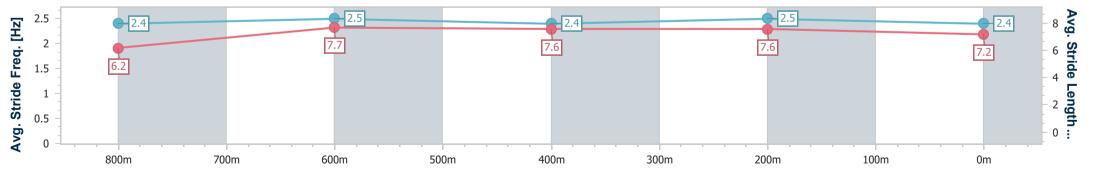
TRIPLESDATA

27 January 2024 - 14:34 Track Rating: Good 4, Weather: Fine, Rail Position: +3m Entire

data processed by

Section	Overall	800m	600m	400m	200m				
Section Times	0:57.31 [2] (0:12.98)	0:44.33 [3] (0:10.80)	0:33.53 [4] (0:11.10)	0:22.43 [4] (0:10.78)	0:11.65 [2] (0:11.65)				
Average Speed [km/h]	55.5	67.4	65.6	66.9	61.9				
Top Speed [km/h]	69.2	69.2	67.1	67.5	65.5				
Avg. Dist. to Rail [m]	4.8	3.4	2.2	5.8	6.8				
Avg. Stride Freq. [Hz]	2.4	2.5	2.4	2.5	2.4				
Avg. Stride Length [m]	6.2	7.7	7.6	7.6	7.2				



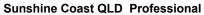


Report Created: Sat 27 January 2024 16:02 GMT+10

[] Ranking at each section and finish

-:--- No data available at this section

Horse/Jockey Name	Bossed Up
Final Rank	3
Fastest Section Time (Section)	0:10.83 (800m)
Top Speed [km/h] (Section)	69.5 (800m)
Race State	Finished

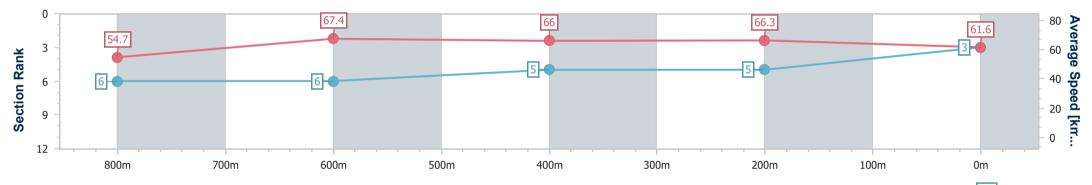


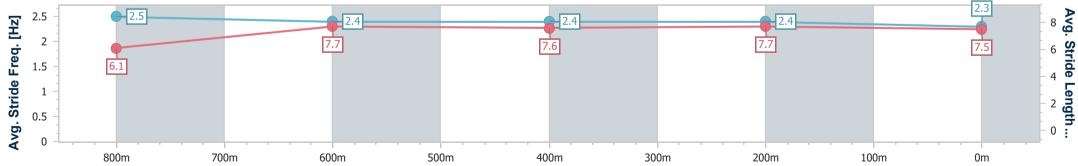
Race 5: COASTLINE BMW XM QTIS Three-Year-Old Handicap - 1000m



27 January 2024 - 14:34 Track Rating: Good 4, Weather: Fine, Rail Position: +3m Entire

Section	Overall	800m	600m	400m	200m				
Section Times	0:57.60 [3] (0:13.15)	0:44.45 [6] (0:10.83)	0:33.62 [6] (0:11.07)	0:22.55 [5] (0:10.86)	0:11.69 [5] (0:11.69)				
Average Speed [km/h]	54.7	67.4	66.0	66.3	61.6				
Top Speed [km/h]	69.4	69.5	68.0	67.4	65.3				
Avg. Dist. to Rail [m]	5.6	3.4	2.5	5.9	6.3				
Avg. Stride Freq. [Hz]	2.5	2.4	2.4	2.4	2.3				
Avg. Stride Length [m]	6.1	7.7	7.6	7.7	7.5				





Report Created: Sat 27 January 2024 16:02 GMT+10

Ranking at each section and finish []

No data available at this section -0----

No data available NA



Page 4/10

Horse/Jockey Name	Instagood
Final Rank	4
Fastest Section Time (Section)	0:10.85 (800m)
Top Speed [km/h] (Section)	69.4 (800m)
Race State	Finished



Sunshine Coast QLD Professional

Race 5: COASTLINE BMW XM QTIS Three-Year-Old Handicap - 1000m



Page 5/10

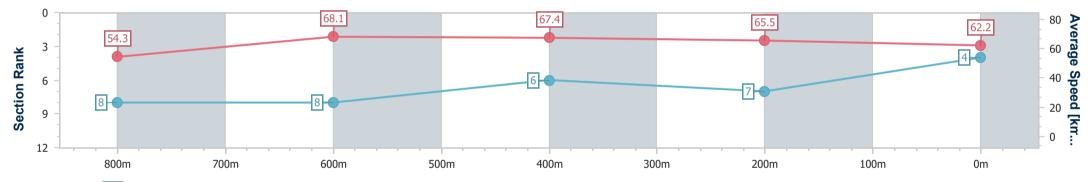
TRIPLESDATA

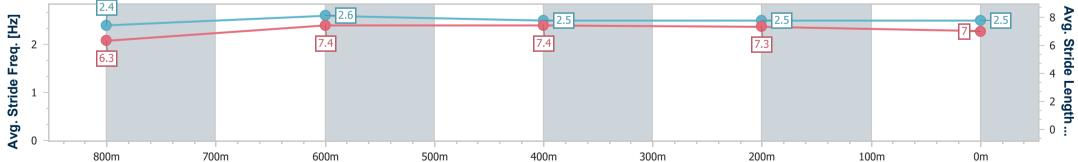
27 January 2024 - 14:34 Track Rating: Good 4, Weather: Fine, Rail Position: +3m Entire

data processed by

(1)

Section	Overall	800m	600m	400m	200m			
Section Times	0:57.71 [4] (0:13.30)	0:44.41 [8] (0:10.85)	0:33.56 [8] (0:10.93)	0:22.63 [6] (0:11.03)	0:11.60 [7] (0:11.60)			
Average Speed [km/h]	54.3	68.1	67.4	65.5	62.2			
Top Speed [km/h]	69.4	69.4	68.9	66.9	64.8			
Avg. Dist. to Rail [m]	10.1	6.8	4.4	7.9	9.9			
Avg. Stride Freq. [Hz]	2.4	2.6	2.5	2.5	2.5			
Avg. Stride Length [m]	6.3	7.4	7.4	7.3	7.0			





Report Created: Sat 27 January 2024 16:02 GMT+10

Ranking at each section and finish []

No data available at this section -0----

No data available NA

Horse/Jockey Name	Spirit Of Brodie
Final Rank	5
Fastest Section Time (Section)	0:10.67 (800m)
Top Speed [km/h] (Section)	69.9 (800m)
Race State	Finished



Sunshine Coast QLD Professional

Race 5: COASTLINE BMW XM QTIS Three-Year-Old Handicap - S 1000m



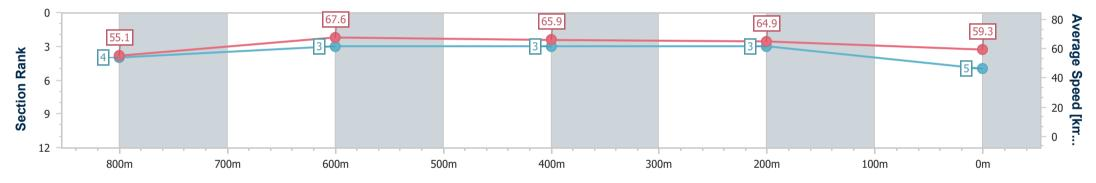
Page 6/10

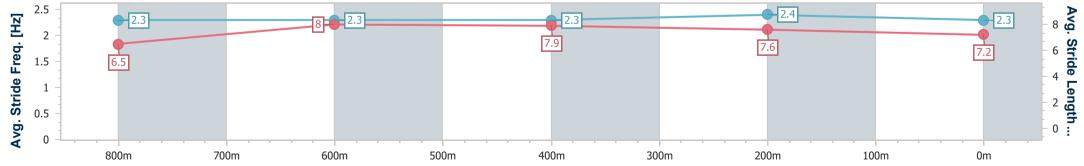
TRIPLESDATA

27 January 2024 - 14:34 Track Rating: Good 4, Weather: Fine, Rail Position: +3m Entire

data processed by

Section	Overall	800m	600m	400m	200m				
Section Times	0:57.95 [5] (0:13.08)	0:44.87 [4] (0:10.67)	0:34.20 [3] (0:11.00)	0:23.20 [3] (0:11.08)	0:12.12 [3] (0:12.12)				
Average Speed [km/h]	55.1	67.6	65.9	64.9	59.3				
Top Speed [km/h]	69.7	69.9	66.9	66.1	63.0				
Avg. Dist. to Rail [m]	3.6	1.7	0.7	2.2	3.3				
Avg. Stride Freq. [Hz]	2.3	2.3	2.3	2.4	2.3				
Avg. Stride Length [m]	6.5	8.0	7.9	7.6	7.2				





Report Created: Sat 27 January 2024 16:02 GMT+10

Ranking at each section and finish []

No data available at this section -0----

No data available NA

Т

Horse/Jockey Name	Constant Cafe
Final Rank	6
Fastest Section Time (Section)	0:10.82 (800m)
Top Speed [km/h] (Section)	69.3 (Overall)
Race State	Finished



Sunshine Coast QLD Professional

Race 5: COASTLINE BMW XM QTIS Three-Year-Old Handicap - 1000m



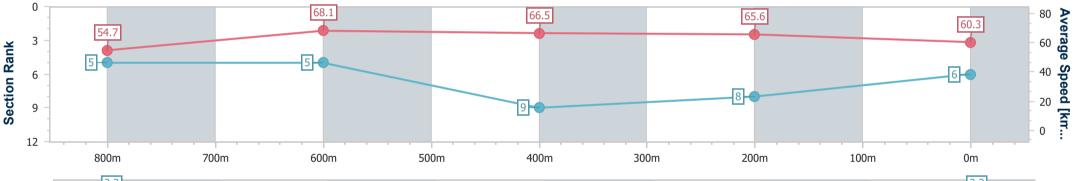
Page 7/10

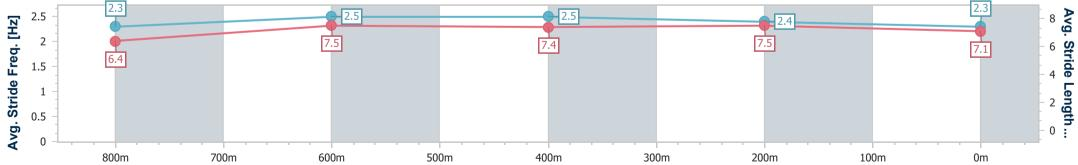
TRIPLESDATA

27 January 2024 - 14:34 Track Rating: Good 4, Weather: Fine, Rail Position: +3m Entire

data processed by

Section	Overall	800m	600m	400m	200m				
Section Times	0:58.02 [6] (0:13.14)	0:44.88 [5] (0:10.82)	0:34.06 [5] (0:11.14)	0:22.92 [9] (0:11.02)	0:11.90 [8] (0:11.90)				
Average Speed [km/h]	54.7	68.1	66.5	65.6	60.3				
Top Speed [km/h]	69.3	69.1	68.7	66.1	64.6				
Avg. Dist. to Rail [m]	7.5	5.3	5.1	8.8	8.6				
Avg. Stride Freq. [Hz]	2.3	2.5	2.5	2.4	2.3				
Avg. Stride Length [m]	6.4	7.5	7.4	7.5	7.1				





Report Created: Sat 27 January 2024 16:02 GMT+10

[] Ranking at each section and finish

-:--- No data available at this section

Horse/Jockey Name	Lady Invader
Final Rank	7
Fastest Section Time (Section)	0:10.69 (800m)
Top Speed [km/h] (Section)	72.3 (Overall)
Race State	Finished



Sunshine Coast QLD Professional

Race 5: COASTLINE BMW XM QTIS Three-Year-Old Handicap - S 1000m



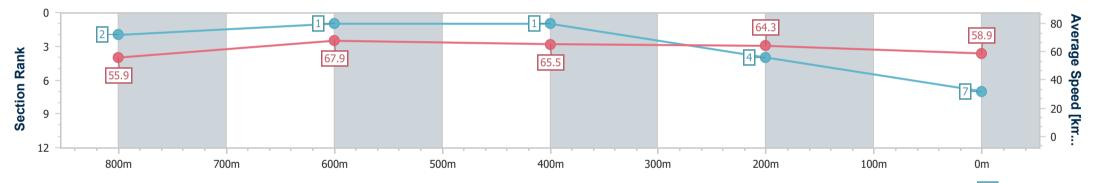
Page 8/10

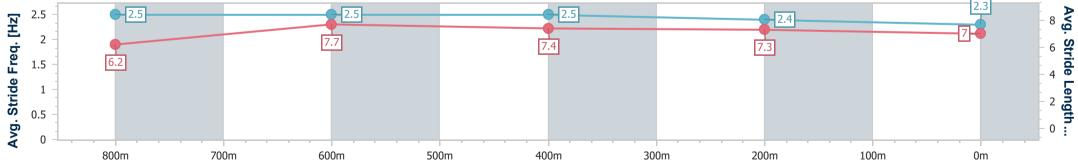
TRIPLESDATA

27 January 2024 - 14:34 Track Rating: Good 4, Weather: Fine, Rail Position: +3m Entire

data processed by

Section	Overall	800m	600m	400m	200m
Section Times	0:58.05 [7] (0:12.89)	0:45.16 [2] (0:10.69)	0:34.47 [1] (0:11.05)	0:23.42 [1] (0:11.20)	0:12.22 [4] (0:12.22)
Average Speed [km/h]	55.9	67.9	65.5	64.3	58.9
Top Speed [km/h]	72.3	71.6	67.1	66.3	63.6
Avg. Dist. to Rail [m]	4.7	2.4	1.0	1.8	3.7
Avg. Stride Freq. [Hz]	2.5	2.5	2.5	2.4	2.3
Avg. Stride Length [m]	6.2	7.7	7.4	7.3	7.0





Report Created: Sat 27 January 2024 16:02 GMT+10

Ranking at each section and finish []

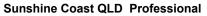
No data available at this section -0----

No data available NA

1	

Horse/Jockey Name	Mishani Gangster
Final Rank	8
Fastest Section Time (Section)	0:10.82 (800m)
Top Speed [km/h] (Section)	69.1 (Overall)
Race State	Finished



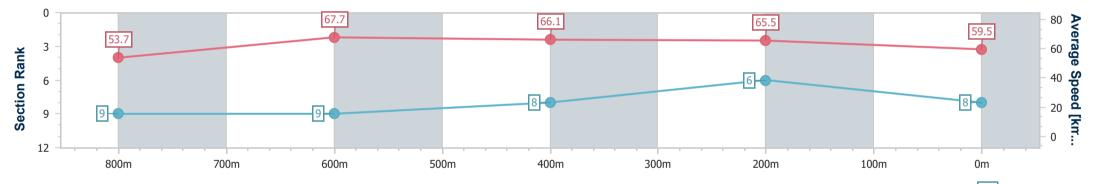


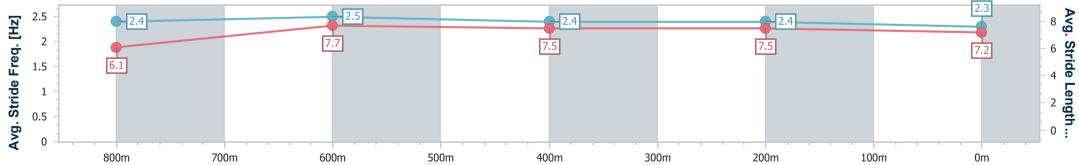
Race 5: COASTLINE BMW XM QTIS Three-Year-Old Handicap - 1000m



27 January 2024 - 14:34 Track Rating: Good 4, Weather: Fine, Rail Position: +3m Entire

	Section	Overall	800m	600m	400m	200m				
	Section Times	0:58.18 [8] (0:13.37)	0:44.81 [9] (0:10.82)	0:33.99 [9] (0:10.91)	0:23.08 [8] (0:11.00)	0:12.08 [6] (0:12.08)				
	Average Speed [km/h]	53.7	67.7	66.1	65.5	59.5				
	Top Speed [km/h]	69.1	69.0	68.0	66.9	62.4				
	Avg. Dist. to Rail [m]	8.5	4.4	0.6	2.9	5.1				
	Avg. Stride Freq. [Hz]	2.4	2.5	2.4	2.4	2.3				
	Avg. Stride Length [m]	6.1	7.7	7.5	7.5	7.2				





Report Created: Sat 27 January 2024 16:02 GMT+10

Ranking at each section and finish []

No data available at this section -0----

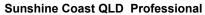
No data available NA



Page 9/10

Т

Beautantes						
9						
0:10.77 (800m)						
68.6 (800m)						
Finished						



Race 5: COASTLINE BMW XM QTIS Three-Year-Old Handicap - S 1000m



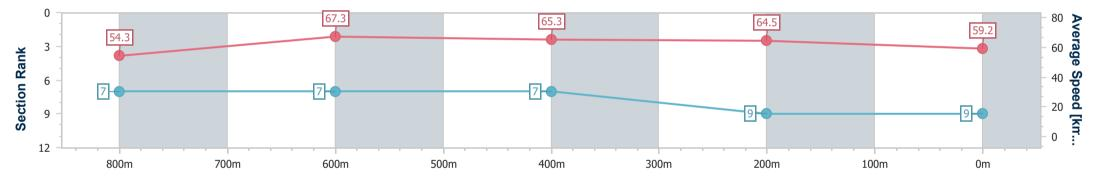
Page 10/10

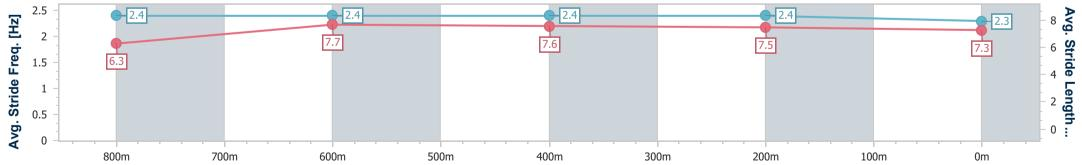
TRIPLESDATA

27 January 2024 - 14:34 Track Rating: Good 4, Weather: Fine, Rail Position: +3m Entire

data processed by

Section	Overall	800m	600m	400m	200m				
Section Times	0:58.43 [9] (0:13.25)	0:45.18 [7] (0:10.77)	0:34.41 [7] (0:11.06)	0:23.35 [7] (0:11.19)	0:12.16 [9] (0:12.16)				
Average Speed [km/h]	54.3	67.3	65.3	64.5	59.2				
Top Speed [km/h]	68.0	68.6	67.3	65.7	62.3				
Avg. Dist. to Rail [m]	2.4	1.2	1.0	2.8	4.4				
Avg. Stride Freq. [Hz]	2.4	2.4	2.4	2.4	2.3				
Avg. Stride Length [m]	6.3	7.7	7.6	7.5	7.3				





Report Created: Sat 27 January 2024 16:02 GMT+10

[] Ranking at each section and finish

-:--- No data available at this section