

Race 10: COASTLINE BMW 4 BENCHMARK 68 Handicap - 1400m



27 January 2024 - 17:50

Track Rating: Good 4, Weather: Fine, Rail Position: +3m Entire

Section Field		s				Overall 1:24.23 (0:13.55)	1200m 1:10.68 (0:11.50)	1000m 0:59.18 (0:11.48)	800m 0:47.70 (0:11.96)	600m 0:35.74 (0:11.93)	400m 0:23.81 (0:11.42)	Last 600m 0:35.74	
Rank	TAE	3 Horse/Jockey	Barrier	Top Speed [km/h]	Fastest Section								Distance Travelled [m]
1	9	CORFE CASTLE	14	65.3	0:11.42	1:24.23 [1]	1:10.65 [2]	0:59.11 [2]	0:47.38 [3]	0:35.47 [4]	0:23.81 [1]	0:35.47	
		Cejay Graham		Overall	400m	(0:13.58)	(0:11.54)	(0:11.73)	(0:11.91)	(0:11.66)	(0:11.42)		
2	17	O'MISS BEHAVING	16	65.1	0:11.37	1:24.32 [2]	1:09.90 [12]	0:58.32 [11]	0:46.48 [11]	0:34.97 [8]	0:23.49 [7]	0:34.97	-6
		James Orman		400m	400m	(0:14.42)	(0:11.58)	(0:11.84)	(0:11.51)	(0:11.48)	(0:11.37)		
3	14	COSMIC GOSSIP	3	65.8	0:11.41	1:24.49 [3]	1:10.62 [4]	0:59.21 [4]	0:47.63 [4]	0:35.78 [3]	0:24.06 [2]	0:35.78	-2
		Andrew Mallyon		Overall	1200m	(0:13.87)	(0:11.41)	(0:11.58)	(0:11.85)	(0:11.72)	(0:11.56)		
4	1	SCANTOON	13	65.7	0:11.48	1:24.52 [4]	1:10.97 [1]	0:59.47 [1]	0:47.99 [1]	0:36.03 [1]	0:24.05 [3]	0:36.03	+4
		Tahlia Fenlon		Overall	1000m	(0:13.55)	(0:11.50)	(0:11.48)	(0:11.96)	(0:11.98)	(0:11.49)		
5	12	CHARLIE'S CASE	5	64.7	0:11.54	1:24.60 [5]	1:10.48 [8]	0:58.93 [8]	0:46.96 [8]	0:35.25 [8]	0:23.71 [9]	0:35.25	-1
		Mark Du Plessis		1200m	600m	(0:14.12)	(0:11.55)	(0:11.97)	(0:11.71)	(0:11.54)	(0:11.54)		
6	21	LADY LE DA	8	64.8	0:11.51	1:24.65 [6]	1:10.53 [9]	0:58.80 [9]	0:46.88 [9]	0:35.05 [12]	0:23.48 [13]	0:35.05	+0
		Jim Byrne		600m	400m	(0:14.12)	(0:11.73)	(0:11.92)	(0:11.83)	(0:11.57)	(0:11.51)		
7	22	TIME TO TESTIFY	9	64.6	0:11.38	1:24.73 [7]	1:10.44 [10]	0:58.78 [10]	0:46.95 [10]	0:35.17 [11]	0:23.67 [11]	0:35.17	+2
		Michael Rodd		600m	400m	(0:14.29)	(0:11.66)	(0:11.83)	(0:11.78)	(0:11.50)	(0:11.38)		
8	19	DOLLAR DOLLAR	17	64.8	0:11.23	1:24.79 [8]	1:10.29 [14]	0:58.65 [12]	0:46.70 [15]	0:34.95 [15]	0:23.47 [15]	0:34.95	-3
		Ryan Wiggins		400m	400m	(0:14.50)	(0:11.64)	(0:11.95)	(0:11.75)	(0:11.48)	(0:11.23)		
9	3	GRECIAN LASS	7	65.0	0:11.53	1:24.81 [9]	1:10.91 [6]	0:59.22 [6]	0:47.48 [6]	0:35.67 [7]	0:24.14 [5]	0:35.67	+2
		Matthew Palmer		1000m	600m	(0:13.90)	(0:11.69)	(0:11.74)	(0:11.81)	(0:11.53)	(0:11.67)		
10	2	ZHUANG SHI	21	64.3	0:11.41	1:25.01 [10]	1:10.51 [13]	0:58.78 [15]	0:46.93 [14]	0:35.21 [14]	0:23.74 [14]	0:35.21	+2
		Ryan Maloney		400m	400m	(0:14.50)	(0:11.73)	(0:11.85)	(0:11.72)	(0:11.47)	(0:11.41)		

Scratched: Soobpurb Dancer (#23), Sizzling Gal (#16), Majorelle (#7), Bandit (#5), Perfect Encounter (#11), Last Chance Saloon (#13), The Catch (#4), Boom Shot (#8)

Report Created: Sat 27 January 2024 18:16 GMT+1 (Note: Timing is based on position data)

[] Ranking at each section and finish .:-..- No data available at this section

NA No data available

SCN Saddle cloth number
DNF Did not finish
DNT Did not track





Race 10: COASTLINE BMW 4 BENCHMARK 68 Handicap - 1400m



27 January 2024 - 17:50

Track Rating: Good 4, Weather: Fine, Rail Position: +3m Entire

Sectio Field 1		3				Overall 1:24.23 (0:13.55)	1200m 1:10.68 (0:11.50)	1000m 0:59.18 (0:11.48)	800m 0:47.70 (0:11.96)	600m 0:35.74 (0:11.93)	400m 0:23.81 (0:11.42)	Last 600m 0:35.74	
Rank	TAB	B Horse/Jockey	Barrier	Top Speed [km/h]	Fastest Section								Distance Travelled [m]
11	10	MISHANI MISSILE	12	64.8	0:11.35	1:25.18 [11]	1:10.78 [11]	0:59.01 [14]	0:47.17 [13]	0:35.47 [13]	0:24.12 [12]	0:35.47	+2
		Ben Thompson		600m	600m	(0:14.40)	(0:11.77)	(0:11.84)	(0:11.70)	(0:11.35)	(0:11.53)		
12	15	JUBAI PRIDE	22	65.5	0:11.34	1:25.31 [12]	1:10.50 [15]	0:59.16 [13]	0:47.35 [12]	0:35.82 [10]	0:24.26 [10]	0:35.82	-3
		Martin Harley		1200m	1200m	(0:14.81)	(0:11.34)	(0:11.81)	(0:11.53)	(0:11.56)	(0:11.59)		
13	20	WHISTLING SPIRIT	6	65.7	0:11.34	1:25.37 [13]	1:11.53 [3]	1:00.19 [3]	0:48.79 [2]	0:36.82 [2]	0:24.90 [4]	0:36.82	+1
		Michael Cahill		1000m	1200m	(0:13.84)	(0:11.34)	(0:11.40)	(0:11.97)	(0:11.92)	(0:11.83)		
14	6	HADOUKEN	4	64.2	0:11.53	1:26.02 [14]	1:12.15 [5]	1:00.62 [5]	0:48.69 [5]	0:36.91 [6]	0:25.29 [6]	0:36.91	+1
		Kyle Wilson-Taylor		1200m	1200m	(0:13.87)	(0:11.53)	(0:11.93)	(0:11.78)	(0:11.62)	(0:11.72)		
15	18	RIVIERA BLUE	1	64.1	0:11.52	1:26.28 [15]	1:12.18 [7]	1:00.66 [7]	0:48.87 [7]	0:37.19 [5]	0:25.42 [8]	0:37.19	-3
		Justin Huxtable		Overall	1200m	(0:14.10)	(0:11.52)	(0:11.79)	(0:11.68)	(0:11.77)	(0:11.66)		

Scratched: Soobpurb Dancer (#23), Sizzling Gal (#16), Majorelle (#7), Bandit (#5), Perfect Encounter (#11), Last Chance Saloon (#13), The Catch (#4), Boom Shot (#8)





No data available

SCN Saddle cloth number DNF Did not finish DNT Did not track





Race 10: COASTLINE BMW 4 BENCHMARK 68 Handicap - 1400m



27 January 2024 - 17:50

Track Rating: Good 4, Weather: Fine, Rail Position: +3m Entire

Section Field		5				200m 0:12.39 (0:12.39)			Last 600i 0:35.74	n
Rank	TAE	B Horse/Jockey	Barrier	Top Speed [km/h]	Fastest Section		Margin			Distance Travelled [m]
1	9	CORFE CASTLE	14	65.3	0:11.42	0:12.39 [1]	1:24.23		0:35.47	
		Cejay Graham		Overall	400m	(0:12.39)				
2	17	O'MISS BEHAVING	16	65.1	0:11.37	0:12.12 [4]	0.4L		0:34.97	-6
		James Orman		400m	400m	(0:12.12)				
3	14	COSMIC GOSSIP	3	65.8	0:11.41	0:12.50 [3]	1.2L		0:35.78	-2
		Andrew Mallyon		Overall	1200m	(0:12.50)				
4	1	SCANTOON	13	65.7	0:11.48	0:12.56 [2]	1.4L		0:36.03	+4
		Tahlia Fenlon		Overall	1000m	(0:12.56)				
5	12	CHARLIE'S CASE	5	64.7	0:11.54	0:12.17 [7]	1.7L		0:35.25	-1
		Mark Du Plessis		1200m	600m	(0:12.17)				
6	21	LADY LE DA	8	64.8	0:11.51	0:11.97 [14]	1.9L		0:35.05	+0
		Jim Byrne		600m	400m	(0:11.97)				
7	22	TIME TO TESTIFY	9	64.6	0:11.38	0:12.29 [8]	2.3L		0:35.17	+2
		Michael Rodd		600m	400m	(0:12.29)				
8	19	DOLLAR DOLLAR	17	64.8	0:11.23	0:12.24 [11]	2.5L		0:34.95	-3
		Ryan Wiggins		400m	400m	(0:12.24)				
9	3	GRECIAN LASS	7	65.0	0:11.53	0:12.47 [6]	2.6L		0:35.67	+2
		Matthew Palmer		1000m	600m	(0:12.47)				
10	2	ZHUANG SHI	21	64.3	0:11.41	0:12.33 [14]	3.6L		0:35.21	+2
		Ryan Maloney		400m	400m	(0:12.33)				

Scratched: Soobpurb Dancer (#23), Sizzling Gal (#16), Majorelle (#7), Bandit (#5), Perfect Encounter (#11), Last Chance Saloon (#13), The Catch (#4), Boom Shot (#8)

Report Created: Sat 27 January 2024 18:16 GMT+1 (Note: Timing is based on position data)

[] Ranking at each section and finish .:-..- No data available at this section

NA No data available

SCN Saddle cloth number
DNF Did not finish
DNT Did not track





Race 10: COASTLINE BMW 4 BENCHMARK 68 Handicap - 1400m



27 January 2024 - 17:50

Track Rating: Good 4, Weather: Fine, Rail Position: +3m Entire

Section Field		;				200m 0:12.39 (0:12.39)			Last 600m 0:35.74	
Rank	TAB	Horse/Jockey	Barrier	Top Speed [km/h]	Fastest Section		Margin			Distance Travelled [m]
11	10	MISHANI MISSILE	12	64.8	0:11.35	0:12.59 [12]	4.4L		0:35.47	+2
		Ben Thompson		600m	600m	(0:12.59)				
12	15	JUBAI PRIDE	22	65.5	0:11.34	0:12.67 [13]	5.2L		0:35.82	-3
		Martin Harley		1200m	1200m	(0:12.67)				
13	20	WHISTLING SPIRIT	6	65.7	0:11.34	0:13.07 [5]	5.4L		0:36.82	+1
		Michael Cahill		1000m	1200m	(0:13.07)				
14	6	HADOUKEN	4	64.2	0:11.53	0:13.57 [9]	9.2L		0:36.91	+1
		Kyle Wilson-Taylor		1200m	1200m	(0:13.57)				
15	18	RIVIERA BLUE	1	64.1	0:11.52	0:13.76 [10]	10.7L		0:37.19	-3
		Justin Huxtable		Overall	1200m	(0:13.76)				

Scratched: Soobpurb Dancer (#23), Sizzling Gal (#16), Majorelle (#7), Bandit (#5), Perfect Encounter (#11), Last Chance Saloon (#13), The Catch (#4), Boom Shot (#8)







Horse/Jockey Name	Corfe Castle
Final Rank	1
Fastest Section Time (Section)	0:11.42 (400m)
Top Speed [km/h] (Section)	65.3 (Overall)
Race State	Finished



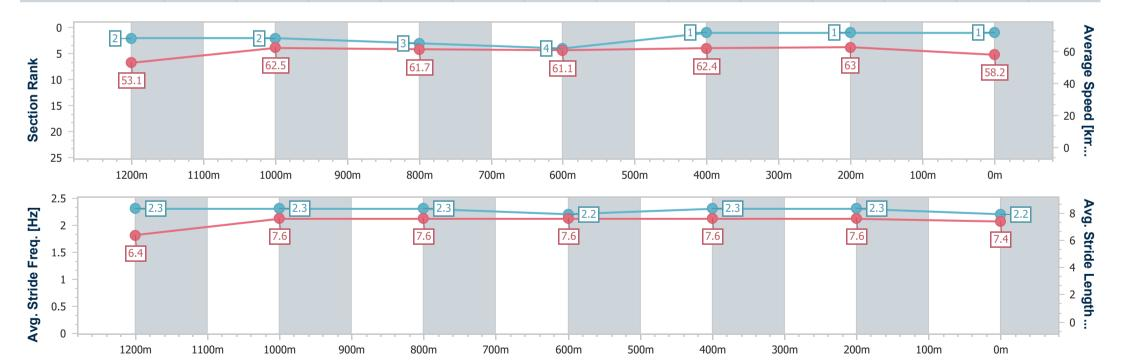
Race 10: COASTLINE BMW 4 BENCHMARK 68 Handicap - 1400m



27 January 2024 - 17:50

Track Rating: Good 4, Weather: Fine, Rail Position: +3m Entire

Section	Overall	1200m	1000m	800m	600m	400m	200m
Section Times	1:24.23 [1] (0:13.58)	1:10.65 [2] (0:11.54)	0:59.11 [2] (0:11.73)	0:47.38 [3] (0:11.91)	0:35.47 [4] (0:11.66)	0:23.81 [1] (0:11.42)	0:12.39 [1] (0:12.39)
Average Speed [km/h]	53.1	62.5	61.7	61.1	62.4	63.0	58.2
Top Speed [km/h]	65.3	64.4	63.1	61.2	63.6	64.2	61.1
Avg. Dist. to Rail [m]	11.6	4.0	3.4	1.3	1.8	5.7	5.7
Avg. Stride Freq. [Hz]	2.3	2.3	2.3	2.2	2.3	2.3	2.2
Avg. Stride Length [m]	6.4	7.6	7.6	7.6	7.6	7.6	7.4



Report Created: Sat 27 January 2024 18:16 GMT+10

[] Ranking at each section and finish

-:--- No data available at this section

NA No data available



Page 5/19



Horse/Jockey Name O'miss Behaving Final Rank 2 Fastest Section Time (Section) Top Speed [km/h] (Section) 65.1 (400m) Race State Finished



Sunshine Coast QLD Professional

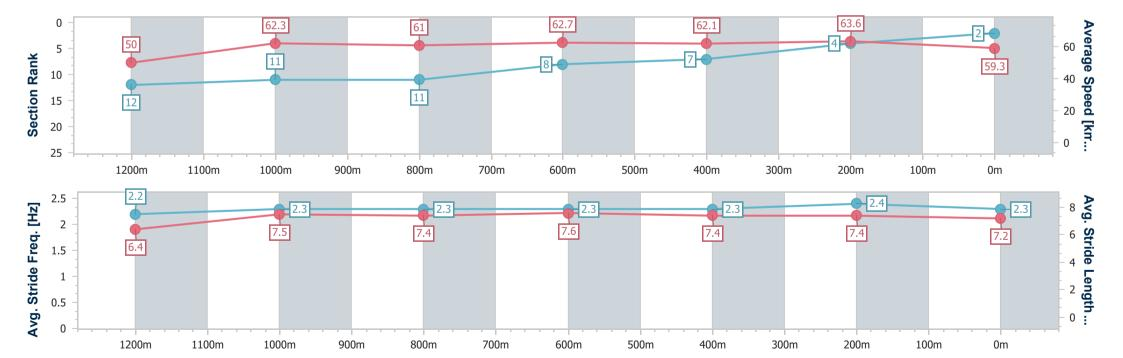
Race 10: COASTLINE BMW 4 BENCHMARK 68 Handicap - 1400m



27 January 2024 - 17:50

Track Rating: Good 4, Weather: Fine, Rail Position: +3m Entire

Section	Overall	1200m	1000m	800m	600m	400m	200m
Section	Overall	1200111	1000111	800111	000111	400111	200111
Section Times	1:24.32 [2] (0:14.42)	1:09.90 [12] (0:11.58)	0:58.32 [11] (0:11.84)	0:46.48 [11] (0:11.51)	0:34.97 [8] (0:11.48)	0:23.49 [7] (0:11.37)	0:12.12 [4] (0:12.12)
Average Speed [km/h]	50.0	62.3	61.0	62.7	62.1	63.6	59.3
Top Speed [km/h]	63.2	63.9	62.3	63.7	63.3	65.1	62.7
Avg. Dist. to Rail [m]	9.2	2.7	2.5	0.9	1.3	1.3	0.7
Avg. Stride Freq. [Hz]	2.2	2.3	2.3	2.3	2.3	2.4	2.3
Avg. Stride Length [m]	6.4	7.5	7.4	7.6	7.4	7.4	7.2



Report Created: Sat 27 January 2024 18:16 GMT+10

[] Ranking at each section and finish

-:--- No data available at this section

NA No data available



Page 6/19



Horse/Jockey Name Cosmic Gossip Final Rank 3 Fastest Section Time (Section) Top Speed [km/h] (Section) Race State Cosmic Gossip 0:11.41 (1200m) Finished



Sunshine Coast QLD Professional

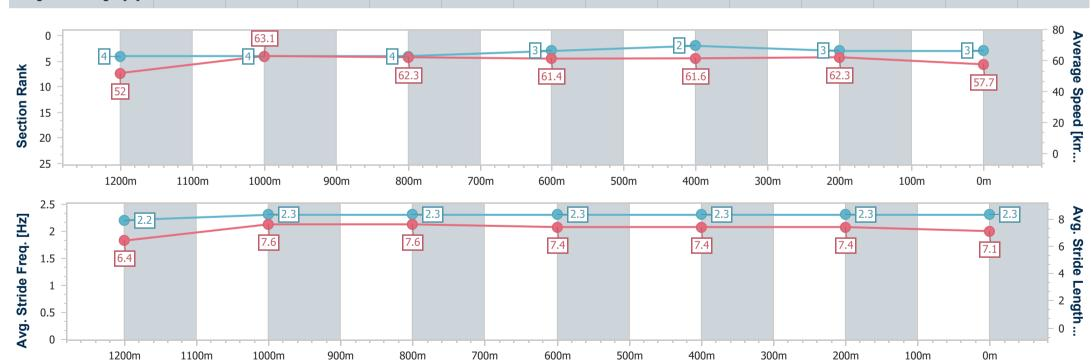
Race 10: COASTLINE BMW 4 BENCHMARK 68 Handicap - 1400m



27 January 2024 - 17:50

Track Rating: Good 4, Weather: Fine, Rail Position: +3m Entire

Section	Overall	1200m	1000m	800m	600m	400m	200m
Section Times	1:24.49 [3] (0:13.87)	1:10.62 [4] (0:11.41)	0:59.21 [4] (0:11.58)	0:47.63 [4] (0:11.85)	0:35.78 [3] (0:11.72)	0:24.06 [2] (0:11.56)	0:12.50 [3] (0:12.50)
Average Speed [km/h]	52.0	63.1	62.3	61.4	61.6	62.3	57.7
Top Speed [km/h]	65.8	65.3	63.1	62.2	63.4	63.5	60.4
Avg. Dist. to Rail [m]	4.5	2.5	2.0	1.2	0.8	3.9	4.3
Avg. Stride Freq. [Hz]	2.2	2.3	2.3	2.3	2.3	2.3	2.3
Avg. Stride Length [m]	6.4	7.6	7.6	7.4	7.4	7.4	7.1



Report Created: Sat 27 January 2024 18:16 GMT+10

[] Ranking at each section and finish

-:--.- No data available at this section

NA No data available



Page 7/19



Horse/Jockey Name Scantoon Final Rank 4 Fastest Section Time (Section) 0:11.48 (1000m) Top Speed [km/h] (Section) 65.7 (Overall) Race State Finished



Sunshine Coast QLD Professional

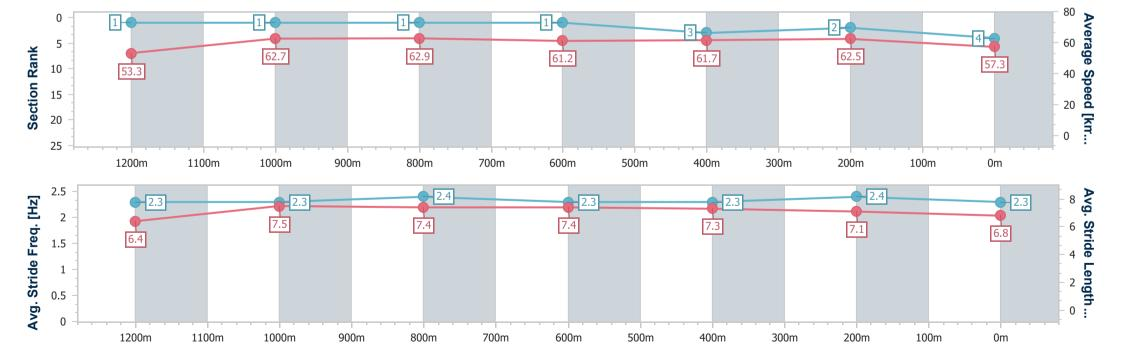
Race 10: COASTLINE BMW 4 BENCHMARK 68 Handicap - 1400m



27 January 2024 - 17:50

Track Rating: Good 4, Weather: Fine, Rail Position: +3m Entire

Section	Overall	1200m	1000m	800m	600m	400m	200m
Section Times	1:24.52 [4] (0:13.55)	1:10.97 [1] (0:11.50)	0:59.47 [1] (0:11.48)	0:47.99 [1] (0:11.96)	0:36.03 [1] (0:11.98)	0:24.05 [3] (0:11.49)	0:12.56 [2] (0:12.56)
Average Speed [km/h]	53.3	62.7	62.9	61.2	61.7	62.5	57.3
Top Speed [km/h]	65.7	64.9	64.4	61.8	62.7	64.1	61.2
Avg. Dist. to Rail [m]	10.7	3.5	2.1	3.0	3.9	6.7	6.7
Avg. Stride Freq. [Hz]	2.3	2.3	2.4	2.3	2.3	2.4	2.3
Avg. Stride Length [m]	6.4	7.5	7.4	7.4	7.3	7.1	6.8



Report Created: Sat 27 January 2024 18:16 GMT+10

[] Ranking at each section and finish

-:--- No data available at this section

NA No data available



Page 8/19



Horse/Jockey Name	Charlie's Case
Final Rank	5
Fastest Section Time (Section)	0:11.54 (600m)
Top Speed [km/h] (Section)	64.7 (1200m)
Race State	Finished

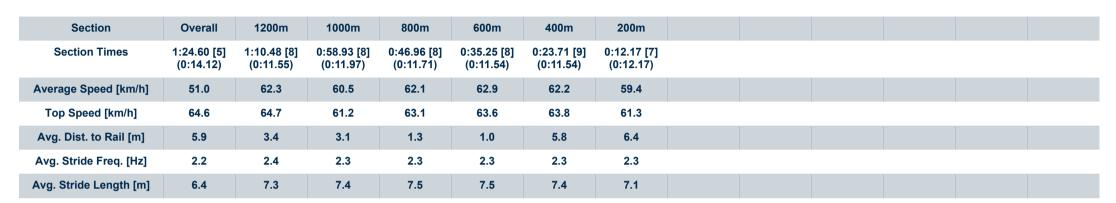


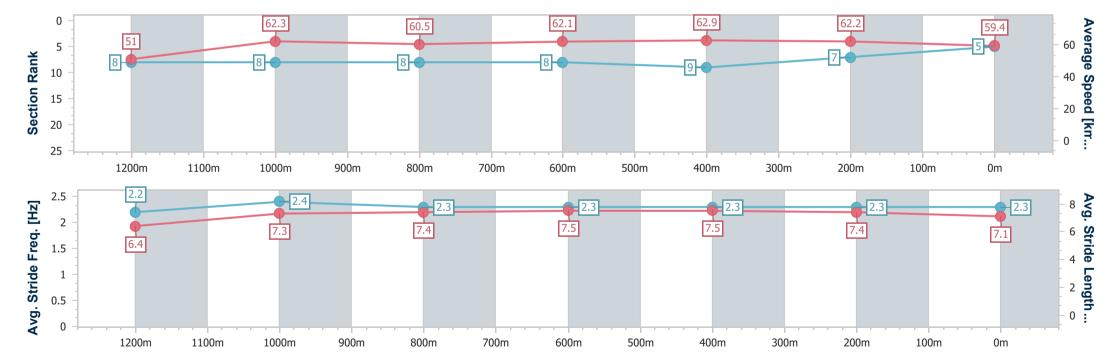
Race 10: COASTLINE BMW 4 BENCHMARK 68 Handicap - 1400m



27 January 2024 - 17:50

Track Rating: Good 4, Weather: Fine, Rail Position: +3m Entire





Report Created: Sat 27 January 2024 18:16 GMT+10

[] Ranking at each section and finish

-:--- No data available at this section

NA No data available





Horse/Jockey Name Lady Le Da Final Rank 6 Fastest Section Time (Section) Top Speed [km/h] (Section) Race State Lady Le Da 6 64.8 (600m) Finished



Sunshine Coast QLD Professional

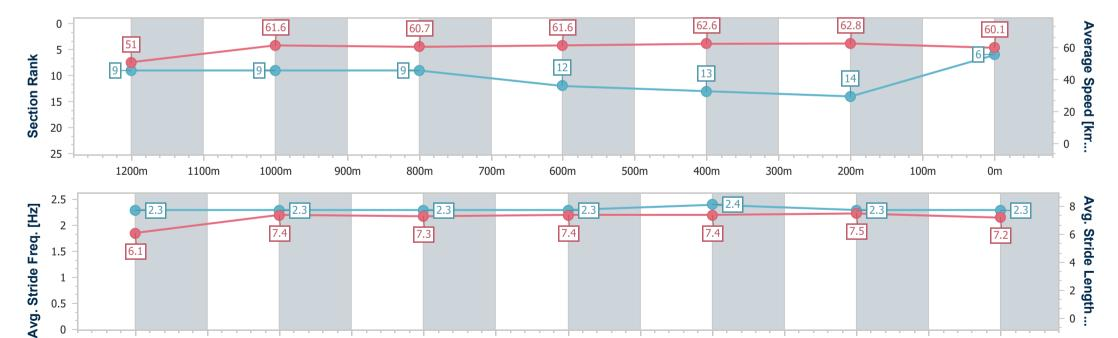
Race 10: COASTLINE BMW 4 BENCHMARK 68 Handicap - 1400m



27 January 2024 - 17:50

Track Rating: Good 4, Weather: Fine, Rail Position: +3m Entire

Section	Overall	1200m	1000m	800m	600m	400m	200m
Section Times	1:24.65 [6] (0:14.12)	1:10.53 [9] (0:11.73)	0:58.80 [9] (0:11.92)	0:46.88 [9] (0:11.83)	0:35.05 [12] (0:11.57)	0:23.48 [13] (0:11.51)	0:11.97 [14] (0:11.97)
Average Speed [km/h]	51.0	61.6	60.7	61.6	62.6	62.8	60.1
Top Speed [km/h]	63.8	62.5	61.8	62.7	64.8	64.8	60.9
Avg. Dist. to Rail [m]	8.6	3.6	3.0	1.8	1.3	5.5	5.9
Avg. Stride Freq. [Hz]	2.3	2.3	2.3	2.3	2.4	2.3	2.3
Avg. Stride Length [m]	6.1	7.4	7.3	7.4	7.4	7.5	7.2



600m

500m

400m

800m

700m

900m

Report Created: Sat 27 January 2024 18:16 GMT+10

1100m

1000m

[] Ranking at each section and finish

-:--- No data available at this section

1200m

NA No data available



0m

100m

200m



Horse/Jockey Name	Time To Testify
Final Rank	7
Fastest Section Time (Section)	0:11.38 (400m)
Top Speed [km/h] (Section)	64.6 (600m)
Race State	Finished

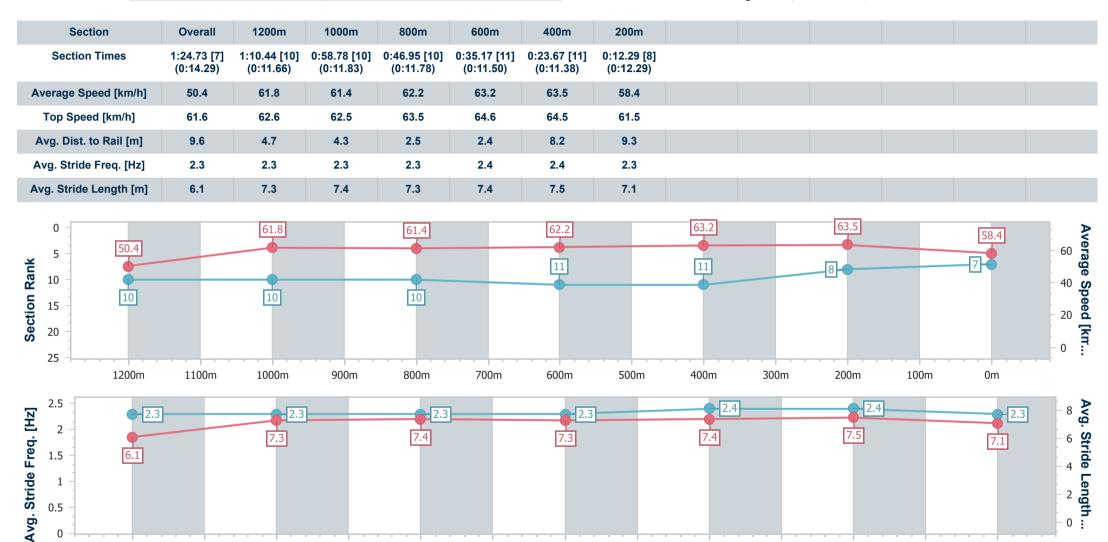


Race 10: COASTLINE BMW 4 BENCHMARK 68 Handicap - 1400m



27 January 2024 - 17:50

Track Rating: Good 4, Weather: Fine, Rail Position: +3m Entire



600m

500m

400m

300m

200m

Report Created: Sat 27 January 2024 18:16 GMT+10

1100m

1000m

900m

800m

700m

[] Ranking at each section and finish

-:--- No data available at this section

1200m

NA No data available



0m



Horse/Jockey Name **Dollar Dollar Final Rank Fastest Section Time (Section)** 0:11.23 (400m) Top Speed [km/h] (Section) 64.8 (400m) **Race State Finished**



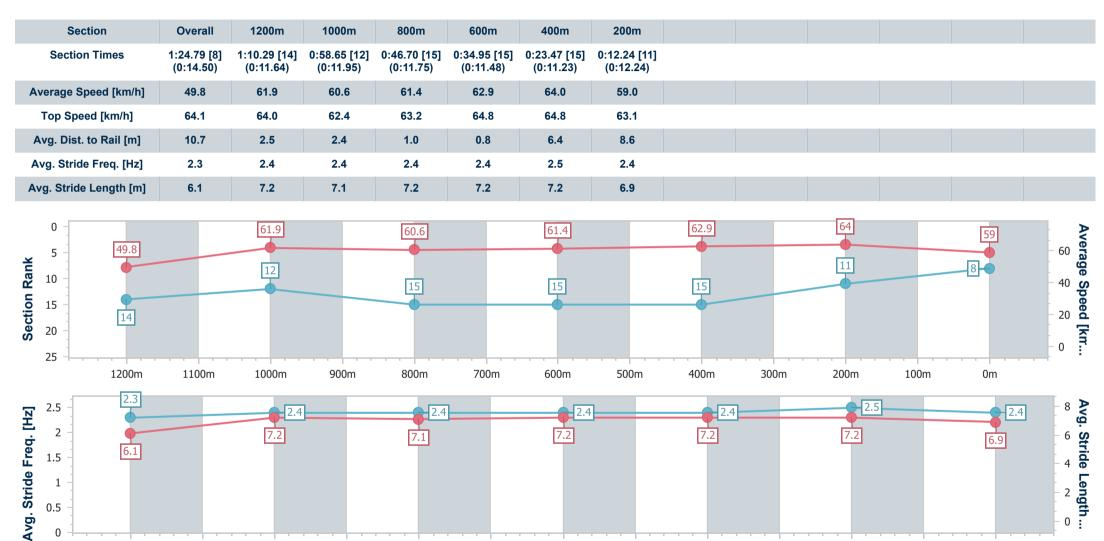
Sunshine Coast QLD Professional

Race 10: COASTLINE BMW 4 BENCHMARK 68 Handicap -1400m



27 January 2024 - 17:50

Track Rating: Good 4, Weather: Fine, Rail Position: +3m Entire



600m

500m

400m

300m

200m

Report Created: Sat 27 January 2024 18:16 GMT+10

1100m

1000m

900m

800m

700m

[] Ranking at each section and finish

No data available at this section -:----

1200m

No data available NA

0



0m



Horse/Jockey Name Grecian Lass Final Rank 9 Fastest Section Time (Section) 0:11.53 (600m) Top Speed [km/h] (Section) 65.0 (1000m) Race State Finished



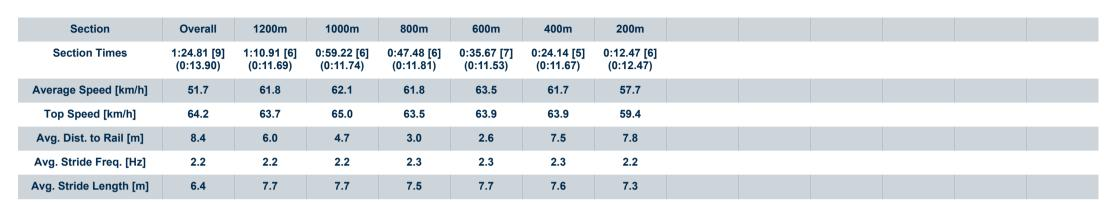
Sunshine Coast QLD Professional

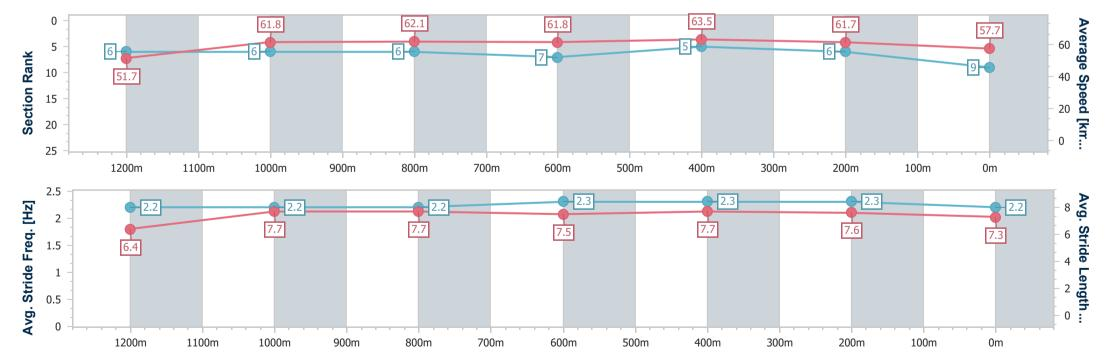
Race 10: COASTLINE BMW 4 BENCHMARK 68 Handicap - 1400m



27 January 2024 - 17:50

Track Rating: Good 4, Weather: Fine, Rail Position: +3m Entire





Report Created: Sat 27 January 2024 18:16 GMT+10

[] Ranking at each section and finish

-:--.- No data available at this section

NA No data available



Page 13/19



Horse/Jockey Name Zhuang Shi Final Rank 10 Fastest Section Time (Section) 0:11.41 (400m) Top Speed [km/h] (Section) 64.3 (400m) Race State Finished



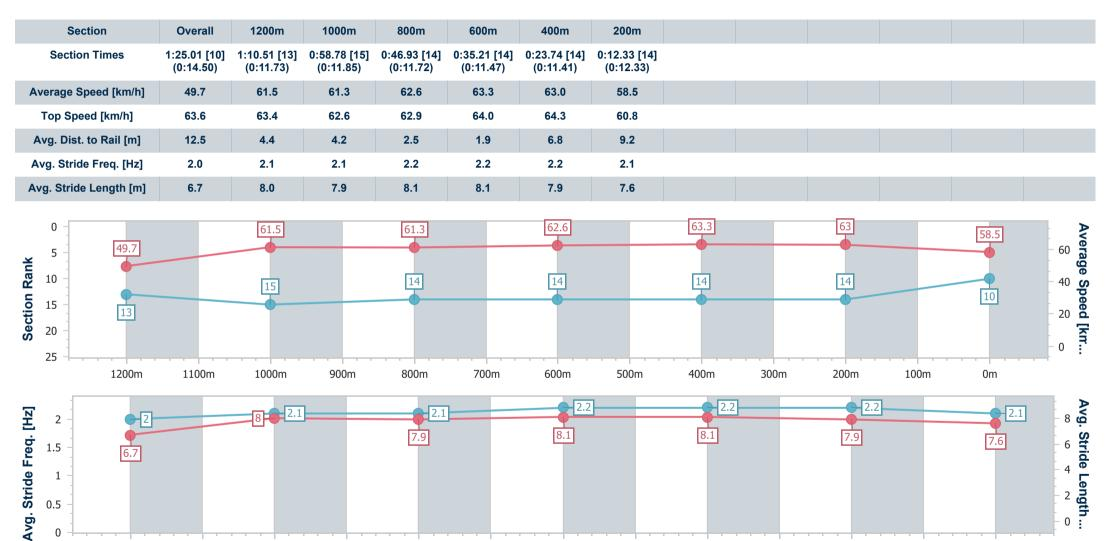
Sunshine Coast QLD Professional

Race 10: COASTLINE BMW 4 BENCHMARK 68 Handicap - 1400m



27 January 2024 - 17:50

Track Rating: Good 4, Weather: Fine, Rail Position: +3m Entire



600m

500m

400m

300m

200m

Report Created: Sat 27 January 2024 18:16 GMT+10

1100m

1000m

900m

800m

700m

[] Ranking at each section and finish

-:--.- No data available at this section

1200m

NA No data available



0m

Page 14/19



Horse/Jockey Name	Mishani Missile
Final Rank	11
Fastest Section Time (Section)	0:11.35 (600m)
Top Speed [km/h] (Section)	64.8 (600m)
Race State	Finished

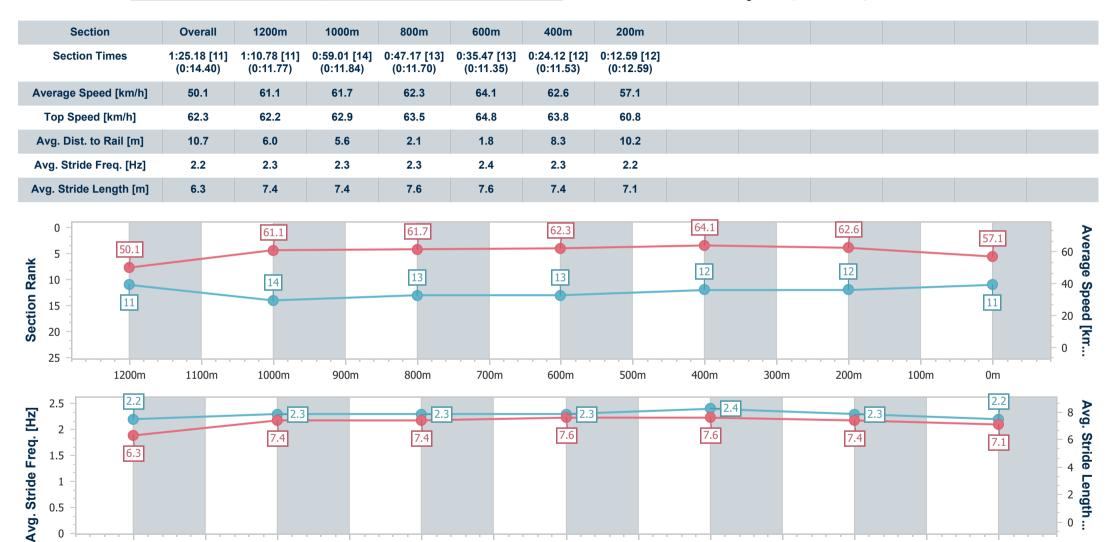


Race 10: COASTLINE BMW 4 BENCHMARK 68 Handicap - 1400m



27 January 2024 - 17:50

Track Rating: Good 4, Weather: Fine, Rail Position: +3m Entire



600m

500m

400m

300m

200m

Report Created: Sat 27 January 2024 18:16 GMT+10

1100m

1000m

900m

800m

700m

[] Ranking at each section and finish

-:--- No data available at this section

1200m

NA No data available



0m

Page 15/19



Horse/Jockey Name Final Rank 12 Fastest Section Time (Section) Top Speed [km/h] (Section) Race State Jubai Pride 0:11.34 (1200m) 65.5 (1200m) Finished



Sunshine Coast QLD Professional

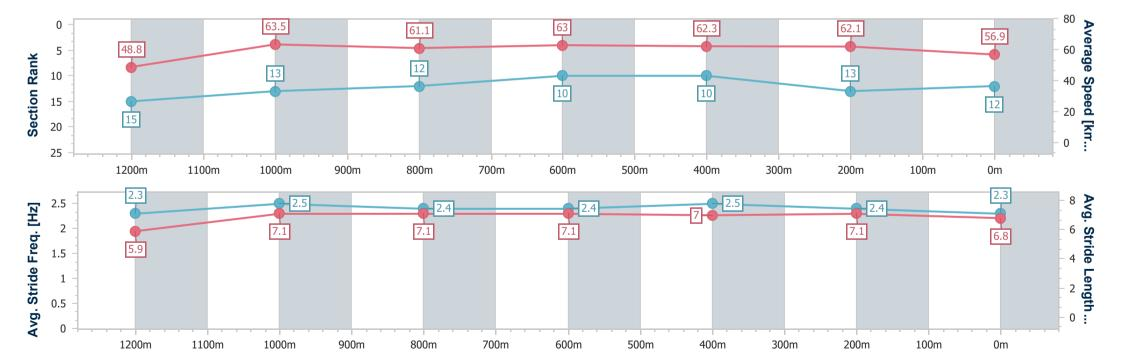
Race 10: COASTLINE BMW 4 BENCHMARK 68 Handicap - 1400m



27 January 2024 - 17:50

Track Rating: Good 4, Weather: Fine, Rail Position: +3m Entire

Section	Overall	1200m	1000m	800m	600m	400m	200m
Section Times	1:25.31 [12] (0:14.81)	1:10.50 [15] (0:11.34)	0:59.16 [13] (0:11.81)	0:47.35 [12] (0:11.53)	0:35.82 [10] (0:11.56)	0:24.26 [10] (0:11.59)	0:12.67 [13] (0:12.67)
Average Speed [km/h]	48.8	63.5	61.1	63.0	62.3	62.1	56.9
Top Speed [km/h]	64.9	65.5	62.7	63.7	64.0	63.0	60.5
Avg. Dist. to Rail [m]	12.0	2.4	1.9	1.1	0.5	3.2	1.9
Avg. Stride Freq. [Hz]	2.3	2.5	2.4	2.4	2.5	2.4	2.3
Avg. Stride Length [m]	5.9	7.1	7.1	7.1	7.0	7.1	6.8



Report Created: Sat 27 January 2024 18:16 GMT+10

[] Ranking at each section and finish

-:--- No data available at this section

NA No data available



Page 16/19



Horse/Jockey Name	Whistling Spirit
Final Rank	13
Fastest Section Time (Section)	0:11.34 (1200m)
Top Speed [km/h] (Section)	65.7 (1000m)
Race State	Finished



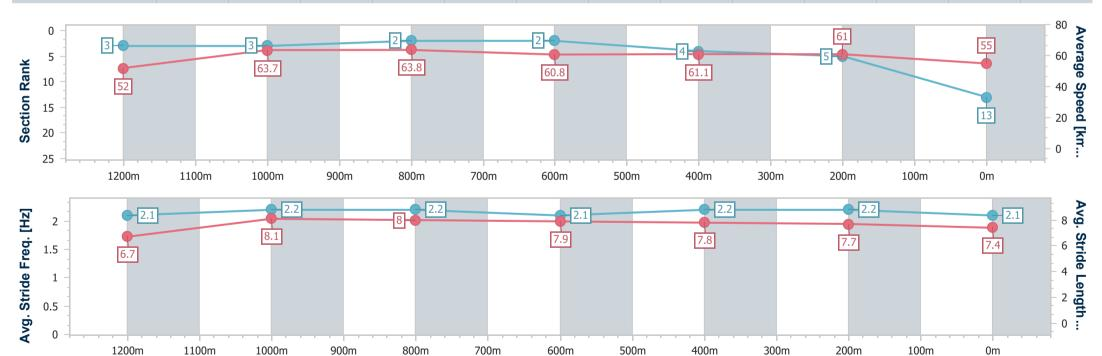
Race 10: COASTLINE BMW 4 BENCHMARK 68 Handicap - 1400m



27 January 2024 - 17:50

Track Rating: Good 4, Weather: Fine, Rail Position: +3m Entire

Section	Overall	1200m	1000m	800m	600m	400m	200m
Section Times	1:25.37 [13] (0:13.84)	1:11.53 [3] (0:11.34)	1:00.19 [3] (0:11.40)	0:48.79 [2] (0:11.97)	0:36.82 [2] (0:11.92)	0:24.90 [4] (0:11.83)	0:13.07 [5] (0:13.07)
Average Speed [km/h]	52.0	63.7	63.8	60.8	61.1	61.0	55.0
Top Speed [km/h]	64.1	64.5	65.7	61.3	62.2	62.0	58.7
Avg. Dist. to Rail [m]	7.4	5.3	4.2	2.1	2.4	5.6	4.8
Avg. Stride Freq. [Hz]	2.1	2.2	2.2	2.1	2.2	2.2	2.1
Avg. Stride Length [m]	6.7	8.1	8.0	7.9	7.8	7.7	7.4



Report Created: Sat 27 January 2024 18:16 GMT+10

[] Ranking at each section and finish

-:--- No data available at this section

NA No data available





Horse/Jockey Name Final Rank 14 Fastest Section Time (Section) Top Speed [km/h] (Section) Race State Hadouken 0:11.53 (1200m) 64.2 (1200m) Finished



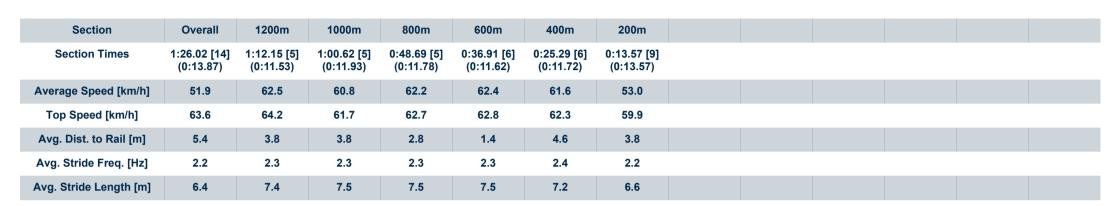
Sunshine Coast QLD Professional

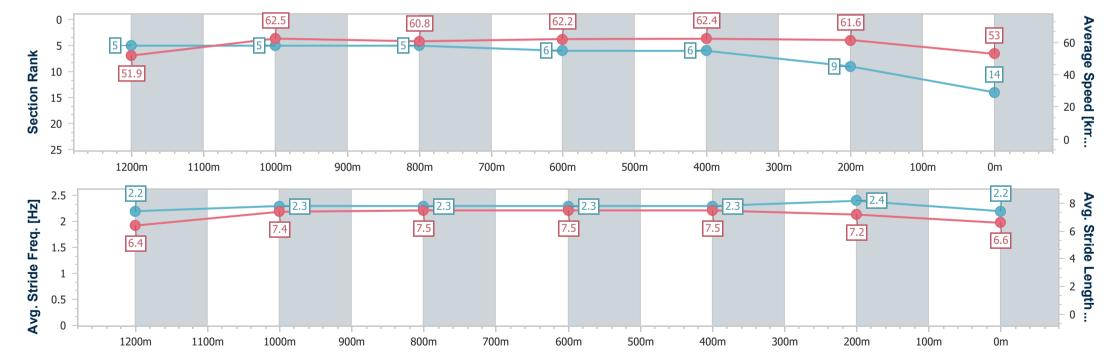
Race 10: COASTLINE BMW 4 BENCHMARK 68 Handicap - 1400m



27 January 2024 - 17:50

Track Rating: Good 4, Weather: Fine, Rail Position: +3m Entire





Report Created: Sat 27 January 2024 18:16 GMT+10

[] Ranking at each section and finish

-:--.- No data available at this section

NA No data available





Horse/Jockey Name Riviera Blue Final Rank 15 Fastest Section Time (Section) 0:11.52 (1200m) Top Speed [km/h] (Section) 64.1 (Overall) Race State Finished



Sunshine Coast QLD Professional

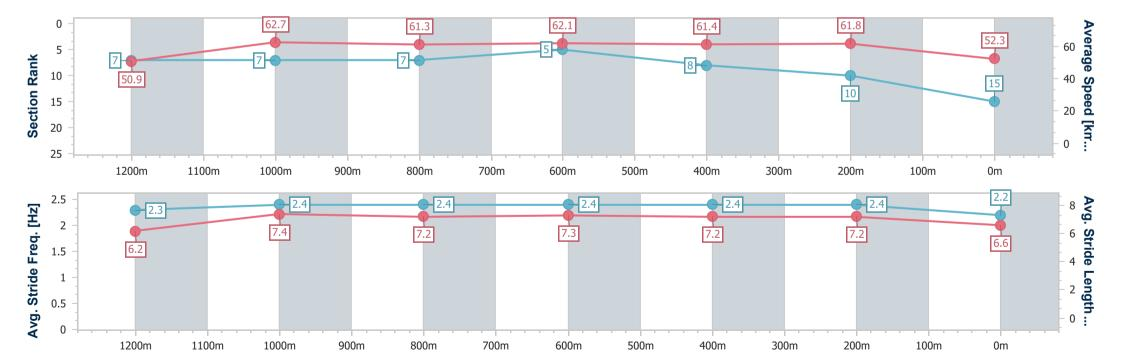
Race 10: COASTLINE BMW 4 BENCHMARK 68 Handicap - 1400m



27 January 2024 - 17:50

Track Rating: Good 4, Weather: Fine, Rail Position: +3m Entire

Section	Overall	1200m	1000m	800m	600m	400m	200m
Section Times	1:26.28 [15] (0:14.10)	1:12.18 [7] (0:11.52)	1:00.66 [7] (0:11.79)	0:48.87 [7] (0:11.68)	0:37.19 [5] (0:11.77)	0:25.42 [8] (0:11.66)	0:13.76 [10] (0:13.76)
Average Speed [km/h]	50.9	62.7	61.3	62.1	61.4	61.8	52.3
Top Speed [km/h]	64.1	64.1	62.1	62.9	62.5	63.7	59.1
Avg. Dist. to Rail [m]	3.7	2.5	2.1	1.1	0.9	3.9	2.6
Avg. Stride Freq. [Hz]	2.3	2.4	2.4	2.4	2.4	2.4	2.2
Avg. Stride Length [m]	6.2	7.4	7.2	7.3	7.2	7.2	6.6



Report Created: Sat 27 January 2024 18:16 GMT+10

[] Ranking at each section and finish

-:--- No data available at this section

NA No data available



Page 19/19