

### **Eagle Farm QLD Professional**

Race 9: XXXX OPEN Handicap - 1600m

03 February 2024 - 17:10



Track Rating: Good 4, Weather: Fine, Rail Position: +3m Entire

es				Overall 1:35.01 (0:13.56)	1400m 1:21.45 (0:11.10)	1200m 1:10.35 (0:11.34)	1000m 0:59.01 (0:11.95)	800m 0:47.06 (0:12.00)	600m 0:35.06 (0:11.61)	400m 0:23.45 (0:11.32)	Last 600m 0:35.06	
AB Horse/Jockey	Barrier	Top Speed [km/h]	Fastest Section									Distance Travelled [m]
3 JETTY	5	68.1	0:11.10	1:35.01 [1]	1:21.45 [1]	1:10.35 [1]	0:59.01 [1]	0:47.06 [1]	0:35.06 [1]	0:23.45 [1]	0:35.06	
Jake Bayliss		1400m	1400m	(0:13.56)	(0:11.10)	(0:11.34)	(0:11.95)	(0:12.00)	(0:11.61)	(0:11.32)		
SHOPPING ESPRIT	2	65.5	0:11.19	1:35.14 [2]	1:20.71 [6]	1:09.52 [6]	0:58.27 [6]	0:46.61 [5]	0:34.59 [6]	0:23.07 [6]	0:34.59	-2
James Orman		1400m	1400m	(0:14.43)	(0:11.19)	(0:11.25)	(0:11.66)	(0:12.02)	(0:11.52)	(0:11.21)		
ROUSSEAU	6	65.5	0:11.17	1:35.15 [3]	1:20.78 [5]	1:09.56 [5]	0:58.31 [5]	0:46.59 [6]	0:34.63 [5]	0:23.14 [5]	0:34.63	+2
Mark Du Plessis		400m	400m	(0:14.37)	(0:11.22)	(0:11.25)	(0:11.72)	(0:11.96)	(0:11.49)	(0:11.17)		
SEAT OF POWER	10	64.8	0:11.28	1:35.54 [4]	1:21.56 [4]	1:10.28 [4]	0:58.99 [4]	0:47.23 [4]	0:35.29 [4]	0:23.63 [4]	0:35.29	+2
Ryan Maloney		1400m	1400m	(0:13.98)	(0:11.28)	(0:11.29)	(0:11.76)	(0:11.94)	(0:11.66)	(0:11.44)		
SEA RAIDER	1	66.4	0:11.10	1:35.64 [5]	1:21.88 [3]	1:10.78 [2]	0:59.42 [2]	0:47.48 [3]	0:35.46 [3]	0:23.83 [3]	0:35.46	-2
Cejay Graham		1400m	1400m	(0:13.76)	(0:11.10)	(0:11.36)	(0:11.94)	(0:12.02)	(0:11.63)	(0:11.56)		
2 WITHOUT REVENGE	4	65.6	0:11.21	1:35.69 [6]	1:21.98 [2]	1:10.77 [3]	0:59.47 [3]	0:47.61 [2]	0:35.72 [2]	0:24.06 [2]	0:35.72	-1
Kyle Wilson-Taylor		1400m	1400m	(0:13.71)	(0:11.21)	(0:11.30)	(0:11.86)	(0:11.89)	(0:11.66)	(0:11.63)		
THE RITZ	9	64.9	0:11.27	1:41.07 [7]	1:26.50 [7]	1:15.18 [7]	1:03.91 [7]	0:52.28 [7]	0:40.28 [7]	0:28.42 [7]	0:40.28	+1
Robbie Dolan		1200m	1200m	(0:14.57)	(0:11.32)	(0:11.27)	(0:11.63)	(0:12.00)	(0:11.86)	(0:12.05)		
	JETTY Jake Bayliss SHOPPING ESPRIT James Orman ROUSSEAU Mark Du Plessis SEAT OF POWER Ryan Maloney SEA RAIDER Cejay Graham WITHOUT REVENGE Kyle Wilson-Taylor THE RITZ	B Horse/Jockey  Barrier  JETTY  Jake Bayliss  SHOPPING ESPRIT  James Orman  ROUSSEAU  Mark Du Plessis  SEAT OF POWER  Ryan Maloney  SEA RAIDER  Cejay Graham  WITHOUT REVENGE  Kyle Wilson-Taylor  THE RITZ  9	Barrier Top Speed [km/h]  JETTY 5 68.1  Jake Bayliss 1400m  SHOPPING ESPRIT 2 65.5  James Orman 1400m  ROUSSEAU 6 65.5  Mark Du Plessis 400m  SEAT OF POWER 10 64.8  Ryan Maloney 1400m  SEA RAIDER 1 66.4  Cejay Graham 1400m  WITHOUT REVENGE 4 65.6  Kyle Wilson-Taylor 1400m  THE RITZ 9 64.9	Barrier Top Speed [km/h] Fastest Section  JETTY 5 68.1 0:11.10  Jake Bayliss 1400m 1400m  SHOPPING ESPRIT 2 65.5 0:11.19  James Orman 1400m 1400m  ROUSSEAU 6 65.5 0:11.17  Mark Du Plessis 400m 400m  SEAT OF POWER 10 64.8 0:11.28  Ryan Maloney 1400m 1400m  SEA RAIDER 1 66.4 0:11.10  Cejay Graham 1400m 1400m  WITHOUT REVENGE 4 65.6 0:11.21  Kyle Wilson-Taylor 1400m 1400m  THE RITZ 9 64.9 0:11.27	Barrier   Top Speed   Fastest   Section     Section   Section     Section   Se	Barrier   Top Speed   Fastest   Section	Barrier Top Speed [km/h] Section  Barrier Top Speed [km/h] Fastest Section  Barrier Top Speed [km/h] Section  Bastest Section  1400m 1400m (0:13.56) (0:11.10) (0:11.34)  Barrier Top Speed [km/h] Section  Bastest Section  Cind Section  1400m 1400m (0:13.56) (0:11.10) (0:11.25)  Barrier Top Speed [km/h] Section  Bastest Section  1400m 1400m (0:14.36) (0:11.19) (0:11.26)  Barrier Top Speed [km/h] Section  1400m 1400m (0:14.37) (0:11.28) (0:11.29)  Barrier Top Speed [km/h] Section  1400m 1400m (0:14.37) (0:11.28)  Barrier Top Speed [km/h] Section  1400m 1400m (0:14.36) (0:11.28)  Barrier Top Speed [km/h] 1:10.35 [4] 1:10	Barrier Top Speed [km/h] Fastest Section    JETTY	Barrier   Top Speed   Fastest Section	Barrier   Top Speed   Fastest Section	Barrier Top Speed [km/h] Fastest Section    JETTY	1:35.01 (0:11.45 (0:11.34) (0:11.34) (0:11.95) (0:19.01 (0:12.00) (0:11.61) (0:11.61) (0:11.32) (0:35.06 (0:11.61) (0:11.32) (0:11.32) (0:11.32) (0:11.32) (0:11.32) (0:11.32) (0:11.32) (0:11.32) (0:11.32) (0:11.32) (0:11.32) (0:11.32) (0:11.32) (0:11.32) (0:11.32) (0:11.34) (0:11.34) (0:11.35) (0:11.35) (0:11.34) (0:11.35) (

Scratched: Le Heros (#10), Trevelyan (#6), Seleque (#8)



No data available

NA





### **Eagle Farm QLD Professional**

#### Race 9: XXXX OPEN Handicap - 1600m

03 February 2024 - 17:10



Track Rating: Good 4, Weather: Fine, Rail Position: +3m Entire

Section	200m	Last 600m
Field Times	0:12.13	0:35.06
	(0:12.13)	

Rank	TAE	3 Horse/Jockey	Barrier	Top Speed [km/h]	Fastest Section		Margin		Distance Travelled [m]
1	3	JETTY	5	68.1	0:11.10	0:12.13 [1]	1:35.01	0:35.06	
		Jake Bayliss		1400m	1400m	(0:12.13)			
2	5	SHOPPING ESPRIT	2	65.5	0:11.19	0:11.86 [4]	0.77L	0:34.59	-2
		James Orman		1400m	1400m	(0:11.86)			
3	4	ROUSSEAU	6	65.5	0:11.17	0:11.97 [2]	0.83L	0:34.63	+2
		Mark Du Plessis		400m	400m	(0:11.97)			
4	1	SEAT OF POWER	10	64.8	0:11.28	0:12.19 [5]	3.1L	0:35.29	+2
		Ryan Maloney		1400m	1400m	(0:12.19)			
5	7	SEA RAIDER	1	66.4	0:11.10	0:12.27 [6]	3.68L	0:35.46	-2
		Cejay Graham		1400m	1400m	(0:12.27)			
6	2	WITHOUT REVENGE	4	65.6	0:11.21	0:12.43 [3]	3.98L	0:35.72	-1
		Kyle Wilson-Taylor		1400m	1400m	(0:12.43)			
7	9	THE RITZ	9	64.9	0:11.27	0:16.37 [7]	35.64L	0:40.28	+1
		Robbie Dolan		1200m	1200m	(0:16.37)			

Scratched: Le Heros (#10), Trevelyan (#6), Seleque (#8)







# Horse/Jockey Name Final Rank 1 Fastest Section Time (Section) Top Speed [km/h] (Section) Race State Jetty 0:11.10 (1400m) 68.1 (1400m) Finished



### Eagle Farm QLD Professional

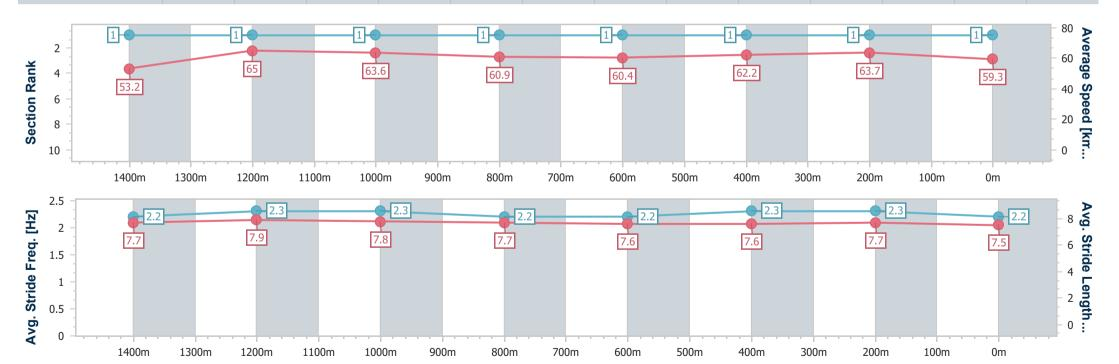
Race 9: XXXX OPEN Handicap - 1600m



03 February 2024 - 17:10

Track Rating: Good 4, Weather: Fine, Rail Position: +3m Entire

Section	Overall	1400m	1200m	1000m	800m	600m	400m	200m			
Section Times	1:35.01 [1] (0:13.56)	1:21.45 [1] (0:11.10)	1:10.35 [1] (0:11.34)	0:59.01 [1] (0:11.95)	0:47.06 [1] (0:12.00)	0:35.06 [1] (0:11.61)	0:23.45 [1] (0:11.32)	0:12.13 [1] (0:12.13)			
Average Speed [km/h]	53.2	65.0	63.6	60.9	60.4	62.2	63.7	59.3			
Top Speed [km/h]	68.0	68.1	65.2	61.4	61.2	63.7	64.9	61.4			
Avg. Dist. to Rail [m]	8.2	2.4	2.4	2.1	1.4	0.9	1.9	0.2			
Avg. Stride Freq. [Hz]	2.2	2.3	2.3	2.2	2.2	2.3	2.3	2.2			
Avg. Stride Length [m]	7.7	7.9	7.8	7.7	7.6	7.6	7.7	7.5			



Report Created: Sat 3 February 2024 17:27 GMT+10

[] Ranking at each section and finish

-:--- No data available at this section

NA No data available





# Horse/Jockey Name Shopping Esprit Final Rank 2 Fastest Section Time (Section) Top Speed [km/h] (Section) Race State Shopping Esprit 0:11.19 (1400m) Finished



### Eagle Farm QLD Professional

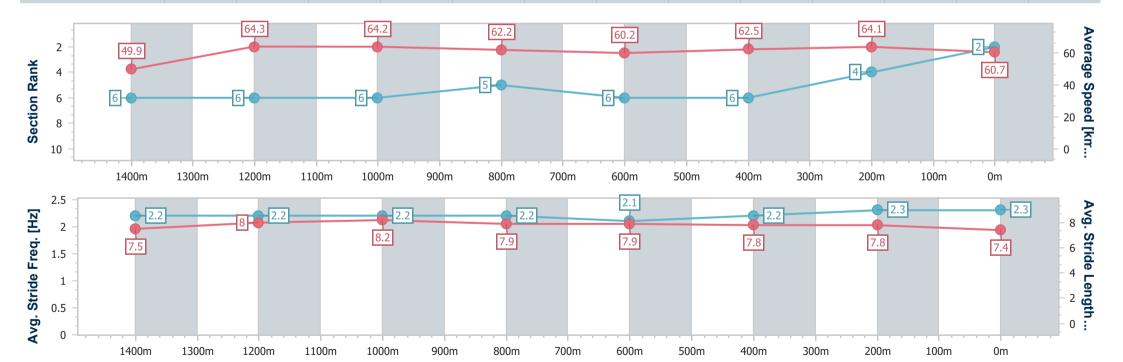
Race 9: XXXX OPEN Handicap - 1600m



03 February 2024 - 17:10

Track Rating: Good 4, Weather: Fine, Rail Position: +3m Entire

Section	Overall	1400m	1200m	1000m	800m	600m	400m	200m			
Section Times	1:35.14 [2] (0:14.43)	1:20.71 [6] (0:11.19)	1:09.52 [6] (0:11.25)	0:58.27 [6] (0:11.66)	0:46.61 [5] (0:12.02)	0:34.59 [6] (0:11.52)	0:23.07 [6] (0:11.21)	0:11.86 [4] (0:11.86)			
Average Speed [km/h]	49.9	64.3	64.2	62.2	60.2	62.5	64.1	60.7			
Top Speed [km/h]	64.1	65.5	64.8	63.2	62.0	63.4	64.8	64.8			
Avg. Dist. to Rail [m]	6.8	1.3	1.1	1.4	0.9	0.6	3.0	2.0			
Avg. Stride Freq. [Hz]	2.2	2.2	2.2	2.2	2.1	2.2	2.3	2.3			
Avg. Stride Length [m]	7.5	8.0	8.2	7.9	7.9	7.8	7.8	7.4			



Report Created: Sat 3 February 2024 17:27 GMT+10

[] Ranking at each section and finish

-:--- No data available at this section

NA No data available



Page 4/9



# Horse/Jockey Name Final Rank Fastest Section Time (Section) Top Speed [km/h] (Section) Race State Rousseau 0:11.17 (400m) 65.5 (400m) Finished



### Eagle Farm QLD Professional

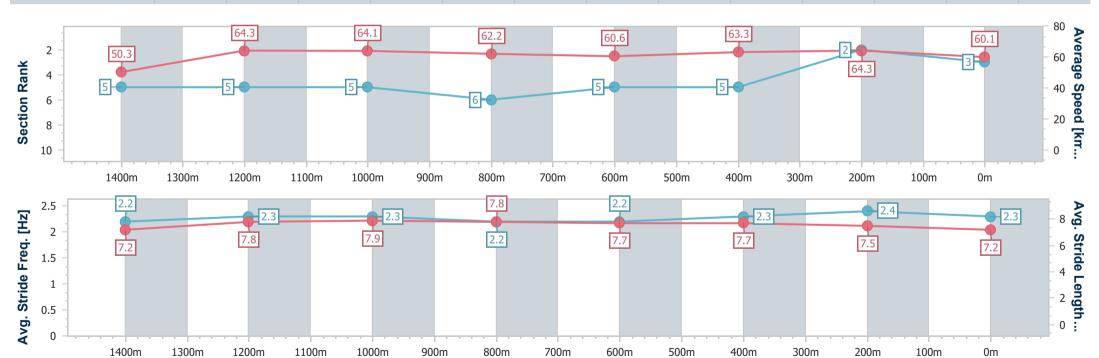
Race 9: XXXX OPEN Handicap - 1600m



03 February 2024 - 17:10

Track Rating: Good 4, Weather: Fine, Rail Position: +3m Entire

Section	Overall	1400m	1200m	1000m	800m	600m	400m	200m			
Section Times	1:35.15 [3] (0:14.37)	1:20.78 [5] (0:11.22)	1:09.56 [5] (0:11.25)	0:58.31 [5] (0:11.72)	0:46.59 [6] (0:11.96)	0:34.63 [5] (0:11.49)	0:23.14 [5] (0:11.17)	0:11.97 [2] (0:11.97)			
Average Speed [km/h]	50.3	64.3	64.1	62.2	60.6	63.3	64.3	60.1			
Top Speed [km/h]	64.1	65.0	64.7	63.2	61.9	65.0	65.5	62.8			
Avg. Dist. to Rail [m]	8.0	2.6	3.0	2.5	1.7	1.7	4.9	3.8			
Avg. Stride Freq. [Hz]	2.2	2.3	2.3	2.2	2.2	2.3	2.4	2.3			
Avg. Stride Length [m]	7.2	7.8	7.9	7.8	7.7	7.7	7.5	7.2			



Report Created: Sat 3 February 2024 17:27 GMT+10

[] Ranking at each section and finish

-:--.- No data available at this section

NA No data available



Page 5/9



Horse/Jockey Name	Seat Of Power
Final Rank	4
Fastest Section Time (Section)	0:11.28 (1400m)
Top Speed [km/h] (Section)	64.8 (1400m)
Race State	Finished



### **Eagle Farm QLD Professional**

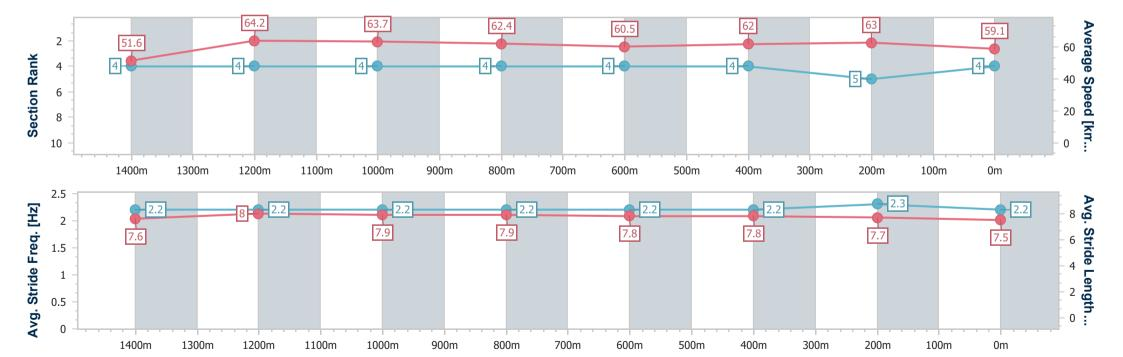
Race 9: XXXX OPEN Handicap - 1600m



03 February 2024 - 17:10

Track Rating: Good 4, Weather: Fine, Rail Position: +3m Entire

Section	Overall	1400m	1200m	1000m	800m	600m	400m	200m			
Section Times	1:35.54 [4] (0:13.98)	1:21.56 [4] (0:11.28)	1:10.28 [4] (0:11.29)	0:58.99 [4] (0:11.76)	0:47.23 [4] (0:11.94)	0:35.29 [4] (0:11.66)	0:23.63 [4] (0:11.44)	0:12.19 [5] (0:12.19)			
Average Speed [km/h]	51.6	64.2	63.7	62.4	60.5	62.0	63.0	59.1			
Top Speed [km/h]	64.4	64.8	64.4	63.1	61.2	62.5	63.8	61.2			
Avg. Dist. to Rail [m]	9.7	2.7	3.0	2.5	1.4	1.1	4.6	3.8			
Avg. Stride Freq. [Hz]	2.2	2.2	2.2	2.2	2.2	2.2	2.3	2.2			
Avg. Stride Length [m]	7.6	8.0	7.9	7.9	7.8	7.8	7.7	7.5			



Report Created: Sat 3 February 2024 17:27 GMT+10

[] Ranking at each section and finish

No data available at this section -0----

No data available NA



Page 6/9



**Race State** 

Horse/Jockey Name	Sea Raider
inal Rank	5
Fastest Section Time (Section)	0:11.10 (1400m)
Top Speed [km/h] (Section)	66.4 (1400m)
Race State	Finished



### **Eagle Farm QLD Professional**

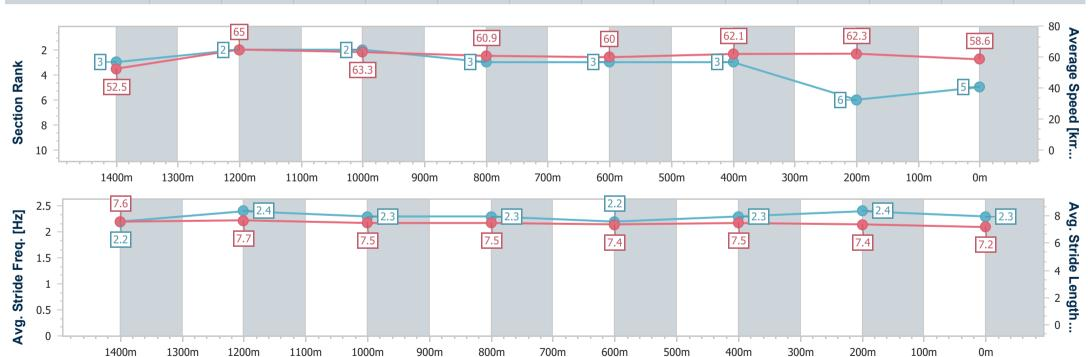
Race 9: XXXX OPEN Handicap - 1600m



03 February 2024 - 17:10

Track Rating: Good 4, Weather: Fine, Rail Position: +3m Entire

Section	Overall	1400m	1200m	1000m	800m	600m	400m	200m			
Section Times	1:35.64 [5] (0:13.76)	1:21.88 [3] (0:11.10)	1:10.78 [2] (0:11.36)	0:59.42 [2] (0:11.94)	0:47.48 [3] (0:12.02)	0:35.46 [3] (0:11.63)	0:23.83 [3] (0:11.56)	0:12.27 [6] (0:12.27)			
Average Speed [km/h]	52.5	65.0	63.3	60.9	60.0	62.1	62.3	58.6			
Top Speed [km/h]	64.8	66.4	64.4	61.9	60.7	63.1	63.6	60.9			
Avg. Dist. to Rail [m]	6.2	1.7	1.8	1.4	0.7	0.6	2.2	0.3			
Avg. Stride Freq. [Hz]	2.2	2.4	2.3	2.3	2.2	2.3	2.4	2.3			
Avg. Stride Length [m]	7.6	7.7	7.5	7.5	7.4	7.5	7.4	7.2			



Report Created: Sat 3 February 2024 17:27 GMT+10

[] Ranking at each section and finish

No data available at this section -0----

No data available NA



Page 7/9



# Horse/Jockey Name Without Revenge Final Rank 6 Fastest Section Time (Section) 0:11.21 (1400m) Top Speed [km/h] (Section) 65.6 (1400m) Race State Finished



### Eagle Farm QLD Professional

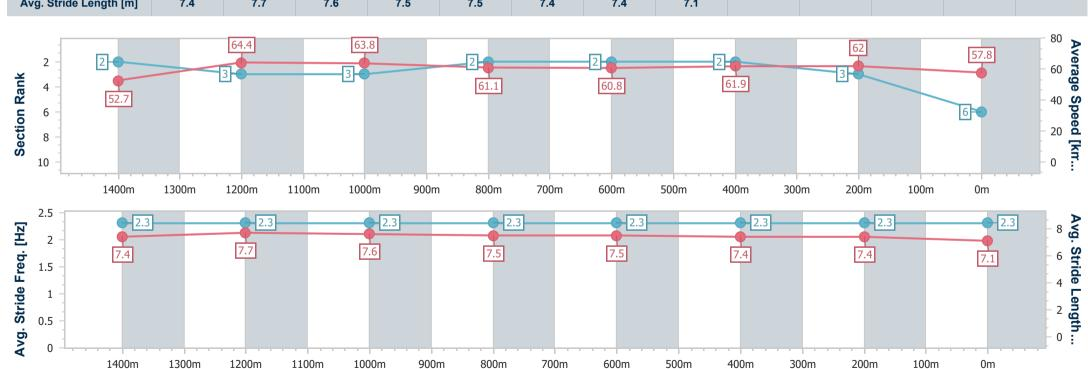
Race 9: XXXX OPEN Handicap - 1600m



03 February 2024 - 17:10

Track Rating: Good 4, Weather: Fine, Rail Position: +3m Entire

Section	Overall	1400m	1200m	1000m	800m	600m	400m	200m			
Section Times	1:35.69 [6] (0:13.71)	1:21.98 [2] (0:11.21)	1:10.77 [3] (0:11.30)	0:59.47 [3] (0:11.86)	0:47.61 [2] (0:11.89)	0:35.72 [2] (0:11.66)	0:24.06 [2] (0:11.63)	0:12.43 [3] (0:12.43)			
Average Speed [km/h]	52.7	64.4	63.8	61.1	60.8	61.9	62.0	57.8			
Top Speed [km/h]	65.5	65.6	64.7	62.6	61.5	63.2	62.6	60.5			
Avg. Dist. to Rail [m]	7.9	2.8	2.9	1.3	0.7	0.9	1.6	0.7			
Avg. Stride Freq. [Hz]	2.3	2.3	2.3	2.3	2.3	2.3	2.3	2.3			
Avg. Stride Length [m]	7.4	7.7	7.6	7.5	7.5	7.4	7.4	7.1			



Report Created: Sat 3 February 2024 17:27 GMT+10

[] Ranking at each section and finish

-:--.- No data available at this section

NA No data available



Page 8/9



Horse/Jockey Name	The Ritz
Final Rank	7
Fastest Section Time (Section)	0:11.27 (1200m)
Top Speed [km/h] (Section)	64.9 (1200m)
Race State	Finished



### Eagle Farm QLD Professional

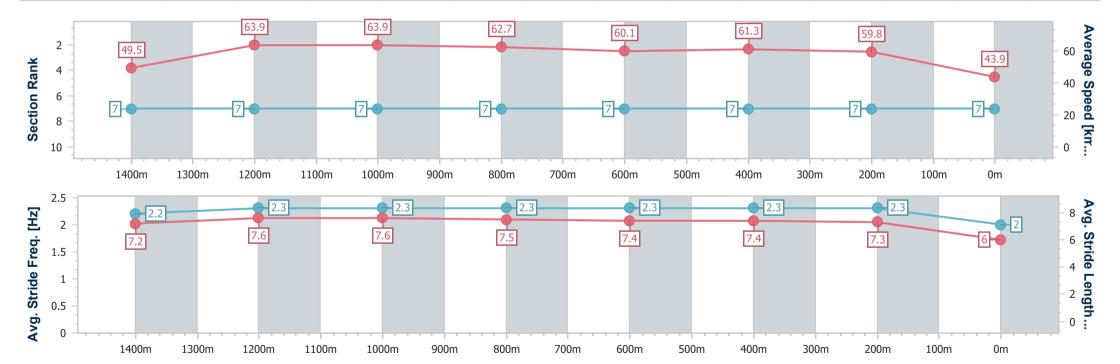
Race 9: XXXX OPEN Handicap - 1600m



03 February 2024 - 17:10

Track Rating: Good 4, Weather: Fine, Rail Position: +3m Entire

Section	Overall	1400m	1200m	1000m	800m	600m	400m	200m		
Section Times	1:41.07 [7] (0:14.57)	1:26.50 [7] (0:11.32)	1:15.18 [7] (0:11.27)	1:03.91 [7] (0:11.63)	0:52.28 [7] (0:12.00)	0:40.28 [7] (0:11.86)	0:28.42 [7] (0:12.05)	0:16.37 [7] (0:16.37)		
Average Speed [km/h]	49.5	63.9	63.9	62.7	60.1	61.3	59.8	43.9		
Top Speed [km/h]	62.3	64.6	64.9	64.5	60.5	63.2	63.4	52.4		
Avg. Dist. to Rail [m]	8.9	2.2	2.2	1.8	0.7	2.4	4.4	2.7		
Avg. Stride Freq. [Hz]	2.2	2.3	2.3	2.3	2.3	2.3	2.3	2.0		
Avg. Stride Length [m]	7.2	7.6	7.6	7.5	7.4	7.4	7.3	6.0		



Report Created: Sat 3 February 2024 17:27 GMT+10

[] Ranking at each section and finish

-:--- No data available at this section

NA No data available



Page 9/9