

Race 1: CARPET ONE TOOWOOMBA BENCHMARK 60 Handicap - 1100m

03 February 2024 - 17:19



Track Rating: Good 4, Weather: Fine, Rail Position: +5m Entire

Section Field		5				Overall 1:06.11 (0:08.87)	1000m 0:57.24 (0:11.02)	800m 0:46.22 (0:11.21)	600m 0:35.01 (0:11.62)	400m 0:23.39 (0:11.48)	200m 0:11.91 (0:11.91)		Last 600m 0:35.01	
Rank	TAB	B Horse/Jockey	Barrier	Top Speed [km/h]	Fastest Section							Margin		Distance Travelled [m]
1	5	BIG SKY COUNTRY	9	66.5	0:08.87	1:06.11 [1]	0:57.24 [1]	0:46.22 [1]	0:35.01 [1]	0:23.39 [1]	0:11.91 [1]	1:06.11	0:35.01	
		Les Tilley		1000m	Overall	(0:08.87)	(0:11.02)	(0:11.21)	(0:11.62)	(0:11.48)	(0:11.91)			
2	10	PUREZZA	1	67.1	0:09.26	1:06.54 [2]	0:57.28 [7]	0:46.43 [2]	0:35.10 [3]	0:23.58 [2]	0:11.96 [2]	2.5L	0:35.10	-2
		Sariah Champkin		1000m	Overall	(0:09.26)	(0:10.85)	(0:11.33)	(0:11.52)	(0:11.62)	(0:11.96)			
3	4	BEAN ROCKING	11	66.1	0:09.25	1:06.61 [3]	0:57.36 [6]	0:46.11 [7]	0:34.83 [7]	0:23.21 [7]	0:11.68 [4]	2.8L	0:34.83	+3
		Anthony Allen		800m	Overall	(0:09.25)	(0:11.25)	(0:11.28)	(0:11.62)	(0:11.53)	(0:11.68)			
4	7	COBURG	3	66.1	0:09.11	1:07.03 [4]	0:57.92 [3]	0:46.73 [4]	0:35.43 [4]	0:23.83 [3]	0:12.20 [3]	5.1L	0:35.43	+0
		Nozi Tomizawa		1000m	Overall	(0:09.11)	(0:11.19)	(0:11.30)	(0:11.60)	(0:11.63)	(0:12.20)			
5	2	SEDUCTIVE SPUR	2	65.7	0:09.10	1:08.06 [5]	0:58.96 [2]	0:47.83 [3]	0:36.65 [2]	0:24.85 [4]	0:12.77 [5]	11.1L	0:36.65	+3
		Justin Stanley		1000m	Overall	(0:09.10)	(0:11.13)	(0:11.18)	(0:11.80)	(0:12.08)	(0:12.77)			
6	9	RECANATI	4	65.7	0:09.14	1:08.21 [6]	0:59.07 [4]	0:47.83 [6]	0:36.44 [6]	0:24.82 [6]	0:12.74 [6]	11.9L	0:36.44	+4
		Adin Thompson		600m	Overall	(0:09.14)	(0:11.24)	(0:11.39)	(0:11.62)	(0:12.08)	(0:12.74)			
7	11	I LOVE THIS HIPPY	5	65.5	0:09.45	1:08.52 [7]	0:59.07 [8]	0:47.81 [8]	0:36.41 [8]	0:24.80 [8]	0:12.69 [8]	13.7L	0:36.41	+1
		Karl Zechner		800m	Overall	(0:09.45)	(0:11.26)	(0:11.40)	(0:11.61)	(0:12.11)	(0:12.69)			
8	6	BY BY MUSIC	7	66.2	0:09.15	1:08.65 [8]	0:59.50 [5]	0:48.27 [5]	0:37.01 [5]	0:25.29 [5]	0:12.86 [7]	14.2L	0:37.01	+6
		Savannah McCann		800m	Overall	(0:09.15)	(0:11.23)	(0:11.26)	(0:11.72)	(0:12.43)	(0:12.86)			
9	8	FIERY RING	6	65.5	0:09.65	1:08.67 [9]	0:59.02 [9]	0:47.78 [9]	0:36.42 [9]	0:24.89 [9]	0:12.69 [9]	14.3L	0:36.42	+6
		Alisha Donald		1000m	Overall	(0:09.65)	(0:11.24)	(0:11.36)	(0:11.53)	(0:12.20)	(0:12.69)			

Scratched: Tokyo Sins (#3), Waterworld (#1)

Report Created: Sat 3 February 2024 17:34 GMT+1 (Note: Timing is based on position data)

[] Ranking at each section and finish .:-..- No data available at this section

No data available

NA

SCN Saddle cloth number
DNF Did not finish
DNT Did not track





Horse/Jockey Name Big Sky Country Final Rank 1 Fastest Section Time (Section) Top Speed [km/h] (Section) Race State Big Sky Country 6.6.5 (1000m) Finished



Toowoomba QLD Professional

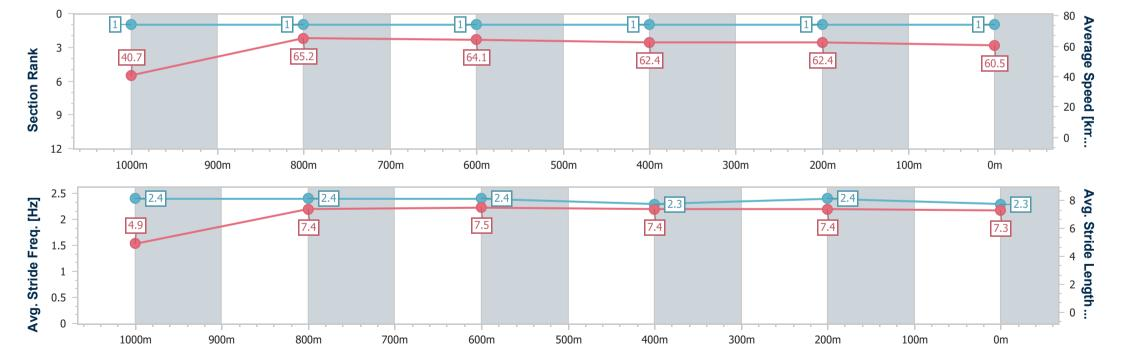
Race 1: CARPET ONE TOOWOOMBA BENCHMARK 60 Handicap - 1100m



03 February 2024 - 17:19

Track Rating: Good 4, Weather: Fine, Rail Position: +5m Entire

Section	Overall	1000m	800m	600m	400m	200m			
Section Times	1:06.11 [1] (0:08.87)	0:57.24 [1] (0:11.02)	0:46.22 [1] (0:11.21)	0:35.01 [1] (0:11.62)	0:23.39 [1] (0:11.48)	0:11.91 [1] (0:11.91)			
Average Speed [km/h]	40.7	65.2	64.1	62.4	62.4	60.5			
Top Speed [km/h]	66.1	66.5	65.7	63.2	64.0	61.9			
Avg. Dist. to Rail [m]	9.7	1.3	0.5	0.9	0.4	0.2			
Avg. Stride Freq. [Hz]	2.4	2.4	2.4	2.3	2.4	2.3			
Avg. Stride Length [m]	4.9	7.4	7.5	7.4	7.4	7.3			



Report Created: Sat 3 February 2024 17:34 GMT+10

[] Ranking at each section and finish

-:--- No data available at this section

NA No data available



Page 2/10

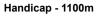


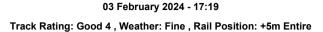
Horse/Jockey Name Purezza 2 **Final Rank Fastest Section Time (Section)** 0:09.26 (Overall) Top Speed [km/h] (Section) 67.1 (1000m) Race State Finished



Toowoomba QLD Professional

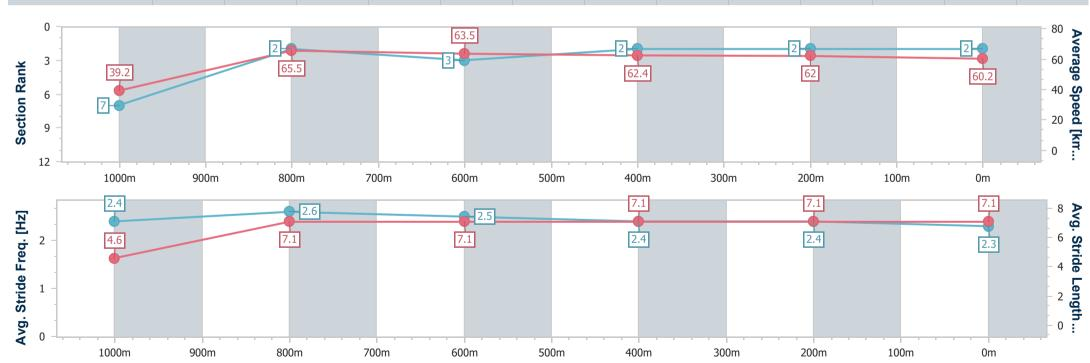
Race 1: CARPET ONE TOOWOOMBA BENCHMARK 60







Section	Overall	1000m	800m	600m	400m	200m			
Section Times	1:06.54 [2] (0:09.26)	0:57.28 [7] (0:10.85)	0:46.43 [2] (0:11.33)	0:35.10 [3] (0:11.52)	0:23.58 [2] (0:11.62)	0:11.96 [2] (0:11.96)			
Average Speed [km/h]	39.2	65.5	63.5	62.4	62.0	60.2			
Top Speed [km/h]	64.9	67.1	64.2	64.8	62.4	61.3			
Avg. Dist. to Rail [m]	4.4	2.0	0.8	0.2	0.5	2.5			
Avg. Stride Freq. [Hz]	2.4	2.6	2.5	2.4	2.4	2.3			
Avg. Stride Length [m]	4.6	7.1	7.1	7.1	7.1	7.1			



Report Created: Sat 3 February 2024 17:34 GMT+10

[] Ranking at each section and finish

No data available at this section -0----

NA No data available



Page 3/10



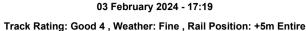
Horse/Jockey Name Bean Rocking **Final Rank** 3 **Fastest Section Time (Section)** 0:09.25 (Overall) Top Speed [km/h] (Section) 66.1 (800m) Race State Finished



Toowoomba QLD Professional

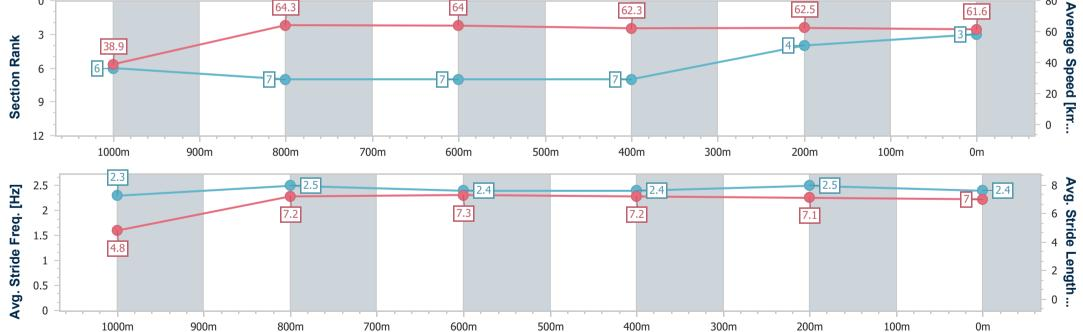
Race 1: CARPET ONE TOOWOOMBA BENCHMARK 60

Handicap - 1100m





								uon raimigi Goda 4 , 1	, outility in the first		
Section	Overall	1000m	800m	600m	400m	200m					
Section Times	1:06.61 [3] (0:09.25)	0:57.36 [6] (0:11.25)	0:46.11 [7] (0:11.28)	0:34.83 [7] (0:11.62)	0:23.21 [7] (0:11.53)	0:11.68 [4] (0:11.68)					
Average Speed [km/h]	38.9	64.3	64.0	62.3	62.5	61.6					
Top Speed [km/h]	62.8	66.0	66.1	65.7	63.4	62.9					
Avg. Dist. to Rail [m]	9.1	1.6	1.0	0.6	1.1	1.0					
Avg. Stride Freq. [Hz]	2.3	2.5	2.4	2.4	2.5	2.4					
Avg. Stride Length [m]	4.8	7.2	7.3	7.2	7.1	7.0					
0 3		64.	3		64		62.3		62.5	61.6	80



Report Created: Sat 3 February 2024 17:34 GMT+10

[] Ranking at each section and finish

No data available at this section -0----

No data available NA



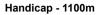
Page 4/10

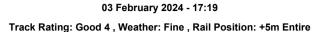


Horse/Jockey Name	Coburg
Final Rank	4
Fastest Section Time (Section)	0:09.11 (Overall)
Top Speed [km/h] (Section)	66.1 (1000m)
Race State	Finished



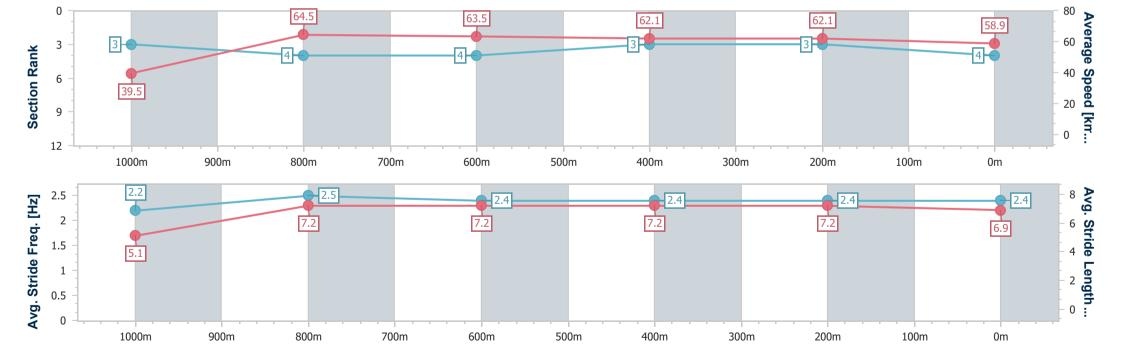
Race 1: CARPET ONE TOOWOOMBA BENCHMARK 60







Section	Overall	1000m	800m	600m	400m	200m				
Section Times	1:07.03 [4] (0:09.11)	0:57.92 [3] (0:11.19)	0:46.73 [4] (0:11.30)	0:35.43 [4] (0:11.60)	0:23.83 [3] (0:11.63)	0:12.20 [3] (0:12.20)	'			
Average Speed [km/h]	39.5	64.5	63.5	62.1	62.1	58.9				
Top Speed [km/h]	61.9	66.1	65.3	64.3	63.2	60.9				
Avg. Dist. to Rail [m]	3.9	0.5	0.2	0.3	0.8	0.6				
Avg. Stride Freq. [Hz]	2.2	2.5	2.4	2.4	2.4	2.4				
Avg. Stride Length [m]	5.1	7.2	7.2	7.2	7.2	6.9				



Report Created: Sat 3 February 2024 17:34 GMT+10

Ranking at each section and finish []

No data available at this section -:----

No data available NA



Page 5/10



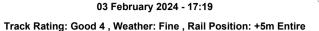
Horse/Jockey Name **Seductive Spur Final Rank** 5 **Fastest Section Time (Section)** 0:09.10 (Overall) Top Speed [km/h] (Section) 65.7 (1000m) Race State Finished



Toowoomba QLD Professional

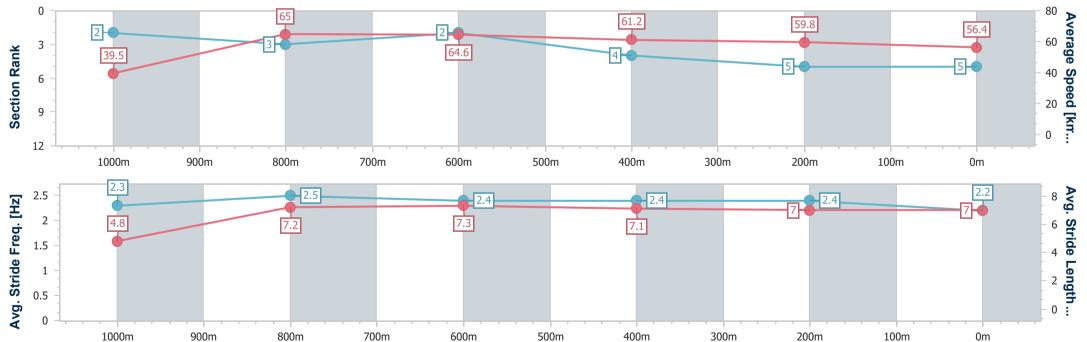
Race 1: CARPET ONE TOOWOOMBA BENCHMARK 60

Handicap - 1100m





Section	Overall	1000m	800m	600m	400m	200m
Section Times	1:08.06 [5] (0:09.10)	0:58.96 [2] (0:11.13)	0:47.83 [3] (0:11.18)	0:36.65 [2] (0:11.80)	0:24.85 [4] (0:12.08)	0:12.77 [5] (0:12.77)
Average Speed [km/h]	39.5	65.0	64.6	61.2	59.8	56.4
Top Speed [km/h]	63.4	65.7	65.3	65.2	60.0	58.6
Avg. Dist. to Rail [m]	4.5	1.4	1.1	1.0	0.7	2.3
Avg. Stride Freq. [Hz]	2.3	2.5	2.4	2.4	2.4	2.2
Avg. Stride Length [m]	4.8	7.2	7.3	7.1	7.0	7.0



Report Created: Sat 3 February 2024 17:34 GMT+10

[] Ranking at each section and finish

No data available at this section -0----

NA No data available



Page 6/10



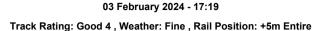
Horse/Jockey Name Recanati Final Rank 6 Fastest Section Time (Section) Top Speed [km/h] (Section) 65.7 (600m) Race State Finished



Toowoomba QLD Professional

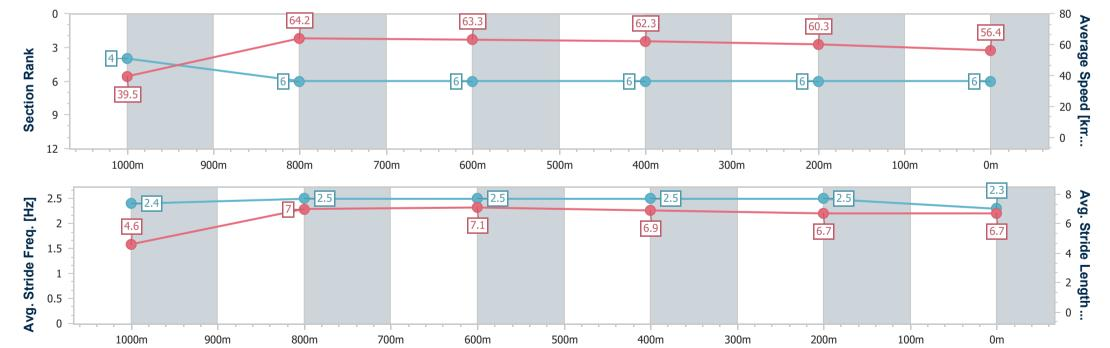
Race 1: CARPET ONE TOOWOOMBA BENCHMARK 60

Handicap - 1100m





Section	Overall	1000m	800m	600m	400m	200m
Section Times	1:08.21 [6] (0:09.14)	0:59.07 [4] (0:11.24)	0:47.83 [6] (0:11.39)	0:36.44 [6] (0:11.62)	0:24.82 [6] (0:12.08)	0:12.74 [6] (0:12.74)
Average Speed [km/h]	39.5	64.2	63.3	62.3	60.3	56.4
Top Speed [km/h]	63.7	65.2	65.3	65.7	61.6	58.8
Avg. Dist. to Rail [m]	5.0	0.3	0.7	1.7	3.4	2.0
Avg. Stride Freq. [Hz]	2.4	2.5	2.5	2.5	2.5	2.3
Avg. Stride Length [m]	4.6	7.0	7.1	6.9	6.7	6.7



Report Created: Sat 3 February 2024 17:34 GMT+10

[] Ranking at each section and finish

-:--- No data available at this section

NA No data available



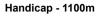
Page 7/10



Horse/Jockey Name	I Love This Hippy
Final Rank	7
Fastest Section Time (Section)	0:09.45 (Overall)
Top Speed [km/h] (Section)	65.5 (800m)
Race State	Finished



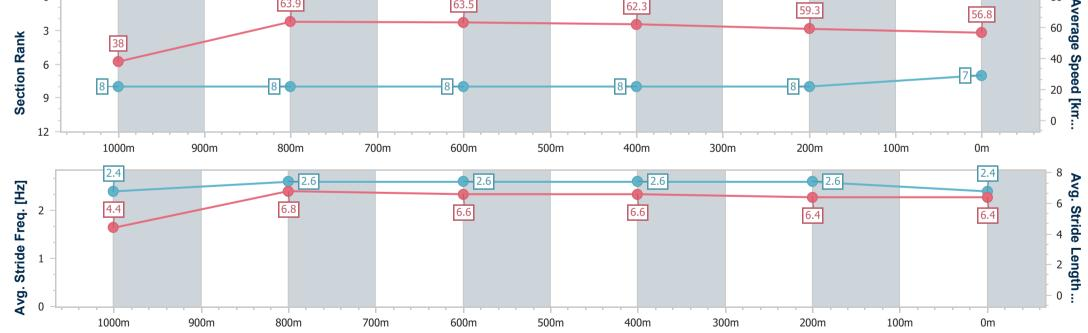
Race 1: CARPET ONE TOOWOOMBA BENCHMARK 60



03 February 2024 - 17:19 Track Rating: Good 4, Weather: Fine, Rail Position: +5m Entire



Section	Overall	1000m	800m	600m	400m	200m				
Section Times	1:08.52 [7] (0:09.45)	0:59.07 [8] (0:11.26)	0:47.81 [8] (0:11.40)	0:36.41 [8] (0:11.61)	0:24.80 [8] (0:12.11)	0:12.69 [8] (0:12.69)				
Average Speed [km/h]	38.0	63.9	63.5	62.3	59.3	56.8				
Top Speed [km/h]	62.1	65.3	65.5	64.0	61.0	58.3				
Avg. Dist. to Rail [m]	6.6	0.7	1.6	1.2	0.7	0.2				
Avg. Stride Freq. [Hz]	2.4	2.6	2.6	2.6	2.6	2.4				
Avg. Stride Length [m]	4.4	6.8	6.6	6.6	6.4	6.4				



Report Created: Sat 3 February 2024 17:34 GMT+10

Ranking at each section and finish []

No data available at this section -:----

No data available NA



Page 8/10



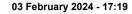
Horse/Jockey Name Final Rank Fastest Section Time (Section) Top Speed [km/h] (Section) Race State By By Music 8 60:09.15 (Overall) 66.2 (800m) Finished



Toowoomba QLD Professional

Race 1: CARPET ONE TOOWOOMBA BENCHMARK 60

Handicap - 1100m



Track Rating: Good 4, Weather: Fine, Rail Position: +5m Entire



Section	Overall	1000m	800m	600m	400m	200m						
Section Times	1:08.65 [8] (0:09.15)	0:59.50 [5] (0:11.23)	0:48.27 [5] (0:11.26)	0:37.01 [5] (0:11.72)	0:25.29 [5] (0:12.43)	0:12.86 [7] (0:12.86)						
verage Speed [km/h]	39.3	64.6	64.3	61.8	58.6	56.1						
Top Speed [km/h]	62.8	65.4	66.2	65.1	59.5	57.8						
vg. Dist. to Rail [m]	7.6	1.9	1.2	1.5	3.1	2.4						
vg. Stride Freq. [Hz]	2.4	2.5	2.4	2.4	2.4	2.3						
g. Stride Length [m]	4.7	7.3	7.4	7.2	6.9	6.8						
3 - 6 - 39.3 9 - 12		5			5		5		58.6		56.1	- 6 - 4 - 2 - 0
1000m	900m	800	m	700m	600m	500m	400m	300m	200m	100m	0m	
2.5 - 2.4 2 - 4.7 1.5 - 1 - 0.5 -		7	.3		7.4		7.2		6.9		6.8	- 1

500m

400m

300m

200m

Report Created: Sat 3 February 2024 17:34 GMT+10

900m

800m

700m

600m

[] Ranking at each section and finish

-:--- No data available at this section

1000m

NA No data available



100m

0m

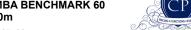
Page 9/10



Horse/Jockey Name	Fiery Ring
Final Rank	9
Fastest Section Time (Section)	0:09.65 (Overall)
Top Speed [km/h] (Section)	65.5 (1000m)
Race State	Finished



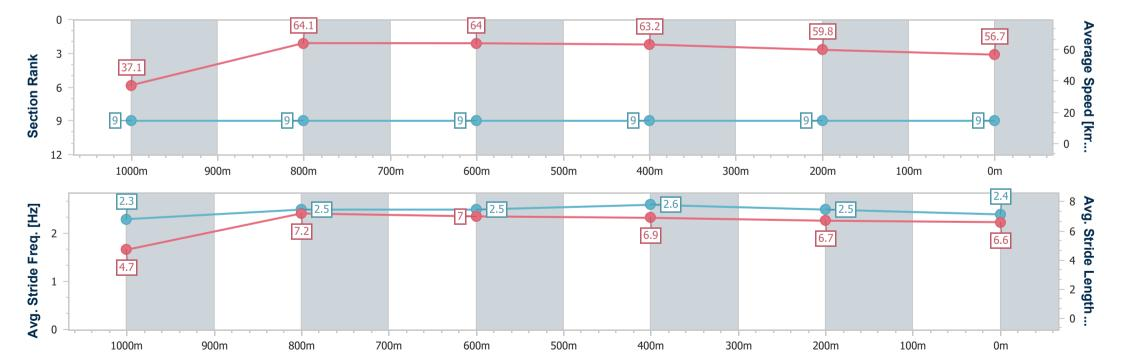
Race 1: CARPET ONE TOOWOOMBA BENCHMARK 60 Handicap - 1100m



03 February 2024 - 17:19

Track Rating: Good 4, Weather: Fine, Rail Position: +5m Entire

	Section	Overall	1000m	800m	600m	400m	200m			
S	Section Times	1:08.67 [9] (0:09.65)	0:59.02 [9] (0:11.24)	0:47.78 [9] (0:11.36)	0:36.42 [9] (0:11.53)	0:24.89 [9] (0:12.20)	0:12.69 [9] (0:12.69)			
Avera	age Speed [km/h]	37.1	64.1	64.0	63.2	59.8	56.7			
To	p Speed [km/h]	60.7	65.5	65.0	65.0	62.8	57.9			
Avg.	. Dist. to Rail [m]	5.6	0.2	2.5	2.2	4.5	4.9			
Avg.	Stride Freq. [Hz]	2.3	2.5	2.5	2.6	2.5	2.4			
Avg.	Stride Length [m]	4.7	7.2	7.0	6.9	6.7	6.6			



Report Created: Sat 3 February 2024 17:34 GMT+10

[] Ranking at each section and finish

-:--- No data available at this section

NA No data available



Page 10/10