

Toowoomba QLD Professional

Race 5: MOCO FOOD SERVICES Maiden Handicap - 1300m

17 February 2024 - 19:50



Track Rating: Good 4, Weather: Fine, Rail Position: +3m Entire

						•							
Sectio Field 1						Overall 1:20.67 (0:08.25)	1200m 1:12.42 (0:10.88)	1000m 1:01.54 (0:11.61)	800m 0:49.93 (0:12.34)	600m 0:37.59 (0:12.56)	400m 0:25.03 (0:12.66)	Last 600m 0:37.59	
Rank	TAB	Horse/Jockey	Barrier	Top Speed [km/h]	Fastest Section								Distance Travelled [m]
1	6	UNLEASH	14	67.7	0:08.76	1:20.67 [1]	1:11.91 [7]	1:00.91 [7]	0:49.14 [7]	0:37.07 [6]	0:24.63 [6]	0:37.07	
		Karl Zechner		1200m	Overall	(0:08.76)	(0:11.00)	(0:11.77)	(0:12.07)	(0:12.44)	(0:12.31)		
2	1	AZUKI	10	68.1	0:08.53	1:20.88 [2]	1:12.35 [3]	1:01.37 [4]	0:49.58 [4]	0:37.38 [5]	0:24.87 [5]	0:37.38	-8
		Justin Stanley		1200m	Overall	(0:08.53)	(0:10.98)	(0:11.79)	(0:12.20)	(0:12.51)	(0:12.45)		
3	13	TIME FOR JACK	12	67.4	0:08.58	1:20.99 [3]	1:12.41 [4]	1:01.43 [5]	0:49.76 [3]	0:37.67 [3]	0:25.19 [3]	0:37.67	-3
		Shania Willis		1200m	Overall	(0:08.58)	(0:10.98)	(0:11.67)	(0:12.09)	(0:12.48)	(0:12.50)		
4	8	BOMBAY BRAWLER	1	65.5	0:08.73	1:21.30 [4]	1:12.57 [6]	1:01.37 [8]	0:49.57 [8]	0:37.42 [8]	0:24.96 [8]	0:37.42	-9
		Alisha Donald		1200m	Overall	(0:08.73)	(0:11.20)	(0:11.80)	(0:12.15)	(0:12.46)	(0:12.39)		
5	3	ALL WIN	8	67.5	0:08.25	1:21.39 [5]	1:13.14 [1]	1:02.26 [1]	0:50.65 [1]	0:38.31 [1]	0:25.75 [1]	0:38.31	-5
		Georgina Cartwright		1200m	Overall	(0:08.25)	(0:10.88)	(0:11.61)	(0:12.34)	(0:12.56)	(0:12.66)		
6	12	RED HOT LOVE	5	64.8	0:08.28	1:21.40 [6]	1:13.12 [2]	1:01.92 [3]	0:50.03 [6]	0:37.73 [7]	0:25.14 [7]	0:37.73	-6
		Rhiannon Payne		1200m	Overall	(0:08.28)	(0:11.20)	(0:11.89)	(0:12.30)	(0:12.59)	(0:12.54)		
7	11	SUPIDOCHARGED	7	66.4	0:08.83	1:21.42 [7]	1:12.59 [10]	1:01.43 [9]	0:49.46 [9]	0:37.54 [9]	0:25.05 [9]	0:37.54	-3
		Madeleine Wishart		1200m	Overall	(0:08.83)	(0:11.16)	(0:11.97)	(0:11.92)	(0:12.49)	(0:12.30)		
8	7	BASIL'S GIFT	9	68.5	0:08.76	1:21.83 [8]	1:13.07 [8]	1:02.25 [6]	0:50.52 [5]	0:38.45 [4]	0:25.95 [4]	0:38.45	-7
		Nozi Tomizawa		1200m	Overall	(0:08.76)	(0:10.82)	(0:11.73)	(0:12.07)	(0:12.50)	(0:12.77)		
9	4	BON'S ZEN	3	65.2	0:08.80	1:22.36 [9]	1:13.56 [9]	1:02.12 [10]	0:50.26 [10]	0:38.18 [10]	0:25.66 [10]	0:38.18	-8
		Cecily Eaton		1200m	Overall	(0:08.80)	(0:11.44)	(0:11.86)	(0:12.08)	(0:12.52)	(0:12.52)		
10	2	JIMMY GIGGLE	13	69.0	0:08.58	1:23.01 [10]	1:14.43 [5]	1:03.63 [2]	0:52.03 [2]	0:39.70 [2]	0:27.21 [2]	0:39.70	-8
		Les Tilley		1200m	Overall	(0:08.58)	(0:10.80)	(0:11.60)	(0:12.33)	(0:12.49)	(0:13.04)		

Scratched: Gold Dazzler (#5), Dustyiam (#14), Everclear (#9), Forgets Me Not (#10)

Report Created: Sat 17 February 2024 21:04 GMT+ (Note: Timing is based on position data)

[] Ranking at each section and finish .:-..- No data available at this section

NA No data available

SCN Saddle cloth number
DNF Did not finish

DNF Did not finish
DNT Did not track



Page 1/12



Toowoomba QLD Professional

Race 5: MOCO FOOD SERVICES Maiden Handicap - 1300m

17 February 2024 - 19:50



Track Rating: Good 4, Weather: Fine, Rail Position: +3m Entire

Section	200m	Last 600m
Field Times	0:12.37	0:37.59
	(0:12.37)	

						,			
Rank	TAB	B Horse/Jockey	Barrier	Top Speed [km/h]	Fastest Section		Margin		Distance Travelled [m]
1	6	UNLEASH	14	67.7	0:08.76	0:12.32 [3]	1:20.67	0:37.07	
		Karl Zechner		1200m	Overall	(0:12.32)			
2	1	AZUKI	10	68.1	0:08.53	0:12.42 [4]	1L	0:37.38	-8
		Justin Stanley		1200m	Overall	(0:12.42)			
3	13	TIME FOR JACK	12	67.4	0:08.58	0:12.69 [2]	1.5L	0:37.67	-3
		Shania Willis		1200m	Overall	(0:12.69)			
4	8	BOMBAY BRAWLER	1	65.5	0:08.73	0:12.57 [7]	3.3L	0:37.42	-9
		Alisha Donald		1200m	Overall	(0:12.57)			
5	3	ALL WIN	8	67.5	0:08.25	0:13.09 [1]	3.8L	0:38.31	-5
		Georgina Cartwright		1200m	Overall	(0:13.09)			
6	12	RED HOT LOVE	5	64.8	0:08.28	0:12.60 [8]	3.9L	0:37.73	-6
		Rhiannon Payne		1200m	Overall	(0:12.60)			
7	11	SUPIDOCHARGED	7	66.4	0:08.83	0:12.75 [6]	4L	0:37.54	-3
		Madeleine Wishart		1200m	Overall	(0:12.75)			
8	7	BASIL'S GIFT	9	68.5	0:08.76	0:13.18 [5]	6.3L	0:38.45	-7
		Nozi Tomizawa		1200m	Overall	(0:13.18)			
9	4	BON'S ZEN	3	65.2	0:08.80	0:13.14 [10]	9.3L	0:38.18	-8
		Cecily Eaton		1200m	Overall	(0:13.14)			
10	2	JIMMY GIGGLE	13	69.0	0:08.58	0:14.17 [9]	13.1L	0:39.70	-8
		Les Tilley		1200m	Overall	(0:14.17)			

Scratched: Gold Dazzler (#5), Dustyiam (#14), Everclear (#9), Forgets Me Not (#10)

Report Created: Sat 17 February 2024 21:04 GMT+ (Note: Timing is based on position data)

[] Ranking at each section and finish
-:---- No data available at this section

NA

No data available at this s

SCN Saddle cloth number
DNF Did not finish
DNT Did not track





Horse/Jockey Name Unleash Final Rank 1 Fastest Section Time (Section) Top Speed [km/h] (Section) Race State Unleash 6 67.7 (1200m) Finished



Toowoomba QLD Professional

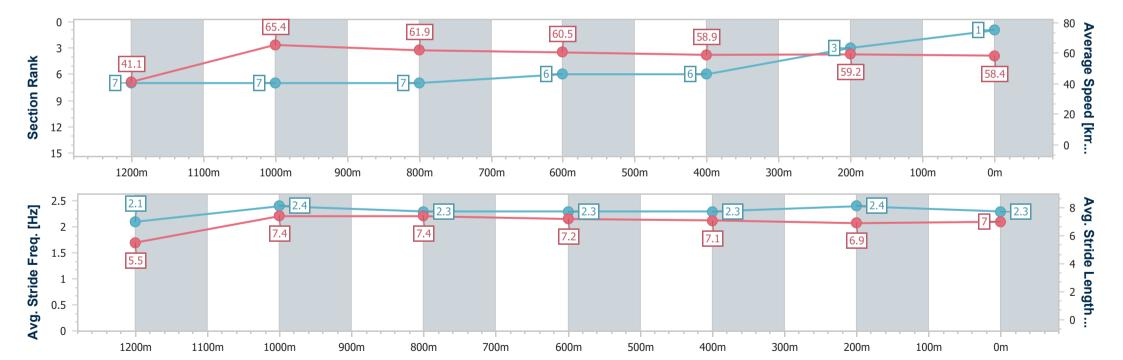
Race 5: MOCO FOOD SERVICES Maiden Handicap - 1300m



17 February 2024 - 19:50

Track Rating: Good 4, Weather: Fine, Rail Position: +3m Entire

Section	Overall	1200m	1000m	800m	600m	400m	200m
Section Times	1:20.67 [1] (0:08.76)	1:11.91 [7] (0:11.00)	1:00.91 [7] (0:11.77)	0:49.14 [7] (0:12.07)	0:37.07 [6] (0:12.44)	0:24.63 [6] (0:12.31)	0:12.32 [3] (0:12.32)
Average Speed [km/h]	41.1	65.4	61.9	60.5	58.9	59.2	58.4
Top Speed [km/h]	63.9	67.7	63.1	61.6	60.2	60.7	60.3
Avg. Dist. to Rail [m]	10.8	4.8	2.6	4.1	3.3	3.8	3.8
Avg. Stride Freq. [Hz]	2.1	2.4	2.3	2.3	2.3	2.4	2.3
Avg. Stride Length [m]	5.5	7.4	7.4	7.2	7.1	6.9	7.0



Report Created: Sat 17 February 2024 21:04 GMT+10

[] Ranking at each section and finish

-:--- No data available at this section

NA No data available



Page 3/12



Horse/Jockey Name Azuki Final Rank 2 Fastest Section Time (Section) 0:08.53 (Overall) Top Speed [km/h] (Section) 68.1 (1200m) Race State Finished



Toowoomba QLD Professional

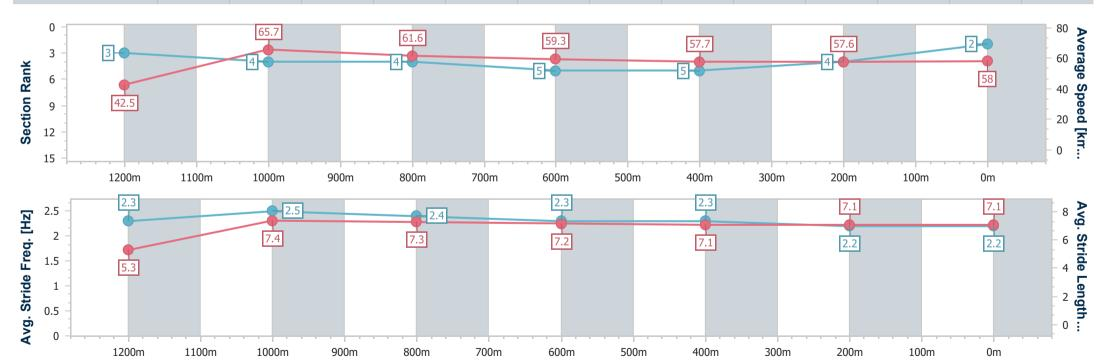
Race 5: MOCO FOOD SERVICES Maiden Handicap - 1300m



17 February 2024 - 19:50

Track Rating: Good 4, Weather: Fine, Rail Position: +3m Entire

Section	Overall	1200m	1000m	800m	600m	400m	200m
Section Times	1:20.88 [2] (0:08.53)	1:12.35 [3] (0:10.98)	1:01.37 [4] (0:11.79)	0:49.58 [4] (0:12.20)	0:37.38 [5] (0:12.51)	0:24.87 [5] (0:12.45)	0:12.42 [4] (0:12.42)
Average Speed [km/h]	42.5	65.7	61.6	59.3	57.7	57.6	58.0
Top Speed [km/h]	64.0	68.1	63.3	60.3	58.1	59.6	59.5
Avg. Dist. to Rail [m]	9.2	5.7	3.2	1.3	0.5	0.6	1.1
Avg. Stride Freq. [Hz]	2.3	2.5	2.4	2.3	2.3	2.2	2.2
Avg. Stride Length [m]	5.3	7.4	7.3	7.2	7.1	7.1	7.1



Report Created: Sat 17 February 2024 21:04 GMT+10

[] Ranking at each section and finish

-:--- No data available at this section

NA No data available



Page 4/12



Horse/Jockey Name Time For Jack Final Rank 3 Fastest Section Time (Section) Top Speed [km/h] (Section) Race State Finished Time For Jack 0:08.58 (Overall) Finished



Toowoomba QLD Professional

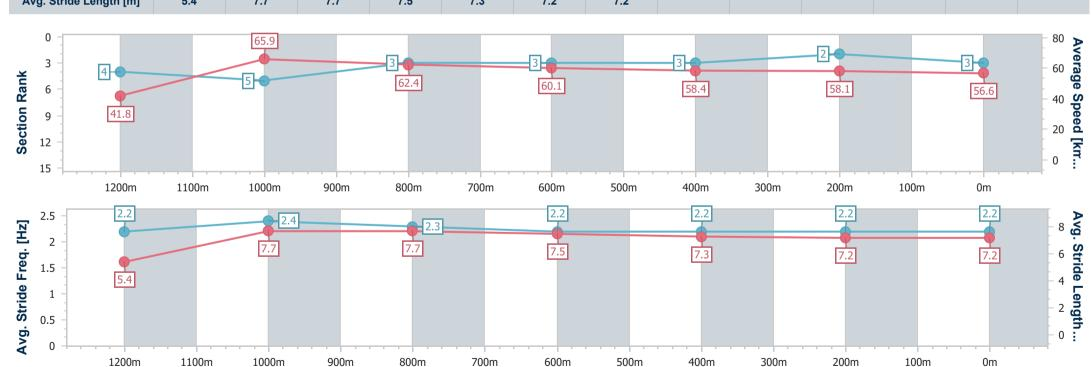
Race 5: MOCO FOOD SERVICES Maiden Handicap - 1300m



17 February 2024 - 19:50

Track Rating: Good 4, Weather: Fine, Rail Position: +3m Entire

Section	Overall	1200m	1000m	800m	600m	400m	200m
Section Times	1:20.99 [3] (0:08.58)	1:12.41 [4] (0:10.98)	1:01.43 [5] (0:11.67)	0:49.76 [3] (0:12.09)	0:37.67 [3] (0:12.48)	0:25.19 [3] (0:12.50)	0:12.69 [2] (0:12.69)
Average Speed [km/h]	41.8	65.9	62.4	60.1	58.4	58.1	56.6
Top Speed [km/h]	63.0	67.4	63.4	62.1	58.8	59.1	58.2
Avg. Dist. to Rail [m]	9.3	4.9	3.2	3.0	2.2	2.0	1.6
Avg. Stride Freq. [Hz]	2.2	2.4	2.3	2.2	2.2	2.2	2.2
Avg. Stride Length [m]	5.4	7.7	7.7	7.5	7.3	7.2	7.2



Report Created: Sat 17 February 2024 21:04 GMT+10

[] Ranking at each section and finish

-:--- No data available at this section

NA No data available



Page 5/12



Horse/Jockey Name Final Rank Fastest Section Time (Section) Top Speed [km/h] (Section) Race State Bombay Brawler 4 0:08.73 (Overall) 65.5 (1200m) Finished



Toowoomba QLD Professional

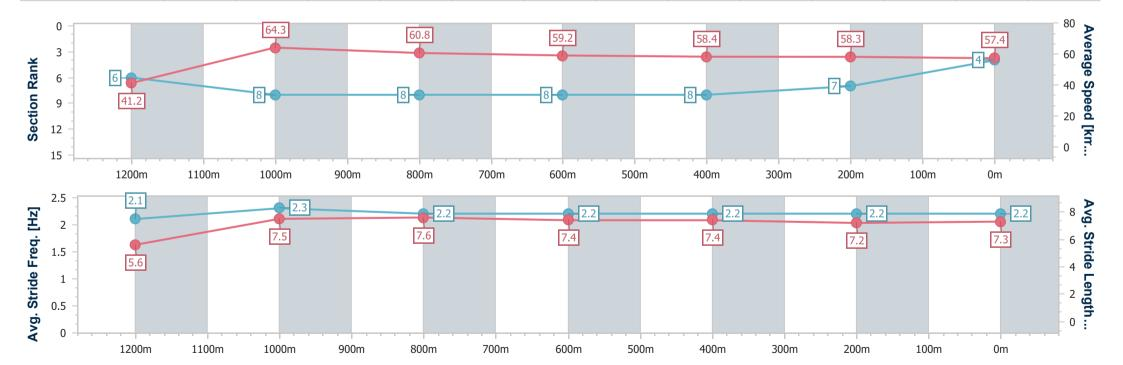
Race 5: MOCO FOOD SERVICES Maiden Handicap - 1300m



17 February 2024 - 19:50

Track Rating: Good 4, Weather: Fine, Rail Position: +3m Entire

Section	Overall	1200m	1000m	800m	600m	400m	200m
Section Times	1:21.30 [4] (0:08.73)	1:12.57 [6] (0:11.20)	1:01.37 [8] (0:11.80)	0:49.57 [8] (0:12.15)	0:37.42 [8] (0:12.46)	0:24.96 [8] (0:12.39)	0:12.57 [7] (0:12.57)
Average Speed [km/h]	41.2	64.3	60.8	59.2	58.4	58.3	57.4
Top Speed [km/h]	63.9	65.5	63.5	60.6	58.8	59.2	59.1
Avg. Dist. to Rail [m]	1.0	1.9	1.2	0.9	1.4	1.9	1.5
Avg. Stride Freq. [Hz]	2.1	2.3	2.2	2.2	2.2	2.2	2.2
Avg. Stride Length [m]	5.6	7.5	7.6	7.4	7.4	7.2	7.3



Report Created: Sat 17 February 2024 21:04 GMT+10

[] Ranking at each section and finish

-:--- No data available at this section

NA No data available



Page 6/12



Horse/Jockey Name All Win Final Rank 5 Fastest Section Time (Section) Top Speed [km/h] (Section) Race State All Win 5 67.5 (1200m) Finished



Toowoomba QLD Professional

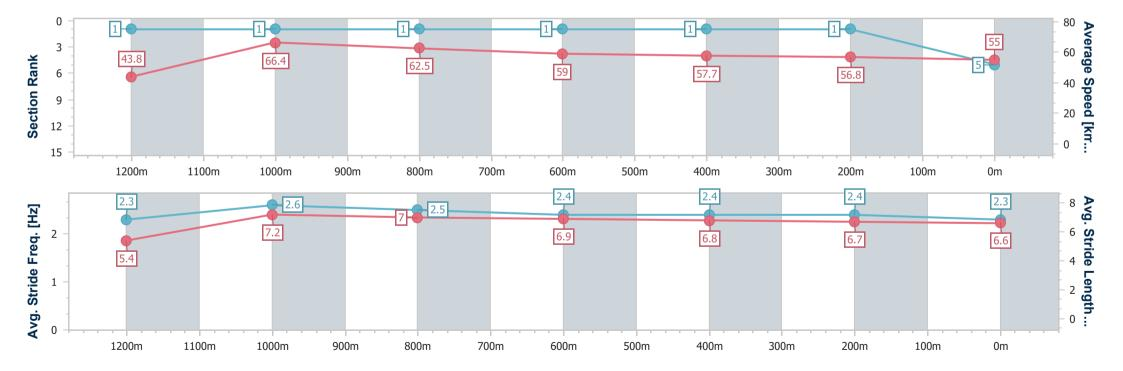
Race 5: MOCO FOOD SERVICES Maiden Handicap - 1300m



17 February 2024 - 19:50

Track Rating: Good 4, Weather: Fine, Rail Position: +3m Entire

Section	Overall	1200m	1000m	800m	600m	400m	200m
Section Times	1:21.39 [5] (0:08.25)	1:13.14 [1] (0:10.88)	1:02.26 [1] (0:11.61)	0:50.65 [1] (0:12.34)	0:38.31 [1] (0:12.56)	0:25.75 [1] (0:12.66)	0:13.09 [1] (0:13.09)
Average Speed [km/h]	43.8	66.4	62.5	59.0	57.7	56.8	55.0
Top Speed [km/h]	65.0	67.5	64.6	60.7	58.2	58.2	56.2
Avg. Dist. to Rail [m]	6.5	3.4	2.6	2.5	1.1	0.4	1.1
Avg. Stride Freq. [Hz]	2.3	2.6	2.5	2.4	2.4	2.4	2.3
Avg. Stride Length [m]	5.4	7.2	7.0	6.9	6.8	6.7	6.6



Report Created: Sat 17 February 2024 21:04 GMT+10

[] Ranking at each section and finish

-:--- No data available at this section

NA No data available



Page 7/12



Horse/Jockey Name Red Hot Love Final Rank 6 Fastest Section Time (Section) 0:08.28 (Overall) Top Speed [km/h] (Section) 64.8 (1200m) Race State Finished



Toowoomba QLD Professional

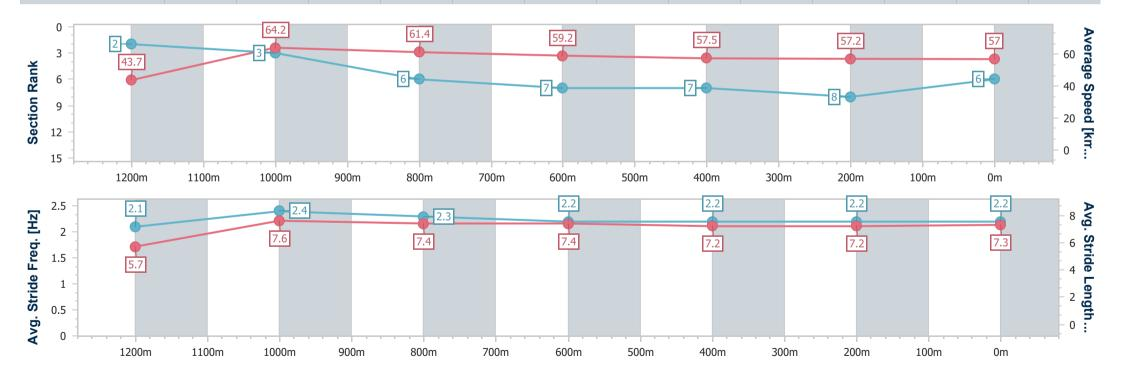
Race 5: MOCO FOOD SERVICES Maiden Handicap - 1300m



17 February 2024 - 19:50

Track Rating: Good 4, Weather: Fine, Rail Position: +3m Entire

Section	Overall	1200m	1000m	800m	600m	400m	200m
Section Times	1:21.40 [6] (0:08.28)	1:13.12 [2] (0:11.20)	1:01.92 [3] (0:11.89)	0:50.03 [6] (0:12.30)	0:37.73 [7] (0:12.59)	0:25.14 [7] (0:12.54)	0:12.60 [8] (0:12.60)
Average Speed [km/h]	43.7	64.2	61.4	59.2	57.5	57.2	57.0
Top Speed [km/h]	64.5	64.8	64.2	60.0	59.0	58.2	58.2
Avg. Dist. to Rail [m]	4.4	3.0	3.0	2.8	1.7	1.7	0.6
Avg. Stride Freq. [Hz]	2.1	2.4	2.3	2.2	2.2	2.2	2.2
Avg. Stride Length [m]	5.7	7.6	7.4	7.4	7.2	7.2	7.3



Report Created: Sat 17 February 2024 21:04 GMT+10

[] Ranking at each section and finish

-:--- No data available at this section

NA No data available



Page 8/12



Horse/Jockey Name Final Rank 7 Fastest Section Time (Section) Top Speed [km/h] (Section) Race State Supidocharged 0:08.83 (Overall) 66.4 (1200m) Finished



Toowoomba QLD Professional

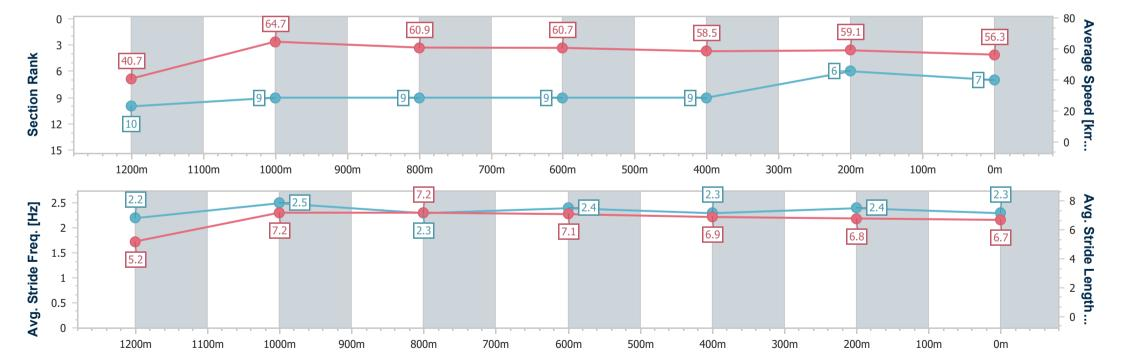
Race 5: MOCO FOOD SERVICES Maiden Handicap - 1300m



17 February 2024 - 19:50

Track Rating: Good 4, Weather: Fine, Rail Position: +3m Entire

Section	Overall	1200m	1000m	800m	600m	400m	200m
Section Times	1:21.42 [7] (0:08.83)	1:12.59 [10] (0:11.16)	1:01.43 [9] (0:11.97)	0:49.46 [9] (0:11.92)	0:37.54 [9] (0:12.49)	0:25.05 [9] (0:12.30)	0:12.75 [6] (0:12.75)
Average Speed [km/h]	40.7	64.7	60.9	60.7	58.5	59.1	56.3
Top Speed [km/h]	62.9	66.4	62.0	61.9	59.9	60.7	58.2
Avg. Dist. to Rail [m]	5.4	4.1	3.7	2.2	2.6	2.8	5.2
Avg. Stride Freq. [Hz]	2.2	2.5	2.3	2.4	2.3	2.4	2.3
Avg. Stride Length [m]	5.2	7.2	7.2	7.1	6.9	6.8	6.7



Report Created: Sat 17 February 2024 21:04 GMT+10

[] Ranking at each section and finish

-:--- No data available at this section

NA No data available



Page 9/12



Horse/Jockey Name Final Rank Fastest Section Time (Section) Top Speed [km/h] (Section) Race State Basil's Gift 8 0:08.76 (Overall) 68.5 (1200m) Finished



Toowoomba QLD Professional

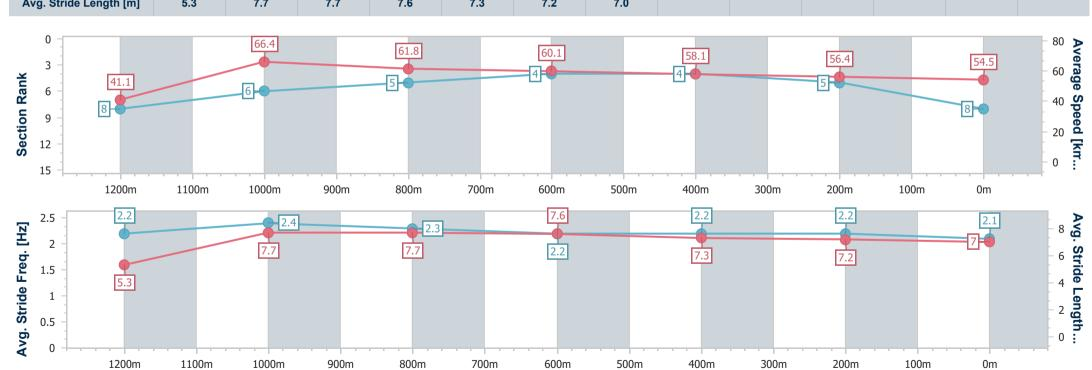
Race 5: MOCO FOOD SERVICES Maiden Handicap - 1300m



17 February 2024 - 19:50

Track Rating: Good 4, Weather: Fine, Rail Position: +3m Entire

Section	Overall	1200m	1000m	800m	600m	400m	200m
Section Times	1:21.83 [8] (0:08.76)	1:13.07 [8] (0:10.82)	1:02.25 [6] (0:11.73)	0:50.52 [5] (0:12.07)	0:38.45 [4] (0:12.50)	0:25.95 [4] (0:12.77)	0:13.18 [5] (0:13.18)
Average Speed [km/h]	41.1	66.4	61.8	60.1	58.1	56.4	54.5
Top Speed [km/h]	65.7	68.5	63.4	61.5	59.0	57.7	56.4
Avg. Dist. to Rail [m]	4.4	1.4	1.5	1.8	1.6	0.9	0.6
Avg. Stride Freq. [Hz]	2.2	2.4	2.3	2.2	2.2	2.2	2.1
Avg. Stride Length [m]	5.3	7.7	7.7	7.6	7.3	7.2	7.0



Report Created: Sat 17 February 2024 21:04 GMT+10

[] Ranking at each section and finish

-:--- No data available at this section

NA No data available



Page 10/12



Horse/Jockey Name Final Rank 9 Fastest Section Time (Section) Top Speed [km/h] (Section) Race State Bon's Zen 0:08.80 (Overall) 65.2 (1200m) Finished



Toowoomba QLD Professional

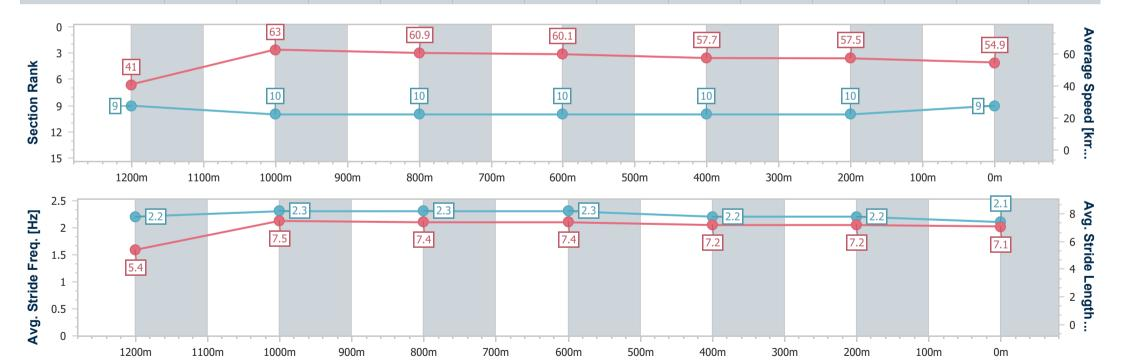
Race 5: MOCO FOOD SERVICES Maiden Handicap - 1300m



17 February 2024 - 19:50

Track Rating: Good 4, Weather: Fine, Rail Position: +3m Entire

Section	Overall	1200m	1000m	800m	600m	400m	200m
Section Times	1:22.36 [9] (0:08.80)	1:13.56 [9] (0:11.44)	1:02.12 [10] (0:11.86)	0:50.26 [10] (0:12.08)	0:38.18 [10] (0:12.52)	0:25.66 [10] (0:12.52)	0:13.14 [10] (0:13.14)
Average Speed [km/h]	41.0	63.0	60.9	60.1	57.7	57.5	54.9
Top Speed [km/h]	62.0	65.2	62.1	61.9	59.3	58.8	55.8
Avg. Dist. to Rail [m]	3.0	1.5	1.4	1.6	1.3	0.7	1.8
Avg. Stride Freq. [Hz]	2.2	2.3	2.3	2.3	2.2	2.2	2.1
Avg. Stride Length [m]	5.4	7.5	7.4	7.4	7.2	7.2	7.1



Report Created: Sat 17 February 2024 21:04 GMT+10

[] Ranking at each section and finish

-:--- No data available at this section

NA No data available



Page 11/12



Horse/Jockey Name Jimmy Giggle Final Rank 10 Fastest Section Time (Section) Top Speed [km/h] (Section) 69.0 (1200m) Race State Finished



Toowoomba QLD Professional

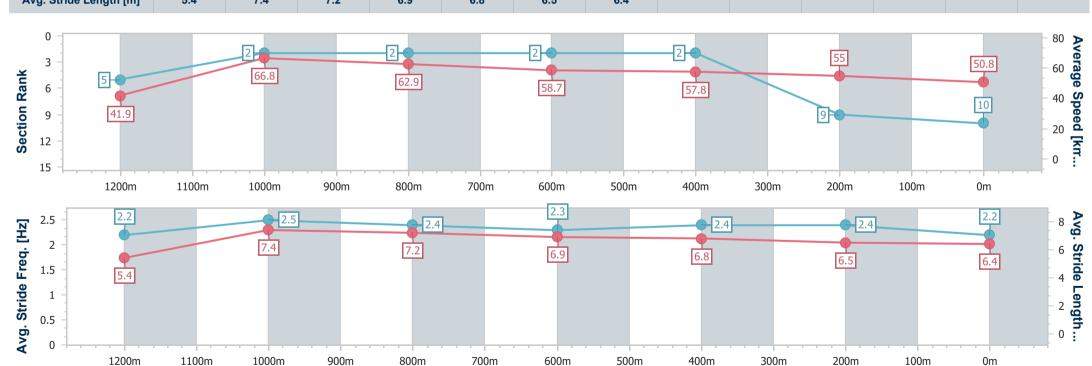
Race 5: MOCO FOOD SERVICES Maiden Handicap - 1300m



17 February 2024 - 19:50

Track Rating: Good 4, Weather: Fine, Rail Position: +3m Entire

Section	Overall	1200m	1000m	800m	600m	400m	200m
Section Times	1:23.01 [10] (0:08.58)	1:14.43 [5] (0:10.80)	1:03.63 [2] (0:11.60)	0:52.03 [2] (0:12.33)	0:39.70 [2] (0:12.49)	0:27.21 [2] (0:13.04)	0:14.17 [9] (0:14.17)
Average Speed [km/h]	41.9	66.8	62.9	58.7	57.8	55.0	50.8
Top Speed [km/h]	66.3	69.0	66.6	61.9	59.4	57.7	53.0
Avg. Dist. to Rail [m]	10.4	6.4	3.8	2.1	0.7	0.5	1.6
Avg. Stride Freq. [Hz]	2.2	2.5	2.4	2.3	2.4	2.4	2.2
Avg. Stride Length [m]	5.4	7.4	7.2	6.9	6.8	6.5	6.4



Report Created: Sat 17 February 2024 21:04 GMT+10

[] Ranking at each section and finish

-:--- No data available at this section

NA No data available

