

Ladbrokes Cannon Park QLD Professional

Race 1: ELDERS REAL ESTATE TABLELANDS Maiden Handicap - 950m

19 February 2024 - 13:40



Track Rating: Heavy 8, Weather: Overcast, Rail Position: True

Section Field		i				Overall 0:55.62 (0:10.26)	800m 0:45.36 (0:10.30)	600m 0:35.06 (0:10.92)	400m 0:24.14 (0:11.90)	200m 0:12.24 (0:12.24)		Last 600m 0:00.00	
Rank	TAE	Horse/Jockey	Barrier	Top Speed [km/h]	Fastest Section					Margin	Margin		Distance Travelled [m]
1	2	BRADSHAW	1	69.6	0:10.57	0:55.62 [1]	0:44.92 [8]	0:34.35 [8]	0:23.39 [7]	0:11.79 [4]	0:55.62	0:34.35	
		Jason Taylor		800m	800m	(0:10.70)	(0:10.57)	(0:10.96)	(0:11.60)	(0:11.79)			
2	7	ATOMIC THEORY	10	71.3	0:10.26	0:55.84 [2]	0:45.58 [1]	0:35.18 [4]	0:23.75 [6]	0:12.06 [3]	1.3L	0:35.18	+1
		Jenna Edwards		800m	Overall	(0:10.26)	(0:10.40)	(0:11.43)	(0:11.69)	(0:12.06)			
3	9	POWER SHOW Gabrielle Semmens	9	Data was no tracked for		-(,	-:	-(,	-(,	-(,	1.4L	-:	
4	3	HE CAN JAJA	5	70.6	0:10.35	0:55.91 [4]	0:45.38 [6]	0:35.03 [6]	0:23.99 [4]	0:12.23 [2]	1.6L	0:35.03	-3
		Nathan Thomas		800m	800m	(0:10.53)	(0:10.35)	(0:11.04)	(0:11.76)	(0:12.23)			
5	5	NOVEMBER RHYTHM	2	68.9	0:10.52	0:56.17 [5]	0:45.65 [5]	0:35.07 [7]	0:23.92 [8]	0:12.15 [6]	3.1L	0:35.07	-1
		Frank Edwards		Overall	Overall	(0:10.52)	(0:10.58)	(0:11.15)	(0:11.77)	(0:12.15)			
6	1	THREEBROTHERS	4	71.3	0:10.02	0:56.24 [6]	0:45.70 [7]	0:35.68 [1]	0:24.76 [1]	0:12.86 [1]	3.3L	0:35.68	-5
		Ryan Wiggins		800m	800m	(0:10.54)	(0:10.02)	(0:10.92)	(0:11.90)	(0:12.86)			
7	10	YANIT	3	70.0	0:10.40	0:56.73 [7]	0:46.33 [4]	0:35.89 [5]	0:24.78 [5]	0:12.63 [7]	6.1L	0:35.89	-3
		Tessa Townsend		800m	Overall	(0:10.40)	(0:10.44)	(0:11.11)	(0:12.15)	(0:12.63)			
8	8	EARTHA	6	71.0	0:10.26	0:57.29 [8]	0:46.97 [2]	0:36.71 [2]	0:25.51 [2]	0:13.35 [5]	9.4L	0:36.71	-2
		Scott Sheargold		800m	800m	(0:10.32)	(0:10.26)	(0:11.20)	(0:12.16)	(0:13.35)			
9	6	HUBBLE ULTRA	8	71.3	0:10.23	0:57.45 [9]	0:47.07 [3]	0:36.84 [3]	0:25.64 [3]	0:13.30 [8]	10.2L	0:36.84	-2
		Ashley Butler		800m	800m	(0:10.38)	(0:10.23)	(0:11.20)	(0:12.34)	(0:13.30)			
10	4	IT'S BEEN A TREK	7	68.0	0:10.72	0:57.85 [10]	0:47.13 [9]	0:36.38 [9]	0:24.76 [9]	0:12.56 [9]	12.5L	0:36.38	-3
		Graham Kliese		800m	Overall	(0:10.72)	(0:10.75)	(0:11.62)	(0:12.20)	(0:12.56)			

Report Created: Mon 19 February 2024 14:19 GMT (Note: Timing is based on position data)

- [] Ranking at each section and finish
- -:--- No data available at this section

NA No data available

SCN Saddle cloth number

DNF Did not finish

DNT Did not track



Page 1/11

Horse/Jockey Name	Bradshaw
Final Rank	1
Fastest Section Time (Section)	0:10.57 (800m)
Top Speed [km/h] (Section)	69.6 (800m)
Race State	Finished



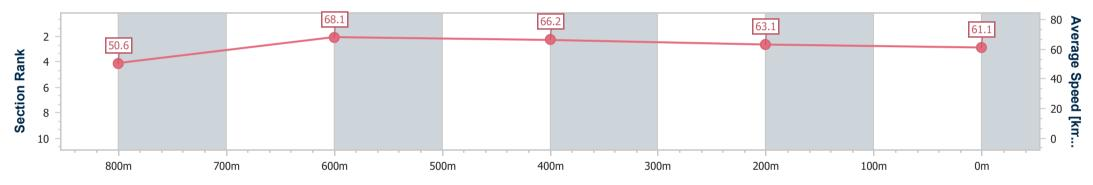


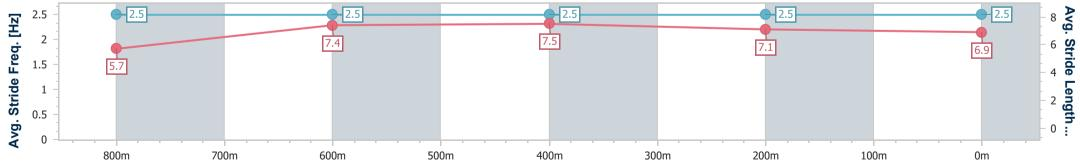
Page 2/11

data processed by

Track Rating: Heavy 8, Weather: Overcast, Rail Position: True

Section	Overall	800m	600m	400m	200m				
Section Times	0:55.62 [1] (0:10.70)	0:44.92 [8] (0:10.57)	0:34.35 [8] (0:10.96)	0:23.39 [7] (0:11.60)	0:11.79 [4] (0:11.79)				
Average Speed [km/h]	50.6	68.1	66.2	63.1	61.1				
Top Speed [km/h]	68.7	69.6	68.0	64.3	64.0				
Avg. Dist. to Rail [m]	2.6	0.6	1.5	7.7	10.4				
Avg. Stride Freq. [Hz]	2.5	2.5	2.5	2.5	2.5				
Avg. Stride Length [m]	5.7	7.4	7.5	7.1	6.9				





Report Created: Mon 19 February 2024 14:19 GMT+10

Ranking at each section and finish []

No data available at this section -0----

No data available NA

1	

E

Т

Atomic Theory
2
0:10.26 (Overall)
71.3 (800m)
Finished

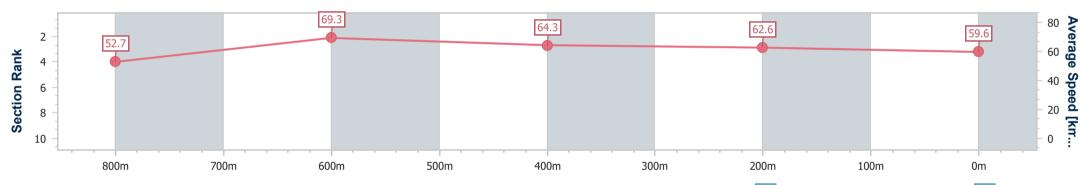


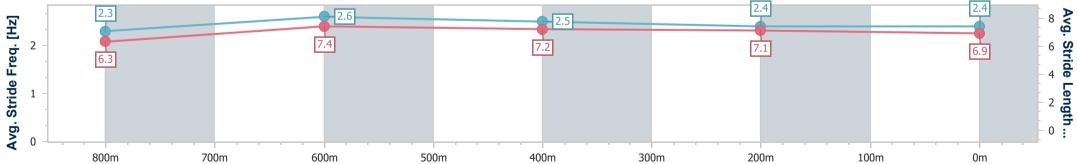


RNS

Track Rating: Heavy 8, Weather: Overcast, Rail Position: True

Section	Overall	800m	600m	400m	200m
Section Times	0:55.84 [2] (0:10.26)	0:45.58 [1] (0:10.40)	0:35.18 [4] (0:11.43)	0:23.75 [6] (0:11.69)	0:12.06 [3] (0:12.06)
Average Speed [km/h]	52.7	69.3	64.3	62.6	59.6
Top Speed [km/h]	70.5	71.3	66.8	63.9	62.6
Avg. Dist. to Rail [m]	10.9	7.0	4.2	5.8	8.5
Avg. Stride Freq. [Hz]	2.3	2.6	2.5	2.4	2.4
Avg. Stride Length [m]	6.3	7.4	7.2	7.1	6.9





Report Created: Mon 19 February 2024 14:19 GMT+10

Ranking at each section and finish []

No data available at this section -0----

No data available NA



Page 3/11

E

Т

He Can Jaja
4
0:10.35 (800m)
70.6 (800m)
Finished



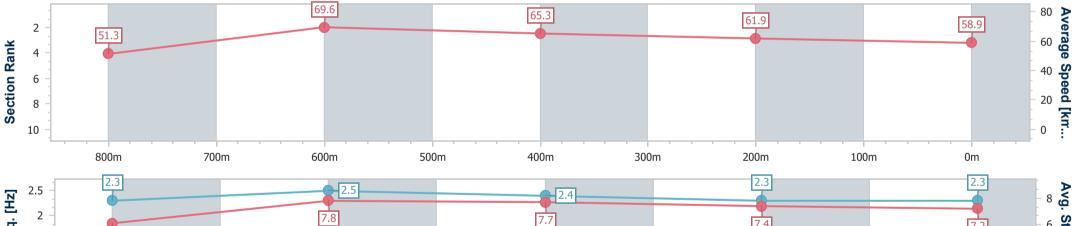


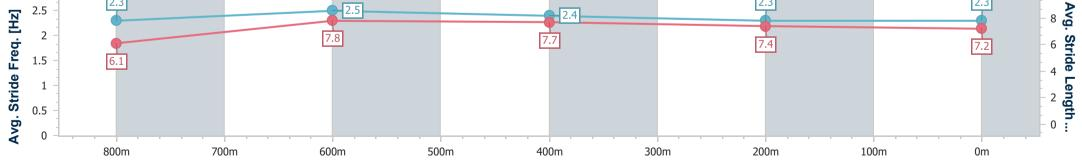
Page 4/11

data processed by

Track Rating: Heavy 8, Weather: Overcast, Rail Position: True

Section	Overall	800m	600m	400m	200m			
Section Times	0:55.91 [4] (0:10.53)	0:45.38 [6] (0:10.35)	0:35.03 [6] (0:11.04)	0:23.99 [4] (0:11.76)	0:12.23 [2] (0:12.23)			
Average Speed [km/h]	51.3	69.6	65.3	61.9	58.9			
Top Speed [km/h]	69.9	70.6	67.9	63.2	61.9			
Avg. Dist. to Rail [m]	5.2	1.9	0.9	4.8	5.5			
Avg. Stride Freq. [Hz]	2.3	2.5	2.4	2.3	2.3			
Avg. Stride Length [m]	6.1	7.8	7.7	7.4	7.2			





Report Created: Mon 19 February 2024 14:19 GMT+10

[] Ranking at each section and finish

-:--- No data available at this section

'	

Horse/Jockey Name	November Rhythm
Final Rank	5
Fastest Section Time (Section)	0:10.52 (Overall)
Top Speed [km/h] (Section)	68.9 (Overall)
Race State	Finished



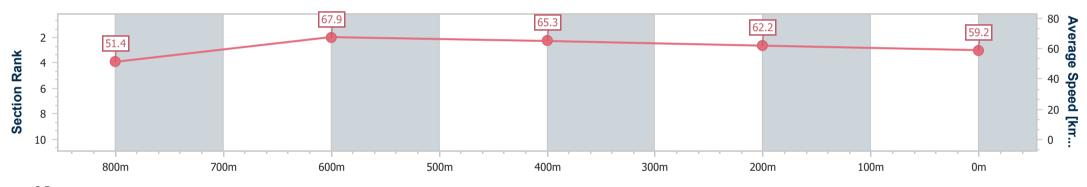


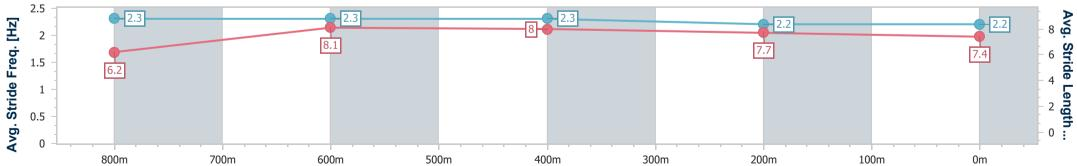
Page 5/11

data processed by

Track Rating: Heavy 8, Weather: Overcast, Rail Position: True

Section	Overall	800m	600m	400m	200m				
Section Times	0:56.17 [5] (0:10.52)	0:45.65 [5] (0:10.58)	0:35.07 [7] (0:11.15)	0:23.92 [8] (0:11.77)	0:12.15 [6] (0:12.15)				
Average Speed [km/h]	51.4	67.9	65.3	62.2	59.2				
Top Speed [km/h]	68.9	68.7	67.6	63.6	61.6				
Avg. Dist. to Rail [m]	3.1	0.2	1.6	6.3	4.9				
Avg. Stride Freq. [Hz]	2.3	2.3	2.3	2.2	2.2				
Avg. Stride Length [m]	6.2	8.1	8.0	7.7	7.4				





Report Created: Mon 19 February 2024 14:19 GMT+10

Ranking at each section and finish []

No data available at this section -0----

No data available NA

1	

Т

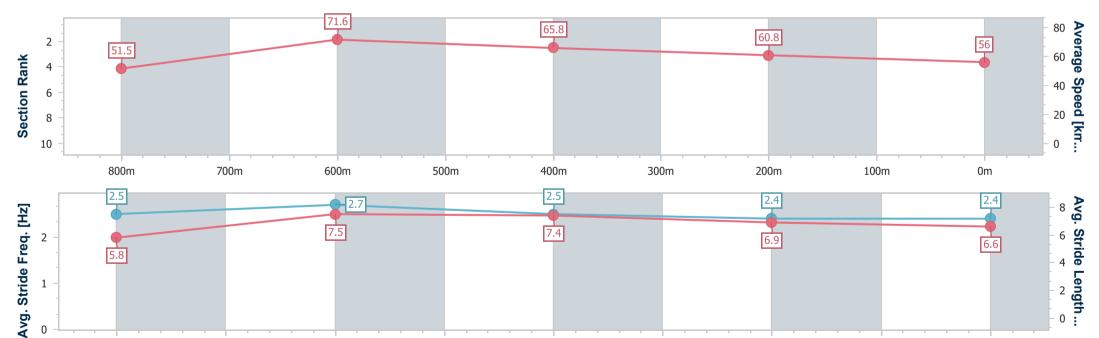
Horse/Jockey Name	Threebrothers
Final Rank	6
Fastest Section Time (Section)	0:10.02 (800m)
Гор Speed [km/h] (Section)	71.3 (800m)
Race State	Finished





Track Rating: Heavy 8, Weather: Overcast, Rail Position: True

Section	Overall	800m	600m	400m	200m				
Section Times	0:56.24 [6] (0:10.54)	0:45.70 [7] (0:10.02)	0:35.68 [1] (0:10.92)	0:24.76 [1] (0:11.90)	0:12.86 [1] (0:12.86)				
Average Speed [km/h]	51.5	71.6	65.8	60.8	56.0				
Top Speed [km/h]	70.2	71.3	69.4	62.2	59.8				
Avg. Dist. to Rail [m]	3.0	1.5	0.5	2.5	3.6				
Avg. Stride Freq. [Hz]	2.5	2.7	2.5	2.4	2.4				
Avg. Stride Length [m]	5.8	7.5	7.4	6.9	6.6				



400m

300m

200m

100m

0m

data processed by

Page 6/11

Report Created: Mon 19 February 2024 14:19 GMT+10

700m

600m

500m

Ranking at each section and finish []

No data available at this section -0----

No data available NA

800m

0

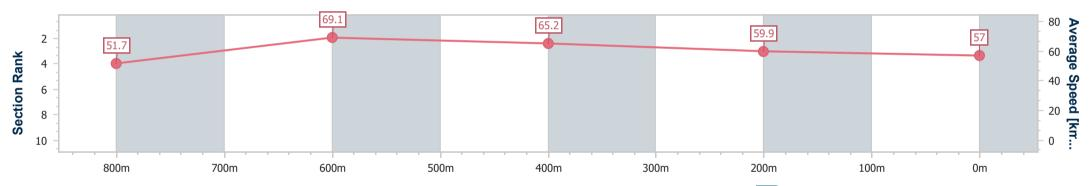
Yanit
7
0:10.40 (Overall)
70.0 (800m)
Finished

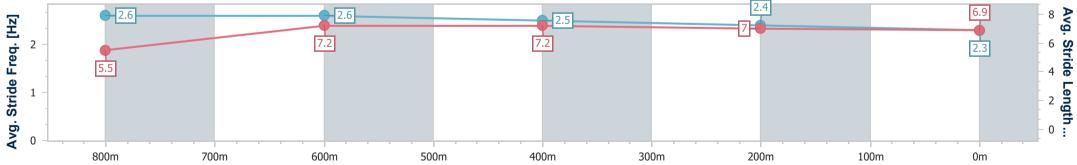




Track Rating: Heavy 8, Weather: Overcast, Rail Position: True

Section	Overall	800m	600m	400m	200m
Section Times	0:56.73 [7] (0:10.40)	0:46.33 [4] (0:10.44)	0:35.89 [5] (0:11.11)	0:24.78 [5] (0:12.15)	0:12.63 [7] (0:12.63)
Average Speed [km/h]	51.7	69.1	65.2	59.9	57.0
Top Speed [km/h]	69.1	70.0	68.0	60.8	60.5
Avg. Dist. to Rail [m]	1.9	0.5	1.1	3.2	3.2
Avg. Stride Freq. [Hz]	2.6	2.6	2.5	2.4	2.3
Avg. Stride Length [m]	5.5	7.2	7.2	7.0	6.9





Report Created: Mon 19 February 2024 14:19 GMT+10

[] Ranking at each section and finish

-:--- No data available at this section

NA No data available



Page 7/11

Horse/Jockey Name	Eartha
Final Rank	8
Fastest Section Time (Section)	0:10.26 (800m)
Top Speed [km/h] (Section)	71.0 (800m)
Race State	Finished



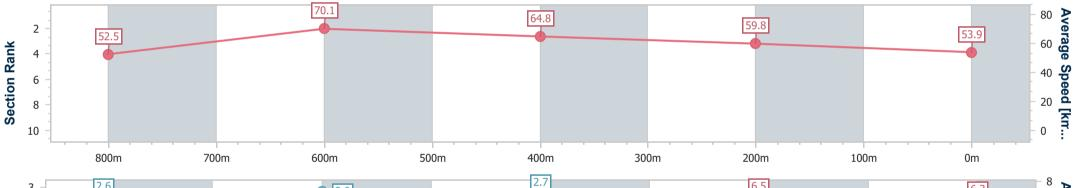


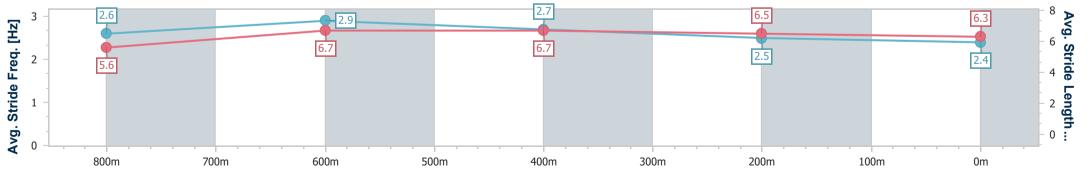
Page 8/11

data processed by

Track Rating: Heavy 8, Weather: Overcast, Rail Position: True

Section	Overall	800m	600m	400m	200m			
Section Times	0:57.29 [8] (0:10.32)	0:46.97 [2] (0:10.26)	0:36.71 [2] (0:11.20)	0:25.51 [2] (0:12.16)	0:13.35 [5] (0:13.35)			
Average Speed [km/h]	52.5	70.1	64.8	59.8	53.9			
Top Speed [km/h]	69.1	71.0	68.6	60.8	58.3			
Avg. Dist. to Rail [m]	4.2	2.9	1.9	2.7	2.9			
Avg. Stride Freq. [Hz]	2.6	2.9	2.7	2.5	2.4			
Avg. Stride Length [m]	5.6	6.7	6.7	6.5	6.3			





Report Created: Mon 19 February 2024 14:19 GMT+10

[] Ranking at each section and finish

-:--- No data available at this section

Hubble Ultra
9
0:10.23 (800m)
71.3 (800m)
Finished



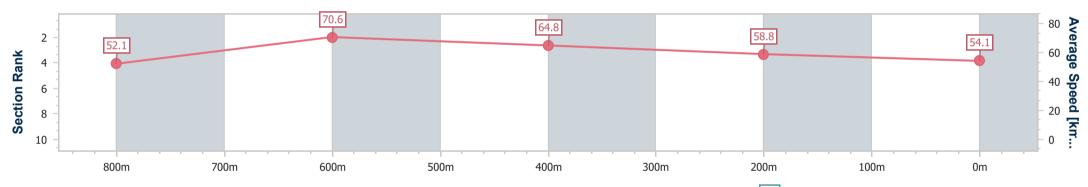


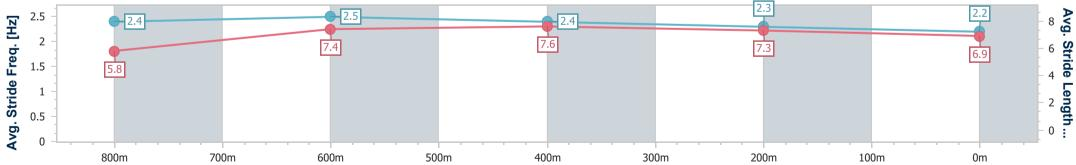
Page 9/11

data processed by

Track Rating: Heavy 8, Weather: Overcast, Rail Position: True

Section	Overall	800m	600m	400m	200m				
Section Times	0:57.45 [9] (0:10.38)	0:47.07 [3] (0:10.23)	0:36.84 [3] (0:11.20)	0:25.64 [3] (0:12.34)	0:13.30 [8] (0:13.30)				
Average Speed [km/h]	52.1	70.6	64.8	58.8	54.1				
Top Speed [km/h]	70.6	71.3	68.1	60.8	57.5				
Avg. Dist. to Rail [m]	11.6	5.1	1.5	4.6	6.4				
Avg. Stride Freq. [Hz]	2.4	2.5	2.4	2.3	2.2				
Avg. Stride Length [m]	5.8	7.4	7.6	7.3	6.9				





Report Created: Mon 19 February 2024 14:19 GMT+10

[] Ranking at each section and finish

-:--- No data available at this section

It's Been A Trek
10
0:10.72 (Overall)
68.0 (800m)
Finished



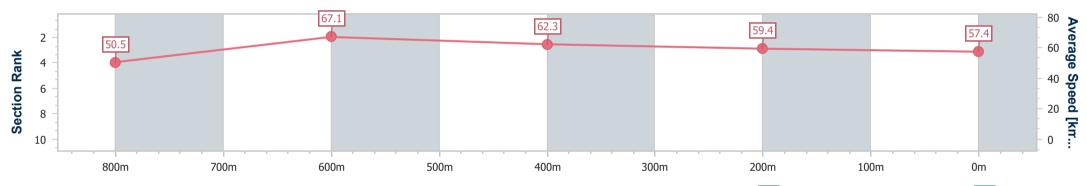


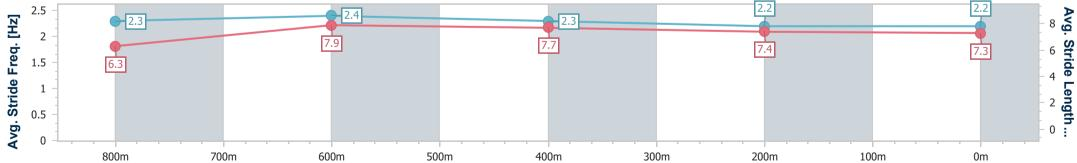
Page 10/11

data processed by

Track Rating: Heavy 8, Weather: Overcast, Rail Position: True

	Section	Overall	800m	600m	400m	200m
	Section Times	0:57.85 [10] (0:10.72)	0:47.13 [9] (0:10.75)	0:36.38 [9] (0:11.62)	0:24.76 [9] (0:12.20)	0:12.56 [9] (0:12.56)
	Average Speed [km/h]	50.5	67.1	62.3	59.4	57.4
	Top Speed [km/h]	67.1	68.0	65.7	60.4	59.9
	Avg. Dist. to Rail [m]	5.6	2.3	1.3	3.2	4.5
1	Avg. Stride Freq. [Hz]	2.3	2.4	2.3	2.2	2.2
	Avg. Stride Length [m]	6.3	7.9	7.7	7.4	7.3





Report Created: Mon 19 February 2024 14:19 GMT+10

[] Ranking at each section and finish

-:--- No data available at this section

	Final I Fastes Top S	Horse/Jockey Name Final Rank Fastest Section Time (Section) Top Speed [km/h] (Section) Race State			ow	CUEENSLAND	Ladbrokes Cannon Park QLD Professional Race 1: ELDERS REAL ESTATE TABLELANDS Maiden Handicap - 950m 19 February 2024 - 13:40 Track Rating: Heavy 8, Weather: Overcast, Rail Position: True				aiden	CAIRNS JOCKEY CLUB		
Section		Overall	800m	600m	400m	200m								
Section Time	es	-:	-:	-:	-(,	-:								
Average Speed [[km/h]													
Top Speed [kn	n/h]		,-		,-	,-								

Report Created: Mon 19 February 2024 14:19 GMT+10

[] Ranking at each section and finish

-:--- No data available at this section

NA No data available

Avg. Dist. to Rail [m]

Avg. Stride Freq. [Hz]

Avg. Stride Length [m]

 $\sigma_{\rm eff}$

--.-

--.-

 $\sigma_{\rm eff}$

--.-

--,-

 $\sigma_{\rm eff}$

--.-

--,-

-,-

--.-

--.-

-,-

--.-

--.-

