

Race 2: POOL STORE PLUS QTIS Class 3 Plate - 950m

19 February 2024 - 14:13

CAIRNS JOCKEY CLUB

Track Rating: Heavy 8, Weather: Overcast, Rail Position: True

Section Field						Overall 0:55.24 (0:10.26)	800m 0:44.98 (0:10.49)	600m 0:34.49 (0:10.94)	400m 0:23.55 (0:11.48)	200m 0:12.07 (0:12.07)		Last 600m 0:34.49	
Rank	TAB	Horse/Jockey	Barrier	Top Speed [km/h]	Fastest Section						Margin		Distance Travelled [m]
1	3	REGAL CONQUEROR	6	69.4	0:10.26	0:55.24 [1]	0:44.98 [1]	0:34.49 [1]	0:23.55 [1]	0:12.07 [1]	0:55.24	0:34.49	
		Nathan Thomas		800m	Overall	(0:10.26)	(0:10.49)	(0:10.94)	(0:11.48)	(0:12.07)			
2	2	FIVE BULLS	5	69.4	0:10.56	0:55.27 [2]	0:44.32 [8]	0:33.76 [8]	0:22.78 [7]	0:11.67 [5]	0.2L	0:33.76	+3
		Adrian Layt		600m	800m	(0:10.95)	(0:10.56)	(0:10.98)	(0:11.11)	(0:11.67)			
3	4	THUMANI	9	70.4	0:10.34	0:55.51 [3]	0:45.02 [3]	0:34.68 [2]	0:23.73 [2]	0:12.20 [2]	1.5L	0:34.68	+0
		Frank Edwards		800m	800m	(0:10.49)	(0:10.34)	(0:10.95)	(0:11.53)	(0:12.20)			
4	6	FODOR	1	70.3	0:10.40	0:55.75 [4]	0:44.91 [7]	0:34.51 [6]	0:23.48 [5]	0:12.00 [6]	2.8L	0:34.51	+4
		Nor Yadi		800m	800m	(0:10.84)	(0:10.40)	(0:11.03)	(0:11.48)	(0:12.00)			
5	5	FLYING ARTIST	3	69.3	0:10.50	0:55.84 [5]	0:45.25 [4]	0:34.75 [4]	0:23.84 [4]	0:12.33 [4]	3.3L	0:34.75	+0
		Ryan Wiggins		600m	800m	(0:10.59)	(0:10.50)	(0:10.91)	(0:11.51)	(0:12.33)			
6	9	SIMPLY BEANS	2	69.4	0:10.39	0:56.00 [6]	0:45.61 [2]	0:35.13 [3]	0:24.16 [3]	0:12.62 [3]	4.1L	0:35.13	-2
		Jason Taylor		800m	Overall	(0:10.39)	(0:10.48)	(0:10.97)	(0:11.54)	(0:12.62)			
7	7	BOOMALINA	8	69.5	0:10.52	0:56.27 [7]	0:45.61 [6]	0:35.09 [5]	0:23.95 [6]	0:12.51 [7]	5.6L	0:35.09	+2
		Amanda Thomson		800m	800m	(0:10.66)	(0:10.52)	(0:11.14)	(0:11.44)	(0:12.51)			
8	8	LORD POWER	4	68.1	0:10.60	0:56.41 [8]	0:45.81 [5]	0:35.11 [7]	0:23.86 [8]	0:12.29 [8]	6.4L	0:35.11	+6
		Gabrielle Semmens		800m	Overall	(0:10.60)	(0:10.70)	(0:11.25)	(0:11.57)	(0:12.29)			

Scratched: Castile (#1)

NA

Report Created: Mon 19 February 2024 14:33 GMT (Note: Timing is based on position data)

[] Ranking at each section and finish .:-..- No data available at this section

No data available at this s

SCN Saddle cloth number
DNF Did not finish
DNT Did not track





Horse/Jockey Name Regal Conqueror Final Rank 1 Fastest Section Time (Section) 0:10.26 (Overall) Top Speed [km/h] (Section) 69.4 (800m) Race State Finished



Ladbrokes Cannon Park QLD Professional

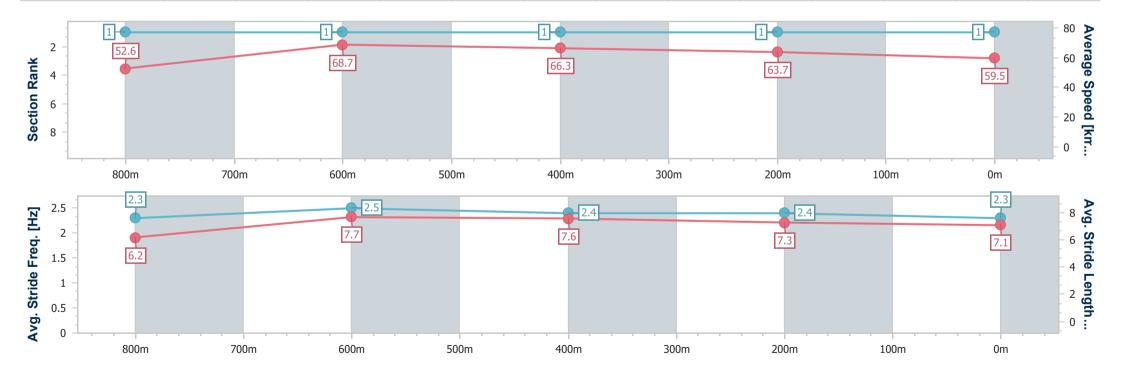
Race 2: POOL STORE PLUS QTIS Class 3 Plate - 950m



19 February 2024 - 14:13

Track Rating: Heavy 8, Weather: Overcast, Rail Position: True

Section	Overall	800m	600m	400m	200m	
Section Times	0:55.24 [1] (0:10.26)	0:44.98 [1] (0:10.49)	0:34.49 [1] (0:10.94)	0:23.55 [1] (0:11.48)	0:12.07 [1] (0:12.07)	
Average Speed [km/h]	52.6	68.7	66.3	63.7	59.5	
Top Speed [km/h]	67.6	69.4	68.1	64.3	62.2	
Avg. Dist. to Rail [m]	2.9	0.7	1.3	5.3	4.9	
Avg. Stride Freq. [Hz]	2.3	2.5	2.4	2.4	2.3	
Avg. Stride Length [m]	6.2	7.7	7.6	7.3	7.1	



Report Created: Mon 19 February 2024 14:33 GMT+10

[] Ranking at each section and finish

-:--- No data available at this section





Horse/Jockey Name Five Bulls Final Rank 2 Fastest Section Time (Section) 0:10.56 (800m) Top Speed [km/h] (Section) 69.4 (600m) Race State Finished



Ladbrokes Cannon Park QLD Professional

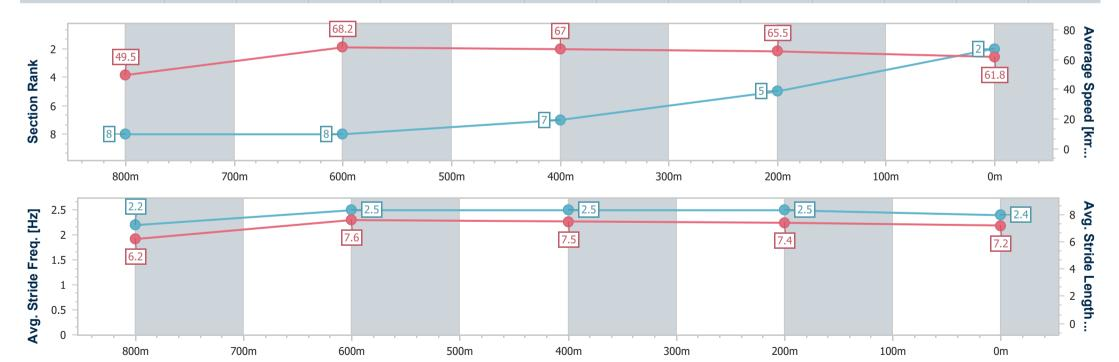
Race 2: POOL STORE PLUS QTIS Class 3 Plate - 950m



19 February 2024 - 14:13

Track Rating: Heavy 8, Weather: Overcast, Rail Position: True

Section	Overall	800m	600m	400m	200m
Section Times	0:55.27 [2] (0:10.95)	0:44.32 [8] (0:10.56)	0:33.76 [8] (0:10.98)	0:22.78 [7] (0:11.11)	0:11.67 [5] (0:11.67)
Average Speed [km/h]	49.5	68.2	67.0	65.5	61.8
Top Speed [km/h]	67.7	68.7	69.4	66.7	64.4
Avg. Dist. to Rail [m]	4.3	1.7	3.8	3.8	5.9
Avg. Stride Freq. [Hz]	2.2	2.5	2.5	2.5	2.4
Avg. Stride Length [m]	6.2	7.6	7.5	7.4	7.2



Report Created: Mon 19 February 2024 14:33 GMT+10

[] Ranking at each section and finish

-:--- No data available at this section





Horse/Jockey Name Thumani Final Rank 3 Fastest Section Time (Section) Top Speed [km/h] (Section) Race State Thumani 0:10.34 (800m) 70.4 (800m) Finished



Ladbrokes Cannon Park QLD Professional

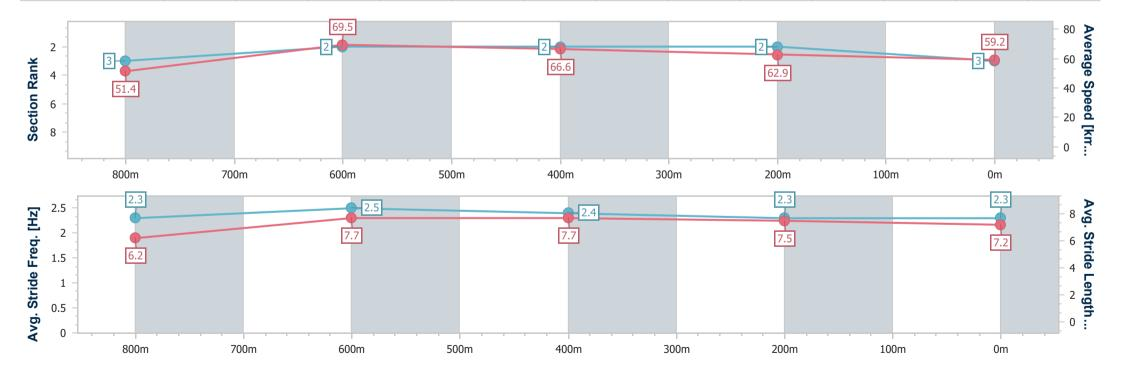
Race 2: POOL STORE PLUS QTIS Class 3 Plate - 950m



19 February 2024 - 14:13

Track Rating: Heavy 8, Weather: Overcast, Rail Position: True

Section	Overall	800m	600m	400m	200r
Section Times	0:55.51 [3] (0:10.49)	0:45.02 [3] (0:10.34)	0:34.68 [2] (0:10.95)	0:23.73 [2] (0:11.53)	0:12.20 [2] (0:12.20)
Average Speed [km/h]	51.4	69.5	66.6	62.9	59.2
Top Speed [km/h]	67.5	70.4	68.2	64.6	61.9
Avg. Dist. to Rail [m]	7.8	1.9	1.6	4.6	6.5
Avg. Stride Freq. [Hz]	2.3	2.5	2.4	2.3	2.3
Avg. Stride Length [m]	6.2	7.7	7.7	7.5	7.2



Report Created: Mon 19 February 2024 14:33 GMT+10

[] Ranking at each section and finish

-:--- No data available at this section

NA No data available



Page 4/9



Horse/Jockey Name	Fodor
Final Rank	4
Fastest Section Time (Section)	0:10.40 (800m)
Top Speed [km/h] (Section)	70.3 (800m)
Race State	Finished



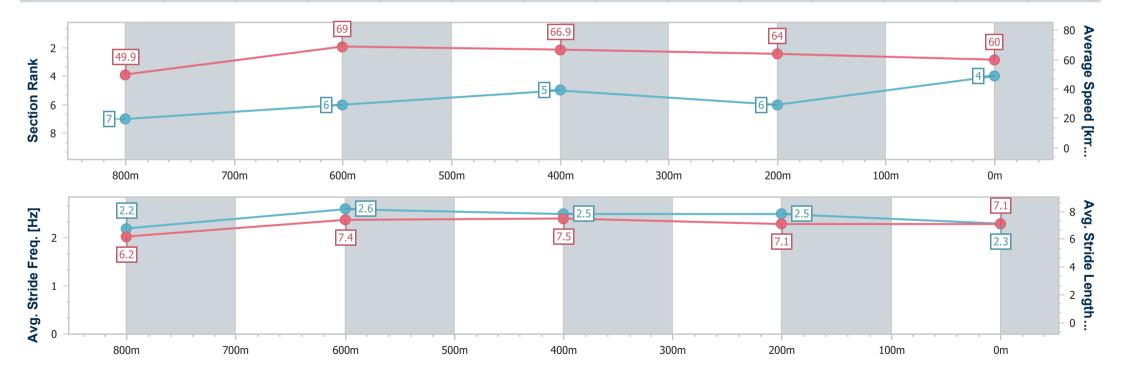
Race 2: POOL STORE PLUS QTIS Class 3 Plate - 950m



19 February 2024 - 14:13

Track Rating: Heavy 8, Weather: Overcast, Rail Position: True

Section	Overall	800m	600m	400m	200m
Section Times	0:55.75 [4] (0:10.84)	0:44.91 [7] (0:10.40)	0:34.51 [6] (0:11.03)	0:23.48 [5] (0:11.48)	0:12.00 [6] (0:12.00)
Average Speed [km/h]	49.9	69.0	66.9	64.0	60.0
Top Speed [km/h]	67.7	70.3	69.3	65.5	63.6
Avg. Dist. to Rail [m]	0.9	0.9	2.9	9.3	9.9
Avg. Stride Freq. [Hz]	2.2	2.6	2.5	2.5	2.3
Avg. Stride Length [m]	6.2	7.4	7.5	7.1	7.1



Report Created: Mon 19 February 2024 14:33 GMT+10

[] Ranking at each section and finish

-:--- No data available at this section

NA No data available



Page 5/9



Horse/Jockey Name	Flying Artist
Final Rank	5
Fastest Section Time (Section)	0:10.50 (800m)
Top Speed [km/h] (Section)	69.3 (600m)
Race State	Finished



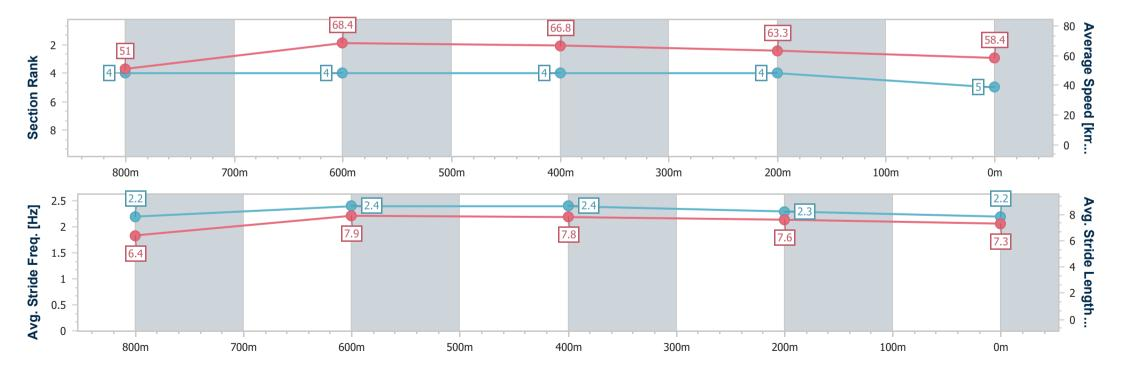
Race 2: POOL STORE PLUS QTIS Class 3 Plate - 950m



19 February 2024 - 14:13

Track Rating: Heavy 8, Weather: Overcast, Rail Position: True

Section	Overall	800m	600m	400m	200m
Section Times	0:55.84 [5] (0:10.59)	0:45.25 [4] (0:10.50)	0:34.75 [4] (0:10.91)	0:23.84 [4] (0:11.51)	0:12.33 [4] (0:12.33)
Average Speed [km/h]	51.0	68.4	66.8	63.3	58.4
Top Speed [km/h]	68.5	69.2	69.3	64.5	61.8
Avg. Dist. to Rail [m]	1.3	0.6	1.4	7.0	8.4
Avg. Stride Freq. [Hz]	2.2	2.4	2.4	2.3	2.2
Avg. Stride Length [m]	6.4	7.9	7.8	7.6	7.3



Report Created: Mon 19 February 2024 14:33 GMT+10

[] Ranking at each section and finish

-:--- No data available at this section





Horse/Jockey Name	Simply Beans
Final Rank	6
Fastest Section Time (Section)	0:10.39 (Overall)
Top Speed [km/h] (Section)	69.4 (800m)
Race State	Finished



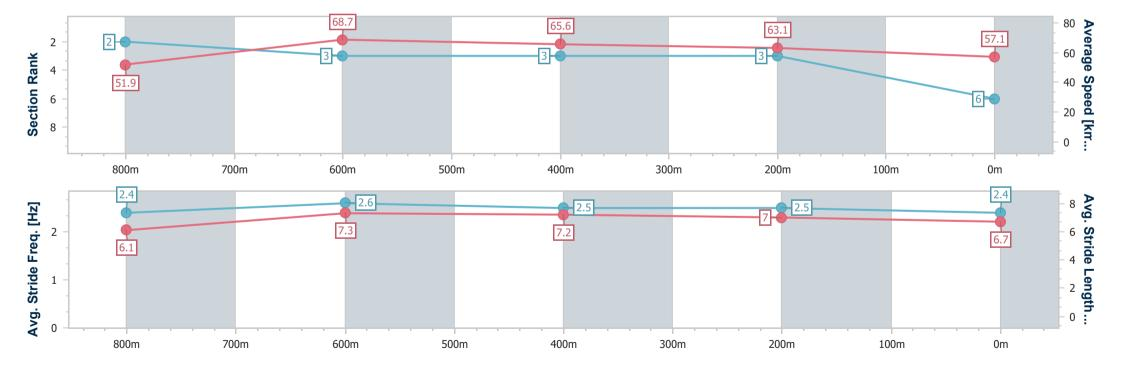
Race 2: POOL STORE PLUS QTIS Class 3 Plate - 950m



19 February 2024 - 14:13

Track Rating: Heavy 8, Weather: Overcast, Rail Position: True

Section	Overall	800m	600m	400m	200
Section Times	0:56.00 [6] (0:10.39)	0:45.61 [2] (0:10.48)	0:35.13 [3] (0:10.97)	0:24.16 [3] (0:11.54)	0:12.62 [3] (0:12.62)
Average Speed [km/h]	51.9	68.7	65.6	63.1	57.1
Top Speed [km/h]	69.0	69.4	67.3	63.9	60.4
Avg. Dist. to Rail [m]	2.9	1.1	1.6	3.7	3.2
Avg. Stride Freq. [Hz]	2.4	2.6	2.5	2.5	2.4
Avg. Stride Length [m]	6.1	7.3	7.2	7.0	6.7



Report Created: Mon 19 February 2024 14:33 GMT+10

[] Ranking at each section and finish

-:--- No data available at this section





Horse/Jockey Name	Boomalina
Final Rank	7
Fastest Section Time (Section)	0:10.52 (800m)
Top Speed [km/h] (Section)	69.5 (800m)
Race State	Finished



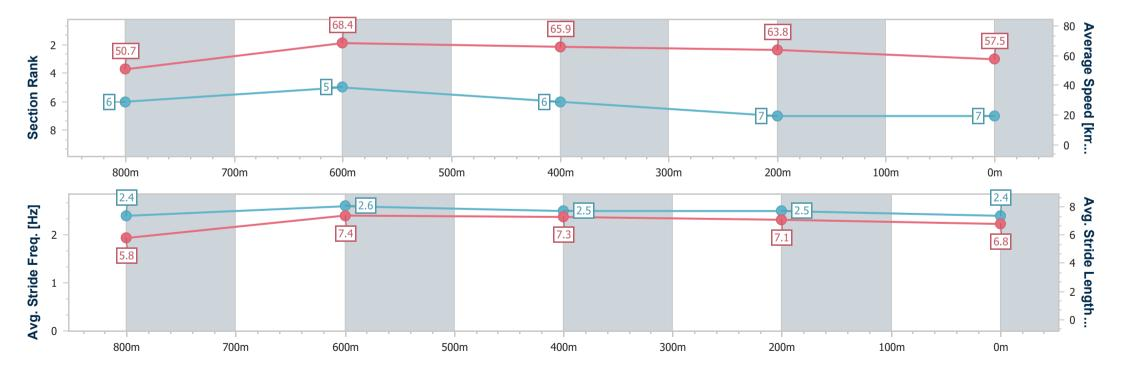
Race 2: POOL STORE PLUS QTIS Class 3 Plate - 950m



19 February 2024 - 14:13

Track Rating: Heavy 8, Weather: Overcast, Rail Position: True

Section	Overall	800m	600m	400m	200m
Section Times	0:56.27 [7] (0:10.66)	0:45.61 [6] (0:10.52)	0:35.09 [5] (0:11.14)	0:23.95 [6] (0:11.44)	0:12.51 [7] (0:12.51)
Average Speed [km/h]	50.7	68.4	65.9	63.8	57.5
Top Speed [km/h]	68.1	69.5	69.0	64.8	62.1
Avg. Dist. to Rail [m]	6.6	0.6	2.8	5.7	5.9
Avg. Stride Freq. [Hz]	2.4	2.6	2.5	2.5	2.4
Avg. Stride Length [m]	5.8	7.4	7.3	7.1	6.8



Report Created: Mon 19 February 2024 14:33 GMT+10

[] Ranking at each section and finish

-:--- No data available at this section





Horse/Jockey Name	Lord Power
Final Rank	8
Fastest Section Time (Section)	0:10.60 (Overall)
Top Speed [km/h] (Section)	68.1 (800m)
Race State	Finished



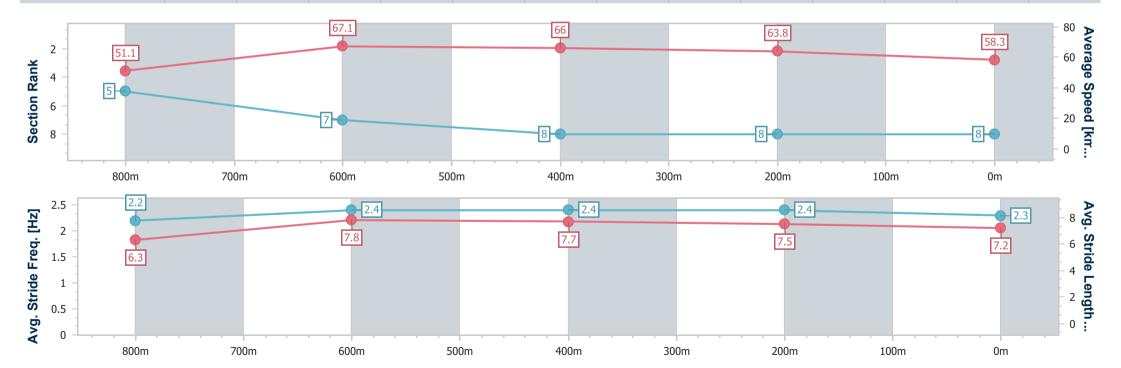
Race 2: POOL STORE PLUS QTIS Class 3 Plate - 950m



19 February 2024 - 14:13

Track Rating: Heavy 8, Weather: Overcast, Rail Position: True

Section	Overall	800m	600m	400m	200m
Section Times	0:56.41 [8] (0:10.60)	0:45.81 [5] (0:10.70)	0:35.11 [7] (0:11.25)	0:23.86 [8] (0:11.57)	0:12.29 [8] (0:12.29)
Average Speed [km/h]	51.1	67.1	66.0	63.8	58.3
Top Speed [km/h]	66.0	68.1	68.0	65.1	61.7
Avg. Dist. to Rail [m]	6.0	1.9	4.2	9.1	11.4
Avg. Stride Freq. [Hz]	2.2	2.4	2.4	2.4	2.3
Avg. Stride Length [m]	6.3	7.8	7.7	7.5	7.2



Report Created: Mon 19 February 2024 14:33 GMT+10

[] Ranking at each section and finish

-:--- No data available at this section

NA No data available



Page 9/9