

Ladbrokes Cannon Park QLD Professional

Race 4: FRED WIELAND RACING BENCHMARK 65 Handicap - 1400m

19 February 2024 - 15:30



Track Rating: Heavy 8, Weather: Overcast, Rail Position: True

Sectio Field		5				Overall 1:24.78 (0:14.36)	1200m 1:10.42 (0:10.96)	1000m 0:59.46 (0:11.86)	800m 0:47.60 (0:11.79)	600m 0:35.81 (0:11.64)	400m 0:24.17 (0:11.86)	Last 600m 0:35.81	
Rank	TAE	B Horse/Jockey	Barrier	Top Speed [km/h]	Fastest Section								Distance Travelled [m]
1	4	NEBARAZ	5	66.5	0:11.04	1:24.78 [1]	1:09.82 [6]	0:58.78 [6]	0:47.14 [6]	0:35.38 [5]	0:23.74 [5]	0:35.38	
		Masayuki Abe		Overall	1200m	(0:14.96)	(0:11.04)	(0:11.64)	(0:11.76)	(0:11.64)	(0:11.62)		
2	8	KING'S HALO	1	67.2	0:10.96	1:24.79 [2]	1:10.43 [1]	0:59.47 [1]	0:47.61 [1]	0:35.82 [1]	0:24.18 [1]	0:35.82	-5
		Ryan Wiggins		Overall	1200m	(0:14.36)	(0:10.96)	(0:11.86)	(0:11.79)	(0:11.64)	(0:11.86)		
3	3	INVINCIBLE BAY	3	65.6	0:11.13	1:25.17 [3]	1:10.57 [3]	0:59.44 [4]	0:47.65 [5]	0:35.75 [6]	0:23.95 [6]	0:35.75	+7
		Adrian Layt		Overall	1200m	(0:14.60)	(0:11.13)	(0:11.79)	(0:11.90)	(0:11.80)	(0:11.79)		
4	2	MEDAL	8	65.8	0:11.01	1:25.22 [4]	1:10.39 [5]	0:59.38 [5]	0:47.73 [4]	0:35.96 [4]	0:24.20 [4]	0:35.96	+5
		Frank Edwards		Overall	1200m	(0:14.83)	(0:11.01)	(0:11.65)	(0:11.77)	(0:11.76)	(0:11.89)		
5	7	TAVISTEEL	2	66.4	0:10.95	1:25.32 [5]	1:10.55 [4]	0:59.60 [3]	0:47.91 [3]	0:36.07 [3]	0:24.44 [3]	0:36.07	-4
		Jason Taylor		1200m	1200m	(0:14.77)	(0:10.95)	(0:11.69)	(0:11.84)	(0:11.63)	(0:12.06)		
6	6	SINGLE HONOR	4	64.7	0:11.20	1:26.40 [6]	1:11.97 [2]	1:00.77 [2]	0:49.14 [2]	0:37.36 [2]	0:25.70 [2]	0:37.36	-3
		Nathan Thomas		Overall	1200m	(0:14.43)	(0:11.20)	(0:11.63)	(0:11.78)	(0:11.66)	(0:11.94)		

Scratched: Miss Seattle (#1), Northern Pride (#5)

Report Created: Mon 19 February 2024 15:45 GMT (Note: Timing is based on position data)

- [] Ranking at each section and finish
- -:--- No data available at this section

NA No data available

SCN Saddle cloth number DNF Did not finish

DNT Did not track



Page 1/8



Ladbrokes Cannon Park QLD Professional

Race 4: FRED WIELAND RACING BENCHMARK 65 Handicap - 1400m

19 February 2024 - 15:30



Track Rating: Heavy 8, Weather: Overcast, Rail Position: True

Sectio Field		s				200m 0:12.31 (0:12.31)			Last 600m 0:35.81	
Rank	TA	3 Horse/Jockey	Barrier	Top Speed [km/h]	Fastest Section		Margin			Distance Travelled [m]
1	4	NEBARAZ	5	66.5	0:11.04	0:12.12 [3]	1:24.78		0:35.38	
		Masayuki Abe		Overall	1200m	(0:12.12)				
2	8	KING'S HALO	1	67.2	0:10.96	0:12.32 [1]	0.1L		0:35.82	-5
		Ryan Wiggins		Overall	1200m	(0:12.32)				
3	3	INVINCIBLE BAY	3	65.6	0:11.13	0:12.16 [6]	2.1L		0:35.75	+7
		Adrian Layt		Overall	1200m	(0:12.16)				
4	2	MEDAL	8	65.8	0:11.01	0:12.31 [4]	2.3L		0:35.96	+5
		Frank Edwards		Overall	1200m	(0:12.31)				
5	7	TAVISTEEL	2	66.4	0:10.95	0:12.38 [5]	2.8L		0:36.07	-4
		Jason Taylor		1200m	1200m	(0:12.38)				
6	6	SINGLE HONOR	4	64.7	0:11.20	0:13.76 [2]	9.1L		0:37.36	-3
		Nathan Thomas		Overall	1200m	(0:13.76)				

Scratched: Miss Seattle (#1), Northern Pride (#5)

Report Created: Mon 19 February 2024 15:45 GMT (Note: Timing is based on position data)

- [] Ranking at each section and finish
- -:--- No data available at this section

NA No data available

SCN Saddle cloth number DNF Did not finish

DNT Did not track



Page 2/8

Horse/Jockey Name	Nebaraz
Final Rank	1
Fastest Section Time (Section)	0:11.04 (1200m)
Top Speed [km/h] (Section)	66.5 (Overall)
Race State	Finished



Ladbrokes Cannon Park QLD Professional Race 4: FRED WIELAND RACING BENCHMARK 65 Handicap 1400m 19 February 2024 - 15:30

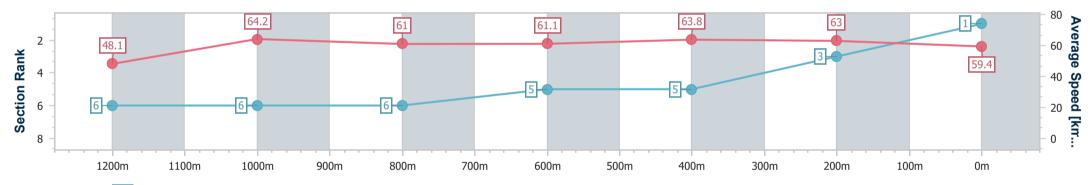


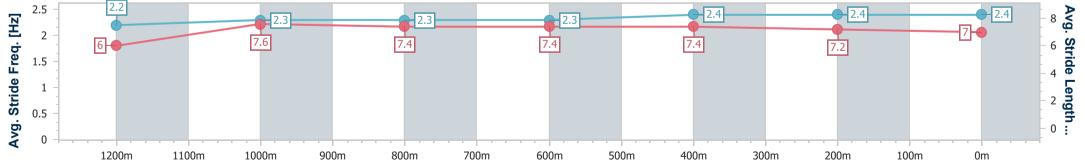
Page 3/8

data processed by

Track Rating: Heavy 8, Weather: Overcast, Rail Position: True

Section	Overall	1200m	1000m	800m	600m	400m	200m			
Section Times	1:24.78 [1] (0:14.96)	1:09.82 [6] (0:11.04)	0:58.78 [6] (0:11.64)	0:47.14 [6] (0:11.76)	0:35.38 [5] (0:11.64)	0:23.74 [5] (0:11.62)	0:12.12 [3] (0:12.12)			
Average Speed [km/h]	48.1	64.2	61.0	61.1	63.8	63.0	59.4			
Top Speed [km/h]	66.5	66.2	64.9	62.5	64.5	64.9	62.7			
Avg. Dist. to Rail [m]	5.4	4.7	2.5	1.6	4.2	7.2	6.3			
Avg. Stride Freq. [Hz]	2.2	2.3	2.3	2.3	2.4	2.4	2.4			
Avg. Stride Length [m]	6.0	7.6	7.4	7.4	7.4	7.2	7.0			





Report Created: Mon 19 February 2024 15:45 GMT+10

Ranking at each section and finish []

No data available at this section -0----

No data available NA

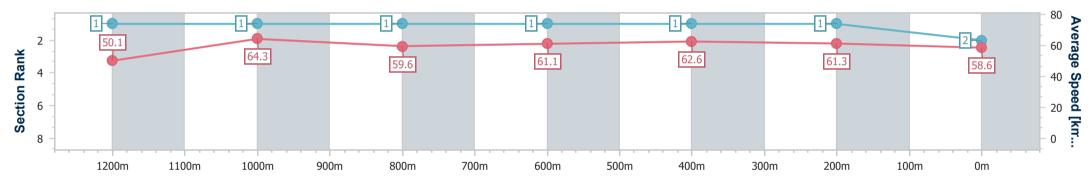
Horse/Jockey Name	King's Halo
Final Rank	2
Fastest Section Time (Section)	0:10.96 (1200m)
Top Speed [km/h] (Section)	67.2 (Overall)
Race State	Finished

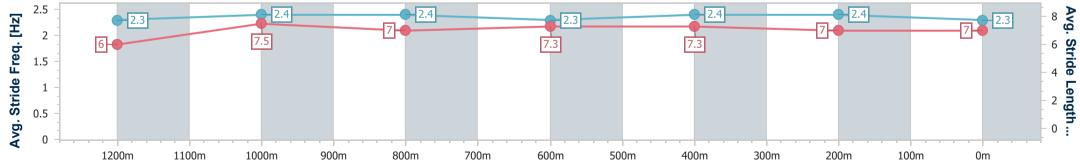




Track Rating: Heavy 8, Weather: Overcast, Rail Position: True

Section	Overall	1200m	1000m	800m	600m	400m	200m			
Section Times	1:24.79 [2] (0:14.36)	1:10.43 [1] (0:10.96)	0:59.47 [1] (0:11.86)	0:47.61 [1] (0:11.79)	0:35.82 [1] (0:11.64)	0:24.18 [1] (0:11.86)	0:12.32 [1] (0:12.32)			
Average Speed [km/h]	50.1	64.3	59.6	61.1	62.6	61.3	58.6			
Top Speed [km/h]	67.2	66.9	61.3	62.9	63.7	62.6	60.2			
Avg. Dist. to Rail [m]	7.7	5.4	2.5	1.4	1.9	3.1	1.9			
Avg. Stride Freq. [Hz]	2.3	2.4	2.4	2.3	2.4	2.4	2.3			
Avg. Stride Length [m]	6.0	7.5	7.0	7.3	7.3	7.0	7.0			





Report Created: Mon 19 February 2024 15:45 GMT+10

Ranking at each section and finish []

No data available at this section $\{a_i^*\}_{i=1,\dots,n-1}$

No data available NA



Page 4/8

Horse/Jockey Name	Invincible Bay
Final Rank	3
Fastest Section Time (Section)	0:11.13 (1200m)
Top Speed [km/h] (Section)	65.6 (Overall)
Race State	Finished



Ladbrokes Cannon Park QLD Professional Race 4: FRED WIELAND RACING BENCHMARK 65 Handicap -1400m 19 February 2024 - 15:30

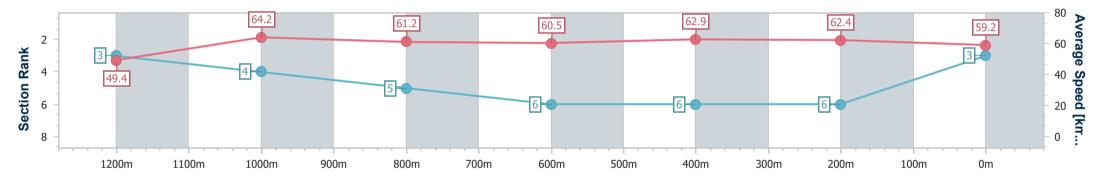


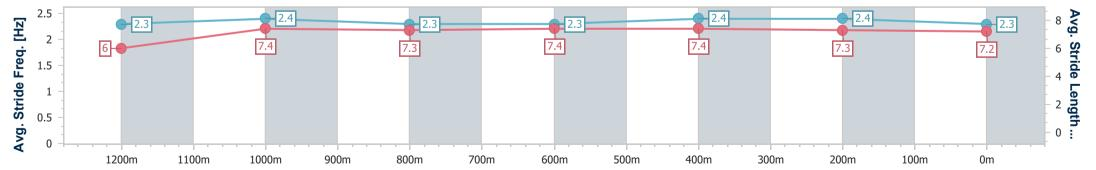
Page 5/8

data processed by

Track Rating: Heavy 8, Weather: Overcast, Rail Position: True

Section	Overall	1200m	1000m	800m	600m	400m	200m			
Section Times	1:25.17 [3] (0:14.60)	1:10.57 [3] (0:11.13)	0:59.44 [4] (0:11.79)	0:47.65 [5] (0:11.90)	0:35.75 [6] (0:11.80)	0:23.95 [6] (0:11.79)	0:12.16 [6] (0:12.16)			
Average Speed [km/h]	49.4	64.2	61.2	60.5	62.9	62.4	59.2			
Top Speed [km/h]	65.6	65.0	64.0	62.0	64.5	64.1	61.1			
Avg. Dist. to Rail [m]	3.8	2.7	2.2	3.9	4.7	8.2	6.7			
Avg. Stride Freq. [Hz]	2.3	2.4	2.3	2.3	2.4	2.4	2.3			
Avg. Stride Length [m]	6.0	7.4	7.3	7.4	7.4	7.3	7.2			





Report Created: Mon 19 February 2024 15:45 GMT+10

[] Ranking at each section and finish

-:--- No data available at this section

NA No data available

E

Т

lorse/Jockey Name	Medal
Final Rank	4
astest Section Time (Section)	0:11.01 (1200m)
op Speed [km/h] (Section)	65.8 (Overall)
Race State	Finished



Ladbrokes Cannon Park QLD Professional Race 4: FRED WIELAND RACING BENCHMARK 65 Handicap 1400m 19 February 2024 - 15:30

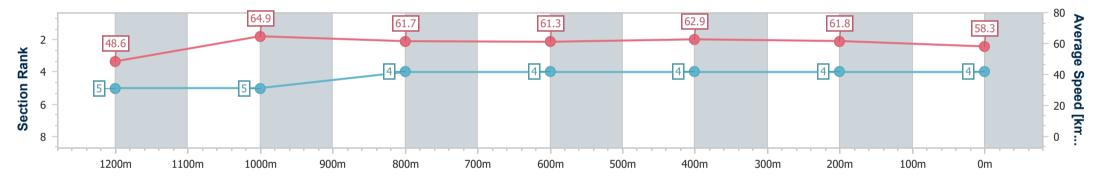


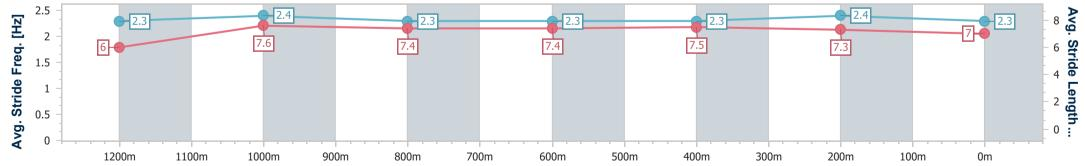
Page 6/8

data processed by

Track Rating: Heavy 8, Weather: Overcast, Rail Position: True

Section	Overall	1200m	1000m	800m	600m	400m	200m			
Section Times	1:25.22 [4] (0:14.83)	1:10.39 [5] (0:11.01)	0:59.38 [5] (0:11.65)	0:47.73 [4] (0:11.77)	0:35.96 [4] (0:11.76)	0:24.20 [4] (0:11.89)	0:12.31 [4] (0:12.31)			
Average Speed [km/h]	48.6	64.9	61.7	61.3	62.9	61.8	58.3			
Top Speed [km/h]	65.8	65.7	63.7	62.9	63.6	63.1	61.1			
Avg. Dist. to Rail [m]	4.1	1.7	1.9	3.9	4.3	8.3	7.0			
Avg. Stride Freq. [Hz]	2.3	2.4	2.3	2.3	2.3	2.4	2.3			
Avg. Stride Length [m]	6.0	7.6	7.4	7.4	7.5	7.3	7.0			





Report Created: Mon 19 February 2024 15:45 GMT+10

Ranking at each section and finish []

No data available at this section -0----

No data available NA

|--|

Horse/Jockey Name	Tavisteel
Final Rank	5
Fastest Section Time (Section)	0:10.95 (1200m)
Top Speed [km/h] (Section)	66.4 (1200m)
Race State	Finished

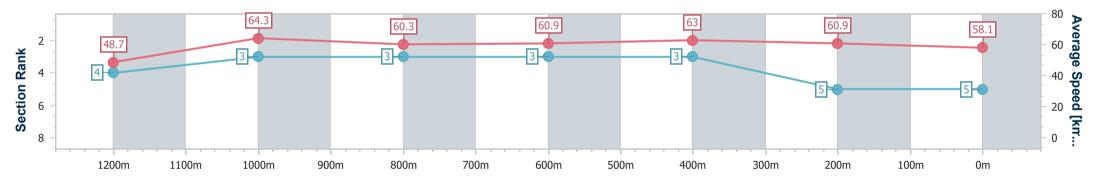


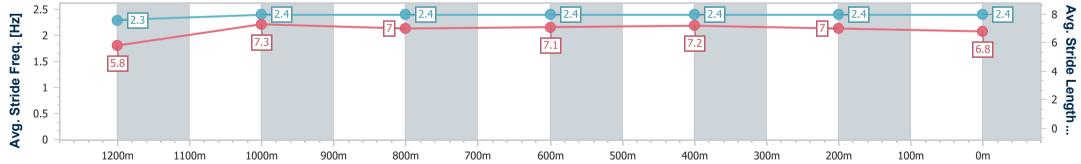
Ladbrokes Cannon Park QLD Professional Race 4: FRED WIELAND RACING BENCHMARK 65 Handicap 1400m 19 February 2024 - 15:30



Track Rating: Heavy 8, Weather: Overcast, Rail Position: True

Section	Overall	1200m	1000m	800m	600m	400m	200m
Section Times	1:25.32 [5] (0:14.77)	1:10.55 [4] (0:10.95)	0:59.60 [3] (0:11.69)	0:47.91 [3] (0:11.84)	0:36.07 [3] (0:11.63)	0:24.44 [3] (0:12.06)	0:12.38 [5] (0:12.38)
Average Speed [km/h]	48.7	64.3	60.3	60.9	63.0	60.9	58.1
Top Speed [km/h]	66.3	66.4	62.5	62.1	64.6	61.4	60.7
Avg. Dist. to Rail [m]	7.9	6.4	3.0	0.6	2.5	7.8	5.8
Avg. Stride Freq. [Hz]	2.3	2.4	2.4	2.4	2.4	2.4	2.4
Avg. Stride Length [m]	5.8	7.3	7.0	7.1	7.2	7.0	6.8





Report Created: Mon 19 February 2024 15:45 GMT+10

Ranking at each section and finish []

No data available at this section $\{a_i^*\}_{i=1,\dots,n-1}$

NA No data available



Page 7/8

Horse/Jockey Name	Single Honor
Final Rank	6
Fastest Section Time (Section)	0:11.20 (1200m)
Top Speed [km/h] (Section)	64.7 (Overall)
Race State	Finished



Ladbrokes Cannon Park QLD Professional Race 4: FRED WIELAND RACING BENCHMARK 65 Handicap 1400m 19 February 2024 - 15:30

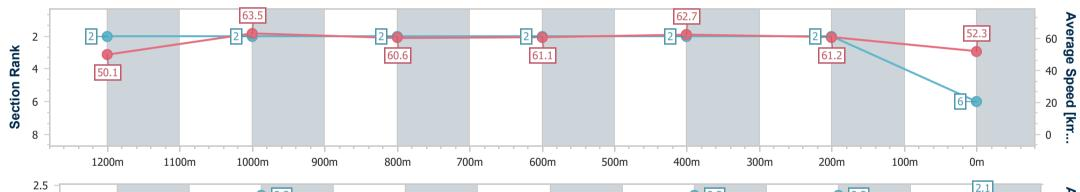


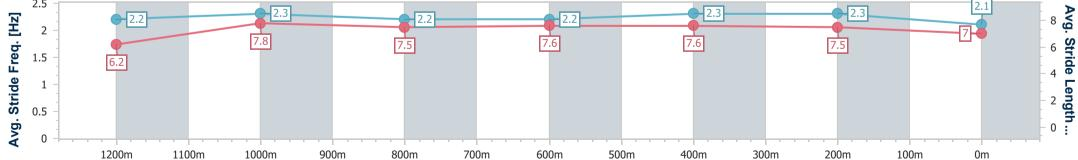
Page 8/8

data processed by

Track Rating: Heavy 8, Weather: Overcast, Rail Position: True

Section	Overall	1200m	1000m	800m	600m	400m	200m			
Section Times	1:26.40 [6] (0:14.43)	1:11.97 [2] (0:11.20)	1:00.77 [2] (0:11.63)	0:49.14 [2] (0:11.78)	0:37.36 [2] (0:11.66)	0:25.70 [2] (0:11.94)	0:13.76 [2] (0:13.76)			
Average Speed [km/h]	50.1	63.5	60.6	61.1	62.7	61.2	52.3			
Top Speed [km/h]	64.7	64.1	62.2	62.8	63.8	62.6	58.9			
Avg. Dist. to Rail [m]	3.5	3.1	2.6	1.7	2.2	5.5	5.0			
Avg. Stride Freq. [Hz]	2.2	2.3	2.2	2.2	2.3	2.3	2.1			
Avg. Stride Length [m]	6.2	7.8	7.5	7.6	7.6	7.5	7.0			





Report Created: Mon 19 February 2024 15:45 GMT+10

Ranking at each section and finish []

No data available at this section (-1) =

NA No data available