

### Race 6: PRYDE'S EASIFEED Maiden Handicap - 1625m

13 April 2024 - 20:18



#### Track Rating: Good 4, Weather: Fine, Rail Position: +5m Entire

| Sectio<br>Field |     | i                   |         |                     |                    | Overall<br>1:44.56<br>(0:15.71) | 1400m<br>1:28.85<br>(0:11.02) | 1200m<br>1:17.83<br>(0:11.94) | 1000m<br>1:05.89<br>(0:12.81) | 800m<br>0:53.08<br>(0:13.12) | 600m<br>0:39.96<br>(0:13.73) | 400m<br>0:26.23<br>(0:13.12) | Last 600m<br>0:39.96 |                           |
|-----------------|-----|---------------------|---------|---------------------|--------------------|---------------------------------|-------------------------------|-------------------------------|-------------------------------|------------------------------|------------------------------|------------------------------|----------------------|---------------------------|
| Rank            | TAB | Horse/Jockey        | Barrier | Top Speed<br>[km/h] | Fastest<br>Section |                                 |                               |                               |                               |                              |                              |                              |                      | Distance<br>Travelled [m] |
| 1               | 3   | SHE DELIVERS        | 3       | 69.2                | 0:11.16            | 1:44.56 [1]                     | 1:28.60 [4]                   | 1:17.44 [4]                   | 1:05.47 [4]                   | 0:52.67 [4]                  | 0:39.63 [4]                  | 0:26.11 [3]                  | 0:39.63              |                           |
|                 |     | Justin Huxtable     |         | Overall             | 1400m              | (0:15.96)                       | (0:11.16)                     | (0:11.97)                     | (0:12.80)                     | (0:13.04)                    | (0:13.52)                    | (0:13.00)                    |                      |                           |
| 2               | 7   | MAN TALK            | 7       | 67.3                | 0:11.23            | 1:44.65 [2]                     | 1:28.53 [5]                   | 1:17.30 [6]                   | 1:05.34 [6]                   | 0:52.49 [6]                  | 0:39.50 [6]                  | 0:26.30 [2]                  | 0:39.50              | +0                        |
|                 |     | Les Tilley          |         | Overall             | 1400m              | (0:16.12)                       | (0:11.23)                     | (0:11.96)                     | (0:12.85)                     | (0:12.99)                    | (0:13.20)                    | (0:13.19)                    |                      |                           |
| 3               | 9   | FIONTE              | 9       | 69.6                | 0:11.12            | 1:45.05 [3]                     | 1:28.83 [6]                   | 1:17.71 [5]                   | 1:05.81 [5]                   | 0:52.97 [5]                  | 0:39.99 [5]                  | 0:26.36 [6]                  | 0:39.99              | -6                        |
|                 |     | Georgina Cartwright |         | Overall             | 1400m              | (0:16.22)                       | (0:11.12)                     | (0:11.90)                     | (0:12.84)                     | (0:12.98)                    | (0:13.63)                    | (0:13.30)                    |                      |                           |
| 4               | 4   | I'M INSPIRED        | 4       | 69.2                | 0:11.24            | 1:45.08 [4]                     | 1:29.26 [3]                   | 1:18.02 [3]                   | 1:06.13 [3]                   | 0:53.30 [3]                  | 0:40.21 [3]                  | 0:26.44 [5]                  | 0:40.21              | -3                        |
|                 |     | Micheal Hellyer     |         | Overall             | 1400m              | (0:15.82)                       | (0:11.24)                     | (0:11.89)                     | (0:12.83)                     | (0:13.09)                    | (0:13.77)                    | (0:13.26)                    |                      |                           |
| 5               | 6   | STPETERSCATHEDRAL   | 6       | 67.9                | 0:11.11            | 1:45.74 [5]                     | 1:29.22 [8]                   | 1:18.11 [7]                   | 1:06.19 [7]                   | 0:53.26 [7]                  | 0:40.34 [7]                  | 0:26.79 [8]                  | 0:40.34              | -6                        |
|                 |     | Justin Stanley      |         | Overall             | 1400m              | (0:16.52)                       | (0:11.11)                     | (0:11.92)                     | (0:12.93)                     | (0:12.92)                    | (0:13.55)                    | (0:13.47)                    |                      |                           |
| 6               | 2   | PORTOLA             | 2       | 67.7                | 0:11.39            | 1:46.30 [6]                     | 1:29.89 [7]                   | 1:18.50 [8]                   | 1:06.72 [8]                   | 0:53.77 [8]                  | 0:40.86 [8]                  | 0:27.52 [7]                  | 0:40.86              | +4                        |
|                 |     | Olivia Kendal       |         | Overall             | 1400m              | (0:16.41)                       | (0:11.39)                     | (0:11.78)                     | (0:12.95)                     | (0:12.91)                    | (0:13.34)                    | (0:13.70)                    |                      |                           |
| 7               | 10  | BOMBAY BRAWLER      | 10      | 69.2                | 0:10.99            | 1:46.40 [7]                     | 1:30.66 [2]                   | 1:19.67 [1]                   | 1:07.73 [1]                   | 0:54.92 [1]                  | 0:41.80 [1]                  | 0:28.07 [1]                  | 0:41.80              | -13                       |
|                 |     | Olivia Webb         |         | Overall             | 1400m              | (0:15.74)                       | (0:10.99)                     | (0:11.94)                     | (0:12.81)                     | (0:13.12)                    | (0:13.73)                    | (0:13.77)                    |                      |                           |
| 8               | 1   | YIPPEE BEAN         | 1       | 71.6                | 0:11.04            | 1:47.54 [8]                     | 1:31.83 [1]                   | 1:20.79 [2]                   | 1:08.82 [2]                   | 0:55.93 [2]                  | 0:42.84 [2]                  | 0:29.05 [4]                  | 0:42.84              | -2                        |
|                 |     | Cobi Vitler         |         | Overall             | 1400m              | (0:15.71)                       | (0:11.04)                     | (0:11.97)                     | (0:12.89)                     | (0:13.09)                    | (0:13.79)                    | (0:14.22)                    |                      |                           |

Scratched: Kaiwi (#8), Hideyo (#5), Bon's Zen (#11)

Report Created: Sat 13 April 2024 20:34 GMT+10 (Note: Timing is based on position data)

- [] Ranking at each section and finish
- No data available at this section -0-----

No data available NA

SCN Saddle cloth number DNF Did not finish

DNT

Did not track



Page 1/10



## Race 6: PRYDE'S EASIFEED Maiden Handicap - 1625m

13 April 2024 - 20:18



#### Track Rating: Good 4 , Weather: Fine , Rail Position: +5m Entire

| Sectio<br>Field |     | 5                   |         |                     |                    | 200m<br>0:13.11<br>(0:13.11) |         |  | Last 600m<br>0:39.96 |                           |
|-----------------|-----|---------------------|---------|---------------------|--------------------|------------------------------|---------|--|----------------------|---------------------------|
| Rank            | TAE | 3 Horse/Jockey      | Barrier | Top Speed<br>[km/h] | Fastest<br>Section |                              | Margin  |  |                      | Distance<br>Travelled [m] |
| 1               | 3   | SHE DELIVERS        | 3       | 69.2                | 0:11.16            | 0:13.11 [1]                  | 1:44.56 |  | 0:39.63              |                           |
|                 |     | Justin Huxtable     |         | Overall             | 1400m              | (0:13.11)                    |         |  |                      |                           |
| 2               | 7   | MAN TALK            | 7       | 67.3                | 0:11.23            | 0:13.11 [2]                  | 0.5L    |  | 0:39.50              | +0                        |
|                 |     | Les Tilley          |         | Overall             | 1400m              | (0:13.11)                    |         |  |                      |                           |
| 3               | 9   | FIONTE              | 9       | 69.6                | 0:11.12            | 0:13.06 [4]                  | 2.8L    |  | 0:39.99              | -6                        |
|                 |     | Georgina Cartwright |         | Overall             | 1400m              | (0:13.06)                    |         |  |                      |                           |
| 4               | 4   | I'M INSPIRED        | 4       | 69.2                | 0:11.24            | 0:13.18 [3]                  | 2.9L    |  | 0:40.21              | -3                        |
|                 |     | Micheal Hellyer     |         | Overall             | 1400m              | (0:13.18)                    |         |  |                      |                           |
| 5               | 6   | STPETERSCATHEDRAL   | 6       | 67.9                | 0:11.11            | 0:13.32 [6]                  | 6.7L    |  | 0:40.34              | -6                        |
|                 |     | Justin Stanley      |         | Overall             | 1400m              | (0:13.32)                    |         |  |                      |                           |
| 6               | 2   | PORTOLA             | 2       | 67.7                | 0:11.39            | 0:13.82 [7]                  | 10L     |  | 0:40.86              | +4                        |
|                 |     | Olivia Kendal       |         | Overall             | 1400m              | (0:13.82)                    |         |  |                      |                           |
| 7               | 10  | BOMBAY BRAWLER      | 10      | 69.2                | 0:10.99            | 0:14.30 [5]                  | 10.5L   |  | 0:41.80              | -13                       |
|                 |     | Olivia Webb         |         | Overall             | 1400m              | (0:14.30)                    |         |  |                      |                           |
| 8               | 1   | YIPPEE BEAN         | 1       | 71.6                | 0:11.04            | 0:14.83 [8]                  | 17L     |  | 0:42.84              | -2                        |
|                 |     | Cobi Vitler         |         | Overall             | 1400m              | (0:14.83)                    |         |  |                      |                           |

Scratched: Kaiwi (#8), Hideyo (#5), Bon's Zen (#11)

Report Created: Sat 13 April 2024 20:34 GMT+10 (Note: Timing is based on position data)

- [] Ranking at each section and finish
- -:--- No data available at this section

NA No data available

SCN Saddle cloth number DNF Did not finish

**DNT** Did not track



Page 2/10

| Horse/Jockey Name              | She Delivers    |
|--------------------------------|-----------------|
| Final Rank                     | 1               |
| Fastest Section Time (Section) | 0:11.16 (1400m) |
| Top Speed [km/h] (Section)     | 69.2 (Overall)  |
| Race State                     | Finished        |

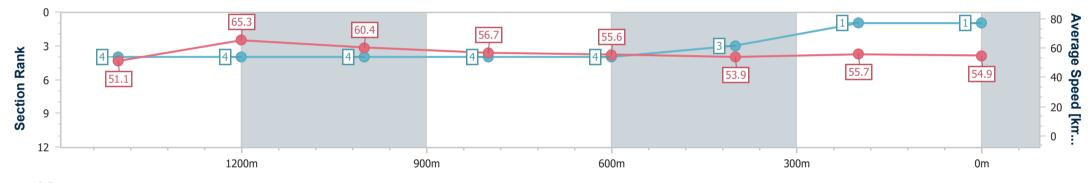
### Toowoomba QLD Professional

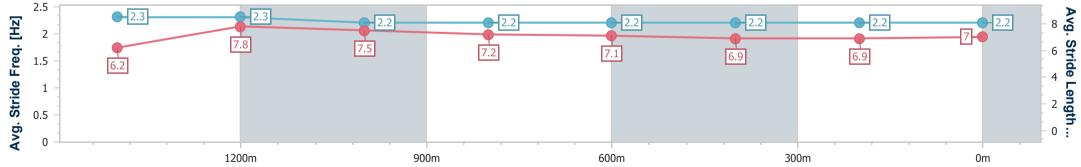
Race 6: PRYDE'S EASIFEED Maiden Handicap - 1625m



13 April 2024 - 20:18 Track Rating: Good 4, Weather: Fine, Rail Position: +5m Entire

| Section                | Overall                  | 1400m                    | 1200m                    | 1000m                    | 800m                     | 600m                     | 400m                     | 200m                     |  |
|------------------------|--------------------------|--------------------------|--------------------------|--------------------------|--------------------------|--------------------------|--------------------------|--------------------------|--|
| Section Times          | 1:44.56 [1]<br>(0:15.96) | 1:28.60 [4]<br>(0:11.16) | 1:17.44 [4]<br>(0:11.97) | 1:05.47 [4]<br>(0:12.80) | 0:52.67 [4]<br>(0:13.04) | 0:39.63 [4]<br>(0:13.52) | 0:26.11 [3]<br>(0:13.00) | 0:13.11 [1]<br>(0:13.11) |  |
| Average Speed [km/h]   | 51.1                     | 65.3                     | 60.4                     | 56.7                     | 55.6                     | 53.9                     | 55.7                     | 54.9                     |  |
| Top Speed [km/h]       | 69.2                     | 68.0                     | 62.9                     | 57.7                     | 56.6                     | 56.0                     | 56.3                     | 55.5                     |  |
| Avg. Dist. to Rail [m] | 5.2                      | 2.3                      | 3.2                      | 2.3                      | 2.3                      | 2.8                      | 1.0                      | 1.0                      |  |
| Avg. Stride Freq. [Hz] | 2.3                      | 2.3                      | 2.2                      | 2.2                      | 2.2                      | 2.2                      | 2.2                      | 2.2                      |  |
| Avg. Stride Length [m] | 6.2                      | 7.8                      | 7.5                      | 7.2                      | 7.1                      | 6.9                      | 6.9                      | 7.0                      |  |





Report Created: Sat 13 April 2024 20:34 GMT+10

Ranking at each section and finish 11

No data available at this section -0----

No data available NA



Page 3/10

| Horse/Jockey Name              | Man Talk        |
|--------------------------------|-----------------|
| Final Rank                     | 2               |
| Fastest Section Time (Section) | 0:11.23 (1400m) |
| Top Speed [km/h] (Section)     | 67.3 (Overall)  |
| Race State                     | Finished        |

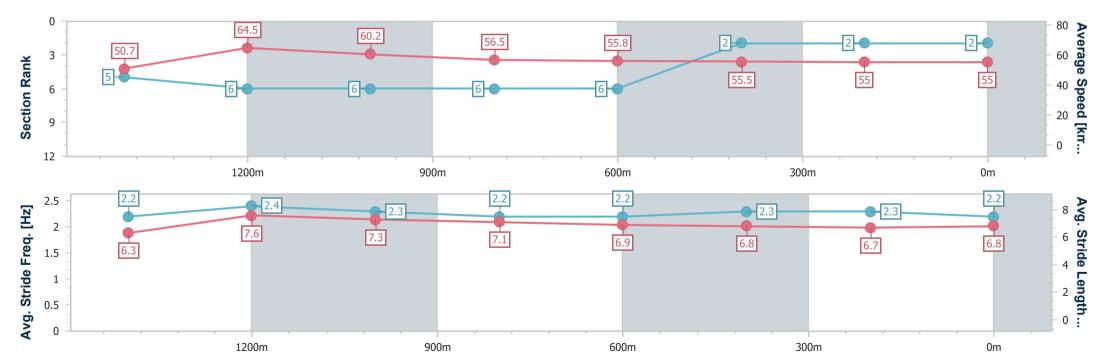
Race 6: PRYDE'S EASIFEED Maiden Handicap - 1625m



13 April 2024 - 20:18 Track Rating: Good 4 , Weather: Fine , Rail Position: +5m Entire

| Section                | Overall                  | 1400m                    | 1200m                    | 1000m                    | 800m                     | 600m                     | 400m                     | 200m                     |  |
|------------------------|--------------------------|--------------------------|--------------------------|--------------------------|--------------------------|--------------------------|--------------------------|--------------------------|--|
| Section Times          | 1:44.65 [2]<br>(0:16.12) | 1:28.53 [5]<br>(0:11.23) | 1:17.30 [6]<br>(0:11.96) | 1:05.34 [6]<br>(0:12.85) | 0:52.49 [6]<br>(0:12.99) | 0:39.50 [6]<br>(0:13.20) | 0:26.30 [2]<br>(0:13.19) | 0:13.11 [2]<br>(0:13.11) |  |
| Average Speed [km/h]   | 50.7                     | 64.5                     | 60.2                     | 56.5                     | 55.8                     | 55.5                     | 55.0                     | 55.0                     |  |
| Top Speed [km/h]       | 67.3                     | 65.8                     | 62.9                     | 58.1                     | 56.6                     | 57.1                     | 55.8                     | 55.9                     |  |
| Avg. Dist. to Rail [m] | 6.6                      | 0.8                      | 1.6                      | 2.0                      | 2.3                      | 3.1                      | 1.5                      | 1.9                      |  |
| Avg. Stride Freq. [Hz] | 2.2                      | 2.4                      | 2.3                      | 2.2                      | 2.2                      | 2.3                      | 2.3                      | 2.2                      |  |
| Avg. Stride Length [m] | 6.3                      | 7.6                      | 7.3                      | 7.1                      | 6.9                      | 6.8                      | 6.7                      | 6.8                      |  |

Ű



Report Created: Sat 13 April 2024 20:34 GMT+10

[] Ranking at each section and finish

-:--- No data available at this section

NA No data available



Page 4/10

| Horse/Jockey Name              | Fionte          |
|--------------------------------|-----------------|
| Final Rank                     | 3               |
| Fastest Section Time (Section) | 0:11.12 (1400m) |
| Top Speed [km/h] (Section)     | 69.6 (Overall)  |
| Race State                     | Finished        |

#### Toowoomba QLD Professional

Race 6: PRYDE'S EASIFEED Maiden Handicap - 1625m



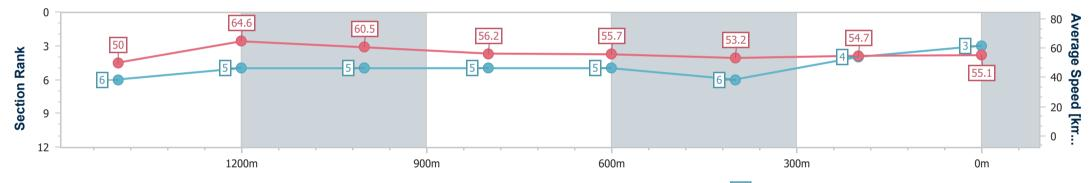
Page 5/10

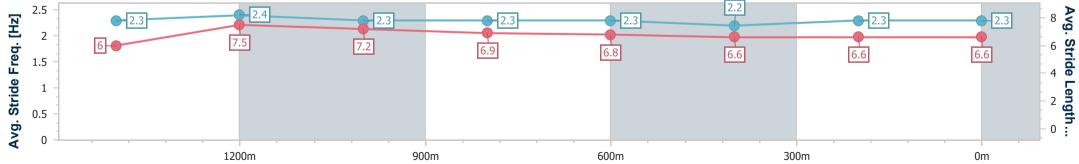
data processed by

13 April 2024 - 20:18 Track Rating: Good 4, Weather: Fine, Rail Position: +5m Entire

| Section                | Overall                  | 1400m                    | 1200m                    | 1000m                    | 800m                     | 600m                     | 400m                     | 200m                     |  |  |  |
|------------------------|--------------------------|--------------------------|--------------------------|--------------------------|--------------------------|--------------------------|--------------------------|--------------------------|--|--|--|
| Section Times          | 1:45.05 [3]<br>(0:16.22) | 1:28.83 [6]<br>(0:11.12) | 1:17.71 [5]<br>(0:11.90) | 1:05.81 [5]<br>(0:12.84) | 0:52.97 [5]<br>(0:12.98) | 0:39.99 [5]<br>(0:13.63) | 0:26.36 [6]<br>(0:13.30) | 0:13.06 [4]<br>(0:13.06) |  |  |  |
| Average Speed [km/h]   | 50.0                     | 64.6                     | 60.5                     | 56.2                     | 55.7                     | 53.2                     | 54.7                     | 55.1                     |  |  |  |
| Top Speed [km/h]       | 69.6                     | 66.2                     | 63.3                     | 57.7                     | 56.3                     | 55.6                     | 55.3                     | 55.7                     |  |  |  |
| Avg. Dist. to Rail [m] | 5.5                      | 1.0                      | 0.5                      | 0.9                      | 1.1                      | 1.7                      | 3.2                      | 2.0                      |  |  |  |
| Avg. Stride Freq. [Hz] | 2.3                      | 2.4                      | 2.3                      | 2.3                      | 2.3                      | 2.2                      | 2.3                      | 2.3                      |  |  |  |
| Avg. Stride Length [m] | 6.0                      | 7.5                      | 7.2                      | 6.9                      | 6.8                      | 6.6                      | 6.6                      | 6.6                      |  |  |  |

RACING QUEENSLAND





Report Created: Sat 13 April 2024 20:34 GMT+10

Ranking at each section and finish 11

No data available at this section -0----

No data available NA

| Horse/Jockey Name              | I'm Inspired    |
|--------------------------------|-----------------|
| Final Rank                     | 4               |
| Fastest Section Time (Section) | 0:11.24 (1400m) |
| Top Speed [km/h] (Section)     | 69.2 (Overall)  |
| Race State                     | Finished        |

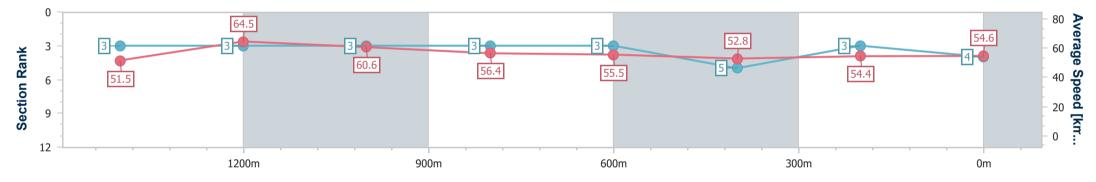
### Toowoomba QLD Professional

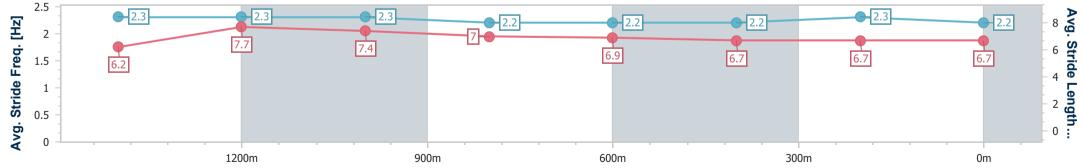
Race 6: PRYDE'S EASIFEED Maiden Handicap - 1625m



13 April 2024 - 20:18 Track Rating: Good 4, Weather: Fine, Rail Position: +5m Entire

| Section                | Overall                  | 1400m                    | 1200m                    | 1000m                    | 800m                     | 600m                     | 400m                     | 200m                     |  |  |  |
|------------------------|--------------------------|--------------------------|--------------------------|--------------------------|--------------------------|--------------------------|--------------------------|--------------------------|--|--|--|
| Section Times          | 1:45.08 [4]<br>(0:15.82) | 1:29.26 [3]<br>(0:11.24) | 1:18.02 [3]<br>(0:11.89) | 1:06.13 [3]<br>(0:12.83) | 0:53.30 [3]<br>(0:13.09) | 0:40.21 [3]<br>(0:13.77) | 0:26.44 [5]<br>(0:13.26) | 0:13.18 [3]<br>(0:13.18) |  |  |  |
| Average Speed [km/h]   | 51.5                     | 64.5                     | 60.6                     | 56.4                     | 55.5                     | 52.8                     | 54.4                     | 54.6                     |  |  |  |
| Top Speed [km/h]       | 69.2                     | 67.0                     | 63.1                     | 57.9                     | 56.7                     | 54.9                     | 55.7                     | 55.1                     |  |  |  |
| Avg. Dist. to Rail [m] | 5.1                      | 1.0                      | 1.6                      | 1.8                      | 2.4                      | 1.3                      | 1.3                      | 1.5                      |  |  |  |
| Avg. Stride Freq. [Hz] | 2.3                      | 2.3                      | 2.3                      | 2.2                      | 2.2                      | 2.2                      | 2.3                      | 2.2                      |  |  |  |
| Avg. Stride Length [m] | 6.2                      | 7.7                      | 7.4                      | 7.0                      | 6.9                      | 6.7                      | 6.7                      | 6.7                      |  |  |  |





Report Created: Sat 13 April 2024 20:34 GMT+10

Ranking at each section and finish 11

No data available at this section -0----

No data available NA



Page 6/10

| Horse/Jockey Name              | Stpeterscathedral |
|--------------------------------|-------------------|
| Final Rank                     | 5                 |
| Fastest Section Time (Section) | 0:11.11 (1400m)   |
| Top Speed [km/h] (Section)     | 67.9 (Overall)    |
| Race State                     | Finished          |

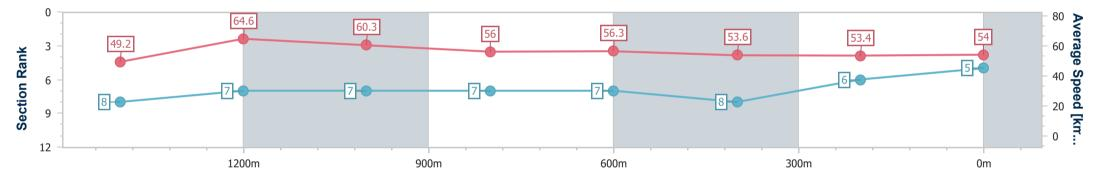
Race 6: PRYDE'S EASIFEED Maiden Handicap - 1625m

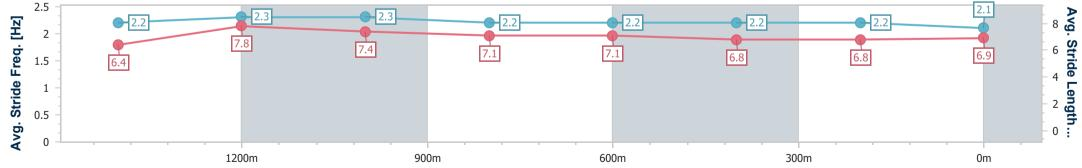


13 April 2024 - 20:18 Track Rating: Good 4 , Weather: Fine , Rail Position: +5m Entire

| Section                | Overall                  | 1400m                    | 1200m                    | 1000m                    | 800m                     | 600m                     | 400m                     | 200m                     |  |  |  |
|------------------------|--------------------------|--------------------------|--------------------------|--------------------------|--------------------------|--------------------------|--------------------------|--------------------------|--|--|--|
| Section Times          | 1:45.74 [5]<br>(0:16.52) | 1:29.22 [8]<br>(0:11.11) | 1:18.11 [7]<br>(0:11.92) | 1:06.19 [7]<br>(0:12.93) | 0:53.26 [7]<br>(0:12.92) | 0:40.34 [7]<br>(0:13.55) | 0:26.79 [8]<br>(0:13.47) | 0:13.32 [6]<br>(0:13.32) |  |  |  |
| Average Speed [km/h]   | 49.2                     | 64.6                     | 60.3                     | 56.0                     | 56.3                     | 53.6                     | 53.4                     | 54.0                     |  |  |  |
| Top Speed [km/h]       | 67.9                     | 66.8                     | 62.1                     | 57.0                     | 58.0                     | 56.3                     | 55.1                     | 54.7                     |  |  |  |
| Avg. Dist. to Rail [m] | 4.3                      | 0.5                      | 1.0                      | 1.4                      | 2.6                      | 1.7                      | 0.4                      | 1.8                      |  |  |  |
| Avg. Stride Freq. [Hz] | 2.2                      | 2.3                      | 2.3                      | 2.2                      | 2.2                      | 2.2                      | 2.2                      | 2.1                      |  |  |  |
| Avg. Stride Length [m] | 6.4                      | 7.8                      | 7.4                      | 7.1                      | 7.1                      | 6.8                      | 6.8                      | 6.9                      |  |  |  |

RACING QUEENSLAND





Report Created: Sat 13 April 2024 20:34 GMT+10

[] Ranking at each section and finish

-:--- No data available at this section

NA No data available



Page 7/10

| Horse/Jockey Name              | Portola         |
|--------------------------------|-----------------|
| Final Rank                     | 6               |
| Fastest Section Time (Section) | 0:11.39 (1400m) |
| Top Speed [km/h] (Section)     | 67.7 (Overall)  |
| Race State                     | Finished        |

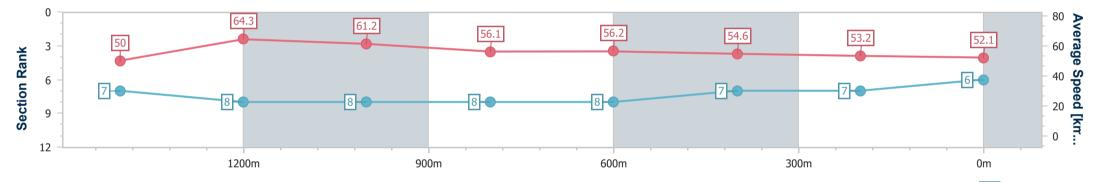
Race 6: PRYDE'S EASIFEED Maiden Handicap - 1625m

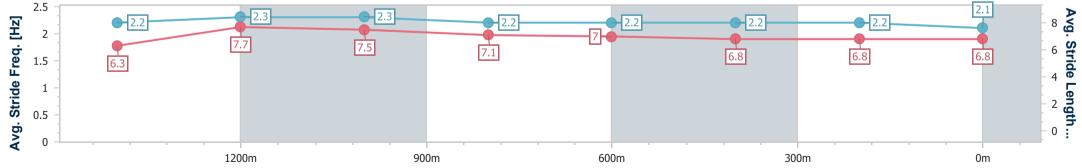


13 April 2024 - 20:18 Track Rating: Good 4 , Weather: Fine , Rail Position: +5m Entire

| Section                | Overall                  | 1400m                    | 1200m                    | 1000m                    | 800m                     | 600m                     | 400m                     | 200m                     |  |  |  |
|------------------------|--------------------------|--------------------------|--------------------------|--------------------------|--------------------------|--------------------------|--------------------------|--------------------------|--|--|--|
| Section Times          | 1:46.30 [6]<br>(0:16.41) | 1:29.89 [7]<br>(0:11.39) | 1:18.50 [8]<br>(0:11.78) | 1:06.72 [8]<br>(0:12.95) | 0:53.77 [8]<br>(0:12.91) | 0:40.86 [8]<br>(0:13.34) | 0:27.52 [7]<br>(0:13.70) | 0:13.82 [7]<br>(0:13.82) |  |  |  |
| Average Speed [km/h]   | 50.0                     | 64.3                     | 61.2                     | 56.1                     | 56.2                     | 54.6                     | 53.2                     | 52.1                     |  |  |  |
| Top Speed [km/h]       | 67.7                     | 67.5                     | 62.5                     | 57.9                     | 56.8                     | 56.5                     | 54.0                     | 53.0                     |  |  |  |
| Avg. Dist. to Rail [m] | 7.7                      | 2.7                      | 2.7                      | 2.4                      | 2.2                      | 2.3                      | 2.9                      | 1.7                      |  |  |  |
| Avg. Stride Freq. [Hz] | 2.2                      | 2.3                      | 2.3                      | 2.2                      | 2.2                      | 2.2                      | 2.2                      | 2.1                      |  |  |  |
| Avg. Stride Length [m] | 6.3                      | 7.7                      | 7.5                      | 7.1                      | 7.0                      | 6.8                      | 6.8                      | 6.8                      |  |  |  |

RACING QUEENSLAND





Report Created: Sat 13 April 2024 20:34 GMT+10

[] Ranking at each section and finish

-:--- No data available at this section

NA No data available



Page 8/10

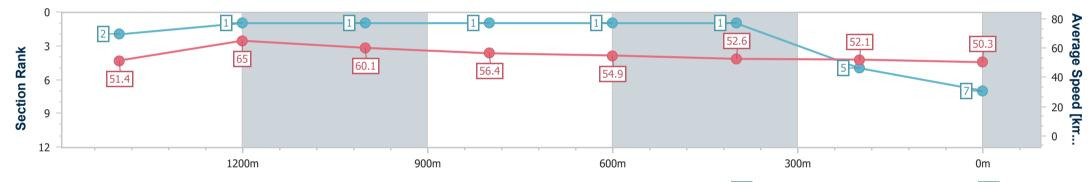
| Horse/Jockey Name              | Bombay Brawler  |
|--------------------------------|-----------------|
| Final Rank                     | 7               |
| Fastest Section Time (Section) | 0:10.99 (1400m) |
| Top Speed [km/h] (Section)     | 69.2 (Overall)  |
| Race State                     | Finished        |

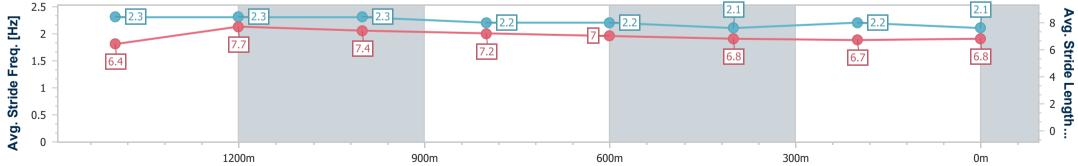
Race 6: PRYDE'S EASIFEED Maiden Handicap - 1625m



13 April 2024 - 20:18 Track Rating: Good 4 , Weather: Fine , Rail Position: +5m Entire

| Section                | Overall                  | 1400m                    | 1200m                    | 1000m                    | 800m                     | 600m                     | 400m                     | 200m                     |  |
|------------------------|--------------------------|--------------------------|--------------------------|--------------------------|--------------------------|--------------------------|--------------------------|--------------------------|--|
| Section Times          | 1:46.40 [7]<br>(0:15.74) | 1:30.66 [2]<br>(0:10.99) | 1:19.67 [1]<br>(0:11.94) | 1:07.73 [1]<br>(0:12.81) | 0:54.92 [1]<br>(0:13.12) | 0:41.80 [1]<br>(0:13.73) | 0:28.07 [1]<br>(0:13.77) | 0:14.30 [5]<br>(0:14.30) |  |
| Average Speed [km/h]   | 51.4                     | 65.0                     | 60.1                     | 56.4                     | 54.9                     | 52.6                     | 52.1                     | 50.3                     |  |
| Top Speed [km/h]       | 69.2                     | 67.0                     | 62.6                     | 57.8                     | 55.6                     | 54.5                     | 52.7                     | 51.9                     |  |
| Avg. Dist. to Rail [m] | 3.3                      | 1.2                      | 0.5                      | 0.6                      | 0.6                      | 0.2                      | 0.9                      | 1.7                      |  |
| Avg. Stride Freq. [Hz] | 2.3                      | 2.3                      | 2.3                      | 2.2                      | 2.2                      | 2.1                      | 2.2                      | 2.1                      |  |
| Avg. Stride Length [m] | 6.4                      | 7.7                      | 7.4                      | 7.2                      | 7.0                      | 6.8                      | 6.7                      | 6.8                      |  |





Report Created: Sat 13 April 2024 20:34 GMT+10

[] Ranking at each section and finish

-:--- No data available at this section

NA No data available



Page 9/10

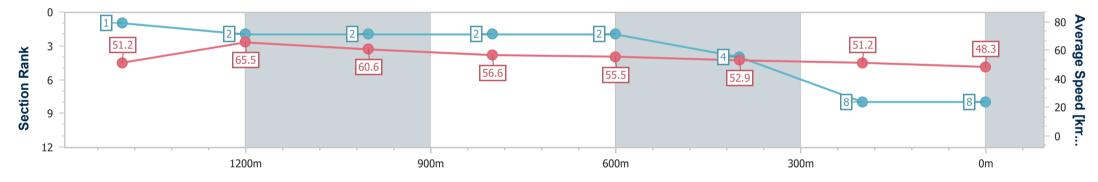
| Horse/Jockey Name              | Yippee Bean     |
|--------------------------------|-----------------|
| Final Rank                     | 8               |
| Fastest Section Time (Section) | 0:11.04 (1400m) |
| Top Speed [km/h] (Section)     | 71.6 (Overall)  |
| Race State                     | Finished        |

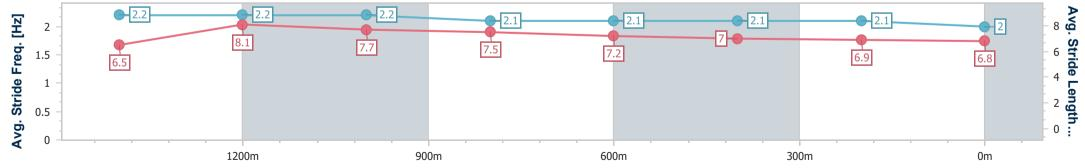
Race 6: PRYDE'S EASIFEED Maiden Handicap - 1625m



13 April 2024 - 20:18 Track Rating: Good 4 , Weather: Fine , Rail Position: +5m Entire

| Section                | Overall                  | 1400m                    | 1200m                    | 1000m                    | 800m                     | 600m                     | 400m                     | 200m                     |  |  |  |
|------------------------|--------------------------|--------------------------|--------------------------|--------------------------|--------------------------|--------------------------|--------------------------|--------------------------|--|--|--|
| Section Times          | 1:47.54 [8]<br>(0:15.71) | 1:31.83 [1]<br>(0:11.04) | 1:20.79 [2]<br>(0:11.97) | 1:08.82 [2]<br>(0:12.89) | 0:55.93 [2]<br>(0:13.09) | 0:42.84 [2]<br>(0:13.79) | 0:29.05 [4]<br>(0:14.22) | 0:14.83 [8]<br>(0:14.83) |  |  |  |
| Average Speed [km/h]   | 51.2                     | 65.5                     | 60.6                     | 56.6                     | 55.5                     | 52.9                     | 51.2                     | 48.3                     |  |  |  |
| Top Speed [km/h]       | 71.6                     | 68.5                     | 63.3                     | 57.7                     | 56.3                     | 54.9                     | 52.6                     | 50.6                     |  |  |  |
| Avg. Dist. to Rail [m] | 4.0                      | 2.0                      | 4.3                      | 3.4                      | 2.7                      | 2.9                      | 3.0                      | 0.6                      |  |  |  |
| Avg. Stride Freq. [Hz] | 2.2                      | 2.2                      | 2.2                      | 2.1                      | 2.1                      | 2.1                      | 2.1                      | 2.0                      |  |  |  |
| Avg. Stride Length [m] | 6.5                      | 8.1                      | 7.7                      | 7.5                      | 7.2                      | 7.0                      | 6.9                      | 6.8                      |  |  |  |





Report Created: Sat 13 April 2024 20:34 GMT+10

[] Ranking at each section and finish

-:--- No data available at this section

NA No data available



Page 10/10