

Toowoomba QLD Professional

Race 4: QUEENSLAND ELECTRICAL SOLUTIONS Maiden Plate - 1100m





Track Rating: Good 4, Weather: Fine, Rail Position: +2m Entire

Section Field						Overall 1:08.24 (0:08.81)	1000m 0:59.43 (0:11.21)	800m 0:48.22 (0:11.56)	600m 0:36.66 (0:11.99)	400m 0:24.67 (0:12.26)	200m 0:12.41 (0:12.41)		Last 600m 0:36.66	
Rank	TAB	Horse/Jockey	Barrier	Top Speed [km/h]	Fastest Section							Margin		Distance Travelled [m]
1	7	SAXON SLAYER	1	65.4	0:09.09	1:08.24 [1]	0:59.15 [6]	0:47.79 [5]	0:36.27 [5]	0:24.17 [6]	0:12.13 [2]	1:08.24	0:36.27	
		Les Tilley		1000m	Overall	(0:09.09)	(0:11.36)	(0:11.52)	(0:12.10)	(0:12.04)	(0:12.13)			
2	4	HARRY THE HORSE	7	65.9	0:09.06	1:08.54 [2]	0:59.48 [5]	0:48.04 [6]	0:36.53 [6]	0:24.48 [5]	0:12.19 [4]	1.8L	0:36.53	+7
		Jake Molloy		1000m	Overall	(0:09.06)	(0:11.44)	(0:11.51)	(0:12.05)	(0:12.29)	(0:12.19)			
3	10	TIME TO LAUNCH	11	66.2	0:08.85	1:08.58 [3]	0:59.73 [2]	0:48.56 [1]	0:37.00 [1]	0:25.01 [1]	0:12.75 [1]	2L	0:37.00	+4
		Kenji Yoshida		1000m	Overall	(0:08.85)	(0:11.17)	(0:11.56)	(0:11.99)	(0:12.26)	(0:12.75)			
4	3	FOSSIL FUEL	5	65.9	0:09.66	1:08.80 [4]	0:59.14 [7]	0:47.84 [7]	0:36.45 [7]	0:24.49 [7]	0:12.35 [5]	3.3L	0:36.45	+2
		Emily Lang		1000m	Overall	(0:09.66)	(0:11.30)	(0:11.39)	(0:11.96)	(0:12.14)	(0:12.35)			
5	12	PEACH GALANTES	3	65.3	0:08.93	1:09.00 [5]	1:00.07 [3]	0:48.72 [3]	0:37.10 [4]	0:25.03 [4]	0:12.81 [3]	4.3L	0:37.10	-1
		Montanna Savva		1000m	Overall	(0:08.93)	(0:11.35)	(0:11.62)	(0:12.07)	(0:12.22)	(0:12.81)			
6	5	MAILOUT	8	65.8	0:09.02	1:09.61 [6]	1:00.59 [4]	0:49.19 [4]	0:37.81 [3]	0:25.67 [3]	0:13.02 [7]	7.8L	0:37.81	+4
		Alisha Donald		1000m	Overall	(0:09.02)	(0:11.40)	(0:11.38)	(0:12.14)	(0:12.65)	(0:13.02)			
7	14	THE QUICKENING	4	64.8	0:08.81	1:09.70 [7]	1:00.89 [1]	0:49.58 [2]	0:37.93 [2]	0:25.78 [2]	0:13.15 [6]	8.2L	0:37.93	+4
		Bailey Wheeler		1000m	Overall	(0:08.81)	(0:11.31)	(0:11.65)	(0:12.15)	(0:12.63)	(0:13.15)			

Scratched: Salacia (#9), Allezizzy (#11), Siri Say Rubick (#13), Crypto King (#6), Arik Lad (#1), Field Of Mars (#2), Adisham (#8)

Report Created: Sat 4 May 2024 19:16 GMT+10

[] Ranking at each section and finish .:-..- No data available at this section

NA No data available

(Note: Timing is based on position data)

SCN Saddle cloth number

DNF Did not finishDNT Did not track





Horse/Jockey Name Final Rank 1 Fastest Section Time (Section) Top Speed [km/h] (Section) Race State Saxon Slayer 0:09.09 (Overall) 65.4 (1000m) Finished



Toowoomba QLD Professional

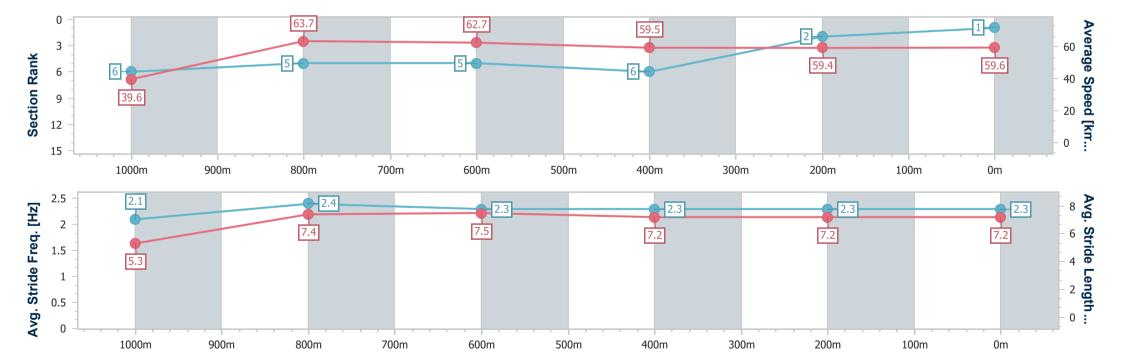
Race 4: QUEENSLAND ELECTRICAL SOLUTIONS Maiden Plate - 1100m



04 May 2024 - 19:00

Track Rating: Good 4, Weather: Fine, Rail Position: +2m Entire

Section	Overall	1000m	800m	600m	400m	200m		
Section Times	1:08.24 [1] (0:09.09)	0:59.15 [6] (0:11.36)	0:47.79 [5] (0:11.52)	0:36.27 [5] (0:12.10)	0:24.17 [6] (0:12.04)	0:12.13 [2] (0:12.13)		
Average Speed [km/h]	39.6	63.7	62.7	59.5	59.4	59.6		
Top Speed [km/h]	60.8	65.4	64.0	61.2	60.7	59.8		
Avg. Dist. to Rail [m]	2.8	1.7	0.6	0.4	0.7	1.6		
Avg. Stride Freq. [Hz]	2.1	2.4	2.3	2.3	2.3	2.3		
Avg. Stride Length [m]	5.3	7.4	7.5	7.2	7.2	7.2		



Report Created: Sat 4 May 2024 19:16 GMT+10

[] Ranking at each section and finish

-:--- No data available at this section

NA No data available



Page 2/8



Horse/Jockey Name Harry The Horse Final Rank 2 Fastest Section Time (Section) 0:09.06 (Overall) Top Speed [km/h] (Section) 65.9 (1000m) Race State Finished



Toowoomba QLD Professional

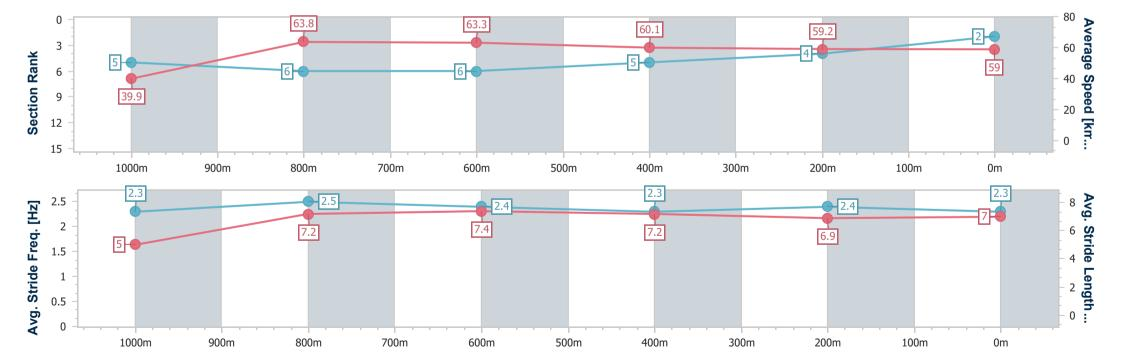
Race 4: QUEENSLAND ELECTRICAL SOLUTIONS Maiden Plate - 1100m



04 May 2024 - 19:00

Track Rating: Good 4, Weather: Fine, Rail Position: +2m Entire

Section	Overall	1000m	800m	600m	400m	200m
Section Times	1:08.54 [2] (0:09.06)	0:59.48 [5] (0:11.44)	0:48.04 [6] (0:11.51)	0:36.53 [6] (0:12.05)	0:24.48 [5] (0:12.29)	0:12.19 [4] (0:12.19)
Average Speed [km/		63.8	63.3	60.1	59.2	59.0
Top Speed [km/h]	60.9	65.9	64.3	62.3	60.5	60.4
Avg. Dist. to Rail [n		4.6	2.6	1.5	2.3	2.7
Avg. Stride Freq. [H		2.5	2.4	2.3	2.4	2.3
Avg. Stride Length [m] 5.0	7.2	7.4	7.2	6.9	7.0



Report Created: Sat 4 May 2024 19:16 GMT+10

[] Ranking at each section and finish

-:--- No data available at this section

NA No data available





Horse/Jockey Name Time To Launch Final Rank 3 Fastest Section Time (Section) Top Speed [km/h] (Section) Race State Time To Launch 66.2 (1000m) Finished



Toowoomba QLD Professional

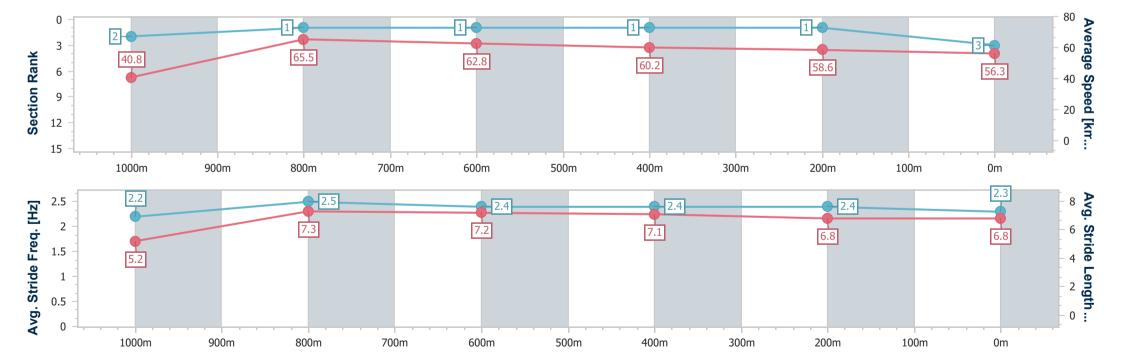
Race 4: QUEENSLAND ELECTRICAL SOLUTIONS Maiden Plate - 1100m



04 May 2024 - 19:00

Track Rating: Good 4, Weather: Fine, Rail Position: +2m Entire

Section	Overall	1000m	800m	600m	400m	200m
Section Times	1:08.58 [3] (0:08.85)	0:59.73 [2] (0:11.17)	0:48.56 [1] (0:11.56)	0:37.00 [1] (0:11.99)	0:25.01 [1] (0:12.26)	0:12.75 [1] (0:12.75)
Average Speed [km/h]	40.8	65.5	62.8	60.2	58.6	56.3
Top Speed [km/h]	64.1	66.2	65.6	60.7	60.0	57.9
Avg. Dist. to Rail [m]	8.9	5.7	2.0	0.3	0.7	0.6
Avg. Stride Freq. [Hz]	2.2	2.5	2.4	2.4	2.4	2.3
Avg. Stride Length [m]	5.2	7.3	7.2	7.1	6.8	6.8



Report Created: Sat 4 May 2024 19:16 GMT+10

[] Ranking at each section and finish

-:--- No data available at this section

NA No data available



Page 4/8



Horse/Jockey Name Fossil Fuel Final Rank 4 Fastest Section Time (Section) 0:09.66 (Overall) Top Speed [km/h] (Section) 65.9 (1000m) Race State Finished



Toowoomba QLD Professional

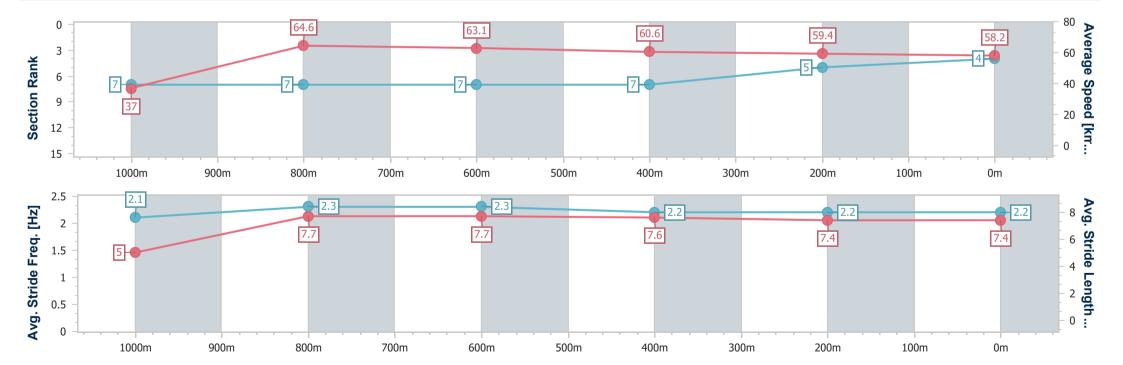
Race 4: QUEENSLAND ELECTRICAL SOLUTIONS Maiden Plate - 1100m



04 May 2024 - 19:00

Track Rating: Good 4, Weather: Fine, Rail Position: +2m Entire

Section	Overall	1000m	800m	600m	400m	200m
Section Times	1:08.80 [4] (0:09.66)	0:59.14 [7] (0:11.30)	0:47.84 [7] (0:11.39)	0:36.45 [7] (0:11.96)	0:24.49 [7] (0:12.14)	0:12.35 [5] (0:12.35)
Average Speed [km/h]	37.0	64.6	63.1	60.6	59.4	58.2
Top Speed [km/h]	61.8	65.9	64.4	62.0	59.9	59.3
Avg. Dist. to Rail [m]	5.9	3.5	0.6	0.6	0.5	0.7
Avg. Stride Freq. [Hz]	2.1	2.3	2.3	2.2	2.2	2.2
Avg. Stride Length [m]	5.0	7.7	7.7	7.6	7.4	7.4



Report Created: Sat 4 May 2024 19:16 GMT+10

[] Ranking at each section and finish

-:--- No data available at this section

NA No data available





Horse/Jockey Name Peach Galantes Final Rank 5 Fastest Section Time (Section) 0:08.93 (Overall) Top Speed [km/h] (Section) 65.3 (1000m) Race State Finished



Toowoomba QLD Professional

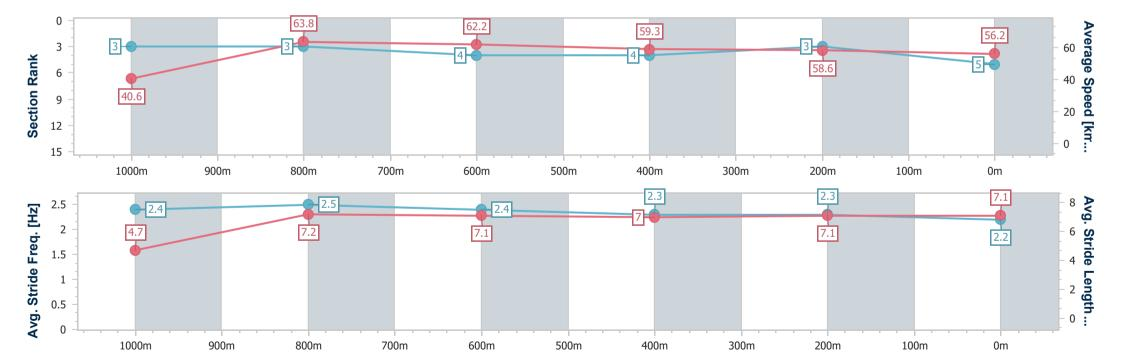
Race 4: QUEENSLAND ELECTRICAL SOLUTIONS Maiden Plate - 1100m



04 May 2024 - 19:00

Track Rating: Good 4, Weather: Fine, Rail Position: +2m Entire

Section	Overall	1000m	800m	600m	400m	200m
Section Times	1:09.00 [5]	1:00.07 [3]	0:48.72 [3]	0:37.10 [4]	0:25.03 [4]	0:12.81 [3]
	(0:08.93)	(0:11.35)	(0:11.62)	(0:12.07)	(0:12.22)	(0:12.81)
Average Speed [km/h]	40.6	63.8	62.2	59.3	58.6	56.2
Top Speed [km/h]	62.0	65.3	64.6	61.5	60.0	58.9
Avg. Dist. to Rail [m]	2.4	1.8	0.9	1.1	1.4	1.2
Avg. Stride Freq. [Hz]	2.4	2.5	2.4	2.3	2.3	2.2
Avg. Stride Length [m]	4.7	7.2	7.1	7.0	7.1	7.1



Report Created: Sat 4 May 2024 19:16 GMT+10

[] Ranking at each section and finish

-:--- No data available at this section

NA No data available



Page 6/8



Horse/Jockey Name Mailout Final Rank 6 Fastest Section Time (Section) 0:09.02 (Overall) Top Speed [km/h] (Section) 65.8 (1000m) Race State Finished



Toowoomba QLD Professional

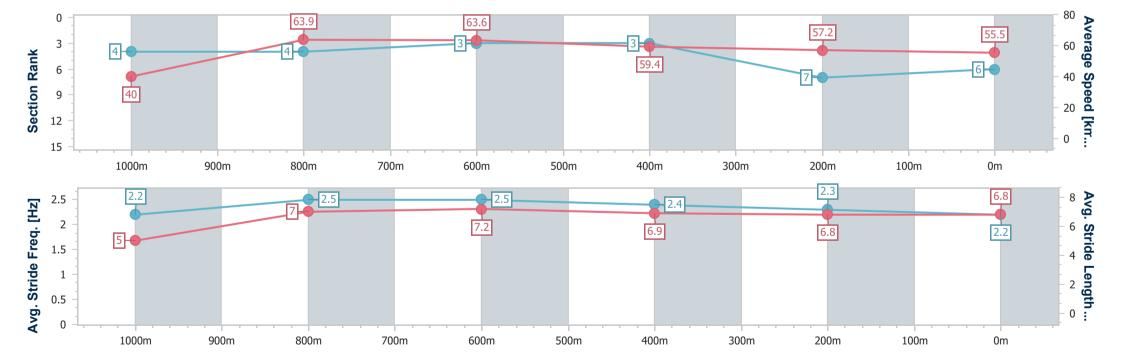
Race 4: QUEENSLAND ELECTRICAL SOLUTIONS Maiden Plate - 1100m



04 May 2024 - 19:00

Track Rating: Good 4, Weather: Fine, Rail Position: +2m Entire

Section	Overall	1000m	800m	600m	400m	200m
Section Times	1:09.61 [6] (0:09.02)	1:00.59 [4] (0:11.40)	0:49.19 [4] (0:11.38)	0:37.81 [3] (0:12.14)	0:25.67 [3] (0:12.65)	0:13.02 [7] (0:13.02)
Average Speed [km/h]	40.0	63.9	63.6	59.4	57.2	55.5
Top Speed [km/h]	62.0	65.8	64.2	62.8	58.2	56.4
Avg. Dist. to Rail [m]	7.3	3.6	1.0	1.0	1.5	3.6
Avg. Stride Freq. [Hz]	2.2	2.5	2.5	2.4	2.3	2.2
Avg. Stride Length [m]	5.0	7.0	7.2	6.9	6.8	6.8



Report Created: Sat 4 May 2024 19:16 GMT+10

[] Ranking at each section and finish

-:--- No data available at this section

NA No data available





Horse/Jockey Name	The Quickening
Final Rank	7
Fastest Section Time (Section)	0:08.81 (Overall)
Top Speed [km/h] (Section)	64.8 (1000m)
Race State	Finished



Toowoomba QLD Professional

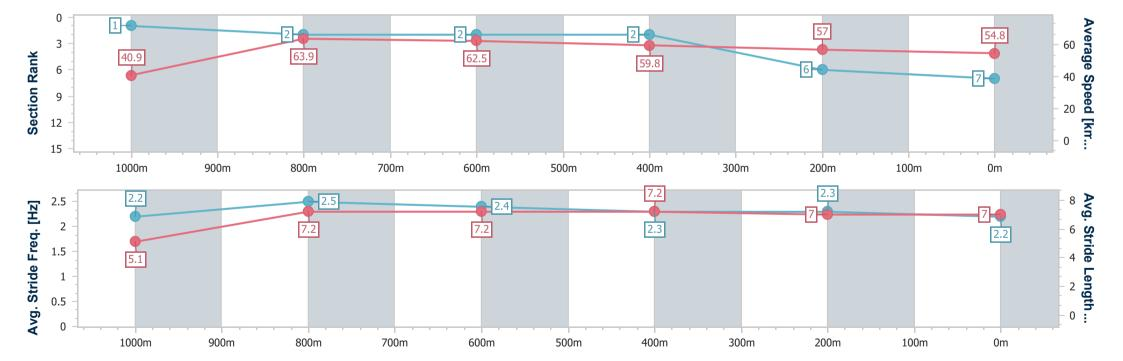
Race 4: QUEENSLAND ELECTRICAL SOLUTIONS Maiden Plate - 1100m



04 May 2024 - 19:00

Track Rating: Good 4, Weather: Fine, Rail Position: +2m Entire

Section	Overall	1000m	800m	600m	400m	200m
Section Times	1:09.70 [7] (0:08.81)	1:00.89 [1] (0:11.31)	0:49.58 [2] (0:11.65)	0:37.93 [2] (0:12.15)	0:25.78 [2] (0:12.63)	0:13.15 [6] (0:13.15)
Average Speed [km/h]	40.9	63.9	62.5	59.8	57.0	54.8
Top Speed [km/h]	62.5	64.8	63.6	62.9	58.1	56.6
Avg. Dist. to Rail [m]	3.8	1.4	2.6	1.7	0.9	1.3
Avg. Stride Freq. [Hz]	2.2	2.5	2.4	2.3	2.3	2.2
Avg. Stride Length [m]	5.1	7.2	7.2	7.2	7.0	7.0



Report Created: Sat 4 May 2024 19:16 GMT+10

[] Ranking at each section and finish

:--.-- No data available at this section

NA No data available



Page 8/8