

Sunshine Coast Poly Track QLD Professional Race 2: VILI'S FAMILY BAKERY QTIS Three-Year-Old BENCHMARK 65 Handicap - 1000m 05 May 2024 - 13:40



Track Rating: Synthetic, Weather: Overcast, Rail Position: True

Sectio Field		s				Overall 0:57.67 (0:13.20)	800m 0:44.47 (0:11.07)	600m 0:33.40 (0:11.16)	400m 0:22.24 (0:10.92)	200m 0:11.32 (0:11.32)		Last 600m 0:33.40	
Rank	TAE	3 Horse/Jockey	Barrier	Top Speed [km/h]	Fastest Section						Margin		Distance Travelled [m]
1	5	TENGUN READY	3	67.3	0:10.84	0:57.67 [1]	0:44.35 [2]	0:33.19 [3]	0:22.15 [2]	0:11.31 [2]	0:57.67	0:33.19	
		Robbie Dolan		600m	400m	(0:13.32)	(0:11.16)	(0:11.04)	(0:10.84)	(0:11.31)			
2	1	BOHEMIAN LAD	6	70.6	0:10.43	0:57.72 [2]	0:43.98 [4]	0:32.84 [5]	0:21.54 [5]	0:11.11 [4]	0.2L	0:32.84	+2
		James Orman		400m	400m	(0:13.74)	(0:11.14)	(0:11.30)	(0:10.43)	(0:11.11)			
3	6	MISSILE ONE	2	68.8	0:10.88	0:57.96 [3]	0:44.44 [3]	0:33.49 [2]	0:22.35 [3]	0:11.47 [3]	1.5L	0:33.49	-3
		Emily Lang		Overall	400m	(0:13.52)	(0:10.95)	(0:11.14)	(0:10.88)	(0:11.47)			
4	4	PLATINUM LIES	1	68.0	0:10.92	0:58.04 [4]	0:44.84 [1]	0:33.77 [1]	0:22.61 [1]	0:11.69 [1]	1.8L	0:33.77	-4
		Nikita Beriman		Overall	400m	(0:13.20)	(0:11.07)	(0:11.16)	(0:10.92)	(0:11.69)			
5	3	MALTALI	5	67.2	0:10.91	0:58.67 [5]	0:44.86 [6]	0:33.95 [4]	0:22.74 [4]	0:11.75 [5]	5.3L	0:33.95	-1
		Adin Thompson		800m	800m	(0:13.81)	(0:10.91)	(0:11.21)	(0:10.99)	(0:11.75)			
6	8	VELVET	8	66.7	0:11.16	0:59.23 [6]	0:45.45 [5]	0:34.29 [6]	0:22.93 [6]	0:11.74 [6]	8.6L	0:34.29	+4
		Cejay Graham		800m	800m	(0:13.78)	(0:11.16)	(0:11.36)	(0:11.19)	(0:11.74)			

Scratched: Galway Hussler (#2), Yemean (#7)

Report Created: Sun 5 May 2024 14:22 GMT+10 (Note: Timing is based on position data)

[] Ranking at each section and finish

-:--- No data available at this section

NA No data available

SCNSaddle cloth numberDNFDid not finish

DNT Did not track



Page 1/7

Horse/Jockey Name Tengun Ready	
Final Rank 1	
Fastest Section Time (Section) 0:10.84 (400m)	
Top Speed [km/h] (Section) 67.3 (600m)	
Race State Finished	

Sunshine Coast Poly Track QLD Professional

Race 2: VILI'S FAMILY BAKERY QTIS Three-Year-Old BENCHMARK 65 Handicap - 1000m 05 May 2024 - 13:40



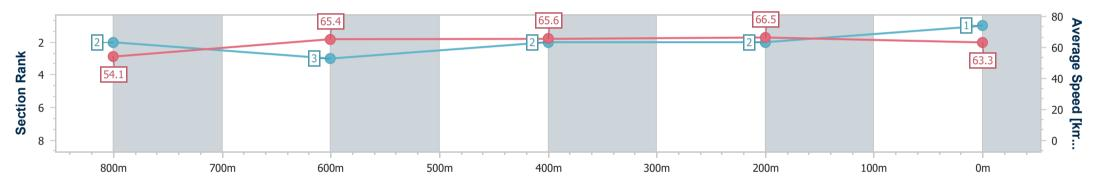
Page 2/7

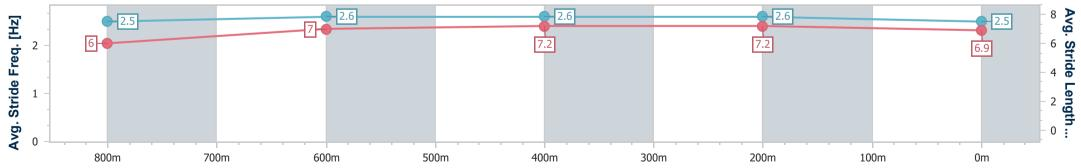
TRIPLESDATA

Track Rating: Synthetic, Weather: Overcast, Rail Position: True

data processed by

Section	Overall	800m	600m	400m	200m
Section Times	0:57.67 [1] (0:13.32)	0:44.35 [2] (0:11.16)	0:33.19 [3] (0:11.04)	0:22.15 [2] (0:10.84)	0:11.31 [2] (0:11.31)
Average Speed [km/h]	54.1	65.4	65.6	66.5	63.3
Top Speed [km/h]	67.1	67.2	67.3	67.1	65.4
Avg. Dist. to Rail [m]	4.5	2.0	0.7	1.6	1.4
Avg. Stride Freq. [Hz]	2.5	2.6	2.6	2.6	2.5
Avg. Stride Length [m]	6.0	7.0	7.2	7.2	6.9





Report Created: Sun 5 May 2024 14:22 GMT+10

[] Ranking at each section and finish

-:--- No data available at this section

1	

Horse/Jockey Name	Bohemian Lad
Final Rank	2
Fastest Section Time (Section)	0:10.43 (400m)
Top Speed [km/h] (Section)	70.6 (400m)
Race State	Finished



Race 2: VILI'S FAMILY BAKERY QTIS Three-Year-Old BENCHMARK 65 Handicap - 1000m 05 May 2024 - 13:40



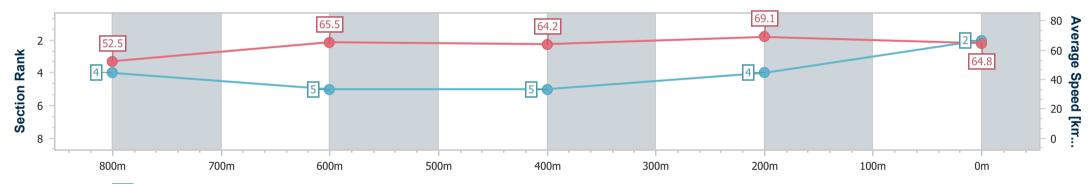
Page 3/7

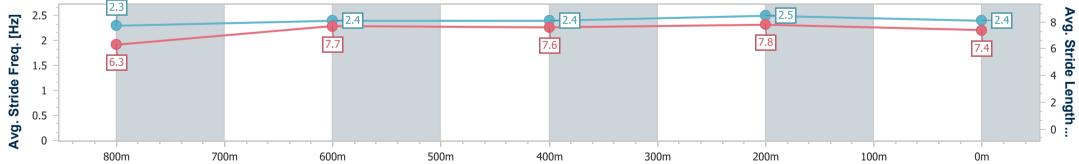
TRIPLESDATA

data processed by

Track Rating: Synthetic, Weather: Overcast, Rail Position: True

Section	Overall	800m	600m	400m	200m
Section Times	0:57.72 [2] (0:13.74)	0:43.98 [4] (0:11.14)	0:32.84 [5] (0:11.30)	0:21.54 [5] (0:10.43)	0:11.11 [4] (0:11.11)
Average Speed [km/h]	52.5	65.5	64.2	69.1	64.8
Top Speed [km/h]	67.0	67.0	67.2	70.6	67.9
Avg. Dist. to Rail [m]	5.1	2.2	1.1	2.3	3.4
Avg. Stride Freq. [Hz]	2.3	2.4	2.4	2.5	2.4
Avg. Stride Length [m]	6.3	7.7	7.6	7.8	7.4





Report Created: Sun 5 May 2024 14:22 GMT+10

Ranking at each section and finish []

No data available at this section -0----

No data available NA

Horse/Jockey Name	Missile One
Final Rank	3
Fastest Section Time (Section)	0:10.88 (400m)
Top Speed [km/h] (Section)	68.8 (Overall)
Race State	Finished



Race 2: VILI'S FAMILY BAKERY QTIS Three-Year-Old BENCHMARK 65 Handicap - 1000m



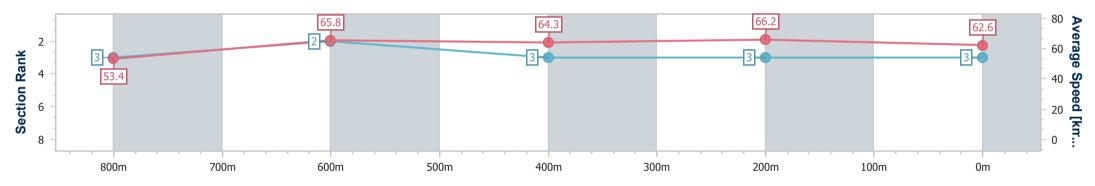
Page 4/7

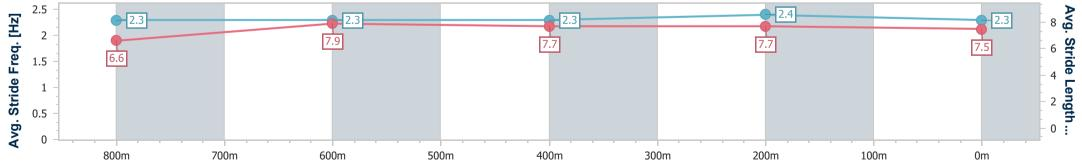
TRIPLESDATA

data processed by

05 May 2024 - 13:40 Track Rating: Synthetic, Weather: Overcast, Rail Position: True

	Section	Overall	800m	600m	400m	200m
	Section Times	0:57.96 [3] (0:13.52)	0:44.44 [3] (0:10.95)	0:33.49 [2] (0:11.14)	0:22.35 [3] (0:10.88)	0:11.47 [3] (0:11.47)
4	verage Speed [km/h]	53.4	65.8	64.3	66.2	62.6
	Top Speed [km/h]	68.8	67.9	65.5	67.5	64.9
	Avg. Dist. to Rail [m]	3.3	0.6	1.2	2.1	1.4
	vg. Stride Freq. [Hz]	2.3	2.3	2.3	2.4	2.3
A	vg. Stride Length [m]	6.6	7.9	7.7	7.7	7.5





Report Created: Sun 5 May 2024 14:22 GMT+10

Ranking at each section and finish []

No data available at this section -0----

No data available NA

1	

E

Т

Platinum Lies
4
0:10.92 (400m)
68.0 (Overall)
Finished

Sunshine Coast Poly Track QLD Professional

Race 2: VILI'S FAMILY BAKERY QTIS Three-Year-Old BENCHMARK 65 Handicap - 1000m 05 May 2024 - 13:40



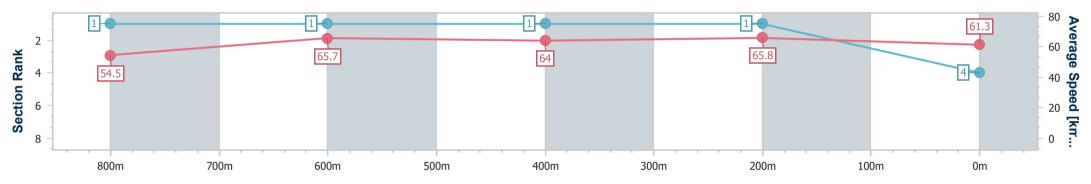
Page 5/7

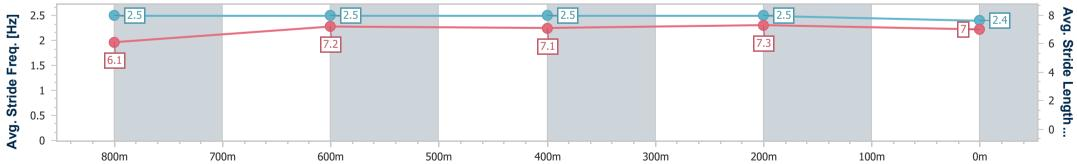
TRIPLESDATA

Track Rating: Synthetic, Weather: Overcast, Rail Position: True

data processed by

Section	Overall	800m	600m	400m	200m				
Section Times	0:58.04 [4] (0:13.20)	0:44.84 [1] (0:11.07)	0:33.77 [1] (0:11.16)	0:22.61 [1] (0:10.92)	0:11.69 [1] (0:11.69)				
Average Speed [km/h]	54.5	65.7	64.0	65.8	61.3				
Top Speed [km/h]	68.0	67.8	65.8	67.7	64.9				
Avg. Dist. to Rail [m]	3.1	1.1	1.5	0.6	0.8				
Avg. Stride Freq. [Hz]	2.5	2.5	2.5	2.5	2.4				
Avg. Stride Length [m]	6.1	7.2	7.1	7.3	7.0				





Report Created: Sun 5 May 2024 14:22 GMT+10

[] Ranking at each section and finish

-:--- No data available at this section

Maltali
5
0:10.91 (800m)
67.2 (800m)
Finished

Sunshine Coast Poly Track QLD Professional

Race 2: VILI'S FAMILY BAKERY QTIS Three-Year-Old BENCHMARK 65 Handicap - 1000m 05 May 2024 - 13:40



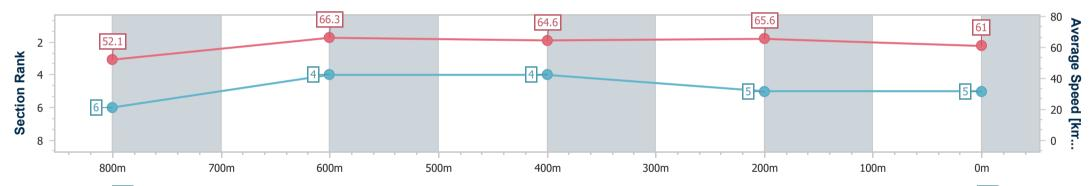
Page 6/7

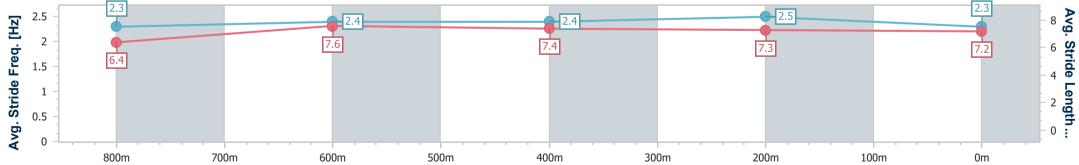
TRIPLESDATA

data processed by

Track Rating: Synthetic, Weather: Overcast, Rail Position: True

Section	Overall	800m	600m	400m	200m
Section Times	0:58.67 [5] (0:13.81)	0:44.86 [6] (0:10.91)	0:33.95 [4] (0:11.21)	0:22.74 [4] (0:10.99)	0:11.75 [5] (0:11.75)
Average Speed [km/h]	52.1	66.3	64.6	65.6	61.0
Top Speed [km/h]	66.2	67.2	65.8	66.2	63.8
Avg. Dist. to Rail [m]	4.0	0.6	0.9	3.0	2.3
Avg. Stride Freq. [Hz]	2.3	2.4	2.4	2.5	2.3
Avg. Stride Length [m]	6.4	7.6	7.4	7.3	7.2





Report Created: Sun 5 May 2024 14:22 GMT+10

[] Ranking at each section and finish

-:--- No data available at this section

E

Т

Horse/Jockey NameVelvetFinal Rank6Fastest Section Time (Section)0:11.16 (800m)Top Speed [km/h] (Section)66.7 (800m)Race StateFinished		
Fastest Section Time (Section)0:11.16 (800m)Top Speed [km/h] (Section)66.7 (800m)	Horse/Jockey Name	Velvet
Top Speed [km/h] (Section) 66.7 (800m)	Final Rank	6
	Fastest Section Time (Section)	0:11.16 (800m)
Race State Finished	Top Speed [km/h] (Section)	66.7 (800m)
	Race State	Finished

Sunshine Coast Poly Track QLD Professional

Race 2: VILI'S FAMILY BAKERY QTIS Three-Year-Old BENCHMARK 65 Handicap - 1000m 05 May 2024 - 13:40



Page 7/7

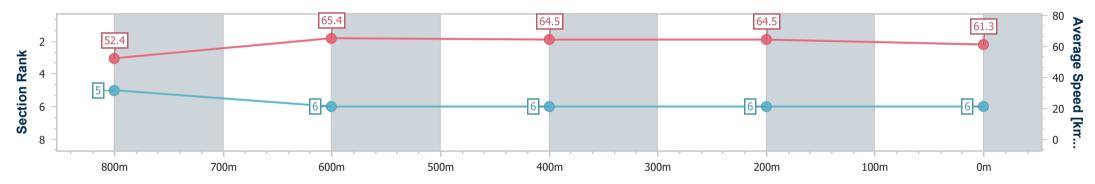
TRIPLESDATA

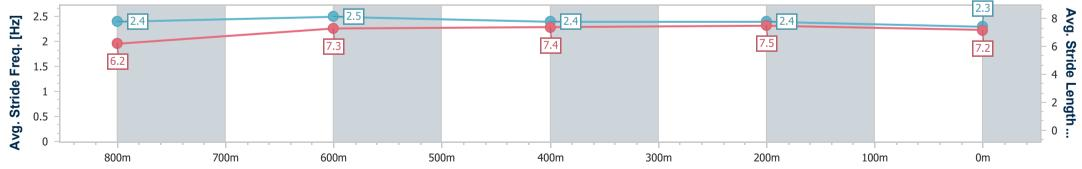
Track Rating: Synthetic, Weather: Overcast, Rail Position: True

data processed by

(1)

Section	Overall	800m	600m	400m	200m				
Section Times	0:59.23 [6] (0:13.78)	0:45.45 [5] (0:11.16)	0:34.29 [6] (0:11.36)	0:22.93 [6] (0:11.19)	0:11.74 [6] (0:11.74)				
Average Speed [km/h]	52.4	65.4	64.5	64.5	61.3				
Top Speed [km/h]	65.3	66.7	65.7	65.5	63.8				
Avg. Dist. to Rail [m]	6.8	2.2	2.8	2.4	3.2				
Avg. Stride Freq. [Hz]	2.4	2.5	2.4	2.4	2.3				
Avg. Stride Length [m]	6.2	7.3	7.4	7.5	7.2				





Report Created: Sun 5 May 2024 14:22 GMT+10

[] Ranking at each section and finish

-:--- No data available at this section