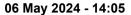


Race 3: RIVER 94.9FM QTIS Two-Year-Old Handicap - 1350m





Track Rating: Good, Weather: Fine, Rail Position: True

Section Field		}				Overall 1:21.90 (0:11.35)	1200m 1:10.55 (0:11.09)	1000m 0:59.46 (0:11.63)	800m 0:47.83 (0:12.25)	600m 0:35.58 (0:12.34)	400m 0:23.24 (0:11.83)	Last 600m 0:35.58	
Rank	TAB	Horse/Jockey	Barrier	Top Speed [km/h]	Fastest Section								Distance Travelled [m]
1	6	WALSH BAY	3	65.3	0:11.21	1:21.90 [1]	1:10.55 [1]	0:59.04 [4]	0:47.28 [4]	0:35.16 [3]	0:22.92 [4]	0:35.16	
		Justin Huxtable		200m	200m	(0:11.35)	(0:11.51)	(0:11.76)	(0:12.12)	(0:12.24)	(0:11.71)		
2	1	AGE OF AQUARIUS	9	65.7	0:11.23	1:22.19 [2]	1:10.83 [2]	0:59.60 [2]	0:47.90 [2]	0:35.69 [2]	0:23.46 [2]	0:35.69	+2
		Jake Bayliss		1200m	1200m	(0:11.36)	(0:11.23)	(0:11.70)	(0:12.21)	(0:12.23)	(0:11.76)		
3	5	STAPLETON	1	64.4	0:11.48	1:22.35 [3]	1:10.78 [6]	0:59.30 [7]	0:47.51 [7]	0:35.44 [7]	0:23.18 [8]	0:35.44	-2
		Jag Guthmann-Chester		1200m	1200m	(0:11.57)	(0:11.48)	(0:11.79)	(0:12.07)	(0:12.26)	(0:11.59)		
4	12	VALLEY OF OWLS	6	64.0	0:11.48	1:22.57 [4]	1:10.73 [9]	0:59.14 [9]	0:47.40 [9]	0:35.40 [9]	0:23.30 [9]	0:35.40	+1
		Dale Smith		1000m	200m	(0:11.84)	(0:11.59)	(0:11.74)	(0:12.00)	(0:12.10)	(0:11.82)		
5	7	ALECIA	4	64.1	0:11.52	1:22.59 [5]	1:10.89 [8]	0:59.37 [8]	0:47.60 [8]	0:35.47 [8]	0:23.52 [5]	0:35.47	+5
		Damien Thornton		1200m	1200m	(0:11.70)	(0:11.52)	(0:11.77)	(0:12.13)	(0:11.95)	(0:11.85)		
6	2	I'M ZAC	11	66.5	0:11.13	1:22.82 [6]	1:11.34 [4]	1:00.21 [3]	0:48.27 [3]	0:36.06 [4]	0:23.73 [6]	0:36.06	+4
		Kirk Matheson		1200m	1200m	(0:11.48)	(0:11.13)	(0:11.94)	(0:12.21)	(0:12.33)	(0:12.10)		
7	9	NEO RAIDER	12	66.2	0:11.01	1:22.92 [7]	1:11.49 [3]	1:00.48 [1]	0:48.85 [1]	0:36.60 [1]	0:24.26 [1]	0:36.60	+0
		Madeleine Wishart		1200m	1200m	(0:11.43)	(0:11.01)	(0:11.63)	(0:12.25)	(0:12.34)	(0:12.01)		
8	3	MISHANI ECLIPSE	2	64.3	0:11.44	1:23.01 [8]	1:11.53 [5]	1:00.09 [5]	0:48.27 [6]	0:36.14 [6]	0:23.91 [7]	0:36.14	+1
		Robbie Dolan		1200m	1200m	(0:11.48)	(0:11.44)	(0:11.82)	(0:12.13)	(0:12.23)	(0:11.90)		
9	11	ROSE OF LIBERTY	10	64.2	0:11.67	1:23.15 [9]	1:11.14 [11]	0:59.47 [11]	0:47.76 [11]	0:35.81 [10]	0:23.64 [10]	0:35.81	+1
		Jim Byrne		1000m	1200m	(0:12.01)	(0:11.67)	(0:11.71)	(0:11.95)	(0:12.17)	(0:11.72)		
10	8	HERE'S TO POWER	7	66.5	0:11.28	1:23.27 [10]	1:11.61 [7]	1:00.33 [6]	0:48.54 [5]	0:36.46 [5]	0:24.32 [3]	0:36.46	+5
		Matthew Palmer		1200m	1200m	(0:11.66)	(0:11.28)	(0:11.79)	(0:12.08)	(0:12.14)	(0:12.02)		

Scratched: Bitten By A Prince (#10)

Report Created: Mon 6 May 2024 14:25 GMT+10 (Note: Timing is based on position data)

[] Ranking at each section and finish
-:---- No data available at this section

No data available

NA

ion

SCN Saddle cloth number

DNF Did not finishDNT Did not track



Page 1/15



Race 3: RIVER 94.9FM QTIS Two-Year-Old Handicap - 1350m

Ipswichturfclub

06 May 2024 - 14:05

Track Rating: Good, Weather: Fine, Rail Position: True

Section Field Times				Overall 1:21.90 (0:11.35)	1200m 1:10.55 (0:11.09)	1000m 0:59.46 (0:11.63)	800m 0:47.83 (0:12.25)	600m 0:35.58 (0:12.34)	400m 0:23.24 (0:11.83)	Last 600m 0:35.58	
Rank TAB Horse/Jockey	Barrier	Top Speed [km/h]	Fastest Section								Distance Travelled [m]
11 4 LIVIN'DADREAM	8	63.7	0:11.51	1:23.78 [11]	1:11.80 [10]	1:00.29 [10]	0:48.49 [10]	0:36.35 [11]	0:24.05 [11]	0:36.35	+6
Brendan Ward		1200m	1200m	(0:11.98)	(0:11.51)	(0:11.80)	(0:12.14)	(0:12.30)	(0:12.08)		

Scratched: Bitten By A Prince (#10)

Report Created: Mon 6 May 2024 14:25 GMT+10

Ranking at each section and finish No data available at this section

No data available

[]

NA

SCN Saddle cloth number
DNF Did not finish
DNT Did not track

(Note: Timing is based on position data)





Race 3: RIVER 94.9FM QTIS Two-Year-Old Handicap - 1350m



06 May 2024 - 14:05

Track Rating: Good, Weather: Fine, Rail Position: True

Section	n					200m		I	ast 600m	
Field	Times	S				0:11.41 (0:11.41)			0:35.58	
Rank	TAE	3 Horse/Jockey	Barrier	Top Speed [km/h]	Fastest Section		Margin			Distance Travelled [m]
1	6	WALSH BAY	3	65.3	0:11.21	0:11.21 [3]	1:21.90		0:35.16	
		Justin Huxtable		200m	200m	(0:11.21)				
2	1	AGE OF AQUARIUS	9	65.7	0:11.23	0:11.70 [1]	1.7L		0:35.69	+2
		Jake Bayliss		1200m	1200m	(0:11.70)				
3	5	STAPLETON	1	64.4	0:11.48	0:11.59 [4]	2.64L		0:35.44	-2
		Jag Guthmann-Chester		1200m	1200m	(0:11.59)				
4	12	VALLEY OF OWLS	6	64.0	0:11.48	0:11.48 [8]	3.94L		0:35.40	+1
		Dale Smith		1000m	200m	(0:11.48)				
5	7	ALECIA	4	64.1	0:11.52	0:11.67 [5]	4.04L		0:35.47	+5
		Damien Thornton		1200m	1200m	(0:11.67)				
6	2	I'M ZAC	11	66.5	0:11.13	0:11.63 [9]	5.41L		0:36.06	+4
		Kirk Matheson		1200m	1200m	(0:11.63)				
7	9	NEO RAIDER	12	66.2	0:11.01	0:12.25 [2]	6L		0:36.60	+0
		Madeleine Wishart		1200m	1200m	(0:12.25)				
8	3	MISHANI ECLIPSE	2	64.3	0:11.44	0:12.01 [7]	6.56L		0:36.14	+1
		Robbie Dolan		1200m	1200m	(0:12.01)				
9	11	ROSE OF LIBERTY	10	64.2	0:11.67	0:11.92 [10]	7.33L		0:35.81	+1
		Jim Byrne		1000m	1200m	(0:11.92)				
10	8	HERE'S TO POWER	7	66.5	0:11.28	0:12.30 [6]	8.06L		0:36.46	+5

Scratched: Bitten By A Prince (#10)

NA

Matthew Palmer

Report Created: Mon 6 May 2024 14:25 GMT+10 (Note: Timing is based on position data)

1200m

[] Ranking at each section and finish
-:---- No data available at this section

No data available at this section No data available SCN Saddle cloth number
DNF Did not finish
DNT Did not track

(0:12.30)

1200m



Page 3/15



Race 3: RIVER 94.9FM QTIS Two-Year-Old Handicap - 1350m



06 May 2024 - 14:05

Track Rating: Good, Weather: Fine, Rail Position: True

Section 200m Last 600m **Field Times** 0:11.41 0:35.58 (0:11.41)

ا	Rank	TAE	B Horse/Jockey	Barrier	Top Speed [km/h]	Fastest Section		Margin		Distance Travelled [m]
	11	4	LIVIN'DADREAM	8	63.7	0:11.51	0:11.97 [11]	11.04L	0:36.35	+6
			Brendan Ward		1200m	1200m	(0:11.97)			

Scratched: Bitten By A Prince (#10)

Report Created: Mon 6 May 2024 14:25 GMT+10 (Note: Timing is based on position data)

[] Ranking at each section and finish No data available at this section No data available

NA

SCN Saddle cloth number DNF Did not finish DNT Did not track



Page 4/15



Horse/Jockey Name Walsh Bay Final Rank 1 Fastest Section Time (Section) 0:11.21 (200m) Top Speed [km/h] (Section) 65.3 (200m) Race State Finished



Ipswich QLD Professional

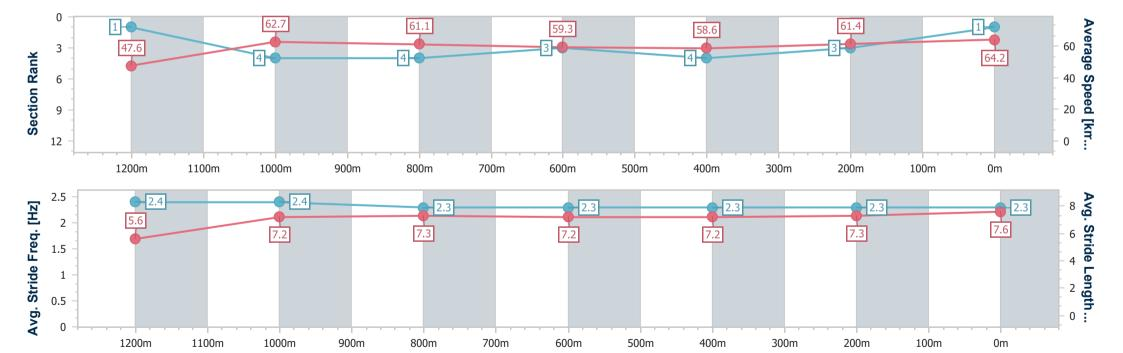
Race 3: RIVER 94.9FM QTIS Two-Year-Old Handicap - 1350m



06 May 2024 - 14:05

Track Rating: Good, Weather: Fine, Rail Position: True

Section	Overall	1200m	1000m	800m	600m	400m	200m
Section Times	1:21.90 [1] (0:11.35)	1:10.55 [1] (0:11.51)	0:59.04 [4] (0:11.76)	0:47.28 [4] (0:12.12)	0:35.16 [3] (0:12.24)	0:22.92 [4] (0:11.71)	0:11.21 [3] (0:11.21)
Average Speed [km/h]	47.6	62.7	61.1	59.3	58.6	61.4	64.2
Top Speed [km/h]	61.8	64.1	63.1	60.7	59.8	64.0	65.3
Avg. Dist. to Rail [m]	3.5	1.1	0.2	0.5	0.6	1.2	3.6
Avg. Stride Freq. [Hz]	2.4	2.4	2.3	2.3	2.3	2.3	2.3
Avg. Stride Length [m]	5.6	7.2	7.3	7.2	7.2	7.3	7.6



Report Created: Mon 6 May 2024 14:25 GMT+10

[] Ranking at each section and finish

-:--- No data available at this section





Horse/Jockey Name Age Of Aquarius Final Rank 2 Fastest Section Time (Section) Top Speed [km/h] (Section) 65.7 (1200m) Race State Finished



Ipswich QLD Professional

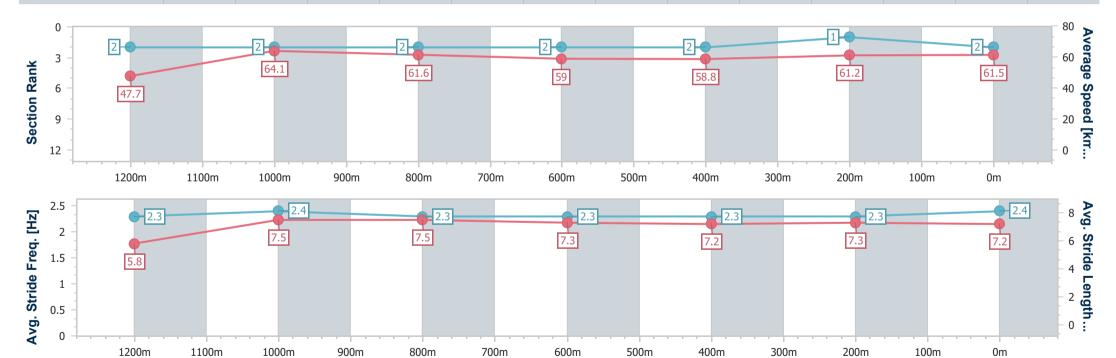
Race 3: RIVER 94.9FM QTIS Two-Year-Old Handicap - 1350m



06 May 2024 - 14:05

Track Rating: Good, Weather: Fine, Rail Position: True

Section	Overall	1200m	1000m	800m	600m	400m	200m
Section Times	1:22.19 [2] (0:11.36)	1:10.83 [2] (0:11.23)	0:59.60 [2] (0:11.70)	0:47.90 [2] (0:12.21)	0:35.69 [2] (0:12.23)	0:23.46 [2] (0:11.76)	0:11.70 [1] (0:11.70)
Average Speed [km/h]	47.7	64.1	61.6	59.0	58.8	61.2	61.5
Top Speed [km/h]	63.7	65.7	64.5	60.0	60.7	62.7	62.5
Avg. Dist. to Rail [m]	7.9	2.5	0.3	0.4	0.1	0.4	0.4
Avg. Stride Freq. [Hz]	2.3	2.4	2.3	2.3	2.3	2.3	2.4
Avg. Stride Length [m]	5.8	7.5	7.5	7.3	7.2	7.3	7.2



Report Created: Mon 6 May 2024 14:25 GMT+10

[] Ranking at each section and finish

-:--- No data available at this section





Horse/Jockey Name	Stapleton
Final Rank	3
Fastest Section Time (Section)	0:11.48 (1200m)
Top Speed [km/h] (Section)	64.4 (1200m)
Race State	Finished



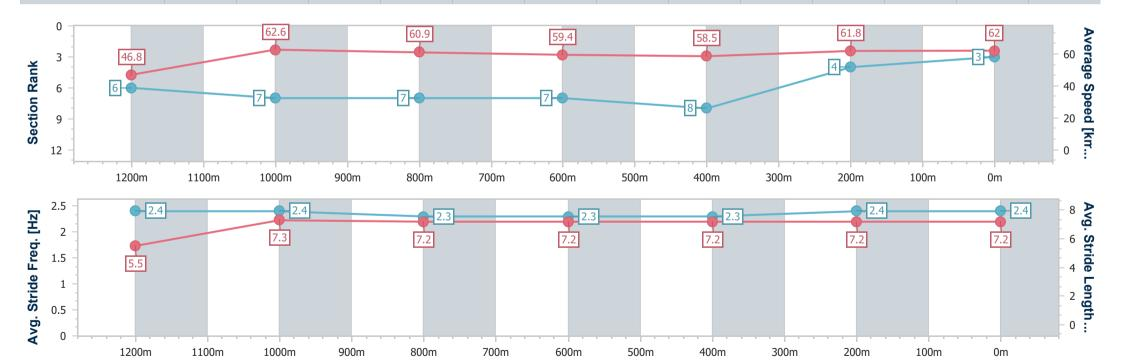
Race 3: RIVER 94.9FM QTIS Two-Year-Old Handicap - 1350m



06 May 2024 - 14:05

Track Rating: Good, Weather: Fine, Rail Position: True

Section	Overall	1200m	1000m	800m	600m	400m	200m
Section Times	1:22.35 [3] (0:11.57)	1:10.78 [6] (0:11.48)	0:59.30 [7] (0:11.79)	0:47.51 [7] (0:12.07)	0:35.44 [7] (0:12.26)	0:23.18 [8] (0:11.59)	0:11.59 [4] (0:11.59)
Average Speed [km/h]	46.8	62.6	60.9	59.4	58.5	61.8	62.0
Top Speed [km/h]	62.8	64.4	64.0	60.6	60.1	63.2	62.3
Avg. Dist. to Rail [m]	1.9	1.1	0.4	0.9	1.0	1.0	2.5
Avg. Stride Freq. [Hz]	2.4	2.4	2.3	2.3	2.3	2.4	2.4
Avg. Stride Length [m]	5.5	7.3	7.2	7.2	7.2	7.2	7.2



Report Created: Mon 6 May 2024 14:25 GMT+10

[] Ranking at each section and finish

-:--- No data available at this section





Horse/Jockey Name Valley Of Owls Final Rank 4 Fastest Section Time (Section) 0:11.48 (200m) Top Speed [km/h] (Section) 64.0 (1000m) Race State Finished



Ipswich QLD Professional

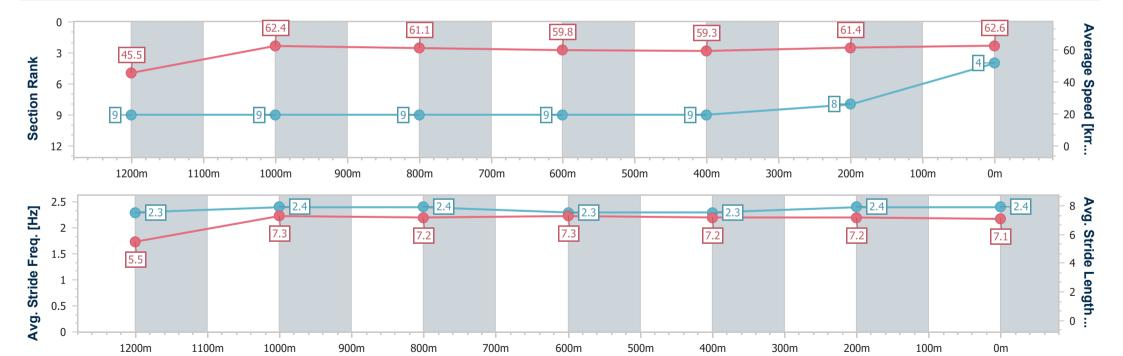
Race 3: RIVER 94.9FM QTIS Two-Year-Old Handicap - 1350m



06 May 2024 - 14:05

Track Rating: Good, Weather: Fine, Rail Position: True

Section	Overall	1200m	1000m	800m	600m	400m	200m
Section Times	1:22.57 [4] (0:11.84)	1:10.73 [9] (0:11.59)	0:59.14 [9] (0:11.74)	0:47.40 [9] (0:12.00)	0:35.40 [9] (0:12.10)	0:23.30 [9] (0:11.82)	0:11.48 [8] (0:11.48)
Average Speed [km/h]	45.5	62.4	61.1	59.8	59.3	61.4	62.6
Top Speed [km/h]	62.3	63.6	64.0	60.4	60.3	62.9	63.5
Avg. Dist. to Rail [m]	4.5	0.9	0.5	1.1	0.5	2.7	6.1
Avg. Stride Freq. [Hz]	2.3	2.4	2.4	2.3	2.3	2.4	2.4
Avg. Stride Length [m]	5.5	7.3	7.2	7.3	7.2	7.2	7.1



Report Created: Mon 6 May 2024 14:25 GMT+10

[] Ranking at each section and finish

-:--- No data available at this section





Horse/Jockey Name Alecia Final Rank 5 Fastest Section Time (Section) Top Speed [km/h] (Section) Race State Alecia 64.1 (1200m) Finished



Ipswich QLD Professional

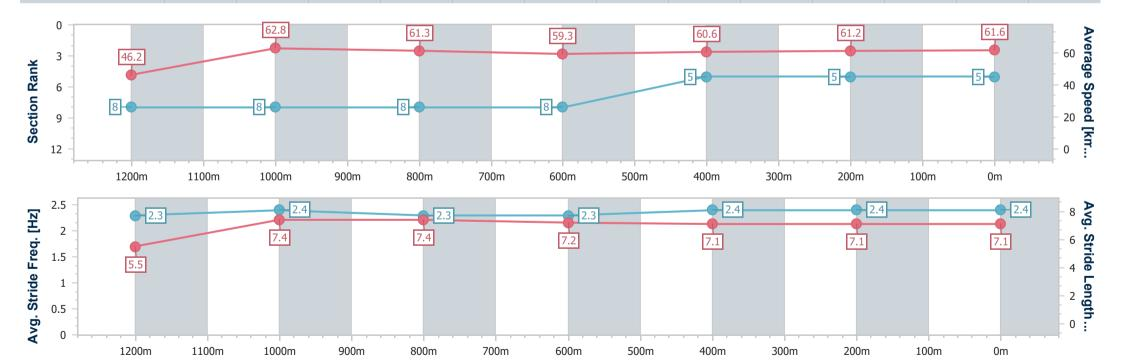
Race 3: RIVER 94.9FM QTIS Two-Year-Old Handicap - 1350m



06 May 2024 - 14:05

Track Rating: Good, Weather: Fine, Rail Position: True

Section	Overall	1200m	1000m	800m	600m	400m	200m
Section Times	1:22.59 [5] (0:11.70)	1:10.89 [8] (0:11.52)	0:59.37 [8] (0:11.77)	0:47.60 [8] (0:12.13)	0:35.47 [8] (0:11.95)	0:23.52 [5] (0:11.85)	0:11.67 [5] (0:11.67)
Average Speed [km/h]	46.2	62.8	61.3	59.3	60.6	61.2	61.6
Top Speed [km/h]	60.9	64.1	64.1	60.1	62.0	62.8	62.8
Avg. Dist. to Rail [m]	4.6	2.2	1.0	0.2	1.3	2.2	3.5
Avg. Stride Freq. [Hz]	2.3	2.4	2.3	2.3	2.4	2.4	2.4
Avg. Stride Length [m]	5.5	7.4	7.4	7.2	7.1	7.1	7.1



Report Created: Mon 6 May 2024 14:25 GMT+10

[] Ranking at each section and finish

-:--- No data available at this section





Horse/Jockey Name I'm Zac Final Rank 6 Fastest Section Time (Section) 0:11.13 (1200m) Top Speed [km/h] (Section) 66.5 (1200m) Race State Finished



Ipswich QLD Professional

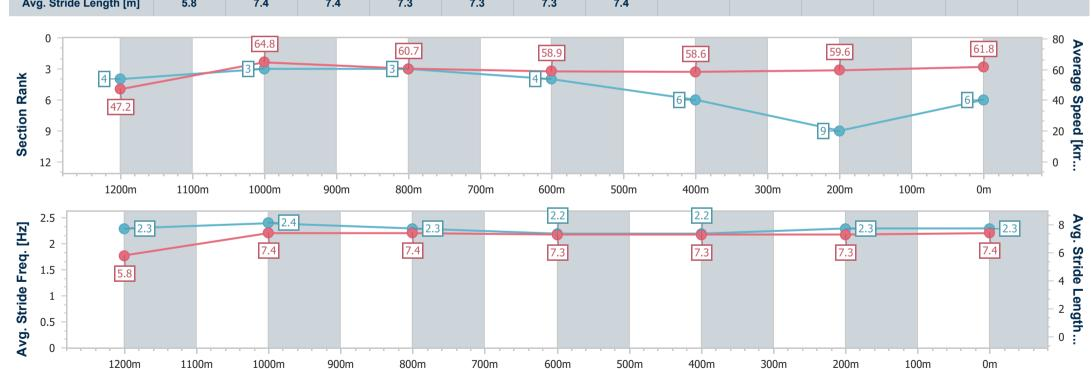
Race 3: RIVER 94.9FM QTIS Two-Year-Old Handicap - 1350m



06 May 2024 - 14:05

Track Rating: Good, Weather: Fine, Rail Position: True

Section	Overall	1200m	1000m	800m	600m	400m	200m
Section Times	1:22.82 [6] (0:11.48)	1:11.34 [4] (0:11.13)	1:00.21 [3] (0:11.94)	0:48.27 [3] (0:12.21)	0:36.06 [4] (0:12.33)	0:23.73 [6] (0:12.10)	0:11.63 [9] (0:11.63)
Average Speed [km/h]	47.2	64.8	60.7	58.9	58.6	59.6	61.8
Top Speed [km/h]	64.6	66.5	62.7	60.3	59.6	61.6	63.0
Avg. Dist. to Rail [m]	9.2	3.8	1.5	0.7	0.4	1.2	3.0
Avg. Stride Freq. [Hz]	2.3	2.4	2.3	2.2	2.2	2.3	2.3
Avg. Stride Length [m]	5.8	7.4	7.4	7.3	7.3	7.3	7.4



Report Created: Mon 6 May 2024 14:25 GMT+10

[] Ranking at each section and finish

-:--- No data available at this section

NA No data available



Page 10/15



Horse/Jockey Name	Neo Raider
Final Rank	7
Fastest Section Time (Section)	0:11.01 (1200m)
Top Speed [km/h] (Section)	66.2 (1200m)
Race State	Finished



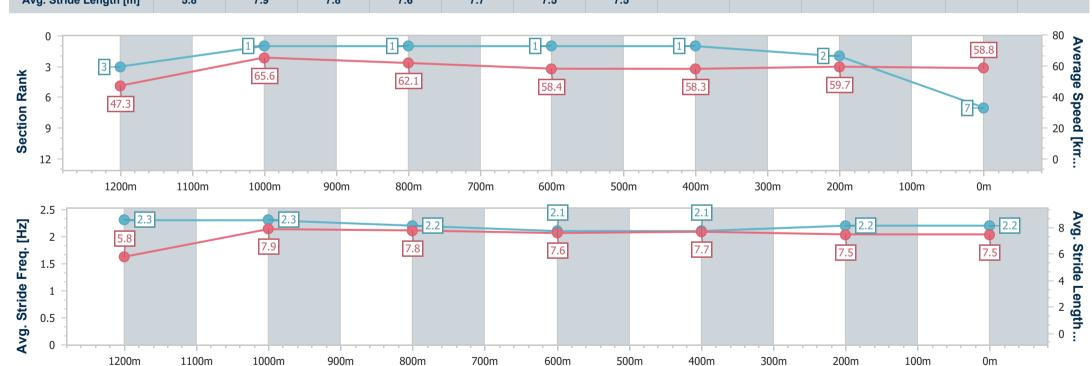
Race 3: RIVER 94.9FM QTIS Two-Year-Old Handicap - 1350m



06 May 2024 - 14:05

Track Rating: Good, Weather: Fine, Rail Position: True

Section	Overall	1200m	1000m	800m	600m	400m	200m
Section Times	1:22.92 [7] (0:11.43)	1:11.49 [3] (0:11.01)	1:00.48 [1] (0:11.63)	0:48.85 [1] (0:12.25)	0:36.60 [1] (0:12.34)	0:24.26 [1] (0:12.01)	0:12.25 [2] (0:12.25)
Average Speed [km/h]	47.3	65.6	62.1	58.4	58.3	59.7	58.8
Top Speed [km/h]	64.6	66.2	65.2	59.7	59.3	60.2	60.0
Avg. Dist. to Rail [m]	10.6	4.8	0.5	0.6	0.7	0.9	0.7
Avg. Stride Freq. [Hz]	2.3	2.3	2.2	2.1	2.1	2.2	2.2
Avg. Stride Length [m]	5.8	7.9	7.8	7.6	7.7	7.5	7.5



Report Created: Mon 6 May 2024 14:25 GMT+10

[] Ranking at each section and finish

-:--- No data available at this section





Horse/Jockey Name Mishani Eclipse Final Rank 8 Fastest Section Time (Section) 0:11.44 (1200m) Top Speed [km/h] (Section) 64.3 (1200m) Race State Finished



Ipswich QLD Professional

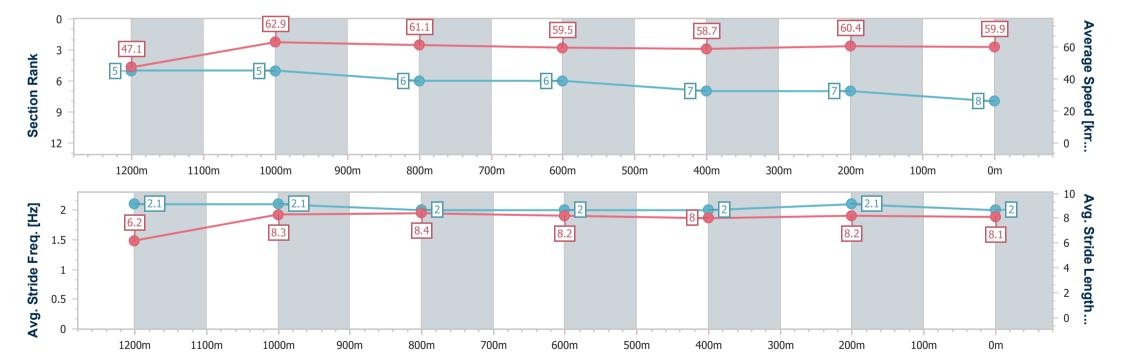
Race 3: RIVER 94.9FM QTIS Two-Year-Old Handicap - 1350m



06 May 2024 - 14:05

Track Rating: Good, Weather: Fine, Rail Position: True

Section	Overall	1200m	1000m	800m	600m	400m	200m
Section Times	1:23.01 [8] (0:11.48)	1:11.53 [5] (0:11.44)	1:00.09 [5] (0:11.82)	0:48.27 [6] (0:12.13)	0:36.14 [6] (0:12.23)	0:23.91 [7] (0:11.90)	0:12.01 [7] (0:12.01)
Average Speed [km/h]	47.1	62.9	61.1	59.5	58.7	60.4	59.9
Top Speed [km/h]	62.5	64.3	63.7	60.4	60.3	61.8	61.9
Avg. Dist. to Rail [m]	2.5	1.9	0.6	0.2	0.4	0.7	1.0
Avg. Stride Freq. [Hz]	2.1	2.1	2.0	2.0	2.0	2.1	2.0
Avg. Stride Length [m]	6.2	8.3	8.4	8.2	8.0	8.2	8.1



Report Created: Mon 6 May 2024 14:25 GMT+10

[] Ranking at each section and finish

-:--- No data available at this section





Horse/Jockey Name Rose Of Liberty Final Rank 9 Fastest Section Time (Section) Top Speed [km/h] (Section) Race State Rose Of Liberty 64.2 (1200m) Finished



Ipswich QLD Professional

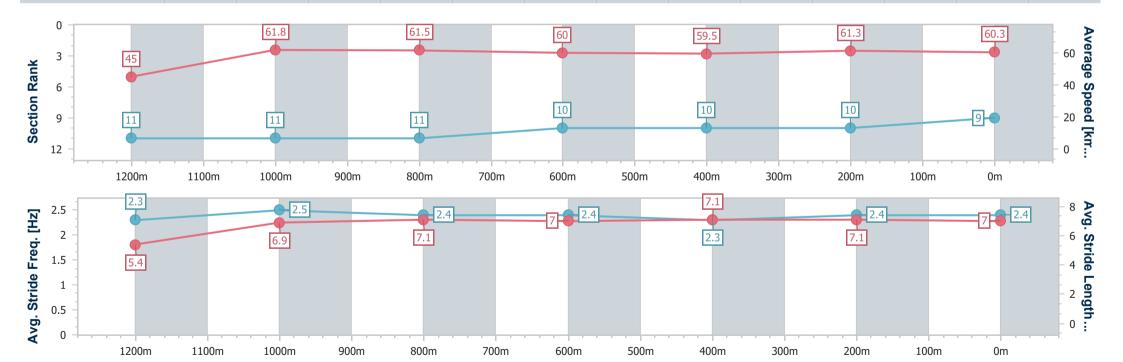
Race 3: RIVER 94.9FM QTIS Two-Year-Old Handicap - 1350m



06 May 2024 - 14:05

Track Rating: Good, Weather: Fine, Rail Position: True

Section	Overall	1200m	1000m	800m	600m	400m	200m
Section Times	1:23.15 [9] (0:12.01)	1:11.14 [11] (0:11.67)	0:59.47 [11] (0:11.71)	0:47.76 [11] (0:11.95)	0:35.81 [10] (0:12.17)	0:23.64 [10] (0:11.72)	0:11.92 [10] (0:11.92)
Average Speed [km/h]	45.0	61.8	61.5	60.0	59.5	61.3	60.3
Top Speed [km/h]	61.3	63.3	64.2	61.7	60.5	62.4	61.9
Avg. Dist. to Rail [m]	8.1	3.1	0.5	0.3	0.5	0.5	0.9
Avg. Stride Freq. [Hz]	2.3	2.5	2.4	2.4	2.3	2.4	2.4
Avg. Stride Length [m]	5.4	6.9	7.1	7.0	7.1	7.1	7.0



Report Created: Mon 6 May 2024 14:25 GMT+10

[] Ranking at each section and finish

-:--- No data available at this section





Horse/Jockey Name Final Rank 10 Fastest Section Time (Section) Top Speed [km/h] (Section) Race State Here's To Power 0:11.28 (1200m) 66.5 (1200m) Finished



Ipswich QLD Professional

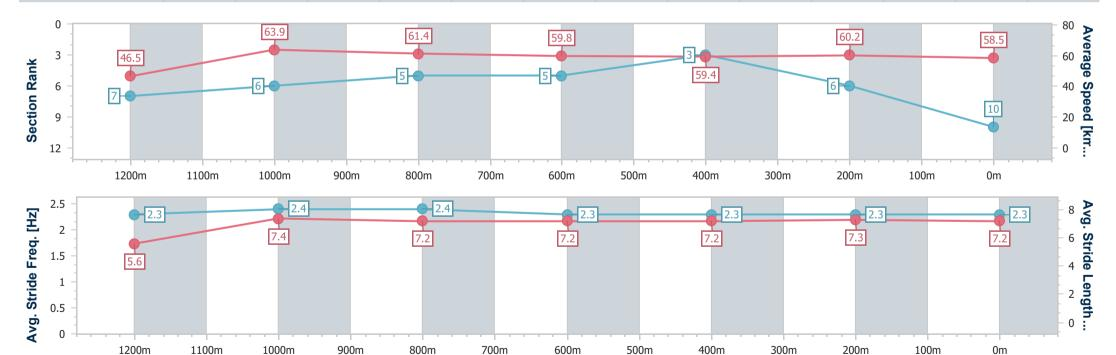
Race 3: RIVER 94.9FM QTIS Two-Year-Old Handicap - 1350m



06 May 2024 - 14:05

Track Rating: Good, Weather: Fine, Rail Position: True

Section	Overall	1200m	1000m	800m	600m	400m	200m
Section Times	1:23.27 [10] (0:11.66)	1:11.61 [7] (0:11.28)	1:00.33 [6] (0:11.79)	0:48.54 [5] (0:12.08)	0:36.46 [5] (0:12.14)	0:24.32 [3] (0:12.02)	0:12.30 [6] (0:12.30)
Average Speed [km/h]	46.5	63.9	61.4	59.8	59.4	60.2	58.5
Top Speed [km/h]	62.4	66.5	65.4	61.0	60.9	60.5	60.5
Avg. Dist. to Rail [m]	6.3	3.0	1.4	1.0	1.0	1.4	2.3
Avg. Stride Freq. [Hz]	2.3	2.4	2.4	2.3	2.3	2.3	2.3
Avg. Stride Length [m]	5.6	7.4	7.2	7.2	7.2	7.3	7.2



Report Created: Mon 6 May 2024 14:25 GMT+10

[] Ranking at each section and finish

-:--- No data available at this section





Horse/Jockey Name Livin'dadream Final Rank 11 Fastest Section Time (Section) Top Speed [km/h] (Section) Race State Livin'dadream 63.7 (1200m) Finished



Ipswich QLD Professional

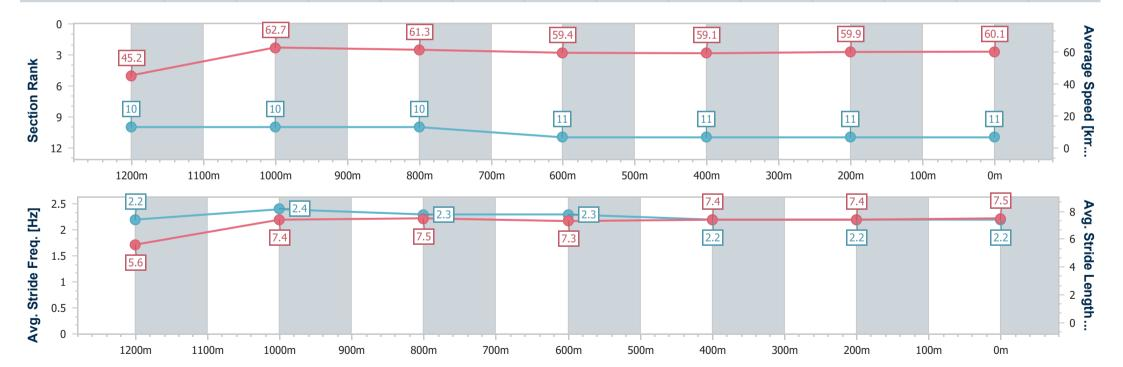
Race 3: RIVER 94.9FM QTIS Two-Year-Old Handicap - 1350m



06 May 2024 - 14:05

Track Rating: Good, Weather: Fine, Rail Position: True

Section	Overall	1200m	1000m	800m	600m	400m	200m
Section Times	1:23.78 [11] (0:11.98)	1:11.80 [10] (0:11.51)	1:00.29 [10] (0:11.80)	0:48.49 [10] (0:12.14)	0:36.35 [11] (0:12.30)	0:24.05 [11] (0:12.08)	0:11.97 [11] (0:11.97)
Average Speed [km/h]	45.2	62.7	61.3	59.4	59.1	59.9	60.1
Top Speed [km/h]	61.1	63.7	62.9	60.4	59.9	61.0	61.0
Avg. Dist. to Rail [m]	6.2	2.4	1.2	1.1	1.8	1.5	4.0
Avg. Stride Freq. [Hz]	2.2	2.4	2.3	2.3	2.2	2.2	2.2
Avg. Stride Length [m]	5.6	7.4	7.5	7.3	7.4	7.4	7.5



Report Created: Mon 6 May 2024 14:25 GMT+10

[] Ranking at each section and finish

-:--- No data available at this section

