

Race 3: BECOME A BRC MEMBER QTIS Three-Year-Old Maiden Plate - 1200m

08 May 2024 - 13:09



Track Rating: Soft 7, Weather: Fine, Rail Position: +11m Entire

Secti Field	on Times	5				Overall 1:12.11 (0:13.51)	1000m 0:58.60 (0:11.06)	800m 0:47.54 (0:11.70)	600m 0:35.84 (0:11.73)	400m 0:24.11 (0:11.72)	200m 0:12.39 (0:12.39)		Last 600m 0:35.84	
Rank	TAE	B Horse/Jockey	Barrier	Top Speed [km/h]	Fastest Section							Margin		Distance Travelled [m]
1	1	ABOUT TO EXPLODE	14	66.1	0:11.14	1:12.11 [1]	0:57.29 [11]	0:45.97 [11]	0:34.34 [11]	0:23.12 [10]	0:11.98 [5]	1:12.11	0:34.34	
		James Orman		400m	400m	(0:14.82)	(0:11.32)	(0:11.63)	(0:11.22)	(0:11.14)	(0:11.98)			
2	15	MISS MIRIAM	3	65.5	0:11.27	1:12.16 [2]	0:58.20 [4]	0:46.91 [4]	0:35.18 [5]	0:23.91 [5]	0:12.38 [2]	0.05L	0:35.18	+7
		Damien Thornton		1000m	600m	(0:13.96)	(0:11.29)	(0:11.73)	(0:11.27)	(0:11.53)	(0:12.38)			
3	7	PAYLINE	4	67.3	0:11.17	1:12.72 [3]	0:58.51 [6]	0:47.16 [7]	0:35.43 [7]	0:24.26 [7]	0:12.88 [3]	0.56L	0:35.43	+10
		Tahlia Fenlon		600m	600m	(0:14.21)	(0:11.35)	(0:11.73)	(0:11.17)	(0:11.38)	(0:12.88)			
4	10	MOONFLEET	16	66.5	0:11.20	1:12.78 [4]	0:58.25 [8]	0:46.87 [9]	0:35.16 [9]	0:23.96 [8]	0:12.57 [6]	0.06L	0:35.16	+4
		Justin Huxtable		600m	600m	(0:14.53)	(0:11.38)	(0:11.71)	(0:11.20)	(0:11.39)	(0:12.57)			
5	11	WINNING EDITION	5	66.2	0:11.28	1:12.91 [5]	0:58.91 [5]	0:47.62 [5]	0:35.96 [4]	0:24.68 [4]	0:12.96 [4]	0.13L	0:35.96	+5
		Martin Harley		600m	600m	(0:14.00)	(0:11.29)	(0:11.66)	(0:11.28)	(0:11.72)	(0:12.96)			
6	14	ITZA MOTZA	9	65.5	0:11.24	1:13.06 [6]	0:58.39 [9]	0:47.15 [8]	0:35.60 [8]	0:24.16 [9]	0:12.72 [9]	0.15L	0:35.60	+5
		Robbie Dolan		1000m	1000m	(0:14.67)	(0:11.24)	(0:11.55)	(0:11.44)	(0:11.44)	(0:12.72)			
7	8	SER JOH	7	65.4	0:11.33	1:13.21 [7]	0:59.52 [3]	0:48.19 [3]	0:36.54 [3]	0:25.21 [1]	0:13.49 [1]	0.15L	0:36.54	+4
		Kyle Wilson-Taylor		Overall	1000m	(0:13.69)	(0:11.33)	(0:11.65)	(0:11.33)	(0:11.72)	(0:13.49)			
8	2	DUKE OF LANCASTER	2	65.7	0:11.27	1:13.34 [8]	0:59.08 [7]	0:47.81 [6]	0:36.19 [6]	0:24.92 [6]	0:13.13 [7]	0.13L	0:36.19	+5
		Jim Byrne		600m	1000m	(0:14.26)	(0:11.27)	(0:11.62)	(0:11.27)	(0:11.79)	(0:13.13)			
9	16	BIT OF GRUNT	17	66.4	0:11.31	1:13.46 [9]	0:58.77 [10]	0:47.46 [10]	0:35.74 [10]	0:24.27 [11]	0:12.86 [11]	0.12L	0:35.74	+12
		Mark Du Plessis		1000m	1000m	(0:14.69)	(0:11.31)	(0:11.72)	(0:11.47)	(0:11.41)	(0:12.86)			
10	3	EPIC FLASH	1	66.7	0:11.06	1:14.06 [10]	1:00.55 [1]	0:49.49 [1]	0:37.79 [1]	0:25.98 [2]	0:13.67 [10]	0.6L	0:37.79	+5
		Cejay Graham		1000m	1000m	(0:13.51)	(0:11.06)	(0:11.70)	(0:11.81)	(0:12.31)	(0:13.67)			

Scratched: It'sallsaidandone (#18), Mystic Mac (#12), Going Dutch (#4), Grey Impact (#9), She's A Ferrari (#17), Strapperoo (#19), Neo Diamond (#6), Silverado Miss (#13)

Report Created: Wed 8 May 2024 13:34 GMT+10 (Note: Timing is based on position data)

[] Ranking at each section and finish .:-..- No data available at this section

No data available

NA

SCN Saddle cloth number
DNF Did not finish
DNT Did not track



Page 1/13



Race 3: BECOME A BRC MEMBER QTIS Three-Year-Old Maiden Plate -1200m

08 May 2024 - 13:09



Track Rating: Soft 7, Weather: Fine, Rail Position: +11m Entire

Section Field		3				Overall 1:12.11 (0:13.51)	1000m 0:58.60 (0:11.06)	800m 0:47.54 (0:11.70)	600m 0:35.84 (0:11.73)	400m 0:24.11 (0:11.72)	200m 0:12.39 (0:12.39)		Last 600m 0:35.84	
Rank	TAE	Horse/Jockey	Barrier	Top Speed [km/h]	Fastest Section							Margin		Distance Travelled [m]
11	5	MERCIAN	10	66.9	0:11.30	1:14.33 [11]	1:00.81 [2]	0:49.51 [2]	0:37.70 [2]	0:26.24 [3]	0:14.07 [8]	0.27L	0:37.70	+6
		Georgina Cartwright		Overall	1000m	(0:13.52)	(0:11.30)	(0:11.81)	(0:11.46)	(0:12.17)	(0:14.07)			

Scratched: It'sallsaidandone (#18), Mystic Mac (#12), Going Dutch (#4), Grey Impact (#9), She's A Ferrari (#17), Strapperoo (#19), Neo Diamond (#6), Silverado Miss (#13)

Report Created: Wed 8 May 2024 13:34 GMT+10

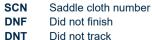
[] Ranking at each section and finish No data available at this section

No data available

NA

DNF DNT

(Note: Timing is based on position data)







Horse/Jockey Name	About To Explode
Final Rank	1
Fastest Section Time (Section)	0:11.14 (400m)
Top Speed [km/h] (Section)	66.1 (400m)
Race State	Finished

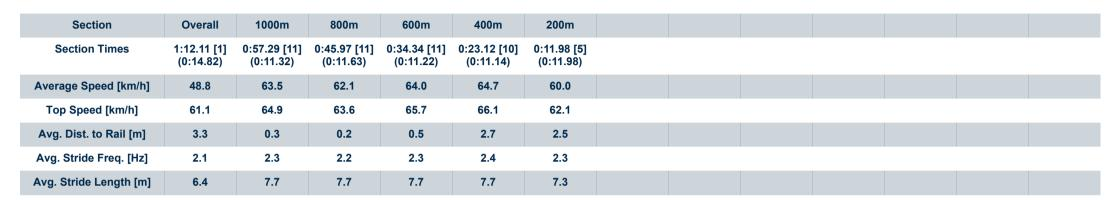


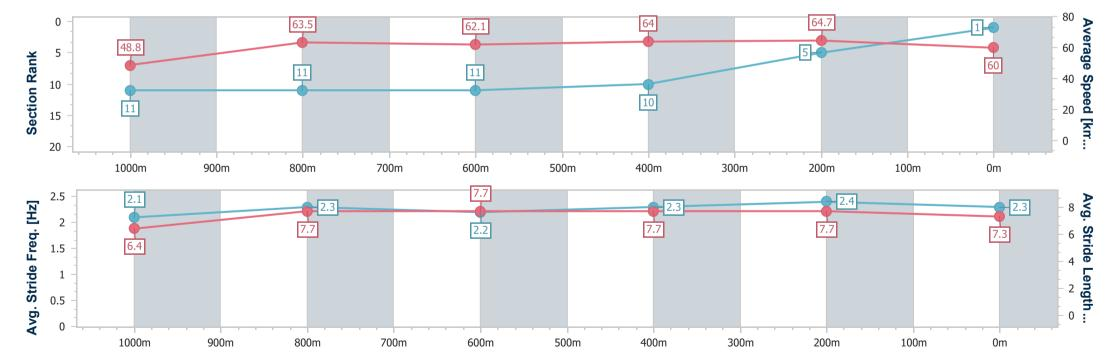
Race 3: BECOME A BRC MEMBER QTIS Three-Year-Old Maiden Plate - 1200m

BRISBANE RACING CLUB

08 May 2024 - 13:09

Track Rating: Soft 7, Weather: Fine, Rail Position: +11m Entire





Report Created: Wed 8 May 2024 13:34 GMT+10

[] Ranking at each section and finish

No data available at this section

NA No data available





Horse/Jockey Name	Miss Miriam
Final Rank	2
Fastest Section Time (Section)	0:11.27 (600m)
Top Speed [km/h] (Section)	65.5 (1000m)
Race State	Finished

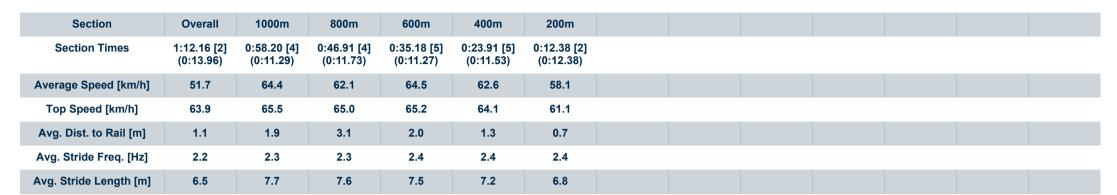


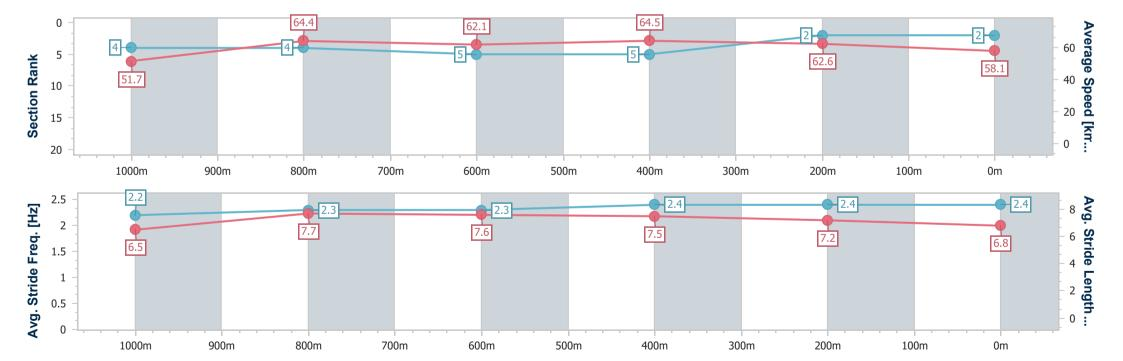
Race 3: BECOME A BRC MEMBER QTIS Three-Year-Old Maiden Plate - 1200m

BRISBANE RACING CLUB

08 May 2024 - 13:09

Track Rating: Soft 7, Weather: Fine, Rail Position: +11m Entire





Report Created: Wed 8 May 2024 13:34 GMT+10

[] Ranking at each section and finish

No data available at this section

NA No data available



Page 4/13



Horse/Jockey Name	Payline
Final Rank	3
Fastest Section Time (Section)	0:11.17 (600m)
Top Speed [km/h] (Section)	67.3 (600m)
Paca Stata	Finished



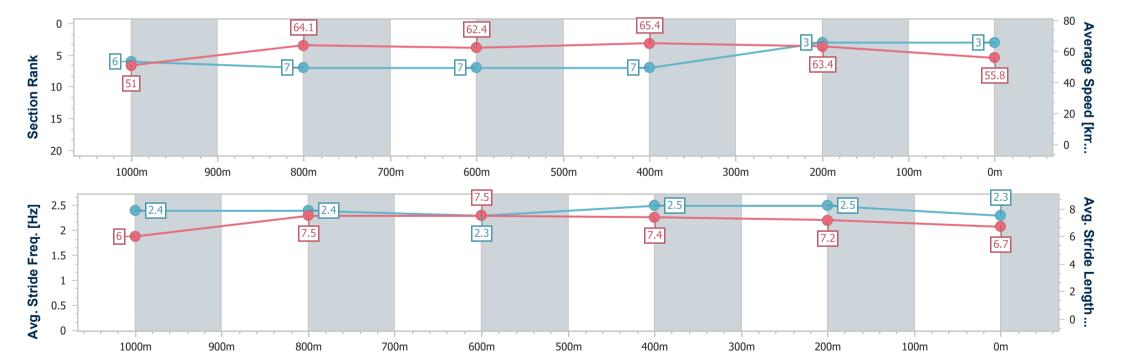
Race 3: BECOME A BRC MEMBER QTIS Three-Year-Old Maiden Plate - 1200m

08 May 2024 - 13:09



Track Rating: Soft 7, Weather: Fine, Rail Position: +11m Entire

Section	Overall	1000m	800m	600m	400m	200m				
Section Times	1:12.72 [3] (0:14.21)	0:58.51 [6] (0:11.35)	0:47.16 [7] (0:11.73)	0:35.43 [7] (0:11.17)	0:24.26 [7] (0:11.38)	0:12.88 [3] (0:12.88)				
Average Speed [km/h]	51.0	64.1	62.4	65.4	63.4	55.8				
Top Speed [km/h]	66.1	66.0	65.1	67.3	65.2	60.1	·			
Avg. Dist. to Rail [m]	2.4	2.8	2.9	3.9	4.8	2.0				
Avg. Stride Freq. [Hz]	2.4	2.4	2.3	2.5	2.5	2.3				
Avg. Stride Length [m]	6.0	7.5	7.5	7.4	7.2	6.7				



Report Created: Wed 8 May 2024 13:34 GMT+10

[] Ranking at each section and finish

-:--- No data available at this section

NA No data available



Page 5/13



Horse/Jockey Name	Moonfleet
Final Rank	4
Fastest Section Time (Section)	0:11.20 (600m)
Top Speed [km/h] (Section)	66.5 (600m)
Race State	Finished



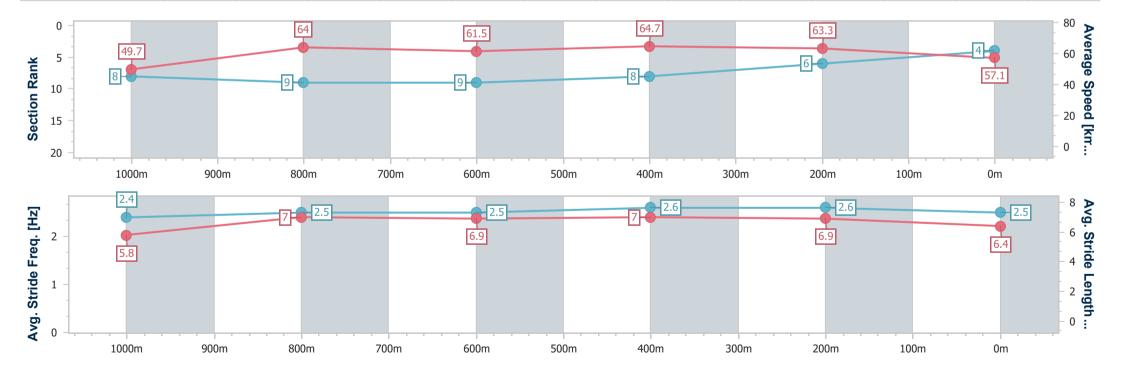
Race 3: BECOME A BRC MEMBER QTIS Three-Year-Old Maiden Plate - 1200m

BRISBANE RACING CLUB

08 May 2024 - 13:09

Track Rating: Soft 7, Weather: Fine, Rail Position: +11m Entire

Section	Overall	1000m	800m	600m	400m	200m
Section Times	1:12.78 [4] (0:14.53)	0:58.25 [8] (0:11.38)	0:46.87 [9] (0:11.71)	0:35.16 [9] (0:11.20)	0:23.96 [8] (0:11.39)	0:12.57 [6] (0:12.57)
Average Speed [km/h]	49.7	64.0	61.5	64.7	63.3	57.1
Top Speed [km/h]	62.9	64.8	64.4	66.5	66.5	60.7
Avg. Dist. to Rail [m]	4.5	1.6	0.8	0.9	6.3	7.2
Avg. Stride Freq. [Hz]	2.4	2.5	2.5	2.6	2.6	2.5
Avg. Stride Length [m]	5.8	7.0	6.9	7.0	6.9	6.4



Report Created: Wed 8 May 2024 13:34 GMT+10

Ranking at each section and finish []

No data available at this section -0----

No data available NA



Page 6/13



Horse/Jockey Name	Winning Edition
Final Rank	5
Fastest Section Time (Section)	0:11.28 (600m)
Top Speed [km/h] (Section)	66.2 (600m)
Race State	Finished



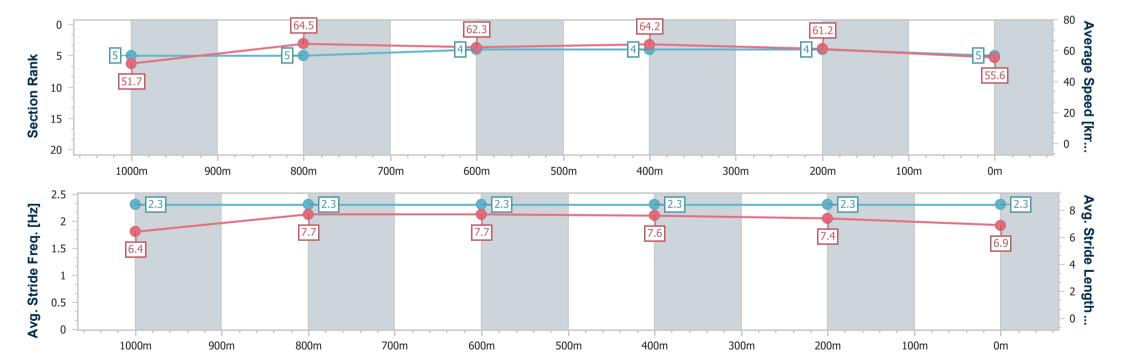
Race 3: BECOME A BRC MEMBER QTIS Three-Year-Old Maiden Plate - 1200m

08 May 2024 - 13:09



Track Rating: Soft 7, Weather: Fine, Rail Position: +11m Entire

Section	Overall	1000m	800m	600m	400m	200m
Section Times	1:12.91 [5] (0:14.00)	0:58.91 [5] (0:11.29)	0:47.62 [5] (0:11.66)	0:35.96 [4] (0:11.28)	0:24.68 [4] (0:11.72)	0:12.96 [4] (0:12.96)
Average Speed [km/h]	51.7	64.5	62.3	64.2	61.2	55.6
Top Speed [km/h]	65.0	65.6	64.8	66.2	63.7	59.2
Avg. Dist. to Rail [m]	3.4	2.8	1.9	1.1	1.6	2.6
Avg. Stride Freq. [Hz]	2.3	2.3	2.3	2.3	2.3	2.3
Avg. Stride Length [m]	6.4	7.7	7.7	7.6	7.4	6.9



Report Created: Wed 8 May 2024 13:34 GMT+10

[] Ranking at each section and finish

-:--- No data available at this section

NA No data available



Page 7/13



Horse/Jockey Name	Itza Motza	
Final Rank	6	
Fastest Section Time (Section)	0:11.24 (1000m)	
Top Speed [km/h] (Section)	65.5 (1000m)	
Paca Stata	Finished	



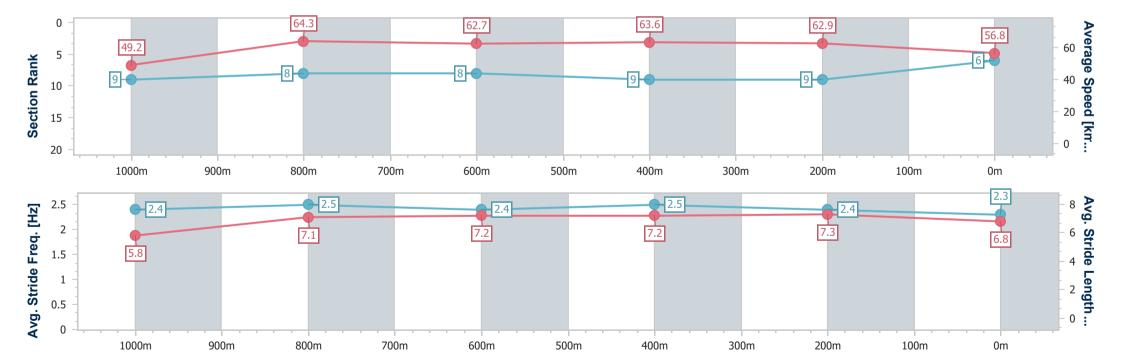
Race 3: BECOME A BRC MEMBER QTIS Three-Year-Old Maiden Plate - 1200m

08 May 2024 - 13:09



Track Rating: Soft 7, Weather: Fine, Rail Position: +11m Entire

Section	Overall	1000m	800m	600m	400m	200m				
Section Times	1:13.06 [6] (0:14.67)	0:58.39 [9] (0:11.24)	0:47.15 [8] (0:11.55)	0:35.60 [8] (0:11.44)	0:24.16 [9] (0:11.44)	0:12.72 [9] (0:12.72)				
Average Speed [km/h]	49.2	64.3	62.7	63.6	62.9	56.8				
Top Speed [km/h]	62.8	65.5	64.9	65.4	65.5	59.0				'
Avg. Dist. to Rail [m]	3.1	1.1	1.1	2.3	0.9	0.7				
Avg. Stride Freq. [Hz]	2.4	2.5	2.4	2.5	2.4	2.3				
Avg. Stride Length [m]	5.8	7.1	7.2	7.2	7.3	6.8				



Report Created: Wed 8 May 2024 13:34 GMT+10

[] Ranking at each section and finish

-:--- No data available at this section

NA No data available



Page 8/13



Horse/Jockey Name	Ser Joh
Final Rank	7
Fastest Section Time (Section)	0:11.33 (1000m)
Top Speed [km/h] (Section)	65.4 (Overall)
Race State	Finished



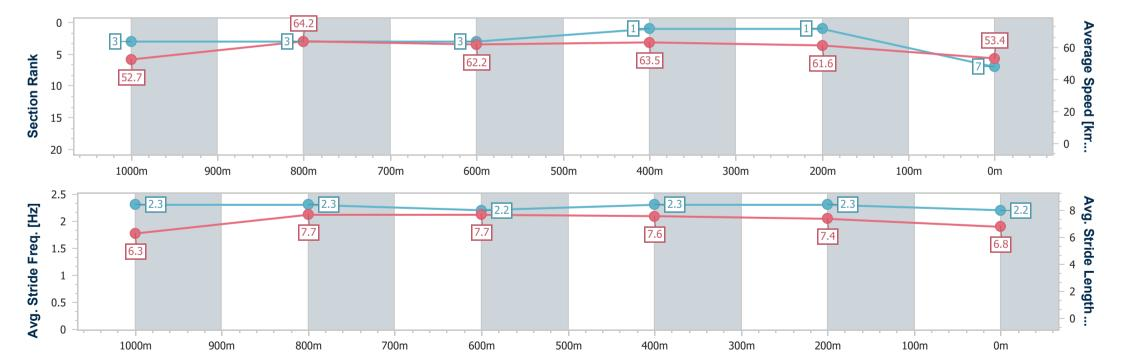
Race 3: BECOME A BRC MEMBER QTIS Three-Year-Old Maiden Plate - 1200m

08 May 2024 - 13:09



Track Rating: Soft 7, Weather: Fine, Rail Position: +11m Entire

Section	Overall	1000m	800m	600m	400m	200m
Section Times	1:13.21 [7] (0:13.69)	0:59.52 [3] (0:11.33)	0:48.19 [3] (0:11.65)	0:36.54 [3] (0:11.33)	0:25.21 [1] (0:11.72)	0:13.49 [1] (0:13.49)
Average Speed [km/h]	52.7	64.2	62.2	63.5	61.6	53.4
Top Speed [km/h]	65.4	64.9	64.8	65.2	63.1	58.2
Avg. Dist. to Rail [m]	3.1	2.0	1.6	0.5	1.1	1.9
Avg. Stride Freq. [Hz]	2.3	2.3	2.2	2.3	2.3	2.2
Avg. Stride Length [m]	6.3	7.7	7.7	7.6	7.4	6.8



Report Created: Wed 8 May 2024 13:34 GMT+10

[] Ranking at each section and finish

-:--- No data available at this section

NA No data available



Page 9/13



Horse/Jockey Name	Duke Of Lancaster
Final Rank	8
Fastest Section Time (Section)	0:11.27 (1000m)
Top Speed [km/h] (Section)	65.7 (600m)
Pace State	Finished



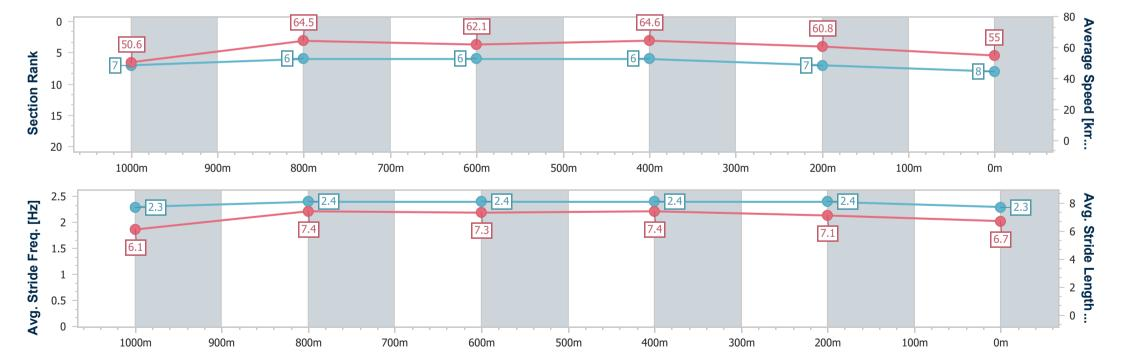
Race 3: BECOME A BRC MEMBER QTIS Three-Year-Old Maiden Plate - 1200m

BRISBANE
RACING CLUB

08 May 2024 - 13:09

Track Rating: Soft 7, Weather: Fine, Rail Position: +11m Entire

Section	Overall	1000m	800m	600m	400m	200m				
Section Times	1:13.34 [8] (0:14.26)	0:59.08 [7] (0:11.27)	0:47.81 [6] (0:11.62)	0:36.19 [6] (0:11.27)	0:24.92 [6] (0:11.79)	0:13.13 [7] (0:13.13)				
Average Speed [km/h]	50.6	64.5	62.1	64.6	60.8	55.0				
Top Speed [km/h]	63.5	64.8	64.2	65.7	64.0	58.5	·			
Avg. Dist. to Rail [m]	0.9	1.5	1.0	1.9	5.3	4.4				
Avg. Stride Freq. [Hz]	2.3	2.4	2.4	2.4	2.4	2.3	·			
Avg. Stride Length [m]	6.1	7.4	7.3	7.4	7.1	6.7				



Report Created: Wed 8 May 2024 13:34 GMT+10

[] Ranking at each section and finish

-:--- No data available at this section

NA No data available



Page 10/13



Horse/Jockey Name	Bit Of Grunt
Final Rank	9
Fastest Section Time (Section)	0:11.31 (1000m)
Top Speed [km/h] (Section)	66.4 (1000m)
Race State	Finished



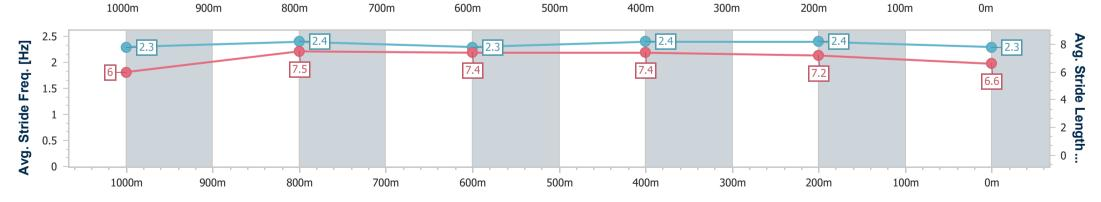
Race 3: BECOME A BRC MEMBER QTIS Three-Year-Old Maiden Plate - 1200m

BRISBANE RACING CLUB

08 May 2024 - 13:09

Track Rating: Soft 7, Weather: Fine, Rail Position: +11m Entire

							Track Rating. Soft 7, Weather. Time, Rail Position. Thin Entire
Section	Overall	1000m	800m	600m	400m	200m	
Section Times	1:13.46 [9] (0:14.69)	0:58.77 [10] (0:11.31)	0:47.46 [10] (0:11.72)	0:35.74 [10] (0:11.47)	0:24.27 [11] (0:11.41)	0:12.86 [11] (0:12.86)	
Average Speed [km/h]	49.3	65.0	62.3	64.0	63.1	56.0	
Top Speed [km/h]	61.3	66.4	65.5	65.4	65.1	59.4	
Avg. Dist. to Rail [m]	5.8	4.3	3.5	3.6	3.9	1.1	
Avg. Stride Freq. [Hz]	2.3	2.4	2.3	2.4	2.4	2.3	
Avg. Stride Length [m]	6.0	7.5	7.4	7.4	7.2	6.6	
0 - 49.3		10			62.3		64 63.1 11 11 9 40 20



Report Created: Wed 8 May 2024 13:34 GMT+10

[] Ranking at each section and finish

-:--- No data available at this section

NA No data available





Horse/Jockey Name	Epic Flash
Final Rank	10
Fastest Section Time (Section)	0:11.06 (1000m)
Top Speed [km/h] (Section)	66.7 (1000m)
Race State	Finished



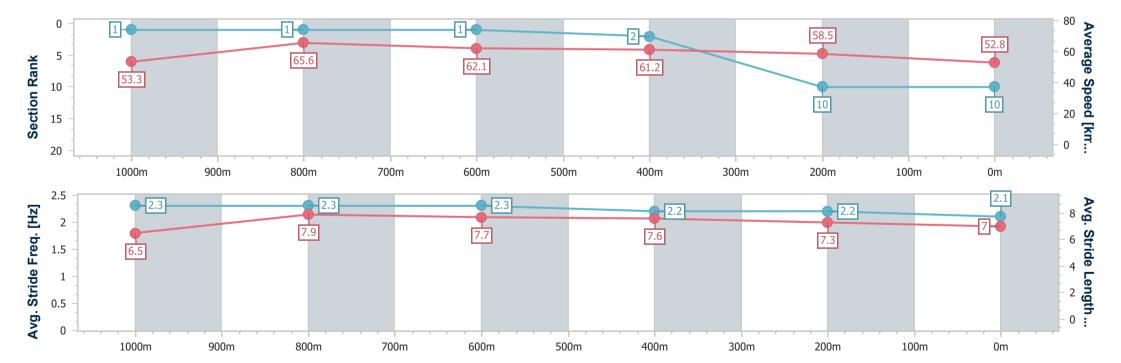
Race 3: BECOME A BRC MEMBER QTIS Three-Year-Old Maiden Plate - 1200m

08 May 2024 - 13:09



Track Rating: Soft 7, Weather: Fine, Rail Position: +11m Entire

Section	Overall	1000m	800m	600m	400m	200m		
Section Times	1:14.06 [10] (0:13.51)	1:00.55 [1] (0:11.06)	0:49.49 [1] (0:11.70)	0:37.79 [1] (0:11.81)	0:25.98 [2] (0:12.31)	0:13.67 [10] (0:13.67)		
Average Speed [km/h]	53.3	65.6	62.1	61.2	58.5	52.8		
Top Speed [km/h]	66.2	66.7	63.6	61.8	60.7	56.5		
Avg. Dist. to Rail [m]	0.6	1.4	2.6	0.8	1.9	2.2		
Avg. Stride Freq. [Hz]	2.3	2.3	2.3	2.2	2.2	2.1		
Avg. Stride Length [m]	6.5	7.9	7.7	7.6	7.3	7.0		



Report Created: Wed 8 May 2024 13:34 GMT+10

[] Ranking at each section and finish

-:--- No data available at this section

NA No data available



Page 12/13



Horse/Jockey Name	Mercian
Final Rank	11
Fastest Section Time (Section)	0:11.30 (1000m)
Top Speed [km/h] (Section)	66.9 (Overall)
Pace State	Finished



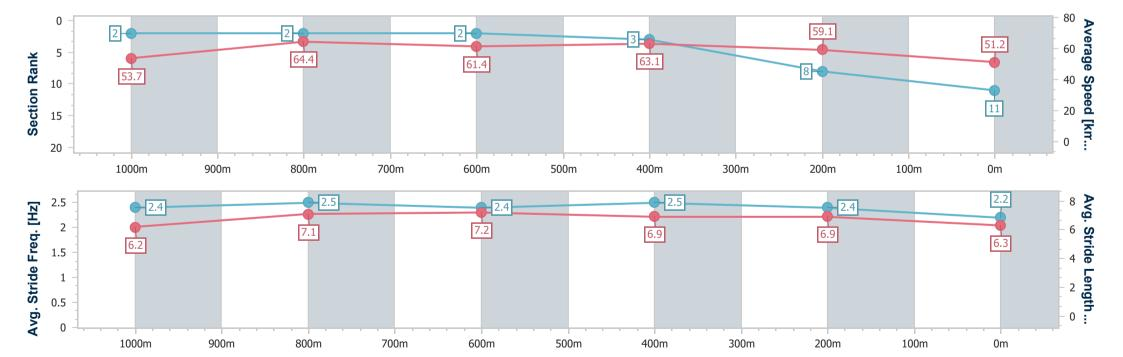
Race 3: BECOME A BRC MEMBER QTIS Three-Year-Old Maiden Plate - 1200m

08 May 2024 - 13:09



Track Rating: Soft 7, Weather: Fine, Rail Position: +11m Entire

Section	Overall	1000m	800m	600m	400m	200m
Section Times	1:14.33 [11] (0:13.52)	1:00.81 [2] (0:11.30)	0:49.51 [2] (0:11.81)	0:37.70 [2] (0:11.46)	0:26.24 [3] (0:12.17)	0:14.07 [8] (0:14.07)
Average Speed [km/h]	53.7	64.4	61.4	63.1	59.1	51.2
Top Speed [km/h]	66.9	65.8	62.4	65.2	61.2	56.3
Avg. Dist. to Rail [m]	5.9	2.1	1.3	1.3	0.5	0.7
Avg. Stride Freq. [Hz]	2.4	2.5	2.4	2.5	2.4	2.2
Avg. Stride Length [m]	6.2	7.1	7.2	6.9	6.9	6.3



Report Created: Wed 8 May 2024 13:34 GMT+10

[] Ranking at each section and finish

-:--- No data available at this section

NA No data available



Page 13/13