

## Mackay QLD Professional Race 1: Ladbrokes Sportsman Luncheon Friday 9th August Maiden Handicap - 1200m 11 May 2024 - 12:00



## Track Rating: Soft 6, Weather: Overcast, Rail Position: +2m Entire

Section Field		s				Overall 1:12.23 (0:13.44)	1000m 0:58.79 (0:11.18)	800m 0:47.61 (0:11.47)	600m 0:36.14 (0:11.98)	400m 0:24.16 (0:12.02)	200m 0:12.14 (0:12.14)		Last 600m 0:36.14	
Rank	TAE	B Horse/Jockey	Barrier	Top Speed [km/h]	Fastest Section							Margin		Distance Travelled [m]
1	6	DIVINE KAMEHALANI	6	66.6	0:11.15	1:12.23 [1]	0:58.44 [5]	0:47.29 [4]	0:35.99 [3]	0:23.96 [4]	0:11.89 [6]	1:12.23	0:35.99	
		Warwick Satherley		1000m	1000m	(0:13.79)	(0:11.15)	(0:11.30)	(0:12.03)	(0:12.07)	(0:11.89)			
2	3	EXCITE CHOO	10	65.0	0:11.30	1:12.29 [2]	0:58.20 [9]	0:46.88 [9]	0:35.58 [9]	0:23.58 [9]	0:12.04 [4]	0.06L	0:35.58	+0
		Chris Whiteley		1000m	800m	(0:14.09)	(0:11.32)	(0:11.30)	(0:12.00)	(0:11.54)	(0:12.04)			
3	9	MY LITTLE VIKING	2	64.7	0:11.29	1:12.50 [3]	0:58.82 [3]	0:47.53 [5]	0:36.05 [5]	0:24.10 [5]	0:12.22 [5]	0.21L	0:36.05	-5
		Jackson Murphy		1000m	1000m	(0:13.68)	(0:11.29)	(0:11.48)	(0:11.95)	(0:11.88)	(0:12.22)			
4	10	TSUNAMI FORCE	5	66.3	0:11.18	1:12.57 [4]	0:58.83 [4]	0:47.65 [3]	0:36.32 [4]	0:24.42 [3]	0:12.41 [2]	0.07L	0:36.32	+1
		Nathan Thomas		1000m	1000m	(0:13.74)	(0:11.18)	(0:11.33)	(0:11.90)	(0:12.01)	(0:12.41)			
5	4	RUMBLING BOY	3	65.6	0:11.18	1:12.71 [5]	0:59.27 [1]	0:48.09 [1]	0:36.62 [1]	0:24.64 [1]	0:12.62 [1]	0.14L	0:36.62	-8
		Justin Stanley		Overall	1000m	(0:13.44)	(0:11.18)	(0:11.47)	(0:11.98)	(0:12.02)	(0:12.62)			
6	5	DIVIDER	7	65.9	0:11.22	1:12.74 [6]	0:58.73 [8]	0:47.51 [8]	0:36.15 [7]	0:24.14 [8]	0:12.23 [8]	0.03L	0:36.15	+0
		Scott Sheargold		800m	1000m	(0:14.01)	(0:11.22)	(0:11.36)	(0:12.01)	(0:11.91)	(0:12.23)			
7	7	FAIRYBOWER FLYER	9	66.3	0:11.18	1:12.90 [7]	0:58.91 [7]	0:47.73 [7]	0:36.44 [6]	0:24.39 [6]	0:12.50 [7]	0.16L	0:36.44	+0
		Zac Sprie		1000m	1000m	(0:13.99)	(0:11.18)	(0:11.29)	(0:12.05)	(0:11.89)	(0:12.50)			
8	8	MISHANI PLATINUM	1	64.8	0:11.27	1:13.11 [8]	0:59.22 [6]	0:47.95 [6]	0:36.50 [8]	0:24.56 [7]	0:12.54 [9]	0.21L	0:36.50	-6
		Chris McIver		800m	1000m	(0:13.89)	(0:11.27)	(0:11.45)	(0:11.94)	(0:12.02)	(0:12.54)			
9	1	MR SQUIGGLE'S MATE	4	65.4	0:11.16	1:13.17 [9]	0:59.66 [2]	0:48.50 [2]	0:37.03 [2]	0:25.05 [2]	0:13.01 [3]	0.06L	0:37.03	+2
		Ashley Butler		Overall	1000m	(0:13.51)	(0:11.16)	(0:11.47)	(0:11.98)	(0:12.04)	(0:13.01)			

Scratched: The Eighth I Am (#2)

Report Created: Sat 11 May 2024 12:18 GMT+10 (Note: Timing is based on position data)

- [] Ranking at each section and finish
- -:--- No data available at this section

NA No data available

SCN Saddle cloth number DNF Did not finish

DNT Did not track



Page 1/10

Horse/Jockey Name	Divine Kamehalani
Final Rank	1
Fastest Section Time (Section)	0:11.15 (1000m)
Top Speed [km/h] (Section)	66.6 (1000m)
Race State	Finished



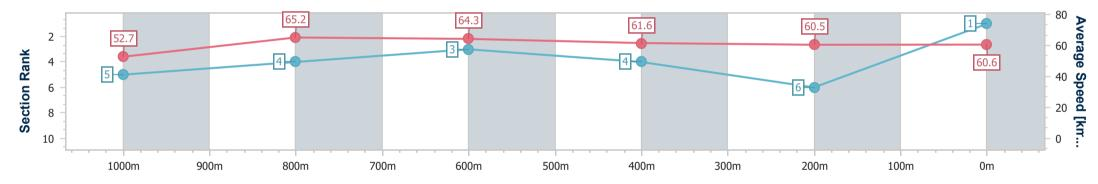
Race 1: Ladbrokes Sportsman Luncheon Friday 9th August Maiden Handicap - 1200m 11 May 2024 - 12:00

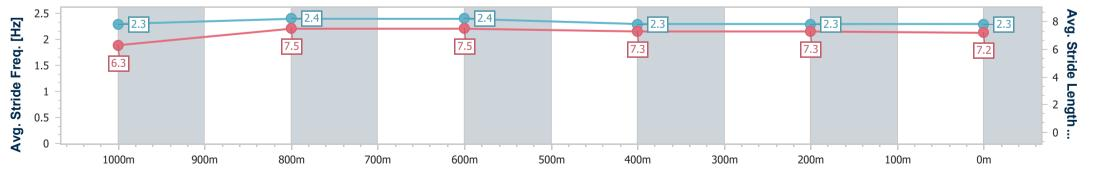


Track Rating: Soft 6, Weather: Overcast, Rail Position: +2m Entire

Section	Overall	1000m	800m	600m	400m	200m				
Section Times	1:12.23 [1] (0:13.79)	0:58.44 [5] (0:11.15)	0:47.29 [4] (0:11.30)	0:35.99 [3] (0:12.03)	0:23.96 [4] (0:12.07)	0:11.89 [6] (0:11.89)				
Average Speed [km/h]	52.7	65.2	64.3	61.6	60.5	60.6				
Top Speed [km/h]	65.5	66.6	66.1	63.2	61.5	62.1				
Avg. Dist. to Rail [m]	6.7	3.2	2.8	4.2	5.3	5.5				
Avg. Stride Freq. [Hz]	2.3	2.4	2.4	2.3	2.3	2.3				
Avg. Stride Length [m]	6.3	7.5	7.5	7.3	7.3	7.2				

RACING





Report Created: Sat 11 May 2024 12:18 GMT+10

[] Ranking at each section and finish

No data available at this section  $\{a_i^*\}_{i=1,\dots,n-1}$ 

NA No data available



Page 2/10

E

Т

Horse/Jockey Name	Excite Choo
Final Rank	2
Fastest Section Time (Section)	0:11.30 (800m)
Fop Speed [km/h] (Section)	65.0 (1000m)
Race State	Finished

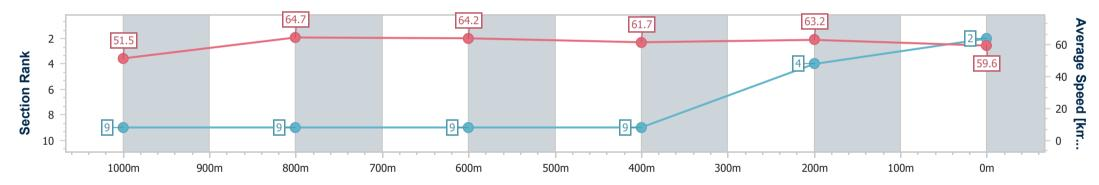


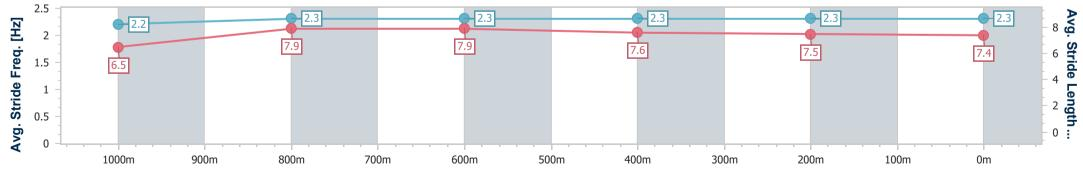
Race 1: Ladbrokes Sportsman Luncheon Friday 9th August Maiden Handicap - 1200m 11 May 2024 - 12:00



Track Rating: Soft 6, Weather: Overcast, Rail Position: +2m Entire

Section	Overall	1000m	800m	600m	400m	200m				
Section Times	1:12.29 [2] (0:14.09)	0:58.20 [9] (0:11.32)	0:46.88 [9] (0:11.30)	0:35.58 [9] (0:12.00)	0:23.58 [9] (0:11.54)	0:12.04 [4] (0:12.04)				
Average Speed [km/h]	51.5	64.7	64.2	61.7	63.2	59.6				
Top Speed [km/h]	63.7	65.0	64.9	62.7	64.5	62.7				
Avg. Dist. to Rail [m]	8.2	3.7	3.3	3.6	7.1	7.4				
Avg. Stride Freq. [Hz]	2.2	2.3	2.3	2.3	2.3	2.3				
Avg. Stride Length [m]	6.5	7.9	7.9	7.6	7.5	7.4				





Report Created: Sat 11 May 2024 12:18 GMT+10

[] Ranking at each section and finish

-:--- No data available at this section

NA No data available



Page 3/10

Horse/Jockey Name	My Little Viking
Final Rank	3
Fastest Section Time (Section)	0:11.29 (1000m)
Top Speed [km/h] (Section)	64.7 (1000m)
Race State	Finished



Race 1: Ladbrokes Sportsman Luncheon Friday 9th August Maiden Handicap - 1200m 11 May 2024 - 12:00



Page 4/10

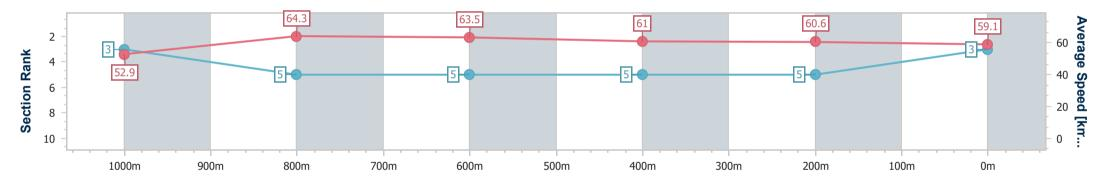
TRIPLESDATA

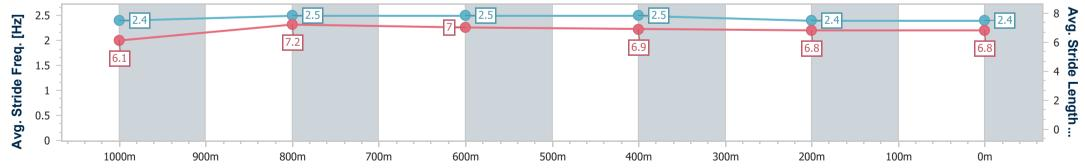
Track Rating: Soft 6, Weather: Overcast, Rail Position: +2m Entire

data processed by

Section	Overall	1000m	800m	600m	400m	200m				
Section Times	1:12.50 [3] (0:13.68)	0:58.82 [3] (0:11.29)	0:47.53 [5] (0:11.48)	0:36.05 [5] (0:11.95)	0:24.10 [5] (0:11.88)	0:12.22 [5] (0:12.22)				
Average Speed [km/h]	52.9	64.3	63.5	61.0	60.6	59.1				
Top Speed [km/h]	64.6	64.7	64.5	61.6	63.8	62.5				
Avg. Dist. to Rail [m]	4.3	3.0	2.6	1.6	2.7	4.1				
Avg. Stride Freq. [Hz]	2.4	2.5	2.5	2.5	2.4	2.4				
Avg. Stride Length [m]	6.1	7.2	7.0	6.9	6.8	6.8				

RACING





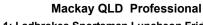
Report Created: Sat 11 May 2024 12:18 GMT+10

[] Ranking at each section and finish

No data available at this section  $\{a_i^*\}_{i=1,\dots,n-1}$ 

No data available NA

Horse/Jockey Name	Tsunami Force
Final Rank	4
Fastest Section Time (Section)	0:11.18 (1000m)
Top Speed [km/h] (Section)	66.3 (1000m)
Race State	Finished



Race 1: Ladbrokes Sportsman Luncheon Friday 9th August Maiden Handicap - 1200m 11 May 2024 - 12:00



Page 5/10

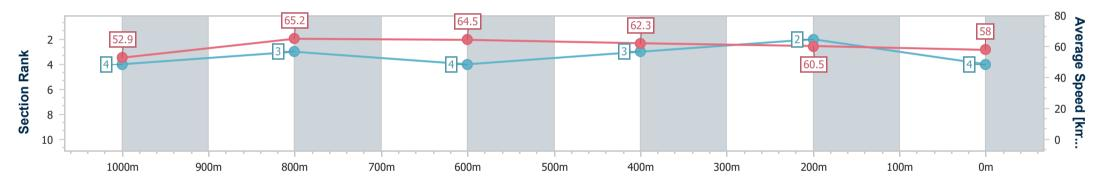
TRIPLESDATA

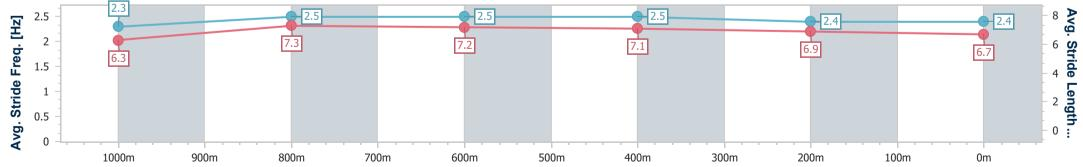
Track Rating: Soft 6, Weather: Overcast, Rail Position: +2m Entire

data processed by

Section	Overall	1000m	800m	600m	400m	200m				
Section Times	1:12.57 [4] (0:13.74)	0:58.83 [4] (0:11.18)	0:47.65 [3] (0:11.33)	0:36.32 [4] (0:11.90)	0:24.42 [3] (0:12.01)	0:12.41 [2] (0:12.41)				
Average Speed [km/h]	52.9	65.2	64.5	62.3	60.5	58.0				
Top Speed [km/h]	65.0	66.3	65.3	64.3	61.8	60.2				
Avg. Dist. to Rail [m]	6.2	3.9	3.9	4.3	4.2	5.2				
Avg. Stride Freq. [Hz]	2.3	2.5	2.5	2.5	2.4	2.4				
Avg. Stride Length [m]	6.3	7.3	7.2	7.1	6.9	6.7				

RACING





Report Created: Sat 11 May 2024 12:18 GMT+10

[] Ranking at each section and finish

-:--- No data available at this section

NA No data available

Horse/Jockey Name	Rumbling Boy
Final Rank	5
Fastest Section Time (Section)	0:11.18 (1000m)
Top Speed [km/h] (Section)	65.6 (Overall)
Race State	Finished



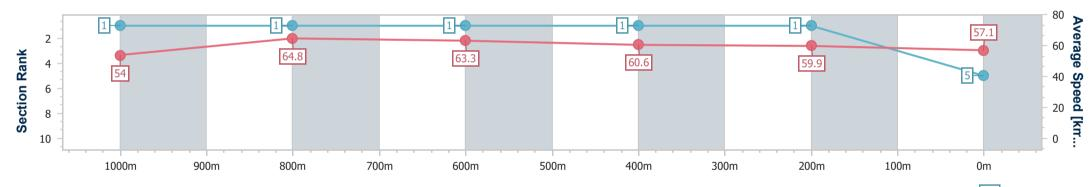
Race 1: Ladbrokes Sportsman Luncheon Friday 9th August Maiden Handicap - 1200m

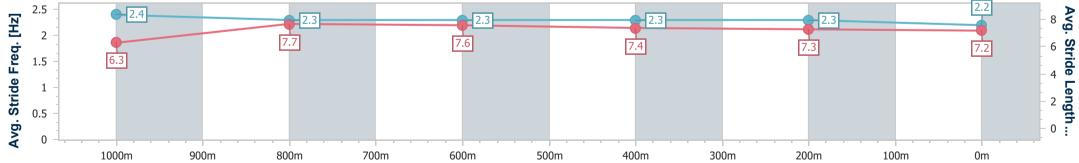


11 May 2024 - 12:00 Track Rating: Soft 6, Weather: Overcast, Rail Position: +2m Entire

Section	Overall	1000m	800m	600m	400m	200m			
Section Times	1:12.71 [5] (0:13.44)	0:59.27 [1] (0:11.18)	0:48.09 [1] (0:11.47)	0:36.62 [1] (0:11.98)	0:24.64 [1] (0:12.02)	0:12.62 [1] (0:12.62)			
Average Speed [km/h]	54.0	64.8	63.3	60.6	59.9	57.1			
Top Speed [km/h]	65.6	65.4	64.4	61.4	60.8	59.8			
Avg. Dist. to Rail [m]	4.5	2.1	2.5	1.3	1.1	2.0			
Avg. Stride Freq. [Hz]	2.4	2.3	2.3	2.3	2.3	2.2			
Avg. Stride Length [m]	6.3	7.7	7.6	7.4	7.3	7.2			

RACING





Report Created: Sat 11 May 2024 12:18 GMT+10

[] Ranking at each section and finish

No data available at this section  $\{a_i^*\}_{i=1,\dots,n-1}$ 

NA No data available



Page 6/10

Horse/Jockey Name	Divider
Final Rank	6
Fastest Section Time (Section)	0:11.22 (1000m)
Top Speed [km/h] (Section)	65.9 (800m)
Race State	Finished



Race 1: Ladbrokes Sportsman Luncheon Friday 9th August Maiden Handicap - 1200m 11 May 2024 - 12:00



Page 7/10

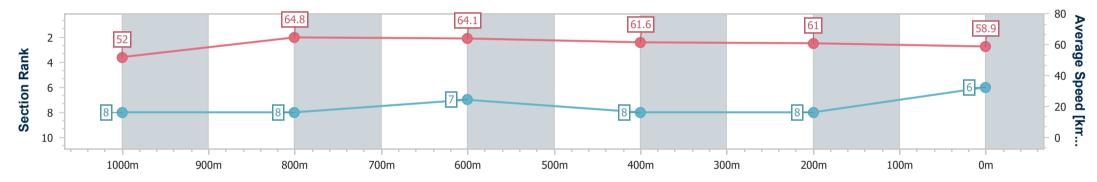
TRIPLESDATA

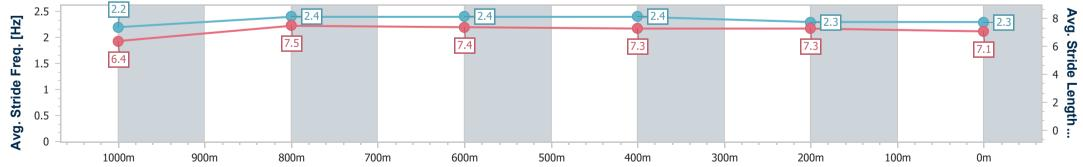
Track Rating: Soft 6, Weather: Overcast, Rail Position: +2m Entire

data processed by

Section	Overall	1000m	800m	600m	400m	200m				
Section Times	1:12.74 [6] (0:14.01)	0:58.73 [8] (0:11.22)	0:47.51 [8] (0:11.36)	0:36.15 [7] (0:12.01)	0:24.14 [8] (0:11.91)	0:12.23 [8] (0:12.23)				
Average Speed [km/h]	52.0	64.8	64.1	61.6	61.0	58.9				
Top Speed [km/h]	65.0	65.8	65.9	62.6	62.2	62.5				
Avg. Dist. to Rail [m]	7.0	3.8	3.5	3.6	4.9	6.4				
Avg. Stride Freq. [Hz]	2.2	2.4	2.4	2.4	2.3	2.3				
Avg. Stride Length [m]	6.4	7.5	7.4	7.3	7.3	7.1				

RACING





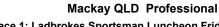
Report Created: Sat 11 May 2024 12:18 GMT+10

[] Ranking at each section and finish

-:--- No data available at this section

NA No data available

Horse/Jockey Name	Fairybower Flyer
Final Rank	7
Fastest Section Time (Section)	0:11.18 (1000m)
Top Speed [km/h] (Section)	66.3 (1000m)
Race State	Finished



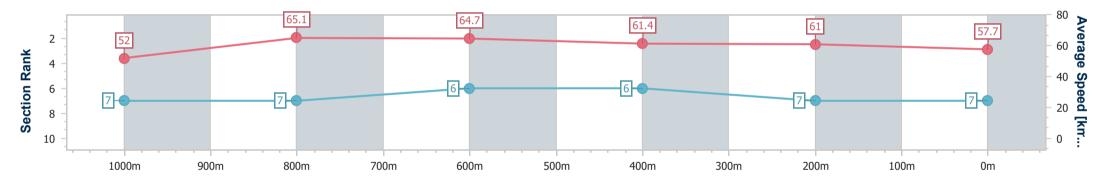
Race 1: Ladbrokes Sportsman Luncheon Friday 9th August Maiden Handicap - 1200m 11 May 2024 - 12:00

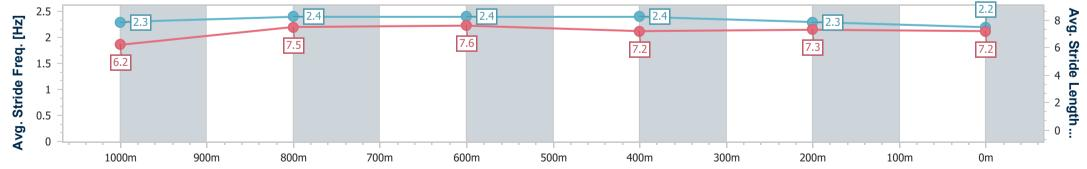


Track Rating: Soft 6, Weather: Overcast, Rail Position: +2m Entire

Section	Overall	1000m	800m	600m	400m	200m				
Section Times	1:12.90 [7] (0:13.99)	0:58.91 [7] (0:11.18)	0:47.73 [7] (0:11.29)	0:36.44 [6] (0:12.05)	0:24.39 [6] (0:11.89)	0:12.50 [7] (0:12.50)				
Average Speed [km/h]	52.0	65.1	64.7	61.4	61.0	57.7				
Top Speed [km/h]	65.9	66.3	65.5	63.1	61.9	60.1				
Avg. Dist. to Rail [m]	7.9	3.4	3.9	3.8	4.9	6.9				
Avg. Stride Freq. [Hz]	2.3	2.4	2.4	2.4	2.3	2.2				
Avg. Stride Length [m]	6.2	7.5	7.6	7.2	7.3	7.2				

RACING





Report Created: Sat 11 May 2024 12:18 GMT+10

[] Ranking at each section and finish

-:--- No data available at this section

NA No data available



Page 8/10

Horse/Jockey Name	Mishani Platinum
Final Rank	8
Fastest Section Time (Section)	0:11.27 (1000m)
Top Speed [km/h] (Section)	64.8 (800m)
Race State	Finished



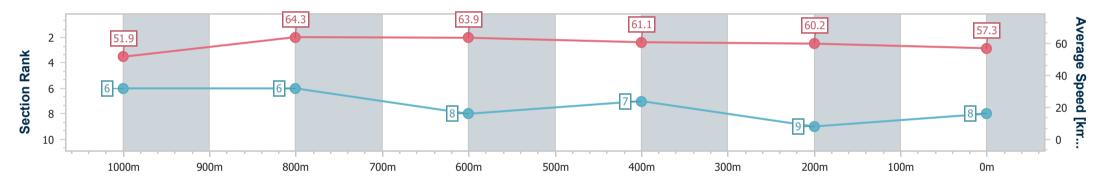
Race 1: Ladbrokes Sportsman Luncheon Friday 9th August Maiden Handicap - 1200m

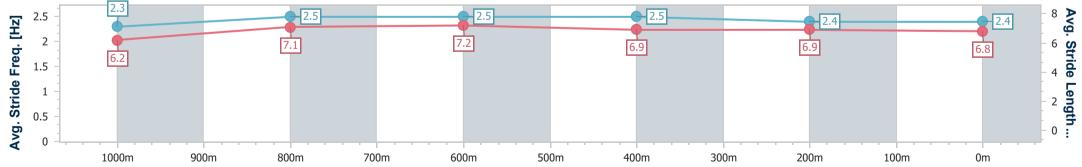


11 May 2024 - 12:00 Track Rating: Soft 6, Weather: Overcast, Rail Position: +2m Entire

Section	Overall	1000m	800m	600m	400m	200m				
Section Times	1:13.11 [8] (0:13.89)	0:59.22 [6] (0:11.27)	0:47.95 [6] (0:11.45)	0:36.50 [8] (0:11.94)	0:24.56 [7] (0:12.02)	0:12.54 [9] (0:12.54)				
Average Speed [km/h]	51.9	64.3	63.9	61.1	60.2	57.3				
Top Speed [km/h]	64.2	64.6	64.8	62.8	61.4	59.9				
Avg. Dist. to Rail [m]	3.1	2.1	4.4	1.9	2.3	4.9				
Avg. Stride Freq. [Hz]	2.3	2.5	2.5	2.5	2.4	2.4				
Avg. Stride Length [m]	6.2	7.1	7.2	6.9	6.9	6.8				

RACING





Report Created: Sat 11 May 2024 12:18 GMT+10

[] Ranking at each section and finish

-:--- No data available at this section

NA No data available



Page 9/10

Horse/Jockey Name	Mr Squiggle's Mate
Final Rank	9
Fastest Section Time (Section)	0:11.16 (1000m)
Top Speed [km/h] (Section)	65.4 (Overall)
Race State	Finished



RACING

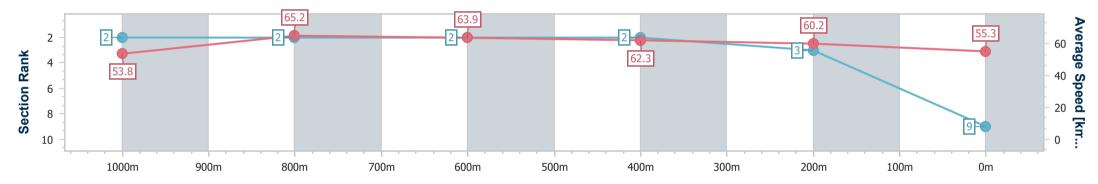
Race 1: Ladbrokes Sportsman Luncheon Friday 9th August Maiden Handicap - 1200m 11 May 2024 - 12:00

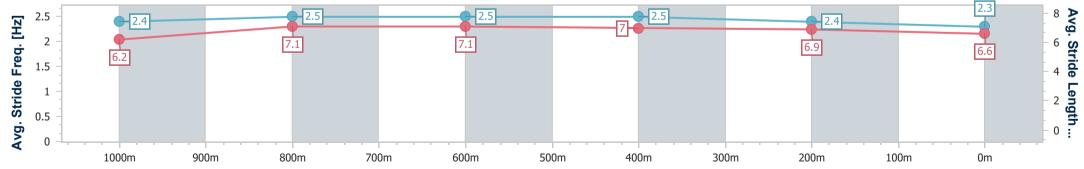


Track Rating: Soft 6, Weather: Overcast, Rail Position: +2m Entire

Mackay QLD Professional

Section	Overall	1000m	800m	600m	400m	200m				
Section Times	1:13.17 [9] (0:13.51)	0:59.66 [2] (0:11.16)	0:48.50 [2] (0:11.47)	0:37.03 [2] (0:11.98)	0:25.05 [2] (0:12.04)	0:13.01 [3] (0:13.01)				
Average Speed [km/h]	53.8	65.2	63.9	62.3	60.2	55.3				
Top Speed [km/h]	65.4	65.2	64.4	63.0	61.5	59.6				
Avg. Dist. to Rail [m]	5.7	3.8	5.7	4.4	2.7	3.7				
Avg. Stride Freq. [Hz]	2.4	2.5	2.5	2.5	2.4	2.3				
Avg. Stride Length [m]	6.2	7.1	7.1	7.0	6.9	6.6				





Report Created: Sat 11 May 2024 12:18 GMT+10

[] Ranking at each section and finish

-:--- No data available at this section

NA No data available



Page 10/10