

Race 1: LADBROKES SAME RACE MULTI QTIS Two-Year-Old Maiden Handicap - 1200m

25 May 2024 - 12:23



Track Rating: Good 4, Weather: Fine, Rail Position: +6.5m 1000m-W/P; +3.0 Rem

TAB Horse/Jockey	Section Field		s				Overall 1:11.19 (0:13.83)	1000m 0:57.36 (0:10.73)	800m 0:46.63 (0:10.88)	600m 0:35.75 (0:11.35)	400m 0:24.40 (0:11.85)	200m 0:12.55 (0:12.55)		Last 600m 0:35.75	
Lacey Morrison 1000m 1000m (0:14.00) (0:10.91) (0:10.91) (0:11.27) (0:11.71) (0:12.39) 2 2 SMART MISSION 3 69.1 0:10.92 1:11.21 [2] 0:57.12 [4] 0:46.18 [5] 0:35.26 [5] 0:24.02 [5] 0:12.26 [4] 0.1L 0:35.26 -3 Graham Kliese 800m 800m (0:14.09) (0:10.94) (0:10.92) (0:11.24) (0:11.76) (0:12.26) 3 6 LOOMING LEGEND 4 68.2 0:10.78 1:11.40 [3] 0:57.49 [2] 0:46.70 [2] 0:35.92 [2] 0:24.61 [1] 0:12.75 [2] 1.22L 0:35.92 -4 Chris Whiteley 800m 800m (0:13.91) (0:10.79) (0:10.79) (0:10.78) (0:11.31) (0:11.86) (0:12.75) 4 8 WEBS 7 67.6 0:10.85 1:11.41 [4] 0:57.06 [7] 0:46.18 [7] 0:35.33 [6] 0:24.07 [6] 0:12.46 [4] 1.31L 0:35.33 -4 Nathan Thomas 800m 800m (0:14.35) (0:10.88) (0:10.85) (0:11.26) (0:11.61) (0:12.46) 5 3 ALLEZ PARIS 2 67.6 0:10.73 1:11.49 [5] 0:57.66 [1] 0:46.93 [1] 0:36.05 [1] 0:24.69 [2] 0:12.85 [1] 1.76L 0:36.05 -7 Jackson Murphy 800m 1000m (0:13.83) (0:10.73) (0:10.88) (0:11.36) (0:11.84) (0:12.85) 6 4 MARCH MADNESS 8 68.0 0:10.77 1:11.52 [6] 0:56.76 [9] 0:45.99 [9] 0:35.20 [9] 0:23.97 [8] 0:12.32 [8] 1.92L 0:35.20 -7 Jason Taylor 800m 1000m (0:14.76) (0:10.77) (0:10.77) (0:10.79) (0:11.20) (0:11.64) (0:12.28) 7 7 SNEAKY FREDDY 6 67.8 0:10.97 1:11.54 [7] 0:57.40 [6] 0:46.35 [6] 0:35.38 [7] 0:24.18 [7] 0:12.54 [6] 2.08L 0:35.38 +0 Isabella Teh 800m 800m (0:14.14) (0:11.05) (0:10.80) (0:11.33) (0:11.33) (0:11.69) (0:12.53) 9 10 RAFFY'S GIRL 1 66.9 0:10.83 1:11.88 [9] 0:57.79 [5] 0:46.96 [4] 0:36.04 [4] 0:24.70 [4] 0:12.72 [7] 4.04L 0:36.04 -6	Rank	TAE	B Horse/Jockey	Barrier									Margin		Distance Travelled [m]
2 SMART MISSION 3 69.1 0:10.92 1:11.21 [2] 0:57.12 [4] 0.46.18 [5] 0:35.26 [5] 0:24.02 [5] 0:12.26 [4] 0.1L 0:35.26 -3 (0:10.94) (0:10.92) (0:10.92) (0:11.24) (0:11.76) (0:12.26) (0:12.26 [4] 0.1L 0:35.26 -3 (0:10.94) (0:10.92) (0:10.92) (0:11.24) (0:11.76) (0:12.26 [4] 0.1L 0:35.26 -3 (0:10.94) (0:10.92) (0:10.92) (0:11.24) (0:11.76) (0:12.26 [4] 0.1L 0:35.26 -3 (0:10.94) (0:10.92) (0:10.92) (0:10.92) (0:11.76) (0:11.76) (0:12.26 [4] 0.1L 0:35.26 -3 (0:10.92) (0:10.92) (0:10.92) (0:11.76) (0:11.76) (0:12.75 [2] 1.22L 0:35.92 -4 (0:10.92) (0:10.92) (0:10.92) (0:10.92) (0:10.92) (0:11.86) (0:12.75 [2] 1.22L 0:35.92 -4 (0:10.92) (0:10.92) (0:10.92) (0:10.92) (0:10.92) (0:11.86) (0:12.75 [2] 1.22L 0:35.92 -4 (0:10.92) (1	5	SOGOYA	9	67.6	0:10.91	1:11.19 [1]	0:57.19 [3]	0:46.28 [3]	0:35.37 [3]	0:24.10 [3]	0:12.39 [3]	1:11.19	0:35.37	
Graham Kliese 800m 800m (0:14.09) (0:10.94) (0:10.92) (0:11.24) (0:11.76) (0:12.26) 3 6 LOOMING LEGEND 4 68.2 0:10.78 1:11.40 [3] 0:57.49 [2] 0:46.70 [2] 0:35.92 [2] 0:24.61 [1] 0:12.75 [2] 1.22L 0:35.92 4 Chris Whiteley 800m 800m (0:13.91) (0:10.79) (0:10.78) (0:11.31) (0:11.86) (0:12.75) 4 8 WEBS 7 67.6 0:10.85 1:11.41 [4] 0:57.06 [7] 0:46.18 [7] 0:35.33 [6] 0:24.07 [6] 0:12.46 [4] 1.31L 0:35.33 4 Nathan Thomas 800m 800m (0:14.35) (0:10.88) (0:10.85) (0:11.26) (0:11.26) (0:11.26) 5 3 ALLEZ PARIS 2 67.6 0:10.73 1:11.49 [5] 0:57.66 [1] 0:46.93 [1] 0:36.05 [1] 0:24.69 [2] 0:12.85 [1] 1.76L 0:36.05 -7 Jackson Murphy 800m 1000m (0:13.83) (0:10.73) (0:10.88) (0:11.36) (0:11.36) (0:11.84) (0:12.85) 6 4 MARCH MADNESS 8 68.0 0:10.77 1:11.52 [6] 0:56.76 [9] 0:45.99 [9] 0:35.20 [9] 0:23.97 [8] 0:12.32 [8] 1.92L 0:35.20 -7 Jason Taylor 800m 1000m (0:14.76) (0:10.77) (0:10.79) (0:11.23) (0:11.26) (0:12.54 [6] 2.08L 0:35.38 +0 Isabella Teh 800m 800m (0:14.14) (0:11.05) (0:10.97) (0:11.20) (0:11.64) (0:12.54) 8 9 BEAUTIFUL LIES 10 68.1 0:10.80 1:11.78 [8] 0:57.40 [8] 0:46.95 [4] 0:36.04 [4] 0:24.70 [4] 0:12.72 [7] 4.04L 0:36.04 -6			Lacey Morrison		1000m	1000m	(0:14.00)	(0:10.91)	(0:10.91)	(0:11.27)	(0:11.71)	(0:12.39)			
3 6 LOOMING LEGEND 4 68.2 0:10.78 1:11.40 [3] 0:57.49 [2] 0:36.70 [2] 0:35.92 [2] 0:24.61 [1] 0:12.75 [2] 1.22L 0:35.92 4 Chris Whiteley 800m 800m (0:13.91) (0:10.79) (0:10.78) (0:11.31) (0:11.86) (0:12.75) 4 8 WEBS 7 67.6 0:10.85 1:11.41 [4] 0:57.06 [7] 0:46.18 [7] 0:35.33 [6] 0:24.07 [6] 0:12.46 [4] 1.31L 0:35.33 4 Nathan Thomas 800m 800m (0:14.35) (0:10.88) (0:10.85) (0:11.26) (0:11.61) (0:12.46) 5 3 ALLEZ PARIS 2 67.6 0:10.73 1:11.49 [5] 0:57.66 [1] 0:46.93 [1] 0:36.05 [1] 0:24.69 [2] 0:12.85 [1] 1.76L 0:36.05 -7 Jackson Murphy 800m 1000m (0:13.83) (0:10.73) (0:10.88) (0:11.36) (0:11.84) (0:12.85) 6 4 MARCH MADNESS 8 68.0 0:10.77 1:11.52 [6] 0:56.76 [9] 0:45.99 [9] 0:35.20 [9] 0:23.97 [8] 0:12.32 [8] 1.92L 0:35.20 -7 Jason Taylor 800m 1000m (0:14.76) (0:10.77) (0:10.79) (0:11.23) (0:11.65) (0:12.32) 7 7 SNEAKY FREDDY 6 67.8 0:10.97 1:11.54 [7] 0:57.40 [6] 0:46.35 [6] 0:35.38 [7] 0:24.18 [7] 0:12.54 [6] 2.08L 0:35.38 +0 Isabella Teh 800m 800m (0:14.14) (0:11.05) (0:10.97) (0:11.20) (0:11.64) (0:12.54) 8 9 BEAUTIFUL LIES 10 68.1 0:10.80 1:11.78 [8] 0:57.40 [8] 0:46.35 [8] 0:35.55 [8] 0:24.22 [9] 0:12.53 [9] 3.44L 0:35.55 -2 Chelsea Jokic 800m 800m (0:14.38) (0:11.05) (0:10.80) (0:11.33) (0:11.69) (0:12.53)	2	2	SMART MISSION	3	69.1	0:10.92	1:11.21 [2]	0:57.12 [4]	0:46.18 [5]	0:35.26 [5]	0:24.02 [5]	0:12.26 [4]	0.1L	0:35.26	-3
Chris Whiteley 800m 800m (0:13.91) (0:10.79) (0:10.78) (0:11.31) (0:11.86) (0:12.75) 4 8 WEBS 7 67.6 0:10.85 1:11.41 [4] 0:57.06 [7] 0:46.18 [7] 0:35.33 [6] 0:24.07 [6] 0:12.46 [4] 1.31L 0:35.33 -4 (0:10.88) (0:10.88) (0:10.85) (0:10.85) (0:11.26) (0:11.26) (0:11.61) (0:12.46 [4] 1.31L 0:35.33 -4 (0:10.88) (0:10.88) (0:10.85) (0:10.88) (0:10.85) (0:11.26) (0:11.61) (0:12.46 [4] 1.31L 0:35.33 -4 (0:10.88) (0:11.86) (0:11.84) (0:12.85) (0:12.85 [1] 1.76L 0:36.05 -7 (0:10.88) (0:10.88) (0:10.73) (0:10.88) (0:11.89) (0:11.89) (0:12.32 [8] 1.92L 0:35.20 -7 (0:10.89) (0:10.89) (0:10.89) (0:10.89) (0:10.89) (0:10.89) (0:11.8			Graham Kliese		800m	800m	(0:14.09)	(0:10.94)	(0:10.92)	(0:11.24)	(0:11.76)	(0:12.26)			
4 8 WEBS 7 67.6 0:10.85 1:11.41 [4] 0:57.06 [7] 0:46.18 [7] 0:35.33 [6] 0:24.07 [6] 0:12.46 [4] 1.31L 0:35.33 -4 Nathan Thomas 800m 800m (0:10.88) (0:10.88) (0:11.26) (0:11.26) (0:12.46) 0:12.46 [4] 1.31L 0:35.33 -4 5 3 ALLEZ PARIS 2 67.6 0:10.73 1:11.49 [5] 0:57.66 [1] 0:46.93 [1] 0:36.05 [1] 0:24.69 [2] 0:12.85 [1] 1.76L 0:36.05 -7 Jackson Murphy 800m 1000m (0:13.83) (0:10.73) (0:10.88) (0:11.36) (0:11.84) (0:12.85) 1.76L 0:36.05 -7 Jackson Murphy 800m 1000m (0:13.83) (0:10.77) (0:10.88) (0:11.36) (0:11.84) (0:12.85) 1.92L 0:35.20 -7 Jackson Murphy 800m 1000m (0:14.76) (0:10.77) (0:10.79) 0:35.20 [9] 0:32.97 [8] 0:12.32 [8] 1.92L 0:35.20 -7 Jackson Murphy 800m 800m 10:000m (0:10.77)	3	6	LOOMING LEGEND	4	68.2	0:10.78	1:11.40 [3]	0:57.49 [2]	0:46.70 [2]	0:35.92 [2]	0:24.61 [1]	0:12.75 [2]	1.22L	0:35.92	-4
Nathan Thomas 800m 800m (0:14.35) (0:10.88) (0:10.85) (0:11.26) (0:11.61) (0:12.46) 5 3 ALLEZ PARIS 2 67.6 0:10.73 1:11.49 [5] 0:57.66 [1] 0:46.93 [1] 0:36.05 [1] 0:24.69 [2] 0:12.85 [1] 1.76L 0:36.05 -7 Jackson Murphy 800m 1000m (0:13.83) (0:10.73) (0:10.88) (0:11.36) (0:11.84) (0:12.85) 6 4 MARCH MADNESS 8 68.0 0:10.77 1:11.52 [6] 0:56.76 [9] 0:45.99 [9] 0:35.20 [9] 0:23.97 [8] 0:12.32 [8] 1.92L 0:35.20 -7 Jason Taylor 800m 1000m (0:14.76) (0:10.77) (0:10.79) (0:11.23) (0:11.65) (0:12.32) 7 7 SNEAKY FREDDY 6 67.8 0:10.97 1:11.54 [7] 0:57.40 [6] 0:46.35 [6] 0:35.38 [7] 0:24.18 [7] 0:12.54 [6] 2.08L 0:35.38 +0 Isabella Teh 800m 800m (0:14.14) (0:11.05) (0:10.97) (0:11.20) (0:11.64) (0:12.54) 8 9 BEAUTIFUL LIES 10 68.1 0:10.80 1:11.78 [8] 0:57.40 [8] 0:46.35 [8] 0:35.55 [8] 0:24.22 [9] 0:12.53 [9] 3.44L 0:35.55 -2 Chelsea Jokic 800m 800m (0:14.38) (0:11.05) (0:10.80) (0:11.33) (0:11.69) (0:12.53) 9 10 RAFFY'S GIRL 1 66.9 0:10.83 1:11.88 [9] 0:57.79 [5] 0:46.96 [4] 0:36.04 [4] 0:24.70 [4] 0:12.72 [7] 4.04L 0:36.04 -6			Chris Whiteley		800m	800m	(0:13.91)	(0:10.79)	(0:10.78)	(0:11.31)	(0:11.86)	(0:12.75)			
5 3 ALLEZ PARIS 2 67.6 0:10.73 1:11.49 [5] 0:57.66 [1] 0:46.93 [1] 0:24.69 [2] 0:12.85 [1] 1.76L 0:36.05 -7 Jackson Murphy 800m 1000m (0:13.83) (0:10.73) (0:10.88) (0:11.36) (0:11.84) (0:12.85) 6 4 MARCH MADNESS 8 68.0 0:10.77 1:11.52 [6] 0:56.76 [9] 0:45.99 [9] 0:35.20 [9] 0:23.97 [8] 0:12.32 [8] 1.92L 0:35.20 -7 Jason Taylor 800m 1000m (0:14.76) (0:10.77) (0:10.79) (0:11.23) (0:11.65) (0:12.32) 7 7 SNEAKY FREDDY 6 67.8 0:10.97 1:11.54 [7] 0:57.40 [6] 0:46.35 [6] 0:35.38 [7] 0:24.18 [7] 0:12.54 [6] 2.08L 0:35.38 +0 Isabella Teh 800m 800m (0:14.14) (0:11.05) (0:10.97) (0:11.20) (0:11.64) (0:12.54) 8 9 BEAUTIFUL LIES 10 68.1 0:10.80 1:11.78 [8] 0:57.40 [8] 0:46.35 [8] 0:35.55 [8] 0:24.22 [9] 0:12.53 [9] 3.44L 0:35.55 -2 Chelsea Jokic 800m 800m (0:14.38) (0:11.05) (0:10.80) (0:11.33) (0:11.69) (0:12.54) 9 10 RAFFY'S GIRL 1 66.9 0:10.83 1:11.88 [9] 0:57.79 [5] 0:46.96 [4] 0:36.04 [4] 0:24.70 [4] 0:12.72 [7] 4.04L 0:36.04 -6	4	8	WEBS	7	67.6	0:10.85	1:11.41 [4]	0:57.06 [7]	0:46.18 [7]	0:35.33 [6]	0:24.07 [6]	0:12.46 [4]	1.31L	0:35.33	-4
Jackson Murphy 800m 1000m (0:13.83) (0:10.73) (0:10.88) (0:11.36) (0:11.84) (0:12.85)			Nathan Thomas		800m	800m	(0:14.35)	(0:10.88)	(0:10.85)	(0:11.26)	(0:11.61)	(0:12.46)			
6 4 MARCH MADNESS 8 68.0 0:10.77 1:11.52 [6] 0:56.76 [9] 0:45.99 [9] 0:35.20 [9] 0:23.97 [8] 0:12.32 [8] 1.92L 0:35.20 -7 Jason Taylor 800m 1000m (0:14.76) (0:10.77) (0:10.79) (0:11.23) (0:11.65) (0:12.32) 7 7 SNEAKY FREDDY 6 67.8 0:10.97 1:11.54 [7] 0:57.40 [6] 0:46.35 [6] 0:35.38 [7] 0:24.18 [7] 0:12.54 [6] 2.08L 0:35.38 +0 Isabella Teh 800m 800m (0:14.14) (0:11.05) (0:10.97) (0:11.20) (0:11.64) (0:12.54) 8 9 BEAUTIFUL LIES 10 68.1 0:10.80 1:11.78 [8] 0:57.40 [8] 0:46.35 [8] 0:35.55 [8] 0:24.22 [9] 0:12.53 [9] 3.44L 0:35.55 -2 Chelsea Jokic 800m 800m (0:14.38) (0:11.05) (0:10.80) (0:11.33) (0:11.69) (0:12.53) 9 10 RAFFY'S GIRL 1 66.9 0:10.83 1:11.88 [9] 0:57.79 [5] 0:46.96 [4] 0:36.04 [4] 0:24.70 [4] 0:12.72 [7] 4.04L 0:36.04 -6	5	3	ALLEZ PARIS	2	67.6	0:10.73	1:11.49 [5]	0:57.66 [1]	0:46.93 [1]	0:36.05 [1]	0:24.69 [2]	0:12.85 [1]	1.76L	0:36.05	-7
Jason Taylor 800m 1000m (0:14.76) (0:10.77) (0:10.79) (0:11.23) (0:11.65) (0:12.32) 7 7 SNEAKY FREDDY 6 67.8 0:10.97 1:11.54 [7] 0:57.40 [6] 0:46.35 [6] 0:35.38 [7] 0:24.18 [7] 0:12.54 [6] 2.08L 0:35.38 +0 Isabella Teh 800m 800m (0:14.14) (0:11.05) (0:10.97) (0:11.20) (0:11.64) (0:12.54) 8 9 BEAUTIFUL LIES 10 68.1 0:10.80 1:11.78 [8] 0:57.40 [8] 0:35.55 [8] 0:24.22 [9] 0:12.53 [9] 3.44L 0:35.55 -2 Chelsea Jokic 800m 800m (0:11.05) (0:10.80) (0:11.33) (0:11.69) (0:12.53) 9 10 RAFFY'S GIRL 1 66.9 0:10.83 1:11.88 [9] 0:57.79 [5] 0:46.96 [4] 0:36.04 [4] 0:12.72 [7] 4.04L 0:36.04 -6			Jackson Murphy		800m	1000m	(0:13.83)	(0:10.73)	(0:10.88)	(0:11.36)	(0:11.84)	(0:12.85)			
7 7 SNEAKY FREDDY 6 67.8 0:10.97 1:11.54 [7] 0:57.40 [6] 0:46.35 [6] 0:35.38 [7] 0:24.18 [7] 0:12.54 [6] 2.08L 0:35.38 +0 Isabella Teh 800m 800m (0:14.14) (0:11.05) (0:10.97) (0:11.20) (0:11.64) (0:12.54) 8 9 BEAUTIFUL LIES 10 68.1 0:10.80 1:11.78 [8] 0:57.40 [8] 0:46.35 [8] 0:35.55 [8] 0:24.22 [9] 0:12.53 [9] 3.44L 0:35.55 -2 Chelsea Jokic 800m 800m (0:14.38) (0:11.05) (0:10.80) (0:11.33) (0:11.69) (0:12.53) 9 10 RAFFY'S GIRL 1 66.9 0:10.83 1:11.88 [9] 0:57.79 [5] 0:46.96 [4] 0:36.04 [4] 0:24.70 [4] 0:12.72 [7] 4.04L 0:36.04 -6	6	4	MARCH MADNESS	8	68.0	0:10.77	1:11.52 [6]	0:56.76 [9]	0:45.99 [9]	0:35.20 [9]	0:23.97 [8]	0:12.32 [8]	1.92L	0:35.20	-7
Isabella Teh 800m 800m (0:14.14) (0:11.05) (0:10.97) (0:11.20) (0:11.64) (0:12.54) 8 9 BEAUTIFUL LIES 10 68.1 0:10.80 1:11.78 [8] 0:57.40 [8] 0:46.35 [8] 0:35.55 [8] 0:24.22 [9] 0:12.53 [9] 3.44L 0:35.55 -2 Chelsea Jokic 800m 800m (0:14.38) (0:11.05) (0:10.80) (0:11.33) (0:11.69) (0:12.53) 9 10 RAFFY'S GIRL 1 66.9 0:10.83 1:11.88 [9] 0:57.79 [5] 0:46.96 [4] 0:36.04 [4] 0:24.70 [4] 0:12.72 [7] 4.04L 0:36.04 -6 (0:12.54) (0:11.64) (0:12.54) (0:11.64) (0:12.54) (0:12.53) (0:11.69) (0:12.53) (0:11.69) (0:12.53) (0:11.69) (0:12.53) (0:11.69) (0:12.53) (0:11.69) (0:12.53) (0:11.69) (0:12.53) (0:11.69) (0:12.53) (0:11.69) (0:12.53) (0:11.69) (0:12.53) (0:11.69) (0:12.53) (0:11.69) (0:12.53) (0:11.69) (0:12.53) (0:11.69) (0:12.53) (0:11.69) (0:12.53) (0:11.69) (0:12.53) (0:11.69) (0:12.53) (0:11.69) (0:12.53) (0:11.69) (0:12.53) (0:11.69) (0:12.53) (0:11.69) (0:12.53) (0:11.69) (0:12.53) (0:11.69) (0:12.53) (0:11.69) (0:12.53) (0:11.69) (0:12.53) (0:11.69) (0:12.53) (0:11.69) (0:12.53) (0:11.69) (0:12.53) (0:11.69) (0:12.53) (0:11.69) (0:12.53) (0:11.69) (0:12.53) (0:11.69) (0:11.69) (0:11.69) (0:11.69) (0:11.69) (0:11.69) (0:11.69) (0:11.69) (0:11.69) (0:11.69) (0:11.69) (0:11.69) (0:11			Jason Taylor		800m	1000m	(0:14.76)	(0:10.77)	(0:10.79)	(0:11.23)	(0:11.65)	(0:12.32)			
8 9 BEAUTIFUL LIES 10 68.1 0:10.80 1:11.78 [8] 0:57.40 [8] 0:46.35 [8] 0:35.55 [8] 0:24.22 [9] 0:12.53 [9] 3.44L 0:35.55 -2 Chelsea Jokic 800m 800m (0:14.38) (0:11.05) (0:10.80) (0:11.33) (0:11.69) (0:12.53) 9 10 RAFFY'S GIRL 1 66.9 0:10.83 1:11.88 [9] 0:57.79 [5] 0:46.96 [4] 0:36.04 [4] 0:24.70 [4] 0:12.72 [7] 4.04L 0:36.04 -6	7	7	SNEAKY FREDDY	6	67.8	0:10.97	1:11.54 [7]	0:57.40 [6]	0:46.35 [6]	0:35.38 [7]	0:24.18 [7]	0:12.54 [6]	2.08L	0:35.38	+0
Chelsea Jokic 800m 800m (0:14.38) (0:11.05) (0:10.80) (0:11.33) (0:11.69) (0:12.53) 9 10 RAFFY'S GIRL 1 66.9 0:10.83 1:11.88 [9] 0:57.79 [5] 0:46.96 [4] 0:36.04 [4] 0:24.70 [4] 0:12.72 [7] 4.04L 0:36.04 -6			Isabella Teh		800m	800m	(0:14.14)	(0:11.05)	(0:10.97)	(0:11.20)	(0:11.64)	(0:12.54)			
9 10 RAFFY'S GIRL 1 66.9 0:10.83 1:11.88 [9] 0:57.79 [5] 0:46.96 [4] 0:36.04 [4] 0:24.70 [4] 0:12.72 [7] 4.04L 0:36.04 -6	8	9	BEAUTIFUL LIES	10	68.1	0:10.80	1:11.78 [8]	0:57.40 [8]	0:46.35 [8]	0:35.55 [8]	0:24.22 [9]	0:12.53 [9]	3.44L	0:35.55	-2
			Chelsea Jokic		800m	800m	(0:14.38)	(0:11.05)	(0:10.80)	(0:11.33)	(0:11.69)	(0:12.53)			
Wanderson D'Avila 800m 1000m (0:14.09) (0:10.83) (0:10.92) (0:11.34) (0:11.98) (0:12.72)	9	10	RAFFY'S GIRL	1	66.9	0:10.83	1:11.88 [9]	0:57.79 [5]	0:46.96 [4]	0:36.04 [4]	0:24.70 [4]	0:12.72 [7]	4.04L	0:36.04	-6
			Wanderson D'Avila		800m	1000m	(0:14.09)	(0:10.83)	(0:10.92)	(0:11.34)	(0:11.98)	(0:12.72)			

Scratched: Care Taker (#1)

NA

Report Created: Sat 25 May 2024 15:15 GMT+10 (Note: Timing is based on position data)

[] Ranking at each section and finish No data available at this section

No data available

DNF Did not finish DNT Did not track

Saddle cloth number

SCN



Page 1/10



Horse/Jockey Name Final Rank Fastest Section Time (Section) Top Speed [km/h] (Section) Race State Sogoya 1 0:10.91 (1000m) Finished



Townsville QLD Professional

Race 1: LADBROKES SAME RACE MULTI QTIS Two-Year-Old Maiden Handicap - 1200m



25 May 2024 - 12:23

Track Rating: Good 4, Weather: Fine, Rail Position: +6.5m 1000m-W/P; +3.0 Rem

Section	Overall	1000m	800m	600m	400m	200m						
Section Times	1:11.19 [1] (0:14.00)	0:57.19 [3] (0:10.91)	0:46.28 [3] (0:10.91)	0:35.37 [3] (0:11.27)	0:24.10 [3] (0:11.71)	0:12.39 [3] (0:12.39)						
Average Speed [km/h]	51.4	66.0	67.0	65.3	62.1	58.1						
Top Speed [km/h]	66.4	67.6	67.4	67.0	63.6	60.6						
Avg. Dist. to Rail [m]	4.8	0.9	3.4	4.5	5.7	7.4						
Avg. Stride Freq. [Hz]	2.5	2.5	2.5	2.5	2.4	2.4						
Avg. Stride Length [m]	6.7	7.4	7.4	7.3	7.1	6.8						
Section Rank 4 51.4 51.4		3			3		3		62.1		58.1	- 40 Open
1000m	900m	800)m	700m	600m	500m	400m	300m	200m	100m	0m	
2.5 2.5 2.5 4 2.5		7	2.5		7.4		7.3		7.1		6.8	8 6 6 4 2 2 0

500m

400m

300m

200m

Report Created: Sat 25 May 2024 15:15 GMT+10

900m

800m

700m

600m

1000m

[] Ranking at each section and finish

-:--- No data available at this section

NA No data available



0m

100m



Horse/Jockey Name	Smart Mission
Final Rank	2
Fastest Section Time (Section)	0:10.92 (800m)
Top Speed [km/h] (Section)	69.1 (800m)
Race State	Finished



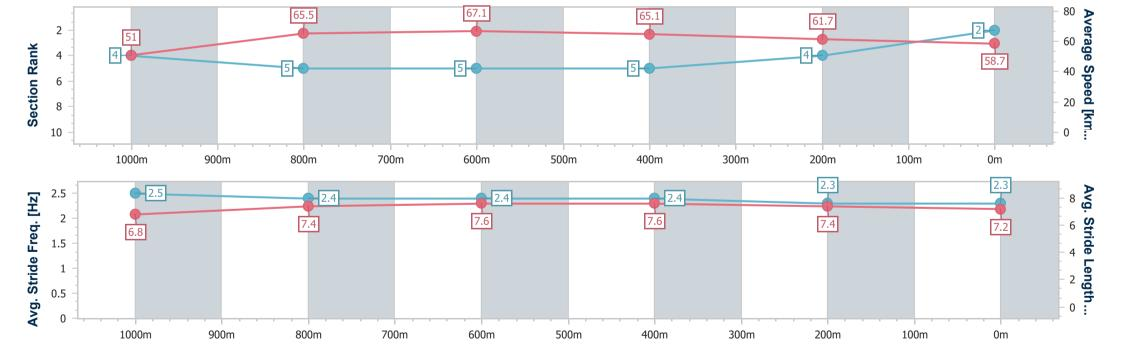
Race 1: LADBROKES SAME RACE MULTI QTIS Two-Year-Old Maiden Handicap - 1200m



25 May 2024 - 12:23

Track Rating: Good 4, Weather: Fine, Rail Position: +6.5m 1000m-W/P; +3.0 Rem

Section	Overall	1000m	800m	600m	400m	200m
Section Times	1:11.21 [2] (0:14.09)	0:57.12 [4] (0:10.94)	0:46.18 [5] (0:10.92)	0:35.26 [5] (0:11.24)	0:24.02 [5] (0:11.76)	0:12.26 [4] (0:12.26)
Average Speed [km/h]	51.0	65.5	67.1	65.1	61.7	58.7
Top Speed [km/h]	65.6	67.0	69.1	66.6	64.3	60.8
Avg. Dist. to Rail [m]	3.0	1.7	3.6	3.7	3.4	3.7
Avg. Stride Freq. [Hz]	2.5	2.4	2.4	2.4	2.3	2.3
Avg. Stride Length [m]	6.8	7.4	7.6	7.6	7.4	7.2



Report Created: Sat 25 May 2024 15:15 GMT+10

[] Ranking at each section and finish

-:--- No data available at this section

NA No data available



Page 3/10



Horse/Jockey Name	Looming Legend
Final Rank	3
Fastest Section Time (Section)	0:10.78 (800m)
Top Speed [km/h] (Section)	68.2 (800m)
Race State	Finished



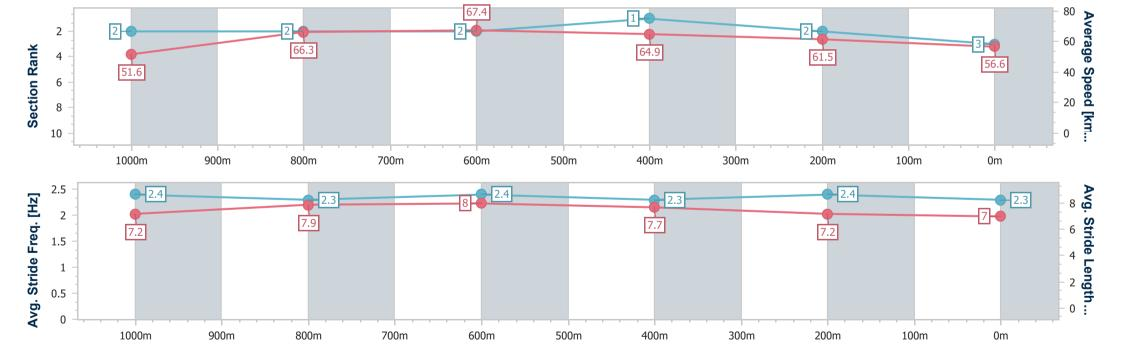
Race 1: LADBROKES SAME RACE MULTI QTIS Two-Year-Old Maiden Handicap - 1200m



25 May 2024 - 12:23

Track Rating: Good 4, Weather: Fine, Rail Position: +6.5m 1000m-W/P; +3.0 Rem

Section	Overall	1000m	800m	600m	400m	200m			
Section Times	1:11.40 [3] (0:13.91)	0:57.49 [2] (0:10.79)	0:46.70 [2] (0:10.78)	0:35.92 [2] (0:11.31)	0:24.61 [1] (0:11.86)	0:12.75 [2] (0:12.75)			
Average Speed [km/h]	51.6	66.3	67.4	64.9	61.5	56.6			
Top Speed [km/h]	66.8	67.3	68.2	66.8	63.9	59.6			
Avg. Dist. to Rail [m]	3.2	1.9	2.1	4.1	6.5	6.1			
Avg. Stride Freq. [Hz]	2.4	2.3	2.4	2.3	2.4	2.3			
Avg. Stride Length [m]	7.2	7.9	8.0	7.7	7.2	7.0			



Report Created: Sat 25 May 2024 15:15 GMT+10

[] Ranking at each section and finish

-:--- No data available at this section

NA No data available



Page 4/10



Horse/Jockey Name Webs Final Rank 4 Fastest Section Time (Section) 0:10.85 (800m) Top Speed [km/h] (Section) 67.6 (800m) Race State Finished



Townsville QLD Professional

Race 1: LADBROKES SAME RACE MULTI QTIS Two-Year-Old Maiden Handicap - 1200m



25 May 2024 - 12:23

Track Rating: Good 4, Weather: Fine, Rail Position: +6.5m 1000m-W/P; +3.0 Rem

									₩/F, +3.0 Keili			
Section	Overall	1000m	800m	600m	400m	200m						
Section Times	1:11.41 [4] (0:14.35)	0:57.06 [7] (0:10.88)	0:46.18 [7] (0:10.85)	0:35.33 [6] (0:11.26)	0:24.07 [6] (0:11.61)	0:12.46 [4] (0:12.46)		<u>'</u>				
verage Speed [km/h]	50.1	65.9	67.0	65.1	62.6	57.8						
Top Speed [km/h]	66.5	66.6	67.6	66.3	63.3	61.5						
vg. Dist. to Rail [m]	4.5	1.3	1.9	3.9	5.6	7.9						
vg. Stride Freq. [Hz]	2.5	2.5	2.6	2.5	2.5	2.4						
vg. Stride Length [m]	6.6	7.2	7.3	7.2	7.0	6.7						
2 50.1 4 6 7 8 10 1000m	900m	7		700m	600m	500m	6 400m	300m	200m	100m	4 Om	- 80 - 60 - 40 - 20 - 0
1000111	900111	000	7111	700111	000111	500111	400111	300111	200111	100111		
2 - 2.5		7.2	2.5		7.3		7.2		7 2.5		2.4	- 8 - 6 - 4 - 2 - 0

500m

400m

300m

200m

Report Created: Sat 25 May 2024 15:15 GMT+10

900m

800m

700m

600m

[] Ranking at each section and finish

-:--- No data available at this section

1000m

NA No data available



0m

100m



Horse/Jockey Name Allez Paris Final Rank 5 Fastest Section Time (Section) Top Speed [km/h] (Section) Race State Allez Paris 67.6 (800m) Finished



Townsville QLD Professional

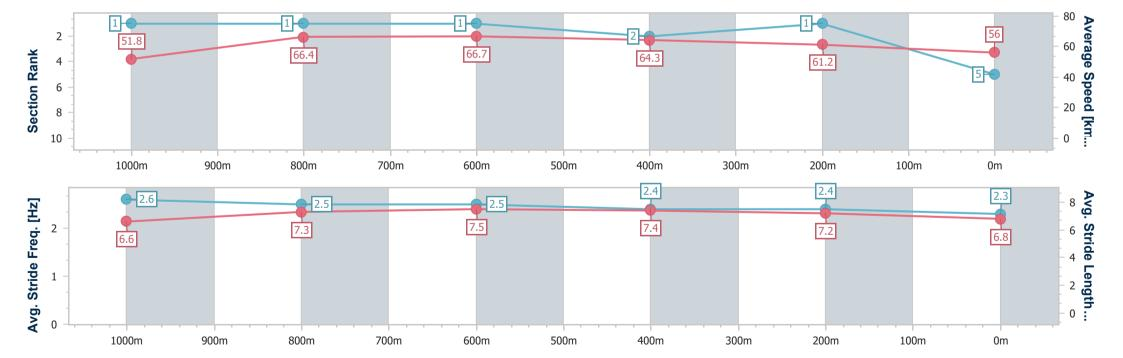
Race 1: LADBROKES SAME RACE MULTI QTIS Two-Year-Old Maiden Handicap - 1200m



25 May 2024 - 12:23

Track Rating: Good 4, Weather: Fine, Rail Position: +6.5m 1000m-W/P; +3.0 Rem

Section	Overall	1000m	800m	600m	400m	200m
Section Times	1:11.49 [5] (0:13.83)	0:57.66 [1] (0:10.73)	0:46.93 [1] (0:10.88)	0:36.05 [1] (0:11.36)	0:24.69 [2] (0:11.84)	0:12.85 [1] (0:12.85)
Average Speed [km/h]	51.8	66.4	66.7	64.3	61.2	56.0
Top Speed [km/h]	66.3	66.8	67.6	66.4	62.8	59.5
Avg. Dist. to Rail [m]	2.9	2.3	1.5	3.0	3.8	4.0
Avg. Stride Freq. [Hz]	2.6	2.5	2.5	2.4	2.4	2.3
Avg. Stride Length [m]	6.6	7.3	7.5	7.4	7.2	6.8



Report Created: Sat 25 May 2024 15:15 GMT+10

[] Ranking at each section and finish

-:--- No data available at this section

NA No data available



Page 6/10



Horse/Jockey Name	March Madness
Final Rank	6
Fastest Section Time (Section)	0:10.77 (1000m)
Top Speed [km/h] (Section)	68.0 (800m)
Race State	Finished



Race 1: LADBROKES SAME RACE MULTI QTIS Two-Year-Old Maiden Handicap - 1200m



25 May 2024 - 12:23

Track Rating: Good 4, Weather: Fine, Rail Position: +6.5m 1000m-W/P; +3.0 Rem

Sec	ection	Overall	1000m	800m	600m	400m	200m						
Sectio	on Times	1:11.52 [6] (0:14.76)	0:56.76 [9] (0:10.77)	0:45.99 [9] (0:10.79)	0:35.20 [9] (0:11.23)	0:23.97 [8] (0:11.65)	0:12.32 [8] (0:12.32)						
Average S	Speed [km/h]	48.8	66.0	67.0	65.2	62.3	58.5						
Top Spe	eed [km/h]	65.8	67.1	68.0	66.6	63.6	62.1						
Avg. Dist	t. to Rail [m]	4.3	2.7	8.0	3.1	5.4	6.9						
Avg. Strid	de Freq. [Hz]	2.4	2.4	2.4	2.4	2.3	2.3						
Avg. Stride	e Length [m]	6.7	7.6	7.7	7.6	7.4	7.1						
Section Rank 8 - 6 - 8 - 9 - 9 - 9 - 9 - 9 - 9 - 9 - 9 - 9	48.8		9			9		65.2	8	52.3		58.5	80 Average Speed [km
-	1000m	900m	800)m	700m	600m	500m	400m	300m 2	00m	100m	0m	_
2.5 - 1.5 - 1.5 - 0.5 -	6.7		7	2.4		7.7		7.6		7.4		7.1	8 6 4 2 0

500m

400m

300m

200m

Report Created: Sat 25 May 2024 15:15 GMT+10

900m

800m

700m

600m

1000m

[] Ranking at each section and finish

-:--- No data available at this section

NA No data available



0m

100m

Page 7/10



Horse/Jockey Name	Sneaky Freddy
Final Rank	7
Fastest Section Time (Section)	0:10.97 (800m)
Top Speed [km/h] (Section)	67.8 (800m)
Race State	Finished



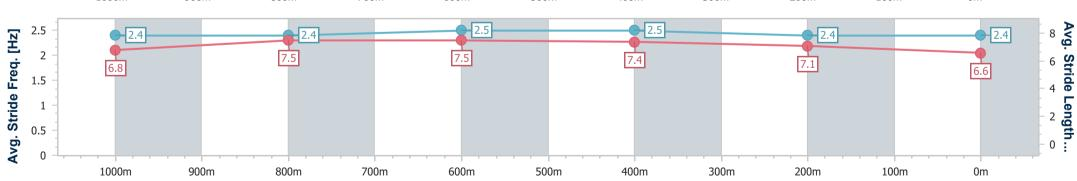
Race 1: LADBROKES SAME RACE MULTI QTIS Two-Year-Old Maiden Handicap - 1200m



25 May 2024 - 12:23

Track Rating: Good 4, Weather: Fine, Rail Position: +6.5m 1000m-W/P: +3 0 Rem

								,	W/P; +3.0 Rem			
Section	Overall	1000m	800m	600m	400m	200m						
Section Times	1:11.54 [7] (0:14.14)	0:57.40 [6] (0:11.05)	0:46.35 [6] (0:10.97)	0:35.38 [7] (0:11.20)	0:24.18 [7] (0:11.64)	0:12.54 [6] (0:12.54)						
Average Speed [km/h]	50.9	65.3	66.7	65.7	62.5	57.4						
Top Speed [km/h]	66.4	66.7	67.8	66.6	63.7	61.2	'					
Avg. Dist. to Rail [m]	3.1	1.1	3.3	4.4	6.5	8.7						
Avg. Stride Freq. [Hz]	2.4	2.4	2.5	2.5	2.4	2.4	'					
Avg. Stride Length [m]	6.8	7.5	7.5	7.4	7.1	6.6						
8 - 6 - 6 - 6 - 6 - 6 - 6 - 6 - 6 - 6 -		65.	3		7		7	б	62.5		57.4	Average Speed [km
1000m	900m	800	m :	700m	600m	500m	400m	300m	200m	100m	0m	



Report Created: Sat 25 May 2024 15:15 GMT+10

[] Ranking at each section and finish

-:--- No data available at this section

NA No data available



Page 8/10



Horse/Jockey Name Final Rank Fastest Section Time (Section) Top Speed [km/h] (Section) Race State Beautiful Lies 8 68.1 (800m) Finished



Townsville QLD Professional

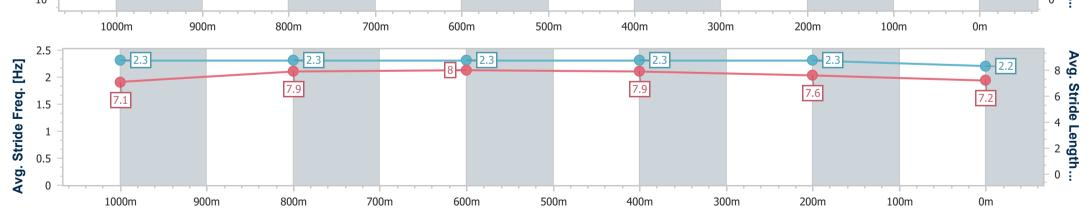
Race 1: LADBROKES SAME RACE MULTI QTIS Two-Year-Old Maiden Handicap - 1200m



25 May 2024 - 12:23

Track Rating: Good 4, Weather: Fine, Rail Position: +6.5m 1000m-W/P: +3.0 Rem

								'	V/P; +3.0 Rem		
Section	Overall	1000m	800m	600m	400m	200m					
Section Times	1:11.78 [8] (0:14.38)	0:57.40 [8] (0:11.05)	0:46.35 [8] (0:10.80)	0:35.55 [8] (0:11.33)	0:24.22 [9] (0:11.69)	0:12.53 [9] (0:12.53)					
Average Speed [km/h]	50.3	65.1	67.2	64.6	62.3	57.5					
Top Speed [km/h]	63.1	67.2	68.1	67.0	63.1	61.2					
Avg. Dist. to Rail [m]	7.4	1.0	1.8	3.6	6.2	9.7					
Avg. Stride Freq. [Hz]	2.3	2.3	2.3	2.3	2.3	2.2					
Avg. Stride Length [m]	7.1	7.9	8.0	7.9	7.6	7.2					
2 - 50.3 4 - 6 - 6 - 6 - 6 - 6 - 6 - 6 - 6 - 6 -		65.	1		67.2		64.6		62.3	57.5	- 80 - 60 - 40 - 20
8 - 8 - 8 - 8 - 8 - 8 - 8 - 8 - 8 - 8 -		8			8		9	9		8	- 20 - 0



Report Created: Sat 25 May 2024 15:15 GMT+10

[] Ranking at each section and finish

-:--- No data available at this section

NA No data available



Page 9/10



Horse/Jockey Name Raffy's Girl Final Rank 9 Fastest Section Time (Section) 0:10.83 (1000m) Top Speed [km/h] (Section) 66.9 (800m) Race State Finished



Townsville QLD Professional

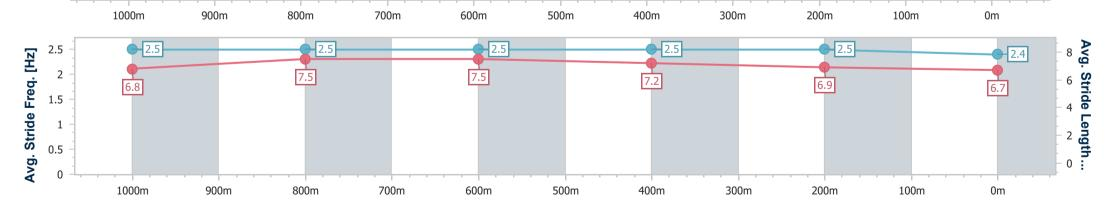
Race 1: LADBROKES SAME RACE MULTI QTIS Two-Year-Old Maiden Handicap - 1200m



25 May 2024 - 12:23

Track Rating: Good 4, Weather: Fine, Rail Position: +6.5m 1000m-W/P: +3.0 Rem

								,	W/P; +3.0 Rem		
Section	Overall	1000m	800m	600m	400m	200m					
Section Times	1:11.88 [9] (0:14.09)	0:57.79 [5] (0:10.83)	0:46.96 [4] (0:10.92)	0:36.04 [4] (0:11.34)	0:24.70 [4] (0:11.98)	0:12.72 [7] (0:12.72)					
Average Speed [km/h]	50.9	66.1	66.5	64.5	60.5	56.7					
Top Speed [km/h]	65.8	66.9	66.9	65.7	61.9	59.4					
Avg. Dist. to Rail [m]	2.7	1.6	1.5	3.2	4.0	5.6					
Avg. Stride Freq. [Hz]	2.5	2.5	2.5	2.5	2.5	2.4					·
vg. Stride Length [m]	6.8	7.5	7.5	7.2	6.9	6.7					
2 - 50.9 4 - 5 - 6 - 8 - 10 - 10 - 10 - 10 - 10 - 10 - 10		4	1		66.5		4	7	60.5	9	56.7



Report Created: Sat 25 May 2024 15:15 GMT+10

[] Ranking at each section and finish

-:--- No data available at this section

NA No data available



Page 10/10