Redcliffe Race 1 Distance 1780m

Wednesday, 28 March 2018

Gross Time: 2:11.90	MileR	ate: 1:59	0.30	LeadTin	ne:	11.30s	First Qtr: 3	80.00s	Second Qtr: 31.	.40s	Third Qtr: 30.10s	Fourth Qtr: 29.10s
No Horse	Plc	Margin	Time	800Time	(W)	400 Time	(W)		Fi	inish Pc	osition and metres	gained from 800m
8 SAMS A CHAMP	1	0.0m	2:11.90	58.80s	(1)	28.65s	(1)					+5.4
5 BAZZAS ART	2	0.5m	2:11.94	58.90s	(0)	28.80s	(0)					+4.1
6 STIRLING WILLIAM	3	1.1m	2:11.98	58.19s	(1)	28.37s	(0)					+1
1 CHATTANOOGACHOOC	2 4	3.8m	2:12.18	59.48s	(0)	29.38s	(0)				-3.8	et 1
4 ZARAS DELIGHT	5	5.7m	2:12.31	58.13s	(1)	28.35s	(1)				ST.	+14.5
2 RARING TO GO	6	7.7m	2:12.46	59.71s	(1)	29.56s	(1)			-6.9		ŗ
3 RED LUCK	7	52.7m	2:15.73	62.36s	(1)	30.39s	(0)	-		-42.	7	
7 JACCKA LONNY	8	96.7m	2:18.93	65.65s	(0)	34.75s	(0)			-87.	1	





Trots Sectionals Powered by www.pjdata.com.au Home of PJ Trots Analyser

Redcliffe Race 2 Distance 1780m

Wednesday, 28 March 2018



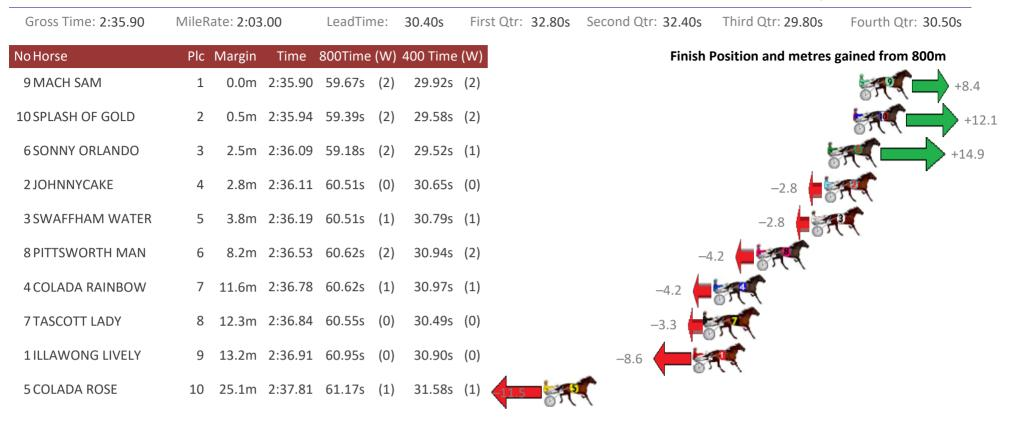




Trots Sectionals Powered by www.pjdata.com.au Home of PJ Trots Analyser

Redcliffe Race 3 Distance 2040m

Wednesday, 28 March 2018







Trots Sectionals Powered by www.pjdata.com.au Home of PJ Trots Analyser

Redcliffe Race 4 Distance 2040m

Wednesday, 28 March 2018

Gross Time: 2:35.40	MileP	ate: 2:02	2 60	LeadTir	no.	32.60s	First Ot	r: 31.70s	Second Qtr: 30.70s	Third Qtr: 30.70s	Fourth Qtr: 29.70s
Gross fille: 2.33.40	which	ate. 2.02		LeauTII	ne.	52.003		. 31./05	50000 Qui 30.705	5 mila Qui 30.70 5	1 JULII QUI. 23.705
No Horse	Plc	Margin	Time	800Time	(W)	400 Time	e (W)		Finis	h Position and metres	gained from 800m
8 NICKY MATTGREGOR	1	0.0m	2:35.40	59.65s	(0)	28.97s	(0)				+10.0
6 BIG BEAT	2	0.2m	2:35.41	58.97s	(2)	29.57s	(2)				+19.0
2 ROCKNROLL PROMISE	3	0.4m	2:35.43	60.40s	(0)	29.73s	(0)				0.0
1 ALWAYS A JEWEL	4	0.8m	2:35.46	60.08s	(0)	29.40s	(0)				+4.2
9 TORQUE FEELS GOOD	5	3.0m	2:35.62	59.86s	(1)	28.94s	(1)				+7.2
10 COAST WARNING	6	16.0m	2:36.59	60.48s	(1)	29.77s	(2)		-1.0	C	·
5 IPANEMA BEACH	7	16.8m	2:36.65	61.67s	(1)	30.65s	(1)	-16.8			
4 PRIVATE JUJON	8	17.5m	2:36.70	59.91s	(2)	30.23s	(2)		ં જિલ્લ	+6.5	
3 MY SECRET TORQUE	9	17.8m	2:36.72	61.37s	(1)	30.38s	(1)	-12.8		1	
7 LIZ AU BETTY	10	44.3m	2:38.69	62.55s	(0)	31.80s	(0)	R	-2	28.5	





Trots Sectionals Powered by www.pjdata.com.au Home of PJ Trots Analyser

Redcliffe Race 5 Distance 1780m

Wednesday, 28 March 2018

						, ,	
Gross Time: 2:15.20	MileRate: 2:02.20	LeadTime:	11.80s Firs	t Qtr: 31.00s	Second Qtr: 31.80s	Third Qtr: 30.20s	Fourth Qtr: 30.40s
NoHorse	Plc Margin Tim	e 800Time (W) 400 Time (W)		Finish	Position and metres	gained from 800m
5 ARCHIECANO	1 0.0m 2:15.	20 59.93s (1)	30.13s (2)				+8
6 ARMBROS LAD	2 8.3m 2:15.	83 60.21s (1)	30.30s (1)			57 C	+5.1
7 BUDDY BABCOCK	3 10.3m 2:15.	98 60.27s (0)	30.19s (0)			+4.3	
3 JUST CALL ME GOOSE	4 12.2m 2:16.	13 60.15s (1)	30.23s (1)		Į.	+6.0	
9 LIGHTHORSE	5 15.1m 2:16.	35 61.44s (1)	31.44s (1)		-11.1	C	
1 LOCKTON ART	6 15.9m 2:16.	41 61.11s (0)	30.95s (0)		-6.7	•	
2 PURE MADNESS	7 30.0m 2:17.	48 62.52s (0)	32.36s (0)	100 - 100 -	-25.4		
4 OUR BODACIOUS	8 43.0m 2:18.	47 63.86s (0)	33.67s (0)	ST.	-4	3.0	
10 CAUSE A BIG SCENE	9 54.0m 2:19.	30 61.66s (0)	32.41s (0)	57 C	-14.0		





Trots Sectionals Powered by www.pjdata.com.au Home of PJ Trots Analyser

Redcliffe Race 6 Distance 1780m





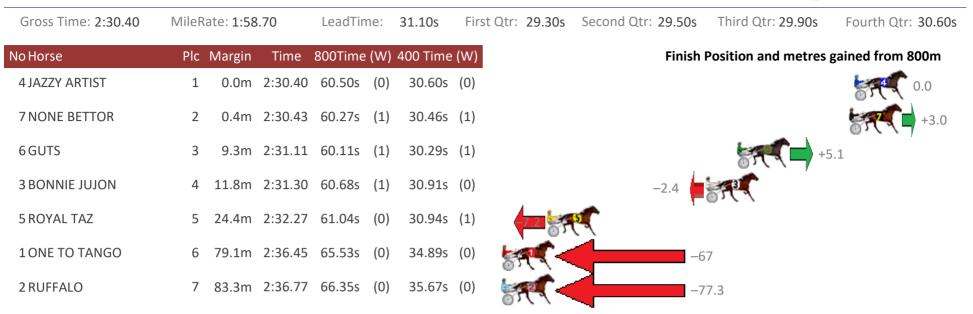


Trots Sectionals Powered by www.pjdata.com.au Home of PJ Trots Analyser



Redcliffe Race 7 Distance 2040m

Wednesday, 28 March 2018





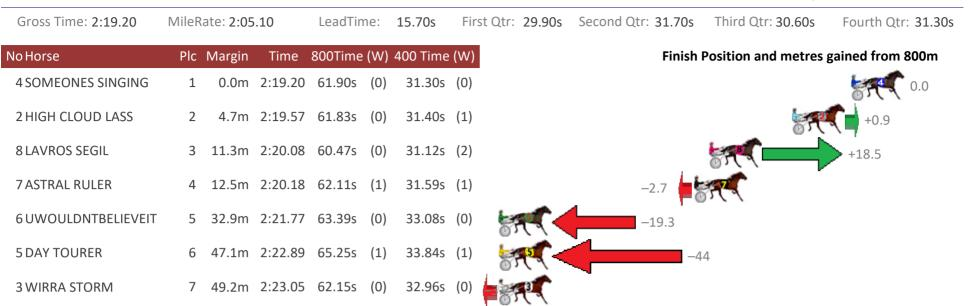


Trots Sectionals Powered by www.pjdata.com.au Home of PJ Trots Analyser



Redcliffe Race 8 Distance 1780m

Wednesday, 28 March 2018







Trots Sectionals Powered by www.pjdata.com.au Home of PJ Trots Analyser

