Albion Park Race 1 Distance 2138m

Albion Pa	rk Race	I Distance	2138	n				Saturday	, 13 April 2019
Gross Time: 2:35.70	MileRate: 1:5	7.20 Lead	Time: 3	5.90s First	t Qtr: 30.70s	Second Qtr:	29.80s Th	nird Qtr: 29.20 s	Fourth Qtr: 30.10s
No Horse	Plc Margin	i Time 800Tir	ne (W) 40	00 Time (W)			Finish Posi	tion and metres g	gained from 800m
10 MISS MONEYBAGS	1 0.0m	2:35.70 58.83	s (1)	29.77s (0)					+6.4
12 FEEL LIKE DANCIN	2 0.4m	2:35.73 59.20	s (1)	30.13s (0)					+1.4
13 BETTOR BECAUSE	3 19.5m	2:37.17 59.34	s (0)	29.66s (2)	-0	.5	•		
5 MALIBU DREAM	4 23.9m	2:37.50 59.25	s (1)	30.68s (3)	5	+0.7			
7 MISS MIA	5 27.5m	2:37.77 59.19	s (1)	30.62s (2)	ST.	+1.5			
1 ARK ME	6 28.1m	2:37.81 61.03	s (0)	31.42s (1)	100 M		-23.3		
9 TORQUE IS MY GIRL	7 30.2m	2:37.97 60.44	s (0)	30.85s (0)	ST.	-15.4	ļ		
8 TIMELESS APPEAL	8 30.3m	2:37.98 61.55	s (0)	31.75s (0)	ST.		-30.3		
2 TACTFILLY MAGIC	9 32.4m	2:38.14 60.95	s (0)	31.36s (0)			-22.2		
11 MOLLY MONTANA	10 41.2m	2:38.80 60.90	s (1)	31.65s (1)	ST.		-21.6		
4 CANDYFLOSS	11 41.4m	2:38.82 61.24	s (1)	32.04s (2)	57.		-26.2		
3 OUR DELIGHT	12 46.1m	2:39.17 61.92	s (1)	32.35s (1)	F.		-35.3		



PI HARNESS ANALYSER Master harness racing with the power of sectionals Owners, Trainers and Punters - Check out what's new at www.pjdata.com.au

The Racing Queensland Board (trading as Racing Queensland) and provider are not responsible for the completeness or accuracy of any of the information contained herein, and makes no representations about its suitability for any purpose.

Sectionals

Albion Park Race 2 Distance 2138m

Saturday, 13 April 2019

Gross Time: 2:36.70	MileR	ate: 1:57	7.90	LeadTir	ne:	38.30s	Firs	st Qtr: 31.00s	Second Qtr: 31.30s	Third Qtr: 28.00s	Fourth Qtr: 28.10s
No Horse	Plc	Margin	Time	800Time	(W)	400 Time	e (W)		Finish	Position and metres	gained from 800m
2 ALI DOWNUNDER	1	0.0m	2:36.70	56.10s	(0)	28.10s	(0)				0.0
9 COMMODORE JUJON	2	1.4m	2:36.80	55.76s	(1)	27.83s	(1)				+4.8
11 ROCKNROLL CLASSIC	3	3.6m	2:36.95	56.27s	(1)	28.34s	(1)			-2.4	
1 GIVE ME A GO	4	22.1m	2:38.25	57.34s	(0)	29.26s	(0)	-17.7	100 m	1 -	
6 RANCHO MAN	5	30.0m	2:38.81	57.40s	(1)	29.41s	(1)	Sec.	-18.6		
12 LETS DIG IT	6	32.2m	2:38.96	57.12s	(0)	28.82s	(0)	ST.	-14.6		
8 VIC HUNTER	7	33.6m	2:39.06	57.84s	(0)	29.74s	(0)		-24.8		
5 POINT OH FIVE	8	34.5m	2:39.12	56.95s	(1)	28.70s	(3)	ST.	-12.1		
13 VALIANT GEM	9	35.1m	2:39.17	57.61s	(0)	29.34s	(0)	SA C	-21.5		
7 SCHEU CREEK	10	44.2m	2:39.81	57.77s	(2)	29.67s	(3)	57	-23.8		
4 MISTER FAHRENHEIT	11	44.7m	2:39.84	58.11s	(1)	29.88s	(1)	57	-28	3.7	
10 BEEF CITY STARZZZ	12	62.5m	2:41.09	59.37s	(2)	31.07s	(2)	SAL -	-4	6.7	



PJ HARNESS ANALYSER Master harness racing with the power of sectionals Owners, Trainers and Punters - Check out what's new at www.pjdata.com.au

The Racing Queensland Board (trading as Racing Queensland) and provider are not responsible for the completeness or accuracy of any of the information contained herein, and makes no representations about its suitability for any purpose.

Sectionals

Albion Park Race 3 Distance 1660m

Saturday, 13 April 2019

Gross Time: 2:01.30	MileR	ate: 1:57	7.50	LeadTir	ne:	3.50s	First Qtr: 28.60	s Second Qtr: 32.40s	Third Qtr: 27.90s	Fourth Qtr: 28.90s
No Horse	Plc	Margin	Time	800Time	(W)	400 Time	(W)	Finisł	Position and metres	gained from 800m
8 WILL THE WIZARD	1	0.0m	2:01.30	55.64s	(0)	27.73s	(0)			+16.4
9 XAVIERS HURRIKANE	2	1.9m	2:01.44	56.15s	(1)	28.94s	(1)			+9.1
10 ROCKS OR DIAMONDS	3	5.5m	2:01.70	56.07s	(1)	28.83s	(1)		5. AL	+10.3
5 KYRONTA	4	8.6m	2:01.92	55.95s	(1)	28.00s	(0)		57. C	+12.0
1 SIR JUJON	5	9.1m	2:01.96	56.65s	(0)	28.73s	(0)		+2.	1
6 ALBION ARK	6	11.5m	2:02.13	57.62s	(0)	29.73s	(0)	-11.5	-	
4 ROLLONX	7	12.9m	2:02.23	57.39s	(0)	29.47s	(0)	-8.3	THE C	
2 BROKEN ARK	8	72.6m	2:06.55	61.50s	(1)	32.87s	(1)		66.2	
7 BLACKSADANCE	9	97.2m	2:08.32	62.27s	(2)	34.22s	(2)		77.0	



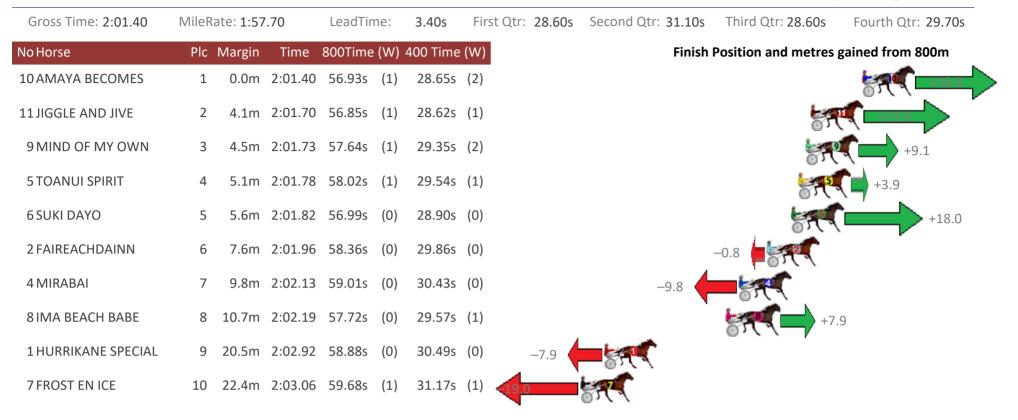




The Racing Queensland Board (trading as Racing Queensland) and provider are not responsible for the completeness or accuracy of any of the information contained herein, and makes no representations about its suitability for any purpose.

Albion Park Race 4 Distance 1660m

Saturday, 13 April 2019







The Racing Queensland Board (trading as Racing Queensland) and provider are not responsible for the completeness or accuracy of any of the information contained herein, and makes no representations about its suitability for any purpose.

Sectionals

Albion Park Race 5 Distance 2138m

Saturday, 13 April 2019

Gross Time: 2:35.80	MileRate: 1:57.30	LeadTime: 37.70s	First Qtr: 31.20s	Second Qtr: 29.60s	Third Qtr: 28.70s	Fourth Qtr: 28.60s
No Horse	Plc Margin Time	800Time (W) 400 Time	e (W)	Finish P	osition and metres a	ained from 800m
9 FIRST STRING	1 0.0m 2:35.8	D 56.94s (1) 28.53s	(1)			÷5.0
8 LIFES BLACK	2 0.4m 2:35.8	3 57.01s (0) 28.33s	(0)			+4.0
1 LEFT A TERROR	3 3.6m 2:36.0	6 57.56s (0) 28.86s	(0)		-3.6	e r (
4 HIPSTAR	4 4.8m 2:36.1	4 56.91s (1) 28.49s	(1)		1 A	+5.4
6 REGULUS	5 5.6m 2:36.2	0 56.61s (1) 28.21s	(1)		ST.	+9.6
11 LITTLE BOLT	6 8.8m 2:36.4	3 56.61s (0) 28.16s	(0)			+9.6
10 SEA HAWKE	7 10.1m 2:36.5	2 57.41s (0) 28.64s	(0)	-1.5	SAC .	
13 TAXI METER	8 17.1m 2:37.0	2 57.55s (0) 28.38s	(0)	-3.5		
7 OVERTHEMOON	9 28.6m 2:37.8	4 57.69s (0) 28.90s	(1)	-5.4		
5 BOULDER CITY	10 33.0m 2:38.1	6 57.69s (2) 29.54s	(2)	-5.4		
3 DATTITUDE	11 36.6m 2:38.4	2 58.53s (1) 29.99s	(1)	-17.2		
12 ALOT OF COST	12 48.7m 2:39.2	8 59.20s (2) 30.98s	(2)	-26.5		



Sectionals Powered by



The Racing Queensland Board (trading as Racing Queensland) and provider are not responsible for the completeness or accuracy of any of the information contained herein, and makes no representations about its suitability for any purpose.

Albion Park Race 6 Distance 2138m

Albion Park		ice o	DISU	ance A	213	вш					Saturday	, 13 April 2019
Gross Time: 2:35.50	MileR	ate: 1:57	.00	LeadTin	ne:	38.20s	First Q	tr: 31.00s	Second Qtr	: 30.70s	Third Qtr: 28.50s	Fourth Qtr: 27.10s
No Horse	Plc	Margin	Time	800Time	(W)	400 Time	(W)			Finish	Position and metres	gained from 800m
3 SMART AS CAMM BE	1	0.0m	2:35.50	55.60s	(0)	27.10s	(0)					0.0
8 CHERRYS THE BEST	2	11.4m	2:36.27	55.85s	(0)	27.29s	(0)			-3.6	57.	
1 JOVIAL JULIE	3	12.5m	2:36.35	56.19s	(0)	27.65s	(0)		-8.5		F.	
10 MAYWYN NO REGRETS	4	20.7m	2:36.90	56.18s	(0)	27.61s	(0)	-8.3				
13 NEWMERELLA LADYKAY	5	21.2m	2:36.94	55.93s	(0)	27.34s	(0)	-4.8				
4 SAINT KILDA BEACH	6	27.4m	2:37.36	56.99s	(1)	28.40s	(1)	ST.		-20.0		
7 SIGNORINA JUJON	7	32.2m	2:37.68	55.98s	(1)	27.64s	(0)	R	-5.4			
2 TORQUE WITH ESTEEM	8	32.5m	2:37.70	57.05s	(1)	28.45s	(1)	FR.	←	-20.9		
11 PRESLEYBEGOOD	9	37.5m	2:38.04	56.97s	(1)	28.48s	(1)	-		-19.7		
6 GODDESS JUJON	10	41.7m	2:38.33	58.28s	(1)	29.67s	(1)	ST.	`	-3	8.5	
5 DOOLITTLE DOOZZIE	11	44.3m	2:38.50	57.11s	(1)	28.64s	(1)	ST.	(-21.7		



PJ HARNESS ANALYSER Master harness racing with the power of sectionals Owners, Trainers and Punters - Check out what's new at www.pjdata.com.au

The Racing Queensland Board (trading as Racing Queensland) and provider are not responsible for the completeness or accuracy of any of the information contained herein, and makes no representations about its suitability for any purpose.

Sectionals

Albion Park Race 7 Distance 1660m

Saturday, 13 April 2019

Gross Time: 2:02.40	MileRate: 1:58.60	LeadTime:	3.50s First Qtr:	28.00s	Second Qtr: 32.20s	Third Qtr: 29.30s	Fourth Qtr: 29.40s
No Horse	Plc Margin Time	800Time (W) 4	00 Time (W)		Finish I	Position and metres	gained from 800m
3 SHADYS DELIGHT	1 0.0m 2:02.40	0 58.35s (0)	29.03s (0)				+4.8
5 DATALDO	2 1.2m 2:02.49	9 58.48s (1)	29.27s (1)				+3.0
8 BRIGHTON PRINCE	3 6.3m 2:02.80	6 58.44s (0)	29.10s (0)			5.	+3.5
9 REDS GOOD TO GO	4 6.6m 2:02.89	9 58.17s (1)	29.02s (2)			57. C	+7.2
1 ART EGO	5 7.5m 2:02.9	5 59.25s (0)	29.95s (0)		-7.	5	
7 GOOD AS IT GETS	6 9.1m 2:03.0 ⁷	7 58.27s (0)	29.07s (1)			+	5.9
4 FEEL THE THUNDER	7 12.6m 2:03.3	3 58.99s (1)	29.72s (1)		-4.0	FT (
6 MISTER COLE	8 13.8m 2:03.4	1 58.01s (1)	29.25s (0)		C.F.	+9.4	
11 VOODOO FELLA	9 16.1m 2:03.58	8 58.55s (1)	29.36s (2)		5AU	+2.1	

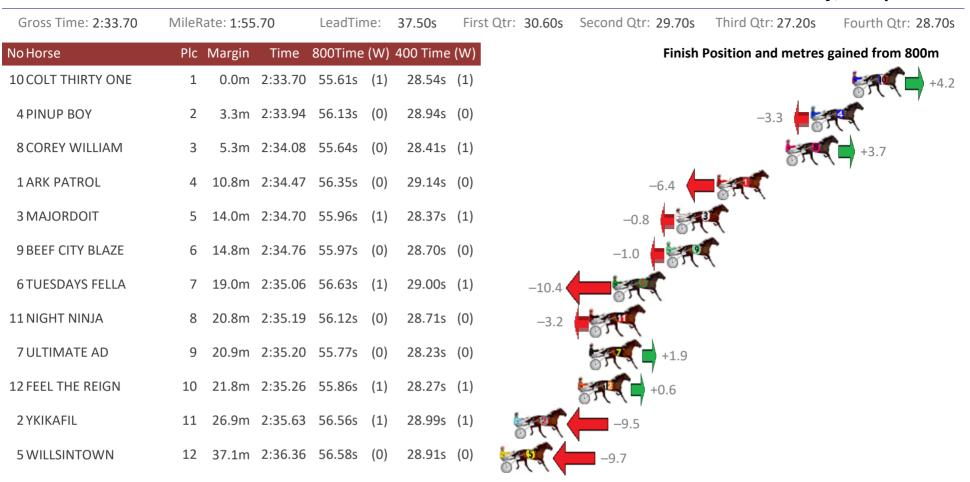




The Racing Queensland Board (trading as Racing Queensland) and provider are not responsible for the completeness or accuracy of any of the information contained herein, and makes no representations about its suitability for any purpose.

Sectionals

Albion Park Race 8 Distance 2138m





Pipe Pipe Harness Analyser Master harness racing with the power of sectionals Owners, Trainers and Punters - Check out what's new at www.pjdata.com.au

The Racing Queensland Board (trading as Racing Queensland) and provider are not responsible for the completeness or accuracy of any of the information contained herein, and makes no representations about its suitability for any purpose.

Sectionals

Albion Park Race 9 Distance 2138m

Saturday, 13 April 2019

Gross Time: 2:34.80	MileR	ate: 1:56	5.50	LeadTir	ne:	36.70s	First Qtr: 3	0.80s	Second Qtr: 30.40s	Third Qtr: 27.90s	Fourth Qtr: 29.00s
No Horse	Plc	Margin	Time	800Time	(W)	400 Time	(W)		Finish	Position and metres	gained from 800m
8 RED CHARMER	1	0.0m	2:34.80	56.47s	(1)	28.59s	(1)				+6.0
5 HAPPY FEELINGS	2	6.4m	2:35.26	57.36s	(0)	29.46s	(0)			-6.4	'
7 TORQUE FEELS GOOD	3	6.7m	2:35.29	56.41s	(0)	28.46s	(0)			ST.	+6.9
3 DARBY BRIGHTS	4	7.9m	2:35.37	56.85s	(0)	28.89s	(0)			SPEC -	+0.7
2 AQUA MISS	5	8.8m	2:35.44	57.40s	(1)	29.57s	(1)		-7.0	-	
6 JUSTALITTLE TORQUE	6	14.5m	2:35.85	57.19s	(1)	29.34s	(1)		-4.1		
4 GETOUTNWALK	7	17.0m	2:36.03	57.82s	(0)	29.86s	(0)	-13.(



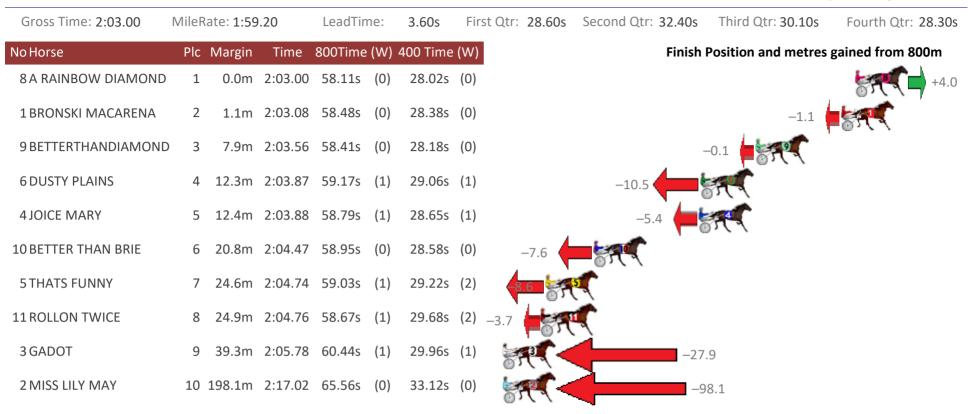
Sectionals Powered by



The Racing Queensland Board (trading as Racing Queensland) and provider are not responsible for the completeness or accuracy of any of the information contained herein, and makes no representations about its suitability for any purpose.

Albion Park Race 10 Distance 1660m

Saturday, 13 April 2019







The Racing Queensland Board (trading as Racing Queensland) and provider are not responsible for the completeness or accuracy of any of the information contained herein, and makes no representations about its suitability for any purpose.

Sectionals