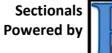
Redcliffe Race 1 Distance 1780m

Sunday, 17 November 2019

Gross Time: 2:11.60	MileR	ate: 1:59	0.00	LeadTir	ne:	11.50s	First	Qtr: 29.30s	Second Qtr: 31.10s	Third Qtr: 29.10s	Fourth Qtr: 30.60s
No Horse	Plc	Margin	Time	800Time	(W)	400 Time	(W)		Finish	Position and metres	gained from 800m
9 NOTORIOUS	1	0.0m	2:11.60	59.70s	(0)	30.60s	(0)				0.0
5 FORTES IN FIDE	2	5.3m	2:12.01	59.20s	(1)	30.06s	(1)			S.C.	+6.7
6 ALL GOOD WALLY	3	9.1m	2:12.30	58.83s	(1)	29.69s	(2)			5.	+11.7
4 WECANONLYHOPE	4	11.0m	2:12.44	59.54s	(0)	30.10s	(1)			+2.2	
8 GHOST GUM	5	11.5m	2:12.48	60.02s	(1)	30.87s	(1)		-4.3	ST.	
2 HESLUVABLE	6	13.1m	2:12.60	60.47s	(1)	31.34s	(1)		-10.3	F.	
3 HIGH ON MONTANA	7	14.5m	2:12.71	59.10s	(0)	30.01s	(0)			+8.1	
10 ALL MADNESS	8	15.8m	2:12.81	59.66s	(1)	30.57s	(2)		5AC	+0.6	
1 VILLAGE CRUISER	9	18.3m	2:13.00	60.74s	(0)	31.31s	(0)	-13.9		• I	
7 MANOFLISA	10	27.6m	2:13.71	61.10s	(0)	31.66s	(0)	57	-18.8		







Home of Australian Harness Sectionals

Get your sectionals delivered to your inbox daily

Check out www.pjdata.com.au

The Racing Queensland Board (trading as Racing Queensland) and provider are not responsible for the completeness or accuracy of any of the information contained herein, and makes no representations about its suitability for any purpose.

а


Redcliffe Race 2 Distance 1780m

Sunday, 17 November 2019

Gross Time: 2:15.80	MileRate:	2:02.80	LeadTim	ne:	11.40s	First Qtr: 31.90s	Second Qtr: 32.8	80s Third Qtr: 29.80s	Fourth Qtr: 29.90s
No Horse	Plc Ma	rgin Time	800Time	(W)	400 Time	(W)	Fii	nish Position and metres	gained from 800m
4 IAM THE JOKER	1 0	.0m 2:15.80	59.70s	(0)	29.90s	(0)			0.0
5 CAMPBELL BEST	2 4	.5m 2:16.14	58.54s	(1)	29.89s	(2)			(
10 CHANG	3 8	.3m 2:16.42	59.14s	(1)	29.80s	(2)		100 - 100 -	+7.5
6 PRIVATE JUJON	4 9	.5m 2:16.51	60.26s	(1)	30.54s	(1)	-7	.5	
1 GADOT	5 14	.8m 2:16.91	60.13s	(0)	30.32s	(0)	-5.8	A Company	
9 DARTESIAN	6 15	.3m 2:16.94	59.98s	(1)	30.04s	(1)	-3.7	A.	
8 CHUMP CHOP	7 16	.3m 2:17.02	59.92s	(0)	30.04s	(0)	-2.9	(
2 DANCING IN MANOLO	S 8 17	.0m 2:17.07	60.64s	(0)	30.83s	(0) -12	.6	(
3 RAYONG PRINCESS	9 25	.4m 2:17.70	61.06s	(1)	31.11s	(1)	(-18.2	







Get your sectionals delivered to your inbox daily

Check out www.pjdata.com.au

The Racing Queensland Board (trading as Racing Queensland) and provider are not responsible for the completeness or accuracy of any of the information contained herein, and makes no representations about its suitability for any purpose.

а

Redcliffe Race 3 Distance 2040m

Sunday, 17 November 2019

Gross Time: 2:30.80	MileRate: 1:59	9.00	LeadTir	ne:	31.70s	First	Qtr: 29.00s	Second Qtr: 30.90s	Third Qtr: 29.50s	Fourth Qtr: 29.70s
No Horse	Plc Margin	Time	800Time	(W)	400 Time	(W)		Finish	Position and metres	gained from 800m
7 ALE ALE KAI	1 0.0m	2:30.80	58.89s	(0)	29.37s	(0)				+4.2
1 LITTLE BOLT	2 0.2m	2:30.81	59.21s	(0)	29.71s	(0)			-0.2	
5 KARLOO MAC	3 15.0m	2:31.91	59.87s	(1)	30.28s	(1)		-9.0	(
6 CONDAFEW	4 16.8m	2:32.05	59.51s	(0)	29.74s	(0)		-4.2		
8 KARINYA MULLY	5 17.1m	2:32.07	59.34s	(1)	29.87s	(2)		-1.9		
2 IFOUNDTHEBEACH	6 18.5m	2:32.17	59.80s	(1)	30.20s	(1)	-8.1			
3 GEST AS SMART	7 18.9m	2:32.20	59.62s	(2)	30.35s	(2)	-5.	7		
10 CHANTREY	8 21.4m	2:32.39	60.65s	(1)	31.08s	(1)	-19.6			
4 SUBTLE ADVICE	9 29.4m	2:32.98	60.13s	(0)	30.26s	(1)	SAL .	-12.6		
9 MAGOOGAN	10 30.2m	2:33.04	60.81s	(0)	31.14s	(0)	5.00	-21.8		





Home of Australian Harness Sectionals

Get your sectionals delivered to your inbox daily

Check out www.pjdata.com.au

Redcliffe Race 4 Distance 1780m

Sunday, 17 November 2019

Gross Time: 2:16.10	MileRate: 2:03.10	LeadTime: 11.70s	First Qtr: 31.70s	Second Qtr: 32.20s	Third Qtr: 29.30s Fourth Qtr: 31.20s
No Horse	Plc Margin Time	e 800Time (W) 400 Tir	me (W)	Finish I	Position and metres gained from 800m
3 PATCHWORK JET	1 0.0m 2:16.2	.0 60.50s (0) 31.20	Ds (0)		0.0
5 MOLLIGUANNA	2 1.7m 2:16.2	23 60.52s (1) 30.99	Əs (1)		-0.3
7 WHATELEY	3 3.2m 2:16.3	35 59.96s (0) 30.50	Ds (0)		+7.2
2 HURRIKANE SPECIAL	4 6.0m 2:16.5	57 60.45s (1) 31.29	Əs (2)		÷0.6
1 BRONSKI BABY	5 12.9m 2:17.2	.1 61.11s (0) 31.60	Ds (0)	-8.1	A Contraction of the second se
4 SWEET SCOOT	6 23.7m 2:17.9	95 61.04s (1) 31.68	3s (1) _{-7.1}	FT C	
9 PONOVER	7 30.5m 2:18.4	8 61.97s (1) 32.85	5s (1)	-19.5	
6 SHADOW SON	8 85.8m 2:22.7	79 62.83s (0) 32.82	2s (0)	-30	0.8





Home of Australian Harness Sectionals

Get your sectionals delivered to your inbox daily

Check out www.pjdata.com.au

Redcliffe Race 5 Distance 2040m

Sunday, 17 November 2019

Gross Time: 2:33.80	MileRate: 2:01.30	LeadTime	31.40s	Firs	st Qtr: 31.10s	Second Qtr: 31.60s	Third Qtr: 29.80s	Fourth Qtr: 29.90s
No Horse	Plc Margin Ti	ne 800Time (V	V) 400 Time	e (W)		Finish	Position and metres	gained from 800m
8 TOO GOOD FOR YOU	1 0.0m 2:33	.80 59.30s (2	L) 29.54s	(1)				+5.4
7 KAY NORA SHANNON	2 4.4m 2:34	.13 59.71s (()) 29.63s	(0)			-0.2	(
3 MISS CATALINA	3 4.7m 2:34	.15 59.41s (()) 29.31s	(0)			37	() +3.9
6 READILY	4 4.9m 2:34	.17 58.65s (2	L) 29.29s	(2)			5.C	+14.1
2 BETTING BARON	5 6.4m 2:34	.28 60.10s (1	L) 30.38s	(1)			-5.4	r
9 BE ON THE SLY	6 20.9m 2:3	.36 60.17s (2	L) 30.24s	(1)	-6.3	-		
10 PLAYNSERIOUS	7 21.3m 2:3	.39 60.30s (0)) 30.13s	(0)	-8.1	-		
4 WILLBE DOC	8 33.6m 2:36	.31 60.42s (2	L) 30.78s	(2)	ST.	-9.6		
5 VADER	9 38.6m 2:36	.69 61.83s (1	l) 31.93s	(1)	SAL -	-2	8.6	
1 FEELING THE POWER	10 39.3m 2:36	.74 62.63s (0)) 32.55s	(0)	ST.		39.3	






Home of Australian Harness Sectionals

Get your sectionals delivered to your inbox daily

Check out www.pjdata.com.au

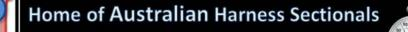
Redcliffe Race 6 Distance 1780m

Sunday, 17 November 2019









Get your sectionals delivered to your inbox daily

Check out www.pjdata.com.au