Redcliffe Race 1 Distance 2040m

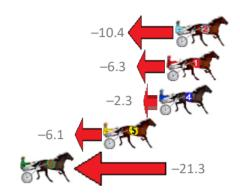
Thursday, 2 January 2020

Gross Time: 2:29.40 MileRate: 1:57.90 LeadTime: 31.70s First Qtr: 30.90s Second Qtr: 29.40s Third Qtr: 28.10s Fourth Qtr: 29.30s

No Horse	Dlc	Margin	Time	200Time	(\\\)	400 Time (W)
110110130	1 10	iviaigiii	Tillic	000111110	(• •)	+00 mile (W)
3 JOANNIES GIRL	1	0.0m	2:29.40	57.00s	(1)	28.88s (2)
2 MY CARMEN	2	10.4m	2:30.16	58.15s	(0)	30.06s (0)
1 MISS MIA	3	11.1m	2:30.21	57.85s	(0)	29.75s (0)
4 SWAFFHAM WATER	4	11.7m	2:30.26	57.57s	(0)	29.40s (0)
5 LETHAL STAR	5	16.1m	2:30.58	57.84s	(1)	29.70s (2)
6 OUR LITTLE GIRL	6	22.7m	2:31.06	58.93s	(1)	30.80s (1)

Finish Position and metres gained from 800m









Sectionals Powered by



Home of Australian Harness Sectionals

Get your sectionals delivered to your inbox daily

Check out www.pjdata.com.au




The Racing Queensland Board (trading as Racing Queensland) and provider are not responsible for the completeness or accuracy of any of the information contained herein, and makes no representations about its suitability for any purpose.

Redcliffe Race 2 Distance 1780m

Thursday, 2 January 2020

Gross Time: 2:11.40	MileRate: 1:58.80	LeadTime:	11.20s	First Qtr: 29.90s	Second Qtr: 30.80s	Third Qtr: 29.10s	Fourth Qtr: 30.40s
---------------------	-------------------	-----------	--------	-------------------	--------------------	-------------------	--------------------

No Horse	Plc	Margin	Time	800Time	(W)	400 Time (W)
6 IM SANDY BAY	1	0.0m	2:11.40	58.43s	(2)	30.28s (1)
4 ASHLEE NITRO	2	1.5m	2:11.51	59.54s	(1)	30.51s (0)
5 TRACES OF TARA	3	7.1m	2:11.94	59.58s	(1)	30.30s (1)
2 WRITEABOUTCHELSEA	4	13.2m	2:12.40	60.15s	(0)	30.58s (0)
8 MISS MIDDLETON	5	15.8m	2:12.60	59.89s	(1)	30.87s (2)
1 ITS YOU NOT ME	6	17.3m	2:12.71	60.79s	(0)	31.27s (0)
7 ENARMOURED	7	18.6m	2:12.81	60.21s	(0)	30.58s (0)
3 WECANONLYHOPE	8	19.5m	2:12.88	59.95s	(0)	30.86s (1)





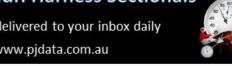


Sectionals Powered by



Home of Australian Harness Sectionals


Get your sectionals delivered to your inbox daily Check out www.pjdata.com.au



The Racing Queensland Board (trading as Racing Queensland) and provider are not responsible for the completeness or accuracy of any of the information contained herein, and makes no representations about its suitability for any purpose.

Gross Time: 2:11.90 MileRate: 1:59.20 LeadTime: 11.20s First Qtr: 30.40s Second Qtr: 30.70s Third Qtr: 29.40s Fourth Qtr: 30.20s

No Horse	Plc	Margin	Time	800Time	(W)	400 Time (\	W)	Finish Position ar
8 A ROCKNROLL LEGACY	1	0.0m	2:11.90	59.60s	(1)	30.20s ((1)	
7 REDBANK RENDEZVOUS	2	0.1m	2:11.91	59.26s	(1)	29.88s ((1)	
6 MHAI UPTOWN GIRL	3	0.4m	2:11.93	58.45s	(1)	29.32s ((2)	
4 WHATA STRIDE	4	0.4m	2:11.93	59.57s	(0)	30.12s ((0)	
1 KID CALVERT	5	10.8m	2:12.72	59.70s	(0)	30.23s ((0)	-1.4
5 KOTARE KASAI	6	18.0m	2:13.26	60.08s	(1)	30.67s ((1)	-6.4
2 PATCHWORK JET	7	19.9m	2:13.40	60.71s	(0)	31.25s ((0)	-14.9
3 MANOFLISA	8	21.0m	2:13.49	60.09s	(0)	30.62s ((0)	-6.6







Sectionals Powered by



Home of Australian Harness Sectionals

Get your sectionals delivered to your inbox daily

Check out www.pjdata.com.au

The Racing Queensland Board (trading as Racing Queensland) and provider are not responsible for the completeness or accuracy of any of the information contained herein, and makes no representations about its suitability for any purpose.

Gross Time: 2:11.10	MileR	ate: 1:58	3.50	LeadTir	ne:	11.10s	First	Qtr: 30.20s	Second Qtr:	31.00s	Third Qtr: 29.80s	Fourth Qtr: 29.00s
No Horse	Plc	Margin	Time	800Time	(W)	400 Time	(W)			Finish Po	sition and metres	gained from 800m
2 BARBOO	1	0.0m	2:11.10	58.80s	(0)	29.00s	(0)					0.0
3 SHADYS DELIGHT	2	4.7m	2:11.44	58.82s	(0)	29.02s	(0)				-0.3	•
4 BONNIES CAM	3	7.5m	2:11.64	59.12s	(1)	29.43s	(1)			-4.	3	
5 TORQUE TO THE MAX	4	20.3m	2:12.57	59.75s	(1)	29.92s	(1)	-12.9			,	
8 STARZZZ ON HIGH	5	21.0m	2:12.62	59.70s	(0)	29.81s	(0)	-12.2				
1 NESTERS HILL	6	21.5m	2:12.66	59.34s	(0)	29.40s	(0)	-7.3				
6 SURFER JOE	7	24.4m	2:12.87	58.96s	(1)	30.07s	(2)	-2.2				
10 LEFTHOOKRIGHTCROSS	5 8	30.6m	2:13.32	59.76s	(1)	30.19s	(2)	ST.	-13.0			
9 PONOVER	9	68.3m	2:16.05	62.92s	(1)	32.98s	(1)	1997 ·	—	-56.3	1	
7 ROLLON TWICE	10	92.4m	2:17.80	64.15s	(0)	33.99s	(0)	STEET .	\leftarrow	−72.8	8	





Sectionals Powered by



Home of Australian Harness Sectionals

Get your sectionals delivered to your inbox daily

Check out www.pjdata.com.au

Redcliffe Race 5 Distance 1780m

Thursday, 2 January 2020

Gross Time: 2:12.80	MileRate: 2:00.10	LeadTime:	10.90s Fir	rst Qtr: 31.30s	Second Qtr: 32.	80s Third Qtr: 30.10s	Fourth Qtr: 27.70s
No Horse	Plc Margin Tim	e 800Time (W) 400 Time (W)		Fi	nish Position and metres ϱ	gained from 800m
4 DOWNTOWN LUCCA	1 0.0m 2:12	80 57.41s (1	27.52s (2)				+5.4
3 CANDYFLOSS	2 2.1m 2:12	95 57.95s (0	27.85s (0)	_		-2.1	FF.
1 MAGHERA MAGGIE	3 19.8m 2:14	17 58.93s (0	28.75s (0)	-15.6			
7 BEEJAYS DELIGHT	4 21.9m 2:14	32 58.78s (0	28.61s (0)	-13.5			
9 COULDNTNOKHIMBAK	5 23.0m 2:14	39 58.54s (0	28.39s (1)	-10.2	F. C.		
8 WILLSINTOWN	6 28.1m 2:14	75 59.12s (1	29.12s (1)	ST.	-18.3		
5 PURPLE SHADES	7 40.1m 2:15	58 59.69s (1	29.90s (2)	STORY.	_	-26.1	
2 VILLAGE CRUISER	8 42.3m 2:15	73 60.77s (1	30.63s (1)	100 C	4	-41.1	





Sectionals Powered by



Home of Australian Harness Sectionals

Get your sectionals delivered to your inbox daily

Check out www.pjdata.com.au

Redcliffe Race 6 Distance 1780m


Thursday, 2 January 2020

Gross Time: 2:11.10 MileRate: 1:58.50 LeadTime: 11.00s First Qtr: 30.50s Second Qtr: 32.00s Third Qtr: 28.00s Fourth Qtr: 29.60s

No Horse	Plc	Margin	Time	800Time	(W)	400 Time	(W)
9 SONNY SAVEAO	1	0.0m	2:11.10	56.89s	(2)	29.60s	(0)
2 MERRYWOOD PEARL	2	14.7m	2:12.19	58.34s	(1)	29.59s	(2)
3 RANCHO MAN	3	17.4m	2:12.39	58.54s	(0)	29.59s	(1)
4 TASCOTT LADY	4	18.4m	2:12.46	58.91s	(1)	30.13s	(1)
5 SHAZAM SHANNON	5	20.3m	2:12.60	58.44s	(1)	29.47s	(1)
6 ROWDYS ACE	6	28.2m	2:13.19	58.31s	(0)	29.35s	(1)
8 DALACOS EMPRESS	7	31.0m	2:13.39	58.87s	(1)	29.91s	(1)
1 BIG IN AMERICA	8	35.6m	2:13.73	60.16s	(0)	31.20s	(0)
7 IMPETUOSO	9	138.0m	2:21.31	66.86s	(0)	36.48s	(0)

Finish Position and metres gained from 800m









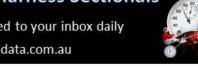
Sectionals Powered by



Home of Australian Harness Sectionals

Get your sectionals delivered to your inbox daily

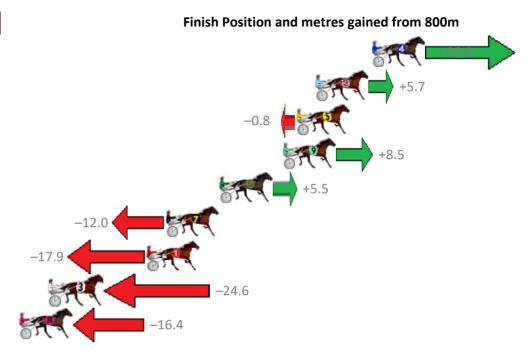
Check out www.pjdata.com.au



The Racing Queensland Board (trading as Racing Queensland) and provider are not responsible for the completeness or accuracy of any of the information contained herein, and makes no representations about its suitability for any purpose.

Third Qtr: 29.10s Gross Time: 2:09.90 MileRate: 1:57.40 LeadTime: 11.20s First Qtr: 29.60s Second Qtr: 29.30s Fourth Qtr: 30.70s

No Horse	Plc	Margin	Time	800Time	(W)	400 Time (\	W)
4 MAYWYN NO REGRETS	1	0.0m	2:09.90	58.25s	(1)	30.04s (3)
2 NON PASSARE	2	4.5m	2:10.25	59.37s	(1)	30.80s (3)
5 TOO GOOD FOR YOU	3	6.0m	2:10.36	59.86s	(1)	30.93s (2)
9 ARTS PEREGRINE	4	7.1m	2:10.44	59.16s	(1)	30.66s (2)
6 ARTFUL JINKS	5	12.1m	2:10.83	59.39s	(0)	30.63s (2)
7 GUTS	6	16.4m	2:11.16	60.70s	(0)	31.64s (0)
1 ANNAS BEST	7	17.9m	2:11.27	61.14s	(0)	32.07s (0)
3 STUDLEIGH WILL	8	25.6m	2:11.86	61.64s	(1)	32.40s (1)
8 MISTY JANE	9	28.0m	2:12.05	61.03s	(0)	32.04s (0)







Sectionals Powered by



Home of Australian Harness Sectionals

Get your sectionals delivered to your inbox daily

