

Race 6: TAYLOR BUILDING GROUP Maiden Handicap - 1300m

05 November 2022 - 20:38



Track Rating: Good 4, Weather: Fine, Rail Position: True Entire Course.

Section Field		5				Overall 1:20.96 (0:08.35)	1200m 1:12.61 (0:11.51)	1000m 1:01.10 (0:11.93)	800m 0:49.17 (0:12.03)	600m 0:37.14 (0:12.64)	400m 0:24.50 (0:12.40)	Last 600m 0:37.14	
Rank	TAB	B Horse/Jockey	Barrier	Top Speed [km/h]	Fastest Section								Distance Travelled [m]
1	10	VANCITY Wanderson D'Avila	2	64.8 1200m	0:08.75 Overall	1:20.96 [1] (0:08.75)	1:12.21 [6] (0:11.38)	1:00.83 [4] (0:11.92)	0:48.91 [4] (0:12.10)	0:36.81 [4] (0:12.46)	0:24.35 [5] (0:12.34)	0:36.81	
2	3	NEWMARKET MISS Stephanie Lacy	5	63.3 1200m	0:08.79 Overall	1:21.10 [2] (0:08.79)	1:12.31 [7] (0:11.72)	1:00.59 [7] (0:11.94)	0:48.65 [6] (0:12.05)	0:36.60 [7] (0:12.34)	0:24.26 [7] (0:12.19)	0:36.60	+1
3	6	KIZMET MAGIK Karl Zechner	4	62.7 1000m	0:08.35 Overall	1:21.17 [3] (0:08.35)	1:12.82 [1] (0:11.89)	1:00.93 [5] (0:12.01)	0:48.92 [5] (0:12.03)	0:36.89 [5] (0:12.32)	0:24.57 [3] (0:12.37)	0:36.89	+6
4	7	MAX'S SOURCE Georgina Cartwright	1	63.6 1200m	0:08.43 Overall	1:21.22 [4] (0:08.43)	1:12.79 [3] (0:11.51)	1:01.28 [2] (0:11.85)	0:49.43 [1] (0:12.03)	0:37.40 [1] (0:12.64)	0:24.76 [1] (0:12.40)	0:37.40	+4
5	5	DUCHESS BREE Cecily Eaton	6	63.0 800m	0:08.53 Overall	1:21.32 [5] (0:08.53)	1:12.79 [5] (0:11.91)	1:00.88 [6] (0:12.07)	0:48.81 [7] (0:11.94)	0:36.87 [6] (0:12.35)	0:24.52 [6] (0:12.35)	0:36.87	+6
6	2	BRINGME Emma MacPherson	9	61.7 800m	0:08.89 Overall	1:21.36 [6] (0:08.89)	1:12.47 [8] (0:11.97)	1:00.50 [8] (0:12.04)	0:48.46 [8] (0:11.89)	0:36.57 [8] (0:12.24)	0:24.33 [8] (0:12.21)	0:36.57	-1
7	1	WITNESS ATTACK Nathan Fazackerley	3	63.0 1200m	0:08.37 Overall	1:21.58 [7] (0:08.37)	1:13.21 [2] (0:11.64)	1:01.57 [3] (0:12.00)	0:49.57 [3] (0:12.16)	0:37.41 [3] (0:12.45)	0:24.96 [4] (0:12.40)	0:37.41	+4
8	9	TURF EDITION Noriyuki Masuda	8	65.1 1200m	0:08.44 Overall	1:22.10 [8] (0:08.44)	1:13.66 [4] (0:11.42)	1:02.24 [1] (0:11.94)	0:50.30 [2] (0:12.12)	0:38.18 [2] (0:12.55)	0:25.63 [2] (0:12.61)	0:38.18	+5

Scratched: Trust In A Gale (#4), Platinum Rose (#8)

Report Created: Sat 5 November 2022 21:12 GMT+ (Note: Timing is based on position data)

[] Ranking at each section and finish .:-..- No data available at this section

No data available

NA

SCN Saddle cloth number
DNF Did not finish
DNT Did not track





Race 6: TAYLOR BUILDING GROUP Maiden Handicap - 1300m

05 November 2022 - 20:38



Track Rating: Good 4, Weather: Fine, Rail Position: True Entire Course.

Section Field		S				200m 0:12.10 (0:12.10)	Last 600 0:37.14	
Rank	TAE	3 Horse/Jockey	Barrier	Top Speed [km/h]	Fastest Section			Distance Travelled [m]
1	10	VANCITY Wanderson D'Avila	2	64.8 1200m	0:08.75 Overall	0:12.01 [3] (0:12.01)	0:36.81	
2	3	NEWMARKET MISS Stephanie Lacy	5	63.3 1200m	0:08.79 Overall	0:12.07 [4] (0:12.07)	0:36.60	+1
3	6	KIZMET MAGIK Karl Zechner	4	62.7 1000m	0:08.35 Overall	0:12.20 [2] (0:12.20)	0:36.89	+6
4	7	MAX'S SOURCE Georgina Cartwright	1	63.6 1200m	0:08.43 Overall	0:12.36 [1] (0:12.36)	0:37.40	+4
5	5	DUCHESS BREE Cecily Eaton	6	63.0 800m	0:08.53 Overall	0:12.17 [8] (0:12.17)	0:36.87	+6
6	2	BRINGME Emma MacPherson	9	61.7 800m	0:08.89 Overall	0:12.12 [7] (0:12.12)	0:36.57	· -1
7	1	WITNESS ATTACK Nathan Fazackerley	3	63.0 1200m	0:08.37 Overall	0:12.56 [5] (0:12.56)	0:37.41	+4
8	9	TURF EDITION Noriyuki Masuda	8	65.1 1200m	0:08.44 Overall	0:13.02 [6] (0:13.02)	0:38.18	+5

Scratched: Trust In A Gale (#4), Platinum Rose (#8)

Report Created: Sat 5 November 2022 21:12 GMT+ (Note: Timing is based on position data)

[] Ranking at each section and finish .:-..- No data available at this section

NA

No data available at this section No data available

SCN Saddle cloth number
DNF Did not finish
DNT Did not track





Horse/Jockey Name Vancity Final Rank 1 Fastest Section Time (Section) 0:08.75 (Overall) Top Speed [km/h] (Section) 64.8 (1200m) Race State Finished



Toowoomba QLD Professional

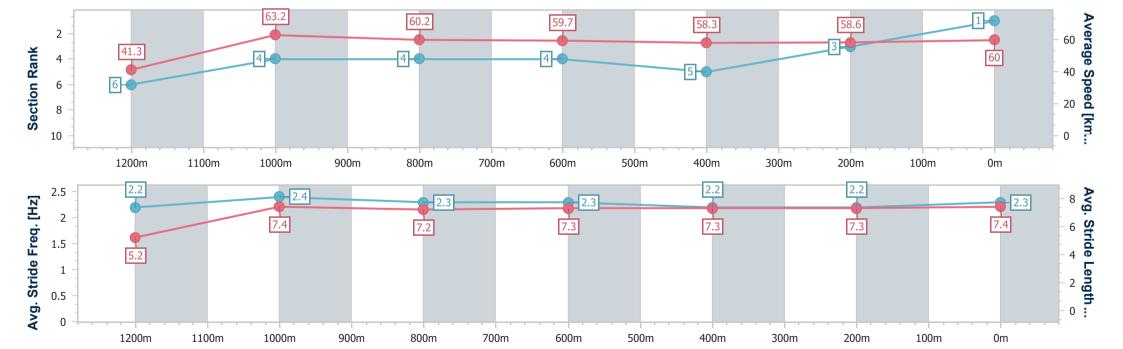
Race 6: TAYLOR BUILDING GROUP Maiden Handicap - 1300m



05 November 2022 - 20:38

Track Rating: Good 4, Weather: Fine, Rail Position: True Entire

Section	Overall	1200m	1000m	800m	600m	400m	200m
Section Times	1:20.96 [1] (0:08.75)	1:12.21 [6] (0:11.38)	1:00.83 [4] (0:11.92)	0:48.91 [4] (0:12.10)	0:36.81 [4] (0:12.46)	0:24.35 [5] (0:12.34)	0:12.01 [3] (0:12.01)
Average Speed [km/h]	41.3	63.2	60.2	59.7	58.3	58.6	60.0
Top Speed [km/h]	61.4	64.8	63.8	60.4	60.6	60.2	60.3
Avg. Dist. to Rail [m]	1.2	0.8	0.4	0.4	1.8	1.2	1.7
Avg. Stride Freq. [Hz]	2.2	2.4	2.3	2.3	2.2	2.2	2.3
Avg. Stride Length [m]	5.2	7.4	7.2	7.3	7.3	7.3	7.4



Report Created: Sat 5 November 2022 21:12 GMT+10

[] Ranking at each section and finish

-:--- No data available at this section

NA No data available



Page 3/10



Horse/Jockey Name	Newmarket Miss
Final Rank	2
Fastest Section Time (Section)	0:08.79 (Overall)
Top Speed [km/h] (Section)	63.3 (1200m)
Race State	Finished



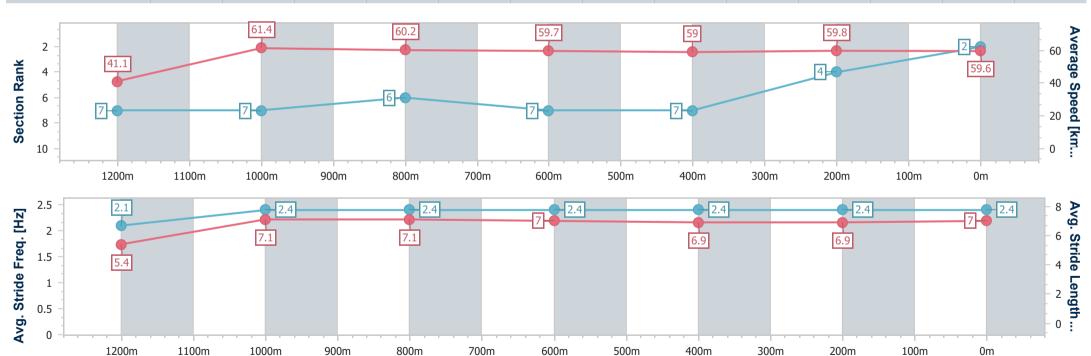
Race 6: TAYLOR BUILDING GROUP Maiden Handicap - 1300m



05 November 2022 - 20:38

Track Rating: Good 4, Weather: Fine, Rail Position: True Entire Course.

Section	Overall	1200m	1000m	800m	600m	400m	200m	
Section Times	1:21.10 [2] (0:08.79)	1:12.31 [7] (0:11.72)	1:00.59 [7] (0:11.94)	0:48.65 [6] (0:12.05)	0:36.60 [7] (0:12.34)	0:24.26 [7] (0:12.19)	0:12.07 [4] (0:12.07)	
Average Speed [km/h]	41.1	61.4	60.2	59.7	59.0	59.8	59.6	
Top Speed [km/h]	60.9	63.3	62.6	60.7	60.6	61.0	62.0	
Avg. Dist. to Rail [m]	3.6	0.8	0.6	0.6	2.1	3.9	4.7	
Avg. Stride Freq. [Hz]	2.1	2.4	2.4	2.4	2.4	2.4	2.4	
Avg. Stride Length [m]	5.4	7.1	7.1	7.0	6.9	6.9	7.0	



Report Created: Sat 5 November 2022 21:12 GMT+10

[] Ranking at each section and finish

-:--- No data available at this section

NA No data available



Page 4/10



Horse/Jockey Name Kizmet Magik Final Rank 3 Fastest Section Time (Section) Top Speed [km/h] (Section) 62.7 (1000m) Race State Finished



Toowoomba QLD Professional

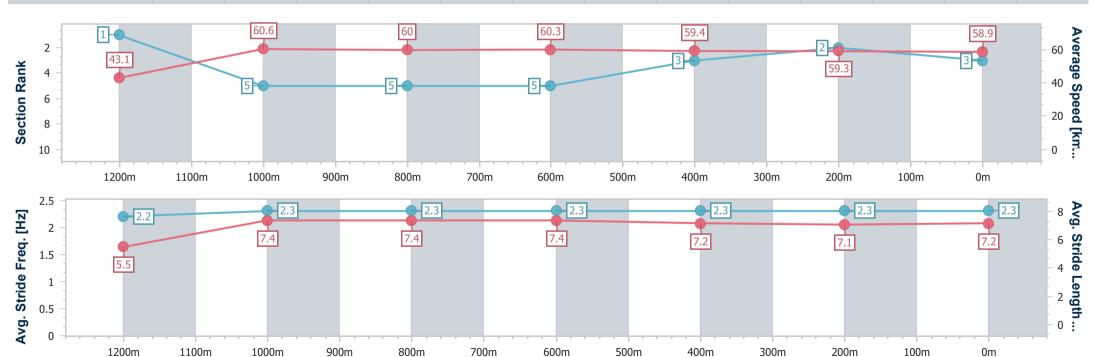
Race 6: TAYLOR BUILDING GROUP Maiden Handicap - 1300m



05 November 2022 - 20:38

Track Rating: Good 4, Weather: Fine, Rail Position: True Entire

Section	Overall	1200m	1000m	800m	600m	400m	200m
Section Times	1:21.17 [3] (0:08.35)	1:12.82 [1] (0:11.89)	1:00.93 [5] (0:12.01)	0:48.92 [5] (0:12.03)	0:36.89 [5] (0:12.32)	0:24.57 [3] (0:12.37)	0:12.20 [2] (0:12.20)
Average Speed [km/h]	43.1	60.6	60.0	60.3	59.4	59.3	58.9
Top Speed [km/h]	60.4	62.2	62.7	61.9	60.0	60.9	59.4
Avg. Dist. to Rail [m]	4.4	2.0	0.5	2.0	3.2	5.5	4.6
Avg. Stride Freq. [Hz]	2.2	2.3	2.3	2.3	2.3	2.3	2.3
Avg. Stride Length [m]	5.5	7.4	7.4	7.4	7.2	7.1	7.2



Report Created: Sat 5 November 2022 21:12 GMT+10

[] Ranking at each section and finish

-:--- No data available at this section

NA No data available



Page 5/10



Horse/Jockey Name Max's Source Final Rank 4 Fastest Section Time (Section) 0:08.43 (Overall) Top Speed [km/h] (Section) 63.6 (1200m) Race State Finished



Toowoomba QLD Professional

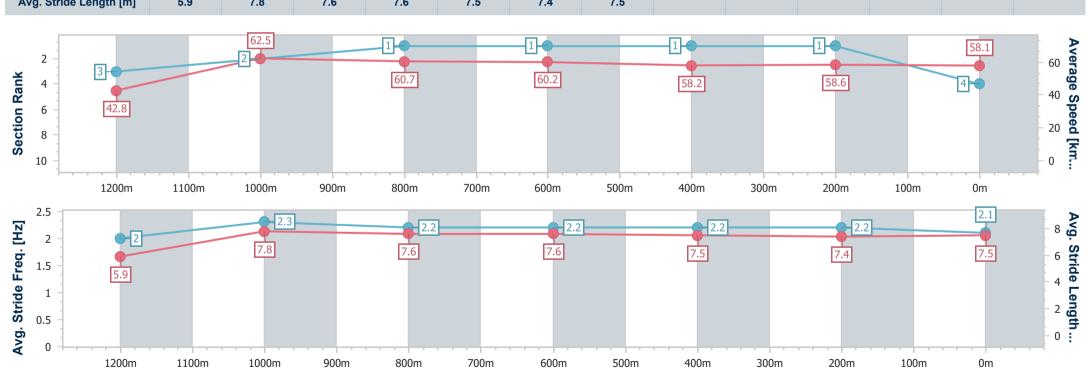
Race 6: TAYLOR BUILDING GROUP Maiden Handicap - 1300m



05 November 2022 - 20:38

Track Rating: Good 4, Weather: Fine, Rail Position: True Entire

Section	Overall	1200m	1000m	800m	600m	400m	200m
Section Times	1:21.22 [4] (0:08.43)	1:12.79 [3] (0:11.51)	1:01.28 [2] (0:11.85)	0:49.43 [1] (0:12.03)	0:37.40 [1] (0:12.64)	0:24.76 [1] (0:12.40)	0:12.36 [1] (0:12.36)
Average Speed [km/h]	42.8	62.5	60.7	60.2	58.2	58.6	58.1
Top Speed [km/h]	61.2	63.6	62.3	61.3	59.8	59.6	59.0
Avg. Dist. to Rail [m]	0.5	1.4	0.4	2.0	4.0	2.7	2.2
Avg. Stride Freq. [Hz]	2.0	2.3	2.2	2.2	2.2	2.2	2.1
Avg. Stride Length [m]	5.9	7.8	7.6	7.6	7.5	7.4	7.5



Report Created: Sat 5 November 2022 21:12 GMT+10

Page 6/10

[] Ranking at each section and finish

-:--- No data available at this section

NA No data available





Horse/Jockey Name	Duchess Bree
Final Rank	5
Fastest Section Time (Section)	0:08.53 (Overall)
Top Speed [km/h] (Section)	63.0 (800m)
Race State	Finished



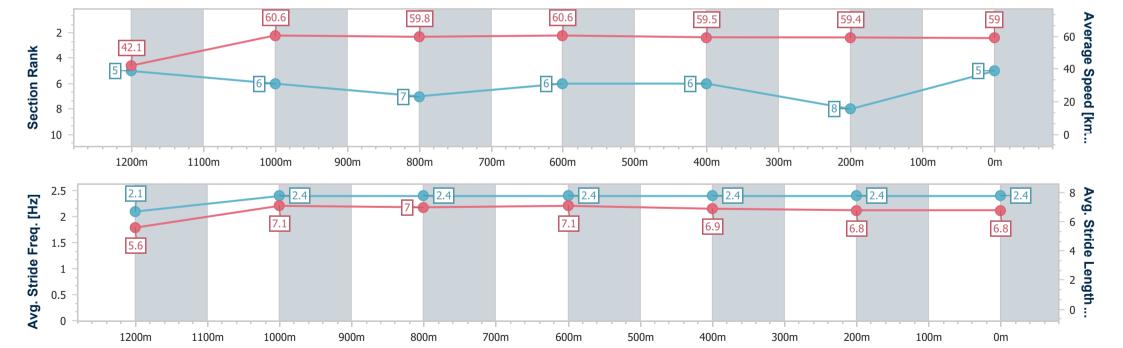
Race 6: TAYLOR BUILDING GROUP Maiden Handicap - 1300m



05 November 2022 - 20:38

Track Rating: Good 4, Weather: Fine, Rail Position: True Entire Course.

Section	Overall	1200m	1000m	800m	600m	400m	200m
Section Times	1:21.32 [5] (0:08.53)	1:12.79 [5] (0:11.91)	1:00.88 [6] (0:12.07)	0:48.81 [7] (0:11.94)	0:36.87 [6] (0:12.35)	0:24.52 [6] (0:12.35)	0:12.17 [8] (0:12.17)
Average Speed [km/h]	42.1	60.6	59.8	60.6	59.5	59.4	59.0
Top Speed [km/h]	58.3	61.9	61.3	63.0	60.7	61.1	60.0
Avg. Dist. to Rail [m]	6.1	2.6	0.5	1.9	4.0	5.4	6.1
Avg. Stride Freq. [Hz]	2.1	2.4	2.4	2.4	2.4	2.4	2.4
Avg. Stride Length [m]	5.6	7.1	7.0	7.1	6.9	6.8	6.8



Report Created: Sat 5 November 2022 21:12 GMT+10

Page 7/10

[] Ranking at each section and finish

-:--- No data available at this section

NA No data available





Horse/Jockey Name	Bringme
Final Rank	6
Fastest Section Time (Section)	0:08.89 (Overall)
Top Speed [km/h] (Section)	61.7 (800m)
Race State	Finished



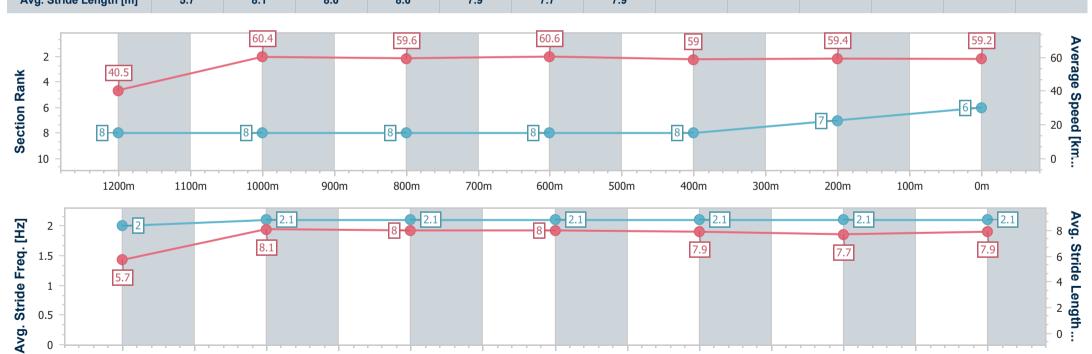
Race 6: TAYLOR BUILDING GROUP Maiden Handicap - 1300m



05 November 2022 - 20:38

Track Rating: Good 4, Weather: Fine, Rail Position: True Entire Course.

Section	Overall	1200m	1000m	800m	600m	400m	200m
Section Times	1:21.36 [6] (0:08.89)	1:12.47 [8] (0:11.97)	1:00.50 [8] (0:12.04)	0:48.46 [8] (0:11.89)	0:36.57 [8] (0:12.24)	0:24.33 [8] (0:12.21)	0:12.12 [7] (0:12.12)
Average Speed [km/h]	40.5	60.4	59.6	60.6	59.0	59.4	59.2
Top Speed [km/h]	59.0	61.5	61.1	61.7	60.6	60.7	59.7
Avg. Dist. to Rail [m]	8.6	2.1	0.7	0.9	0.9	1.3	2.9
Avg. Stride Freq. [Hz]	2.0	2.1	2.1	2.1	2.1	2.1	2.1
Avg. Stride Length [m]	5.7	8.1	8.0	8.0	7.9	7.7	7.9



600m

400m

500m

300m

200m

700m

Report Created: Sat 5 November 2022 21:12 GMT+10

1100m

1000m

900m

800m

[] Ranking at each section and finish

-:--- No data available at this section

1200m

NA No data available



0m

Page 8/10

100m



Horse/Jockey Name	Witness Attack
Final Rank	7
Fastest Section Time (Section)	0:08.37 (Overall)
Top Speed [km/h] (Section)	63.0 (1200m)
Race State	Finished



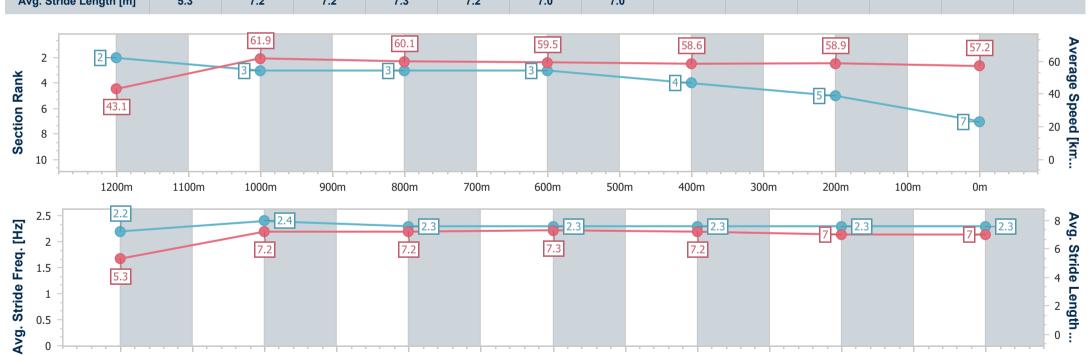
Race 6: TAYLOR BUILDING GROUP Maiden Handicap - 1300m



05 November 2022 - 20:38

Track Rating: Good 4, Weather: Fine, Rail Position: True Entire Course.

Section	Overall	1200m	1000m	800m	600m	400m	200m
Section Times	1:21.58 [7] (0:08.37)	1:13.21 [2] (0:11.64)	1:01.57 [3] (0:12.00)	0:49.57 [3] (0:12.16)	0:37.41 [3] (0:12.45)	0:24.96 [4] (0:12.40)	0:12.56 [5] (0:12.56)
Average Speed [km/h]	43.1	61.9	60.1	59.5	58.6	58.9	57.2
Top Speed [km/h]	60.6	63.0	61.7	60.7	60.9	60.2	58.9
Avg. Dist. to Rail [m]	1.9	0.4	0.5	1.5	2.7	3.8	2.8
Avg. Stride Freq. [Hz]	2.2	2.4	2.3	2.3	2.3	2.3	2.3
Avg. Stride Length [m]	5.3	7.2	7.2	7.3	7.2	7.0	7.0



600m

400m

500m

300m

200m

700m

Report Created: Sat 5 November 2022 21:12 GMT+10

1100m

1000m

900m

800m

[] Ranking at each section and finish

-:--- No data available at this section

1200m

NA No data available



0m

Page 9/10

100m



Horse/Jockey Name Final Rank Fastest Section Time (Section) Top Speed [km/h] (Section) Race State Turf Edition 8 0:08.44 (Overall) 65.1 (1200m) Finished



Toowoomba QLD Professional

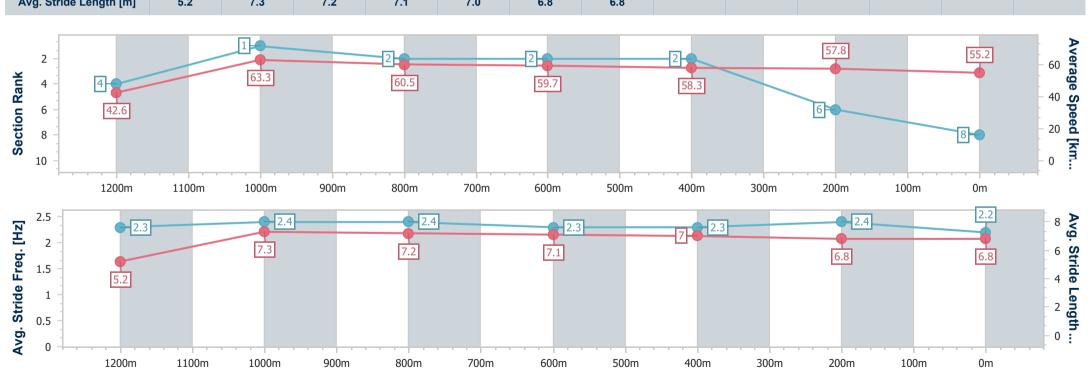
Race 6: TAYLOR BUILDING GROUP Maiden Handicap - 1300m



05 November 2022 - 20:38

Track Rating: Good 4, Weather: Fine, Rail Position: True Entire

Section	Overall	1200m	1000m	800m	600m	400m	200m
Section Times	1:22.10 [8] (0:08.44)	1:13.66 [4] (0:11.42)	1:02.24 [1] (0:11.94)	0:50.30 [2] (0:12.12)	0:38.18 [2] (0:12.55)	0:25.63 [2] (0:12.61)	0:13.02 [6] (0:13.02)
Average Speed [km/h]	42.6	63.3	60.5	59.7	58.3	57.8	55.2
Top Speed [km/h]	59.3	65.1	63.2	62.2	61.8	59.1	56.7
Avg. Dist. to Rail [m]	7.3	3.3	1.2	2.1	2.8	3.5	2.5
Avg. Stride Freq. [Hz]	2.3	2.4	2.4	2.3	2.3	2.4	2.2
Avg. Stride Length [m]	5.2	7.3	7.2	7.1	7.0	6.8	6.8



Report Created: Sat 5 November 2022 21:12 GMT+10

Page 10/10

Ranking at each section and finishNo data available at this section

