

## Race 1: The HW Litigation Race Day Class 1 Handicap - 900m



12 November 2022 - 12:20

Track Rating: Good 4, Weather: Showery, Rail Position: +3m 1800m-350m with a 3m cutaway; True in the Straight

Sectio Field 1		5				Overall 0:51.08 (0:07.79)	800m 0:43.29 (0:10.20)	600m 0:33.09 (0:10.28)	400m 0:22.81 (0:10.95)	200m 0:11.86 (0:11.86)		Last 600m 0:33.09	
Rank	TAB	B Horse/Jockey	Barrier	Top Speed [km/h]	Fastest Section						Margin		Distance Travelled [m]
1	3	GOSSIP TORQUE Anthony Allen	3	<b>72.4</b> 800m	<b>0:07.79</b> Overall	<b>0:51.08 [1]</b> (0:07.79)	<b>0:43.29 [1]</b> (0:10.20)	<b>0:33.09 [1]</b> (0:10.28)	<b>0:22.81 [1]</b> (0:10.95)	<b>0:11.86 [1]</b> (0:11.86)	0:51.08	0:33.09	
2	1	UNO MOON Troy See	2	<b>72.5</b> 800m	<b>0:08.02</b> Overall	<b>0:51.19 [2]</b> (0:08.02)	<b>0:43.17 [4]</b> (0:10.10)	<b>0:33.07 [3]</b> (0:10.40)	<b>0:22.67 [3]</b> (0:10.96)	<b>0:11.71 [3]</b> (0:11.71)	0.5L	0:33.07	+3
3	5	NICCI DE ROSA Robbie Fradd	6	<b>71.1</b> 800m	0:07.93 Overall	<b>0:51.45 [3]</b> (0:07.93)	<b>0:43.52 [2]</b> (0:10.34)	<b>0:33.18 [5]</b> (0:10.64)	<b>0:22.54 [5]</b> (0:10.88)	<b>0:11.66 [4]</b> (0:11.66)	2L	0:33.18	+7
4	7	ALBERT'S IN CHARGE Lani Allen	7	<b>73.7</b> 800m	0:08.00 Overall	<b>0:51.66 [4]</b> (0:08.00)	<b>0:43.66 [3]</b> (0:10.13)	<b>0:33.53 [2]</b> (0:10.28)	<b>0:23.25 [2]</b> (0:11.08)	<b>0:12.17 [2]</b> (0:12.17)	3L	0:33.53	+3
5	8	BEITSOO Sean Cormack	8	<b>70.8</b> 800m	0:08.16 Overall	<b>0:51.75 [5]</b> (0:08.16)	<b>0:43.59 [7]</b> (0:10.44)	<b>0:33.15 [7]</b> (0:10.61)	<b>0:22.54 [7]</b> (0:11.02)	<b>0:11.52</b> [7] (0:11.52)	3.5L	0:33.15	+4
6	6	THAT'LL BE THE DAY Olivia Kendal	1	<b>73.6</b> 800m	<b>0:08.03</b> Overall	<b>0:51.84 [6]</b> (0:08.03)	<b>0:43.81 [5]</b> (0:10.07)	<b>0:33.74 [4]</b> (0:10.53)	<b>0:23.21 [4]</b> (0:11.12)	<b>0:12.09 [5]</b> (0:12.09)	4L	0:33.74	+4
7	2	DREAMER'S GIFT Micheal Hellyer	4	<b>71.4</b> 800m	0:08.15 Overall	<b>0:51.85 [7]</b> (0:08.15)	<b>0:43.70 [6]</b> (0:10.24)	<b>0:33.46 [6]</b> (0:10.56)	<b>0:22.90 [6]</b> (0:11.20)	<b>0:11.70 [6]</b> (0:11.70)	4.1L	0:33.46	-1
8	4	MADE OF MONEY Nozi Tomizawa	5	<b>69.9</b> 800m	<b>0:08.60</b> Overall	<b>0:52.94 [8]</b> (0:08.60)	<b>0:44.34 [8]</b> (0:10.58)	<b>0:33.76 [8]</b> (0:10.85)	<b>0:22.91 [8]</b> (0:11.03)	<b>0:11.88 [8]</b> (0:11.88)	10.4L	0:33.76	+4

Report Created: Sat 12 November 2022 17:18 GMT (Note: Timing is based on position data)

[] Ranking at each section and finish .:-.- No data available at this section

No data available

NA

this section





# Race 2: The Frans Vandenbroek Memorial QTIS Two-Years-Old Maiden Handicap - 1200m

AOUIS PARK

HOME OF THE GOLD COAST
TURF CLUB & EVENT CENTRE

12 November 2022 - 12:55

Track Rating: Good 4, Weather: Showery, Rail Position: +3m 1800m-350m with a 3m cutaway; True in the Straight

Section Field		5				Overall 1:11.82 (0:14.16)	1000m 0:57.66 (0:11.13)	800m 0:46.53 (0:11.04)	600m 0:35.49 (0:11.53)	400m 0:23.96 (0:11.89)	200m 0:12.07 (0:12.07)		Last 600m 0:35.49	
Rank	TAB	B Horse/Jockey	Barrier	Top Speed [km/h]	Fastest Section							Margin		Distance Travelled [m]
1	6	MISHANI PERFECTION	7	66.9	0:11.07	1:11.82 [1]	0:57.57 [3]	0:46.24 [4]	0:35.17 [3]	0:23.70 [3]	0:11.93 [2]	1:11.82	0:35.17	
		Jag Guthmann-Chester		800m	800m	(0:14.25)	(0:11.33)	(0:11.07)	(0:11.47)	(0:11.77)	(0:11.93)			
2	7	MISHANI TWILIGHT	6	66.4	0:11.16	1:11.89 [2]	0:57.17 [7]	0:45.86 [7]	0:34.56 [6]	0:23.40 [5]	0:11.94 [3]	0.3L	0:34.56	+0
		Anthony Allen		800m	600m	(0:14.72)	(0:11.31)	(0:11.30)	(0:11.16)	(0:11.46)	(0:11.94)			
3	1	MISHANI AVIATOR	2	65.7	0:11.11	1:12.22 [3]	0:58.06 [1]	0:46.93 [1]	0:35.82 [1]	0:24.30 [1]	0:12.47 [1]	2.1L	0:35.82	-3
		Danny Peisley		Overall	800m	(0:14.16)	(0:11.13)	(0:11.11)	(0:11.52)	(0:11.83)	(0:12.47)			
4	3	FINAL APPEAL	1	67.1	0:11.16	1:13.34 [4]	0:59.02 [4]	0:47.85 [3]	0:36.69 [4]	0:25.15 [4]	0:13.04 [5]	8.6L	0:36.69	-5
		Vishan Venkaya		Overall	800m	(0:14.32)	(0:11.17)	(0:11.16)	(0:11.54)	(0:12.11)	(0:13.04)			
5	4	I AM THOR	5	66.5	0:11.03	1:13.40 [5]	0:59.22 [2]	0:48.10 [2]	0:37.07 [2]	0:25.54 [2]	0:13.46 [4]	8.8L	0:37.07	-1
		Rikki Jamieson		Overall	800m	(0:14.18)	(0:11.12)	(0:11.03)	(0:11.53)	(0:12.08)	(0:13.46)			
6	5	MISHANI VALOUR	3	64.1	0:11.27	1:13.72 [6]	0:59.04 [6]	0:47.77 [6]	0:36.37 [7]	0:24.59 [7]	0:12.41 [6]	10.6L	0:36.37	-4
		Jackson Murphy		1000m	1000m	(0:14.68)	(0:11.27)	(0:11.40)	(0:11.78)	(0:12.18)	(0:12.41)			
7	2	MISHANI PROMISE	4	64.8	0:11.35	1:13.74 [7]	0:59.38 [5]	0:47.91 [5]	0:36.56 [5]	0:24.73 [6]	0:12.37 [7]	10.7L	0:36.56	-2
		Luke Dittman		1000m	800m	(0:14.36)	(0:11.47)	(0:11.35)	(0:11.83)	(0:12.36)	(0:12.37)			

Report Created: Sat 12 November 2022 17:18 GMT (Note: Timing is based on position data)

[] Ranking at each section and finish
---- No data available at this section

NA

No data available at this section No data available





## Race 3: The George Webber Memorial Maiden Handicap - 1700m



12 November 2022 - 13:31

Track Rating: Good 4, Weather: Showery, Rail Position: +3m 1800m-350m with a 3m cutaway; True in the Straight

Section Field		5				Overall 1:44.00 (0:09.23)	1600m 1:34.77 (0:11.56)	1400m 1:23.21 (0:11.60)	1200m 1:11.61 (0:11.57)	1000m 1:00.04 (0:12.21)	800m 0:47.83 (0:11.66)	600m 0:36.17 (0:11.71)	Last 600m 0:36.17	
Rank	TAB	B Horse/Jockey	Barrier	Top Speed [km/h]	Fastest Section									Distance Travelled [m]
1	2	ISOMETRIC Luke Dittman	3	<b>65.2</b> 600m	0:09.39 Overall	<b>1:44.00 [1]</b> (0:09.39)	<b>1:34.61 [5]</b> (0:11.78)	<b>1:22.83 [4]</b> (0:11.72)	<b>1:11.11 [5]</b> (0:11.58)	<b>0:59.53 [5]</b> (0:12.03)	<b>0:47.50 [5]</b> (0:11.64)	<b>0:35.86 [5]</b> (0:11.52)	0:35.86	
2	9	LA BREA Robbie Fradd	7	<b>65.0</b> 1400m	<b>0:09.23</b> Overall	<b>1:44.06 [2]</b> (0:09.23)	<b>1:34.83 [2]</b> (0:11.78)	<b>1:23.05 [3]</b> (0:11.38)	<b>1:11.67 [1]</b> (0:11.57)	<b>1:00.10 [1]</b> (0:12.21)	<b>0:47.89 [1]</b> (0:11.66)	<b>0:36.23 [1]</b> (0:11.71)	0:36.23	+6
3	7	WILLNOTQUIT Nathan Thomas	5	<b>63.5</b> 800m	0:09.24 Overall	<b>1:44.29 [3]</b> (0:09.24)	<b>1:35.05 [1]</b> (0:11.63)	<b>1:23.42 [2]</b> (0:11.69)	<b>1:11.73 [2]</b> (0:11.74)	<b>0:59.99 [3]</b> (0:12.18)	<b>0:47.81 [4]</b> (0:11.66)	<b>0:36.15 [3]</b> (0:11.77)	0:36.15	+0
4	5	BRAMBLE BAY Lani Allen	1	<b>64.1</b> 600m	0:09.62 Overall	<b>1:44.40 [4]</b> (0:09.62)	<b>1:34.78 [6]</b> (0:11.89)	<b>1:22.89 [7]</b> (0:11.95)	<b>1:10.94 [9]</b> (0:11.54)	<b>0:59.40 [9]</b> (0:12.12)	<b>0:47.28 [9]</b> (0:11.66)	<b>0:35.62 [9]</b> (0:11.56)	0:35.62	+0
5	1	GLEN MASSEY Anthony Allen	10	<b>63.8</b> 1200m	0:09.70 Overall	<b>1:44.61 [5]</b> (0:09.70)	<b>1:34.91 [7]</b> (0:11.65)	<b>1:23.26 [6]</b> (0:11.72)	<b>1:11.54 [6]</b> (0:11.48)	<b>1:00.06 [6]</b> (0:12.07)	<b>0:47.99 [6]</b> (0:11.74)	<b>0:36.25 [6]</b> (0:11.80)	0:36.25	+6
6	8	CRYSTALLIZATION Rikki Jamieson	6	<b>64.4</b> 600m	<b>0:09.24</b> Overall	<b>1:44.75 [6]</b> (0:09.24)	<b>1:35.51 [3]</b> (0:11.55)	<b>1:23.96 [1]</b> (0:11.74)	<b>1:12.22 [3]</b> (0:11.57)	<b>1:00.65 [2]</b> (0:12.20)	<b>0:48.45 [2]</b> (0:11.65)	<b>0:36.80 [2]</b> (0:11.73)	0:36.80	+10
7	10	THE WOLVERINE Yvette Lewis	12	<b>64.0</b> 1600m	<b>0:09.73</b> Overall	<b>1:44.77 [7]</b> (0:09.73)	<b>1:35.04 [8]</b> (0:11.85)	<b>1:23.19 [8]</b> (0:11.65)	<b>1:11.54 [7]</b> (0:11.51)	<b>1:00.03 [7]</b> (0:12.07)	<b>0:47.96 [7]</b> (0:11.72)	<b>0:36.24 [7]</b> (0:11.67)	0:36.24	+7
8	3	RUFUS WINRIGHT Martin Harley	9	<b>64.0</b> 1400m	<b>0:09.30</b> Overall	<b>1:45.17 [8]</b> (0:09.30)	<b>1:35.87 [4]</b> (0:11.87)	<b>1:24.00 [5]</b> (0:11.68)	<b>1:12.32 [4]</b> (0:11.54)	<b>1:00.78 [4]</b> (0:11.95)	<b>0:48.83 [3]</b> (0:11.67)	<b>0:37.16 [4]</b> (0:11.77)	0:37.16	+9
9	4	TIGER LENY Sean Cormack	8	<b>64.1</b> 600m	0:09.84 Overall	<b>1:45.19 [9]</b> (0:09.84)	<b>1:35.35 [9]</b> (0:11.82)	<b>1:23.53 [9]</b> (0:11.78)	<b>1:11.75 [8]</b> (0:11.50)	<b>1:00.25 [8]</b> (0:12.07)	<b>0:48.18 [8]</b> (0:11.75)	<b>0:36.43 [8]</b> (0:11.55)	0:36.43	+6

Scratched: Loveulikealovesong (#6), Destination Sydney (#11), Nirvana Ninja (#12), Burn The Boats (#13)

Report Created: Sat 12 November 2022 17:18 GMT (Note: Timing is based on position data)

[] Ranking at each section and finish .:-..- No data available at this section

NA No data available





## Race 3: The George Webber Memorial Maiden Handicap - 1700m



12 November 2022 - 13:31

Track Rating: Good 4, Weather: Showery, Rail Position: +3m 1800m-350m with a 3m cutaway; True in the Straight

Sectio		S				400m 0:24.46 (0:12.01)	200m 0:12.45 (0:12.45)		Last 600m 0:36.17	
Rank	TAE	3 Horse/Jockey	Barrier	Top Speed [km/h]	Fastest Section			Margin		Distance Travelled [m]
1	2	ISOMETRIC Luke Dittman	3	<b>65.2</b> 600m	0:09.39 Overall	<b>0:24.34 [1]</b> (0:12.00)	<b>0:12.34 [1]</b> (0:12.34)	1:44.00	0:35.86	
2	9	LA BREA Robbie Fradd	7	<b>65.0</b> 1400m	<b>0:09.23</b> Overall	<b>0:24.52 [2]</b> (0:12.01)	<b>0:12.51 [2]</b> (0:12.51)	0.2L	0:36.23	+6
3	7	WILLNOTQUIT Nathan Thomas	5	<b>63.5</b> 800m	0:09.24 Overall	<b>0:24.38 [4]</b> (0:12.16)	<b>0:12.22 [4]</b> (0:12.22)	1.5L	0:36.15	+0
4	5	BRAMBLE BAY Lani Allen	1	<b>64.1</b> 600m	0:09.62 Overall	<b>0:24.06 [9]</b> (0:11.96)	<b>0:12.10 [9]</b> (0:12.10)	2L	0:35.62	+0
5	1	GLEN MASSEY Anthony Allen	10	<b>63.8</b> 1200m	0:09.70 Overall	<b>0:24.45 [8]</b> (0:12.03)	<b>0:12.42 [8]</b> (0:12.42)	3.3L	0:36.25	+6
6	8	CRYSTALLIZATION Rikki Jamieson	6	<b>64.4</b> 600m	0:09.24 Overall	<b>0:25.07 [3]</b> (0:12.20)	<b>0:12.87 [3]</b> (0:12.87)	4.1L	0:36.80	+10
7	10	THE WOLVERINE Yvette Lewis	12	<b>64.0</b> 1600m	0:09.73 Overall	<b>0:24.57 [6]</b> (0:12.15)	<b>0:12.42 [6]</b> (0:12.42)	4.2L	0:36.24	+7
8	3	RUFUS WINRIGHT Martin Harley	9	<b>64.0</b> 1400m	0:09.30 Overall	<b>0:25.39 [5]</b> (0:12.33)	<b>0:13.06 [5]</b> (0:13.06)	6.5L	0:37.16	+9
9	4	TIGER LENY Sean Cormack	8	<b>64.1</b> 600m	<b>0:09.84</b> Overall	<b>0:24.88 [7]</b> (0:12.04)	<b>0:12.84 [7]</b> (0:12.84)	6.6L	0:36.43	+6

Scratched: Loveulikealovesong (#6), Destination Sydney (#11), Nirvana Ninja (#12), Burn The Boats (#13)

Report Created: Sat 12 November 2022 17:18 GMT (Note: Timing is based on position data)

[] Ranking at each section and finish .:-..- No data available at this section

NA No data available





## Race 4: The Meg Daniel & Prue Webber BM68 Handicap - 1700m



12 November 2022 - 14:09

Track Rating: Good 4, Weather: Showery, Rail Position: +3m 1800m-350m with a 3m cutaway; True in the Straight

Section Field		s				Overall 1:42.82 (0:09.45)	1600m 1:33.37 (0:11.43)	1400m 1:21.94 (0:11.43)	1200m 1:10.51 (0:11.57)	1000m 0:58.94 (0:11.53)	800m 0:47.41 (0:11.47)	600m 0:35.94 (0:11.50)	Last 600m 0:35.94	
Rank	TAE	B Horse/Jockey	Barrier	Top Speed [km/h]	Fastest Section									Distance Travelled [m]
1	1	OUR REBEL Micheal Hellyer	4	<b>64.7</b> 1600m	<b>0:09.78</b> Overall	<b>1:42.82 [1]</b> (0:09.78)	<b>1:33.04 [5]</b> (0:11.64)	<b>1:21.40 [5]</b> (0:11.31)	<b>1:10.09 [4]</b> (0:11.57)	<b>0:58.52 [5]</b> (0:11.53)	<b>0:46.99 [5]</b> (0:11.49)	<b>0:35.50 [5]</b> (0:11.53)	0:35.50	
2	5	LOOKS LIKE Anthony Allen	8	<b>66.2</b> 1600m	<b>0:09.45</b> Overall	<b>1:42.93 [2]</b> (0:09.45)	<b>1:33.48 [1]</b> (0:11.43)	<b>1:22.05 [1]</b> (0:11.43)	<b>1:10.62 [1]</b> (0:11.57)	<b>0:59.05 [1]</b> (0:11.53)	<b>0:47.52 [1]</b> (0:11.47)	<b>0:36.05 [1]</b> (0:11.50)	0:36.05	-2
3	6	CIRCLING Karl Zechner	3	<b>64.8</b> 1600m	0:09.61 Overall	<b>1:42.94 [3]</b> (0:09.61)	<b>1:33.33 [4]</b> (0:11.66)	<b>1:21.67 [4]</b> (0:11.48)	<b>1:10.19 [5]</b> (0:11.39)	<b>0:58.80 [3]</b> (0:11.56)	<b>0:47.24 [4]</b> (0:11.44)	<b>0:35.80 [3]</b> (0:11.51)	0:35.80	+2
4	2	BETTER ETHICS Robbie Fradd	2	<b>64.9</b> 1400m	<b>0:09.51</b> Overall	<b>1:42.99 [4]</b> (0:09.51)	<b>1:33.48 [2]</b> (0:11.48)	<b>1:22.00 [2]</b> (0:11.58)	<b>1:10.42 [2]</b> (0:11.58)	<b>0:58.84 [4]</b> (0:11.56)	<b>0:47.28 [3]</b> (0:11.44)	<b>0:35.84 [4]</b> (0:11.50)	0:35.84	-5
5	4	SAVAHEAT  Jon Grisedale	7	<b>65.7</b> 1600m	0:10.35 Overall	<b>1:43.14 [5]</b> (0:10.35)	<b>1:32.79 [7]</b> (0:11.60)	<b>1:21.19 [7]</b> (0:11.15)	<b>1:10.04 [7]</b> (0:11.48)	<b>0:58.56 [6]</b> (0:11.53)	<b>0:47.03 [7]</b> (0:11.49)	<b>0:35.54 [6]</b> (0:11.55)	0:35.54	-3
6	3	GO DARCY Danny Peisley	6	<b>64.4</b> 1200m	<b>0:09.54</b> Overall	<b>1:43.55 [6]</b> (0:09.54)	<b>1:34.01 [3]</b> (0:11.57)	<b>1:22.44 [3]</b> (0:11.47)	<b>1:10.97 [3]</b> (0:11.40)	<b>0:59.57 [2]</b> (0:11.52)	<b>0:48.05 [2]</b> (0:11.41)	<b>0:36.64 [2]</b> (0:11.58)	0:36.64	-3
7	8	SIDEWALK Sean Cormack	5	<b>65.9</b> 1400m	<b>0:09.95</b> Overall	<b>1:44.58 [7]</b> (0:09.95)	<b>1:34.63 [6]</b> (0:11.83)	<b>1:22.80 [6]</b> (0:11.26)	<b>1:11.54 [6]</b> (0:11.53)	<b>1:00.01 [6]</b> (0:11.51)	<b>0:48.50 [6]</b> (0:11.54)	<b>0:36.96 [7]</b> (0:11.69)	0:36.96	+3

Scratched: Tuki Twelve (#7)

NA

Report Created: Sat 12 November 2022 17:18 GMT (Note: Timing is based on position data)

[] Ranking at each section and finish .:-..- No data available at this section

No data available





## Race 4: The Meg Daniel & Prue Webber BM68 Handicap - 1700m



12 November 2022 - 14:09

Track Rating: Good 4, Weather: Showery, Rail Position: +3m 1800m-350m with a 3m cutaway; True in the Straight

Section Field		<b>;</b>				400m 0:24.44 (0:11.99)	200m 0:12.45 (0:12.45)		Last 600m 0:35.94	1
Rank	TAB	Horse/Jockey	Barrier	Top Speed [km/h]	Fastest Section			Margin		Distance Travelled [m]
1	1	OUR REBEL Micheal Hellyer	4	<b>64.7</b> 1600m	<b>0:09.78</b> Overall	<b>0:23.97 [5]</b> (0:11.62)	<b>0:12.35 [3]</b> (0:12.35)	1:42.82	0:35.50	
2	5	LOOKS LIKE Anthony Allen	8	<b>66.2</b> 1600m	<b>0:09.45</b> Overall	<b>0:24.55 [1]</b> (0:11.99)	<b>0:12.56 [1]</b> (0:12.56)	0.5L	0:36.05	-2
3	6	CIRCLING Karl Zechner	3	<b>64.8</b> 1600m	0:09.61 Overall	<b>0:24.29 [4]</b> (0:11.83)	<b>0:12.46 [4]</b> (0:12.46)	0.6L	0:35.80	+2
4	2	BETTER ETHICS Robbie Fradd	2	<b>64.9</b> 1400m	0:09.51 Overall	<b>0:24.34 [3]</b> (0:11.83)	<b>0:12.51 [2]</b> (0:12.51)	0.8L	0:35.84	-5
5	4	SAVAHEAT  Jon Grisedale	7	<b>65.7</b> 1600m	0:10.35 Overall	<b>0:23.99 [6]</b> (0:11.74)	<b>0:12.25 [6]</b> (0:12.25)	1.6L	0:35.54	-3
6	3	GO DARCY Danny Peisley	6	<b>64.4</b> 1200m	<b>0:09.54</b> Overall	<b>0:25.06 [2]</b> (0:12.17)	<b>0:12.89 [5]</b> (0:12.89)	3.9L	0:36.64	-3
7	8	SIDEWALK Sean Cormack	5	<b>65.9</b> 1400m	0:09.95 Overall	<b>0:25.27 [7]</b> (0:12.11)	<b>0:13.16 [7]</b> (0:13.16)	9.9L	0:36.96	+3

Scratched: Tuki Twelve (#7)

NA

Report Created: Sat 12 November 2022 17:18 GMT (Note: Timing is based on position data)

[] Ranking at each section and finish .:-..- No data available at this section

No data available

SCN Saddle cloth number

DNF Did not finishDNT Did not track





## Race 5: The HW Litigation Minions Class 2 Plate - 1200m

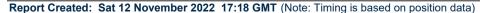


12 November 2022 - 14:49

Track Rating: Good 4, Weather: Showery, Rail Position: +3m 1800m-350m with a 3m cutaway; True in the Straight

Section Field		s				Overall 1:10.25 (0:14.23)	1000m 0:56.02 (0:11.40)	800m 0:44.62 (0:11.16)	600m 0:33.46 (0:11.13)	400m 0:22.33 (0:10.83)	200m 0:11.50 (0:11.50)		Last 600m 0:33.46	
Rank	TAE	3 Horse/Jockey	Barrier	Top Speed [km/h]	Fastest Section							Margin		Distance Travelled [m]
1	6	ORPHAN'S TRUST Anthony Allen	4	<b>67.5</b> 400m	<b>0:10.83</b> 400m	<b>1:10.25 [1]</b> (0:14.36)	<b>0:55.89 [2]</b> (0:11.39)	<b>0:44.50 [2]</b> (0:11.12)	<b>0:33.38 [2]</b> (0:11.05)	<b>0:22.33 [2]</b> (0:10.83)	<b>0:11.50 [1]</b> (0:11.50)	1:10.25	0:33.38	
2	4	MIDNIGHT RAMBLER Micheal Hellyer	2	<b>66.8</b> 400m	<b>0:10.97</b> 400m	<b>1:10.49 [2]</b> (0:14.23)	<b>0:56.26 [1]</b> (0:11.40)	<b>0:44.86 [1]</b> (0:11.16)	<b>0:33.70 [1]</b> (0:11.13)	<b>0:22.57 [1]</b> (0:10.97)	<b>0:11.60 [2]</b> (0:11.60)	1.3L	0:33.70	-1
3	3	LOCH LOMOND Robbie Fradd	7	<b>66.1</b> 800m	<b>0:11.07</b> 800m	<b>1:11.11 [3]</b> (0:14.44)	<b>0:56.67 [4]</b> (0:11.46)	<b>0:45.21 [4]</b> (0:11.07)	<b>0:34.14 [3]</b> (0:11.23)	<b>0:22.91 [3]</b> (0:11.16)	<b>0:11.75 [3]</b> (0:11.75)	4.8L	0:34.14	+6
4	2	KOBESTAR Luke Dittman	6	66.0 Overall	<b>0:11.11</b> 600m	<b>1:11.17 [4]</b> (0:14.57)	<b>0:56.60 [5]</b> (0:11.41)	<b>0:45.19 [5]</b> (0:11.15)	<b>0:34.04 [5]</b> (0:11.11)	<b>0:22.93 [5]</b> (0:11.20)	<b>0:11.73 [4]</b> (0:11.73)	5.1L	0:34.04	+0
5	5	WITHOUT CHOICE Vishan Venkaya	1	<b>65.3</b> 800m	<b>0:11.12</b> 800m	<b>1:12.45 [5]</b> (0:14.39)	<b>0:58.06 [3]</b> (0:11.50)	<b>0:46.56 [3]</b> (0:11.12)	<b>0:35.44 [4]</b> (0:11.27)	<b>0:24.17 [4]</b> (0:11.55)	<b>0:12.62 [5]</b> (0:12.62)	12.6L	0:35.44	+0

Scratched: Halfahope (#1), Sebring Girl (#7)







## Race 6: The HW Litigation 20th Anniversary 0 - 58 Handicap - 1350m



12 November 2022 - 15:30

Track Rating: Good 4, Weather: Showery, Rail Position: +3m 1800m-350m with a 3m cutaway; True in the Straight

Section Field						Overall 1:17.51 (0:09.71)	1200m 1:07.80 (0:10.79)	1000m 0:57.01 (0:11.27)	800m 0:45.74 (0:11.22)	600m 0:34.52 (0:11.36)	400m 0:23.16 (0:11.41)	Last 600m 0:34.52	
Rank	TAB	Horse/Jockey	Barrier	Top Speed [km/h]	Fastest Section								Distance Travelled [m]
1	6	PERNELL Karl Zechner	5	<b>67.1</b> 400m	<b>0:10.15</b> Overall	<b>1:17.51 [1]</b> (0:10.15)	<b>1:07.36 [8]</b> (0:11.05)	<b>0:56.31 [8]</b> (0:11.32)	<b>0:44.99 [9]</b> (0:11.16)	<b>0:33.83 [8]</b> (0:11.23)	<b>0:22.60 [7]</b> (0:11.06)	0:33.83	
2	7	ENTERPRISE BELLA Robbie Fradd	2	<b>67.3</b> 1200m	<b>0:10.31</b> Overall	<b>1:17.95 [2]</b> (0:10.31)	<b>1:07.64 [9]</b> (0:10.92)	<b>0:56.72 [9]</b> (0:11.32)	<b>0:45.40 [8]</b> (0:11.22)	<b>0:34.18 [9]</b> (0:11.32)	<b>0:22.86 [8]</b> (0:11.22)	0:34.18	-3
3	9	WORLD CHARMER  Jason Taylor	8	<b>68.8</b> 1200m	0:09.71 Overall	<b>1:17.99 [3]</b> (0:09.71)	<b>1:08.28 [2]</b> (0:10.79)	<b>0:57.49 [1]</b> (0:11.27)	<b>0:46.22 [1]</b> (0:11.22)	<b>0:35.00 [1]</b> (0:11.36)	<b>0:23.64 [1]</b> (0:11.41)	0:35.00	-8
4	2	METAL ROCK Luke Dittman	7	<b>67.4</b> 1200m	0:09.84 Overall	<b>1:18.08 [4]</b> (0:09.84)	<b>1:08.24 [3]</b> (0:10.89)	<b>0:57.35 [2]</b> (0:11.24)	<b>0:46.11 [2]</b> (0:11.16)	<b>0:34.95 [2]</b> (0:11.43)	<b>0:23.52 [2]</b> (0:11.48)	0:34.95	-8
5	8	KASEAR	11	66.5	0:10.10	1:18.26 [5]	1:08.16 [7]	0:57.16 [7]	0:45.89 [7]	0:34.71 [6]	0:23.40 [5]	0:34.71	+0
6	4	Micheal Hellyer  EARLY THOUGHTS	4	1200m 66.6	Overall 0:10.01	(0:10.10) 1:18.34 [6]	(0:11.00) 1:08.33 [6]	(0:11.27) <b>0:57.32 [6]</b>	(0:11.18) <b>0:46.03 [5]</b>	(0:11.31) <b>0:34.86 [5]</b>	(0:11.41) 0:23.40 [6]	0:34.86	-5
7	3	Anthony Allen  VANTASTIC	3	1200m <b>66.5</b>	Overall <b>0:10.45</b>	(0:10.01) 1:18.38 [7]	(0:11.01) 1:07.93 [10]	(0:11.29) <b>0:56.83 [10]</b>	(0:11.17) 0:45.53 [11]	(0:11.46) 0:34.40 [10]	(0:11.50) <b>0:23.21 [10]</b>	0:34.40	-7
		Sean Cormack		1000m	Overall	(0:10.45)	(0:11.10)	(0:11.30)	(0:11.13)	(0:11.19)	(0:11.36)		
8	5	FORMULA EXCEL Yvette Lewis	1	<b>65.7</b> 1000m	<b>0:09.88</b> Overall	<b>1:18.58 [8]</b> (0:09.88)	<b>1:08.70 [5]</b> (0:11.09)	<b>0:57.61 [5]</b> (0:11.31)	<b>0:46.30 [6]</b> (0:11.26)	<b>0:35.04 [7]</b> (0:11.46)	<b>0:23.58 [9]</b> (0:11.42)	0:35.04	-8
9	10	SHOTGUN DIVA Troy See	6	<b>66.0</b> 1200m	0:09.71 Overall	<b>1:18.84 [9]</b> (0:09.71)	<b>1:09.13 [1]</b> (0:11.06)	<b>0:58.07 [3]</b> (0:11.34)	<b>0:46.73 [4]</b> (0:11.29)	<b>0:35.44 [4]</b> (0:11.40)	<b>0:24.04 [3]</b> (0:11.61)	0:35.44	-11
10	1	CHIEF COMMAND Paul Hammersley	10	<b>66.3</b> 1200m	0:10.45 Overall	<b>1:18.99 [10]</b> (0:10.45)	<b>1:08.54 [11]</b> (0:11.09)	<b>0:57.45 [11]</b> (0:11.24)	<b>0:46.21 [10]</b> (0:11.24)	<b>0:34.97 [11]</b> (0:11.31)	<b>0:23.66 [11]</b> (0:11.44)	0:34.97	-3

Report Created: Sat 12 November 2022 17:18 GMT (Note: Timing is based on position data)

[] Ranking at each section and finish .:-.- No data available at this section

NA No data available

SCN Saddle cloth number
DNF Did not finish

**DNF** Did not finish **DNT** Did not track



Page 8/15

## Track Rating: Good 4, Weather: Showery, Rail Position: +3m 1800m-350m with a 3m cutaway; True in the Straight

Section	Overall	1200m	1000m	800m	600m	400m	Last 600m
Field Times	1:17.51	1:07.80	0:57.01	0:45.74	0:34.52	0:23.16	0:34.52
	(0:09.71)	(0:10.79)	(0:11.27)	(0:11.22)	(0:11.36)	(0:11.41)	

Report Created: Sat 12 November 2022 17:18 GMT (Note: Timing is based on position data)

[]

NA

Ranking at each section and finish No data available at this section

No data available

**SCN** Saddle cloth number

DNF DNT Did not finish Did not track





## Race 6: The HW Litigation 20th Anniversary 0 - 58 Handicap - 1350m



12 November 2022 - 15:30

Track Rating: Good 4, Weather: Showery, Rail Position: +3m 1800m-350m with a 3m cutaway; True in the Straight

Section Field Time	es				Overall 1:17.51 (0:09.71)	1200m 1:07.80 (0:10.79)	1000m 0:57.01 (0:11.27)	800m 0:45.74 (0:11.22)	600m 0:34.52 (0:11.36)	400m 0:23.16 (0:11.41)	Last 600m 0:34.52	
Rank TA	B Horse/Jockey	Barrier	Top Speed [km/h]	Fastest Section								Distance Travelled [m]
11 11	SUBAYAI Jon Grisedale	9	<b>67.2</b> 1000m	<b>0:09.89</b> Overall	<b>1:19.08 [11]</b> (0:09.89)	<b>1:09.19 [4]</b> (0:11.02)	<b>0:58.17 [4]</b> (0:11.17)	<b>0:47.00 [3]</b> (0:11.33)	<b>0:35.67 [3]</b> (0:11.46)	<b>0:24.21 [4]</b> (0:11.72)	0:35.67	-1





NA

Ranking at each section and finish No data available at this section

No data available

SCN DNF Saddle cloth number

Did not finish Did not track



Page 10/15



## Race 6: The HW Litigation 20th Anniversary 0 - 58 Handicap - 1350m



12 November 2022 - 15:30

Track Rating: Good 4, Weather: Showery, Rail Position: +3m 1800m-350m with a 3m cutaway; True in the Straight

Section Field		:				200m 0:11.75 (0:11.75)		Last 600m 0:34.52	ı
Rank	TAB	Horse/Jockey	Barrier	Top Speed [km/h]	Fastest Section		Margin		Distance Travelled [m]
1	6	PERNELL Karl Zechner	5	<b>67.1</b> 400m	<b>0:10.15</b> Overall	<b>0:11.54 [2]</b> (0:11.54)	1:17.51	0:33.83	
2	7	ENTERPRISE BELLA Robbie Fradd	2	<b>67.3</b> 1200m	<b>0:10.31</b> Overall	<b>0:11.64 [5]</b> (0:11.64)	2.5L	0:34.18	-3
3	9	WORLD CHARMER Jason Taylor	8	<b>68.8</b> 1200m	0:09.71 Overall	<b>0:12.23 [1]</b> (0:12.23)	2.7L	0:35.00	-8
4	2	METAL ROCK Luke Dittman	7	<b>67.4</b> 1200m	0:09.84 Overall	<b>0:12.04 [3]</b> (0:12.04)	3.2L	0:34.95	-8
5	8	KASEAR Micheal Hellyer	11	<b>66.5</b> 1200m	0:10.10 Overall	<b>0:11.99 [4]</b> (0:11.99)	4.2L	0:34.71	+0
6	4	EARLY THOUGHTS Anthony Allen	4	<b>66.6</b> 1200m	<b>0:10.01</b> Overall	<b>0:11.90 [7]</b> (0:11.90)	4.6L	0:34.86	-5
7	3	VANTASTIC Sean Cormack	3	<b>66.5</b> 1000m	0:10.45 Overall	<b>0:11.85 [9]</b> (0:11.85)	4.8L	0:34.40	-7
8	5	FORMULA EXCEL Yvette Lewis	1	<b>65.7</b> 1000m	0:09.88 Overall	<b>0:12.16 [8]</b> (0:12.16)	5.8L	0:35.04	-8
9	10	SHOTGUN DIVA Troy See	6	<b>66.0</b> 1200m	0:09.71 Overall	<b>0:12.43 [6]</b> (0:12.43)	7.3L	0:35.44	-11
10	1	CHIEF COMMAND Paul Hammersley	10	<b>66.3</b> 1200m	<b>0:10.45</b> Overall	<b>0:12.22 [11]</b> (0:12.22)	8.1L	0:34.97	-3

Report Created: Sat 12 November 2022 17:18 GMT (Note: Timing is based on position data)

[] Ranking at each section and finish .:-.- No data available at this section

NA No data available



## Track Rating: Good 4, Weather: Showery, Rail Position: +3m 1800m-350m with a 3m cutaway; True in the Straight

 Section
 200m
 Last 600m

 Field Times
 0:11.75
 0:34.52

 (0:11.75)
 0:34.52

Report Created: Sat 12 November 2022 17:18 GMT (Note: Timing is based on position data)

[] Ranking at each section and finish-:--- No data available at this sectionNo data available





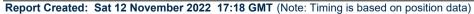
## Race 6: The HW Litigation 20th Anniversary 0 - 58 Handicap - 1350m

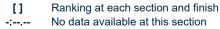


12 November 2022 - 15:30

Track Rating: Good 4, Weather: Showery, Rail Position: +3m 1800m-350m with a 3m cutaway; True in the Straight

Section Field	on Times	S				200m 0:11.75 (0:11.75)		Last 600m 0:34.52	
Rank	TAE	B Horse/Jockey	Barrier	Top Speed [km/h]	Fastest Section		Margin		Distance Travelled [m]
11	11	SUBAYAI Jon Grisedale	9	<b>67.2</b> 1000m	0:09.89 Overall	<b>0:12.49 [10]</b> (0:12.49)	8.6L	0:35.67	-1





No data available

NA





## Race 7: The Be Proactive BM65 Handicap - 1100m



12 November 2022 - 16:09

Track Rating: Good 4, Weather: Showery, Rail Position: +3m 1800m-350m with a 3m cutaway; True in the Straight

Section Field Times					Overall 1:03.73 (0:08.11)	1000m 0:55.62 (0:10.73)	800m 0:44.89 (0:10.69)	600m 0:34.20 (0:11.22)	400m 0:22.98 (0:11.29)	200m 0:11.69 (0:11.69)		Last 600m 0:34.20		
Rank	TAB	B Horse/Jockey	Barrier	Top Speed [km/h]	Fastest Section							Margin		Distance Travelled [m]
1	4	BOHO BEAUTY Sean Cormack	11	<b>70.0</b> 1000m	<b>0:08.19</b> Overall	<b>1:03.73 [1]</b> (0:08.19)	<b>0:55.54 [3]</b> (0:10.65)	<b>0:44.89 [1]</b> (0:10.69)	<b>0:34.20 [1]</b> (0:11.22)	<b>0:22.98 [1]</b> (0:11.29)	<b>0:11.69 [1]</b> (0:11.69)	1:03.73	0:34.20	
2	3	ALL STARS Jag Guthmann-Chester	5	<b>67.8</b> 1000m	<b>0:08.17</b> Overall	<b>1:04.04 [2]</b> (0:08.17)	<b>0:55.87 [2]</b> (0:10.80)	<b>0:45.07 [2]</b> (0:10.96)	<b>0:34.11 [2]</b> (0:11.07)	<b>0:23.04 [2]</b> (0:11.33)	<b>0:11.71 [3]</b> (0:11.71)	1.8L	0:34.11	-7
3	5	MYSTERIOUS ART	3	68.8	0:08.50	1:04.05 [3]	0:55.55 [6]	0:44.53 [7]	0:33.74 [6]	0:22.75 [4]	0:11.66 [4]	1.9L	0:33.74	-2
		Robbie Fradd		800m	Overall	(0:08.50)	(0:11.02)	(0:10.79)	(0:10.99)	(0:11.09)	(0:11.66)			
4	7	PREDICTABLE MISS	10	68.6	0:08.33	1:04.13 [4]	0:55.80 [4]	0:44.92 [4]	0:34.05 [3]	0:22.99 [3]	0:11.81 [2]	2.3L	0:34.05	-5
		Jon Grisedale		1000m	Overall	(0:08.33)	(0:10.88)	(0:10.87)	(0:11.06)	(0:11.18)	(0:11.81)			
5	10	LUCIFER'S REWARD	2	68.9	0:08.56	1:04.24 [5]	0:55.68 [7]	0:44.72 [6]	0:33.85 [5]	0:22.53 [6]	0:11.63 [5]	2.8L	0:33.85	-8
		Lani Allen		800m	Overall	(0:08.56)	(0:10.96)	(0:10.87)	(0:11.32)	(0:10.90)	(0:11.63)			
6	9	MASTER RED	7	68.8	0:08.72	1:04.49 [6]	0:55.77 [8]	0:44.92 [8]	0:34.11 [8]	0:22.88 [7]	0:11.89 [7]	4.3L	0:34.11	-3
		Jason Taylor		1000m	Overall	(0:08.72)	(0:10.85)	(0:10.81)	(0:11.23)	(0:10.99)	(0:11.89)			
7	6	ZA HIDDEN DRAGON	4	69.2	0:08.11	1:04.80 [7]	0:56.69 [1]	0:45.82 [3]	0:34.68 [4]	0:23.38 [5]	0:12.21 [6]	6.1L	0:34.68	-10
		Yvette Lewis		800m	Overall	(0:08.11)	(0:10.87)	(0:11.14)	(0:11.30)	(0:11.17)	(0:12.21)			
8	8	SIP IT SLOW	9	68.7	0:08.39	1:05.40 [8]	0:57.01 [5]	0:46.18 [5]	0:35.02 [7]	0:23.40 [8]	0:12.07 [8]	9.4L	0:35.02	-6
		Olivia Kendal		800m	Overall	(0:08.39)	(0:10.83)	(0:11.16)	(0:11.62)	(0:11.33)	(0:12.07)			

Scratched: Tanker (#1), Swan Island (#2), Controlocracy (#11)

Report Created: Sat 12 November 2022 17:18 GMT (Note: Timing is based on position data)

[] Ranking at each section and finish .:-..- No data available at this section

NA No data available





# Race 8: SUMMER CARNIVAL ON SALE SUMMER PROVINCIAL SPRINT SERIES - HEAT - BENCHMARK 70 Handicap - 1100m



12 November 2022 - 16:45

Track Rating: Good 4, Weather: Showery, Rail Position: +3m 1800m-350m with a 3m cutaway; True in the Straight

Section Field Times					Overall 1:03.52 (0:08.08)	1000m 0:55.44 (0:10.63)	800m 0:44.81 (0:10.58)	600m 0:34.23 (0:11.25)	400m 0:22.98 (0:11.20)	200m 0:11.78 (0:11.78)		Last 600m 0:34.23		
Rank	TAB	Horse/Jockey	Barrier	Top Speed [km/h]	Fastest Section							Margin		Distance Travelled [m]
1	6	COSSIE	11	72.2	0:08.08	1:03.52 [1]	0:55.44 [1]	0:44.81 [1]	0:34.23 [1]	0:22.98 [1]	0:11.78 [1]	1:03.52	0:34.23	
		Yvette Lewis		1000m	Overall	(0:08.08)	(0:10.63)	(0:10.58)	(0:11.25)	(0:11.20)	(0:11.78)			
2	7	WINTER RAIN	14	70.9	0:08.53	1:03.64 [2]	0:55.11 [7]	0:44.24 [6]	0:33.83 [5]	0:22.77 [5]	0:11.69 [3]	0.5L	0:33.83	+0
		Montanna Savva		800m	Overall	(0:08.53)	(0:10.87)	(0:10.41)	(0:11.06)	(0:11.08)	(0:11.69)			
3	1	ONE STRYKE	1	69.9	0:08.16	1:03.78 [3]	0:55.62 [2]	0:44.70 [3]	0:34.00 [4]	0:22.92 [4]	0:11.82 [4]	1.3L	0:34.00	-1
		Paul Hammersley		800m	Overall	(0:08.16)	(0:10.92)	(0:10.70)	(0:11.08)	(0:11.10)	(0:11.82)			
4	9	KNOCKKNEE	8	69.7	0:08.43	1:03.91 [4]	0:55.48 [6]	0:44.50 [7]	0:33.80 [8]	0:23.01 [7]	0:11.90 [5]	2.1L	0:33.80	-5
		Sean Cormack		1000m	Overall	(0:08.43)	(0:10.98)	(0:10.70)	(0:10.79)	(0:11.11)	(0:11.90)			
5	8	APPLE TART	10	71.1	0:09.10	1:04.04 [5]	0:54.94 [8]	0:44.42 [8]	0:33.95 [7]	0:23.07 [8]	0:11.83 [7]	2.9L	0:33.95	-5
		Anthony Allen		1000m	Overall	(0:09.10)	(0:10.52)	(0:10.47)	(0:10.88)	(0:11.24)	(0:11.83)			
6	5	SWAN ISLAND	4	69.4	0:08.28	1:04.14 [6]	0:55.86 [4]	0:44.88 [5]	0:34.27 [6]	0:23.26 [6]	0:12.05 [6]	3.4L	0:34.27	-3
		Olivia Kendal		800m	Overall	(0:08.28)	(0:10.98)	(0:10.61)	(0:11.01)	(0:11.21)	(0:12.05)			
7	4	KING OF THE DESERT	6	69.7	0:08.17	1:04.27 [7]	0:56.10 [3]	0:45.45 [2]	0:34.71 [2]	0:23.60 [2]	0:12.35 [2]	4.2L	0:34.71	-3
		Luke Dittman		1000m	Overall	(0:08.17)	(0:10.65)	(0:10.74)	(0:11.11)	(0:11.25)	(0:12.35)			
8	2	TANKER	7	70.6	0:08.31	1:04.57 [8]	0:56.26 [5]	0:45.44 [4]	0:34.90 [3]	0:23.80 [3]	0:12.25 [8]	5.7L	0:34.90	-1
		Robbie Fradd		800m	Overall	(0:08.31)	(0:10.82)	(0:10.54)	(0:11.10)	(0:11.55)	(0:12.25)			

Scratched: Abdicating (#3), Boho Beauty (#10), Predictable Miss (#11), Crack Of Doom (#12), Za Hidden Dragon (#13), Master Red (#14)

Report Created: Sat 12 November 2022 17:18 GMT (Note: Timing is based on position data)

[] Ranking at each section and finish .:-..- No data available at this section

NA No data available

