

Race 6: The HW Litigation 20th Anniversary 0 - 58 Handicap - 1350m



12 November 2022 - 15:30

Track Rating: Good 4, Weather: Showery, Rail Position: +3m 1800m-350m with a 3m cutaway; True in the Straight

Section Field						Overall 1:17.51 (0:09.71)	1200m 1:07.80 (0:10.79)	1000m 0:57.01 (0:11.27)	800m 0:45.74 (0:11.22)	600m 0:34.52 (0:11.36)	400m 0:23.16 (0:11.41)	Last 600m 0:34.52	
Rank	TAB	Horse/Jockey	Barrier	Top Speed [km/h]	Fastest Section								Distance Travelled [m]
1	6	PERNELL Karl Zechner	5	67.1 400m	0:10.15 Overall	1:17.51 [1] (0:10.15)	1:07.36 [8] (0:11.05)	0:56.31 [8] (0:11.32)	0:44.99 [9] (0:11.16)	0:33.83 [8] (0:11.23)	0:22.60 [7] (0:11.06)	0:33.83	
2	7	ENTERPRISE BELLA Robbie Fradd	2	67.3 1200m	0:10.31 Overall	1:17.95 [2] (0:10.31)	1:07.64 [9] (0:10.92)	0:56.72 [9] (0:11.32)	0:45.40 [8] (0:11.22)	0:34.18 [9] (0:11.32)	0:22.86 [8] (0:11.22)	0:34.18	-3
3	9	WORLD CHARMER Jason Taylor	8	68.8 1200m	0:09.71 Overall	1:17.99 [3] (0:09.71)	1:08.28 [2] (0:10.79)	0:57.49 [1] (0:11.27)	0:46.22 [1] (0:11.22)	0:35.00 [1] (0:11.36)	0:23.64 [1] (0:11.41)	0:35.00	-8
4	2	METAL ROCK Luke Dittman	7	67.4 1200m	0:09.84 Overall	1:18.08 [4] (0:09.84)	1:08.24 [3] (0:10.89)	0:57.35 [2] (0:11.24)	0:46.11 [2] (0:11.16)	0:34.95 [2] (0:11.43)	0:23.52 [2] (0:11.48)	0:34.95	-8
5	8	KASEAR	11	66.5	0:10.10	1:18.26 [5]	1:08.16 [7]	0:57.16 [7]	0:45.89 [7]	0:34.71 [6]	0:23.40 [5]	0:34.71	+0
6	4	Micheal Hellyer EARLY THOUGHTS	4	1200m 66.6	Overall 0:10.01	(0:10.10) 1:18.34 [6]	(0:11.00) 1:08.33 [6]	(0:11.27) 0:57.32 [6]	(0:11.18) 0:46.03 [5]	(0:11.31) 0:34.86 [5]	(0:11.41) 0:23.40 [6]	0:34.86	-5
Ů		Anthony Allen	•	1200m	Overall	(0:10.01)	(0:11.01)	(0:11.29)	(0:11.17)	(0:11.46)	(0:11.50)	0.000	·
7	3	VANTASTIC	3	66.5	0:10.45	1:18.38 [7]	1:07.93 [10]	0:56.83 [10]	0:45.53 [11]	0:34.40 [10]	0:23.21 [10]	0:34.40	-7
		Sean Cormack		1000m	Overall	(0:10.45)	(0:11.10)	(0:11.30)	(0:11.13)	(0:11.19)	(0:11.36)		
8	5	FORMULA EXCEL Yvette Lewis	1	65.7 1000m	0:09.88 Overall	1:18.58 [8] (0:09.88)	1:08.70 [5] (0:11.09)	0:57.61 [5] (0:11.31)	0:46.30 [6] (0:11.26)	0:35.04 [7] (0:11.46)	0:23.58 [9] (0:11.42)	0:35.04	-8
9	10	SHOTGUN DIVA	6	66.0	0:09.71	1:18.84 [9]	1:09.13 [1]	0:58.07 [3]	0:46.73 [4]	0:35.44 [4]	0:24.04 [3]	0:35.44	-11
		Troy See		1200m	Overall	(0:09.71)	(0:11.06)	(0:11.34)	(0:11.29)	(0:11.40)	(0:11.61)		
10	1	CHIEF COMMAND Paul Hammersley	10	66.3 1200m	0:10.45 Overall	1:18.99 [10] (0:10.45)	1:08.54 [11] (0:11.09)	0:57.45 [11] (0:11.24)	0:46.21 [10] (0:11.24)	0:34.97 [11] (0:11.31)	0:23.66 [11] (0:11.44)	0:34.97	-3

Report Created: Sat 12 November 2022 15:41 GMT (Note: Timing is based on position data)

[] Ranking at each section and finish .:-.- No data available at this section

NA No data available

SCN Saddle cloth number
DNF Did not finish
DNT Did not track



Track Rating: Good 4, Weather: Showery, Rail Position: +3m 1800m-350m with a 3m cutaway; True in the Straight

Section	Overall	1200m	1000m	800m	600m	400m	Last 600m
Field Times	1:17.51	1:07.80	0:57.01	0:45.74	0:34.52	0:23.16	0:34.52
	(0:09.71)	(0:10.79)	(0:11.27)	(0:11.22)	(0:11.36)	(0:11.41)	

Report Created: Sat 12 November 2022 15:41 GMT (Note: Timing is based on position data)

[] -:--.--NA Ranking at each section and finish No data available at this section

No data available

SCN Saddle cloth number

DNF DNT Did not finish Did not track





Race 6: The HW Litigation 20th Anniversary 0 - 58 Handicap - 1350m



12 November 2022 - 15:30

Track Rating: Good 4, Weather: Showery, Rail Position: +3m 1800m-350m with a 3m cutaway; True in the Straight

Section Field	on Times					Overall 1:17.51 (0:09.71)	1200m 1:07.80 (0:10.79)	1000m 0:57.01 (0:11.27)	800m 0:45.74 (0:11.22)	600m 0:34.52 (0:11.36)	400m 0:23.16 (0:11.41)	Last 600m 0:34.52	
Rank	TAB	Horse/Jockey	Barrier	Top Speed [km/h]	Fastest Section								Distance Travelled [m]
11	11	SUBAYAI Jon Grisedale	9	67.2 1000m	0:09.89 Overall	1:19.08 [11] (0:09.89)	1:09.19 [4] (0:11.02)	0:58.17 [4] (0:11.17)	0:47.00 [3] (0:11.33)	0:35.67 [3] (0:11.46)	0:24.21 [4] (0:11.72)	0:35.67	-1





Ranking at each section and finish No data available at this section

No data available

SCN DNF DNT

Saddle cloth number Did not finish Did not track





Race 6: The HW Litigation 20th Anniversary 0 - 58 Handicap - 1350m



12 November 2022 - 15:30

Track Rating: Good 4, Weather: Showery, Rail Position: +3m 1800m-350m with a 3m cutaway; True in the Straight

Section Field		;				200m 0:11.75 (0:11.75)			Last 600m 0:34.52	
Rank	TAB	Horse/Jockey	Barrier	Top Speed [km/h]	Fastest Section		Margin			Distance Travelled [m]
1	6	PERNELL Karl Zechner	5	67.1 400m	0:10.15 Overall	0:11.54 [2] (0:11.54)	1:17.51		0:33.83	
2	7	ENTERPRISE BELLA Robbie Fradd	2	67.3 1200m	0:10.31 Overall	0:11.64 [5] (0:11.64)	2.5L		0:34.18	-3
3	9	WORLD CHARMER Jason Taylor	8	68.8 1200m	0:09.71 Overall	0:12.23 [1] (0:12.23)	2.7L		0:35.00	-8
4	2	METAL ROCK Luke Dittman	7	67.4 1200m	0:09.84 Overall	0:12.04 [3] (0:12.04)	3.2L		0:34.95	-8
5	8	KASEAR Micheal Hellyer	11	66.5 1200m	0:10.10 Overall	0:11.99 [4] (0:11.99)	4.2L		0:34.71	+0
6	4	EARLY THOUGHTS Anthony Allen	4	66.6 1200m	0:10.01 Overall	0:11.90 [7] (0:11.90)	4.6L		0:34.86	-5
7	3	VANTASTIC Sean Cormack	3	66.5 1000m	0:10.45 Overall	0:11.85 [9] (0:11.85)	4.8L		0:34.40	-7
8	5	FORMULA EXCEL Yvette Lewis	1	65.7 1000m	0:09.88 Overall	0:12.16 [8] (0:12.16)	5.8L		0:35.04	-8
9	10	SHOTGUN DIVA Troy See	6	66.0 1200m	0:09.71 Overall	0:12.43 [6] (0:12.43)	7.3L		0:35.44	-11
10	1	CHIEF COMMAND Paul Hammersley	10	66.3 1200m	0:10.45 Overall	0:12.22 [11] (0:12.22)	8.1L		0:34.97	-3

Report Created: Sat 12 November 2022 15:41 GMT (Note: Timing is based on position data)

[] Ranking at each section and finish
-:--- No data available at this section

NA No data available

SCN Saddle cloth number
DNF Did not finish
DNT Did not track



Track Rating: Good 4, Weather: Showery, Rail Position: +3m 1800m-350m with a 3m cutaway; True in the Straight

 Section
 200m
 Last 600m

 Field Times
 0:11.75
 0:34.52

 (0:11.75)
 0:34.52

Report Created: Sat 12 November 2022 15:41 GMT (Note: Timing is based on position data)

[] Ranking at each section and finish-:--- No data available at this sectionNo data available

SCN Saddle cloth number
DNF Did not finish
DNT Did not track





Race 6: The HW Litigation 20th Anniversary 0 - 58 Handicap - 1350m



12 November 2022 - 15:30

Track Rating: Good 4, Weather: Showery, Rail Position: +3m 1800m-350m with a 3m cutaway; True in the Straight

	Section Field Times			200m 0:11.75 (0:11.75)		Last 600i 0:34.52	n		
Rank	TAE	3 Horse/Jockey	Barrier	Top Speed [km/h]	Fastest Section		Margin		Distance Travelled [m]
11	11	SUBAYAI Jon Grisedale	9	67.2 1000m	0:09.89 Overall	0:12.49 [10] (0:12.49)	8.6L	0:35.67	-1





NA

SCN Saddle cloth number DNF Did not finish Did not track DNT





Horse/Jockey Name	Pernell
Final Rank	1
Fastest Section Time (Section)	0:10.15 (Overall)
Top Speed [km/h] (Section)	67.1 (400m)
Page State	Einiched



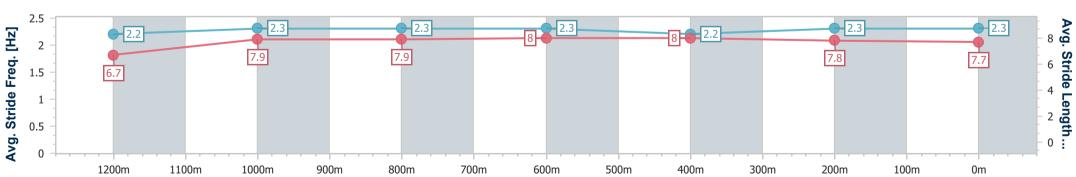
Race 6: The HW Litigation 20th Anniversary 0 - 58 Handicap - AQUIS PARK 1350m



12 November 2022 - 15:30

Track Rating: Good 4, Weather: Showery, Rail Position: +3m 1800m

Nace	Stato		imished							n cutaway; True i		3111 1000111	
Section	Overall	1200m	1000m	800m	600m	400m	200m						
Section Times	1:17.51 [1] (0:10.15)	1:07.36 [8] (0:11.05)	0:56.31 [8] (0:11.32)	0:44.99 [9] (0:11.16)	0:33.83 [8] (0:11.23)	0:22.60 [7] (0:11.06)	0:11.54 [2] (0:11.54)						
verage Speed [km/h]	53.1	65.3	64.0	64.8	64.7	65.5	62.3						
Top Speed [km/h]	63.6	66.9	66.1	65.4	66.3	67.1	64.8						
Avg. Dist. to Rail [m]	2.9	1.2	1.2	1.3	1.9	4.0	4.7						
vg. Stride Freq. [Hz]	2.2	2.3	2.3	2.3	2.2	2.3	2.3						
vg. Stride Length [m]	6.7	7.9	7.9	8.0	8.0	7.8	7.7						
0 3 6 9 12 1200m	1100m	65.3 1000m	900m	9 800m	700m	64.8 8	500m	7 400m	300m	2 65.5	100m	62.3 0m	- 80 - 60 - 40 - 20
2.5													
2.2		2.3		2.3		8 2.3	3	8 2.2	2	2.3		2.3] - 8



Report Created: Sat 12 November 2022 15:41 GMT+10

Ranking at each section and finish []

No data available at this section -:----

No data available NA



Page 7/17



Horse/Jockey Name	Enterprise Bella
Final Rank	2
Fastest Section Time (Section)	0:10.31 (Overall)
Top Speed [km/h] (Section)	67.3 (1200m)
Race State	Finished



Race 6: The HW Litigation 20th Anniversary 0 - 58 Handicap - AQUIS PARK 1350m



12 November 2022 - 15:30

Track Rating: Good 4, Weather: Showery, Rail Position: +3m 1800m -350m with a 3m cutaway; True in the Straight

									J W a J	· outurray, irao .	ano oa angin		
Section	Overall	1200m	1000m	800m	600m	400m	200m						
Section Times	1:17.95 [2] (0:10.31)	1:07.64 [9] (0:10.92)	0:56.72 [9] (0:11.32)	0:45.40 [8] (0:11.22)	0:34.18 [9] (0:11.32)	0:22.86 [8] (0:11.22)	0:11.64 [5] (0:11.64)						
Average Speed [km/h]	52.4	65.9	63.8	64.2	63.8	64.4	61.7						
Top Speed [km/h]	65.2	67.3	65.6	65.3	65.6	66.0	63.8						
Avg. Dist. to Rail [m]	1.2	0.2	0.4	0.4	0.6	4.1	7.7						
Avg. Stride Freq. [Hz]	2.2	2.4	2.4	2.4	2.4	2.5	2.4						
Avg. Stride Length [m]	6.6	7.5	7.4	7.4	7.4	7.3	7.1						
0 3 6 9 9		65.9		63.8		9		63.8		5		61.7	80 Average speed Km
1200m	1100m	1000m	900m	800m	700m	600m	500m	400m	300m	200m	100m	0m	
2.5 2 1.5 0.5		7.5		7.4		7.4	1	7.4		7.3		7.1	8 8 6 4 Length

600m

500m

400m

300m

200m

Report Created: Sat 12 November 2022 15:41 GMT+10

1100m

1000m

900m

800m

700m

[] Ranking at each section and finish

No data available at this section -(--,--

1200m

No data available NA



0m

Page 8/17



Horse/Jockey Name	World Charmer
Final Rank	3
Fastest Section Time (Section)	0:09.71 (Overall)
Top Speed [km/h] (Section)	68.8 (1200m)
Race State	Finished



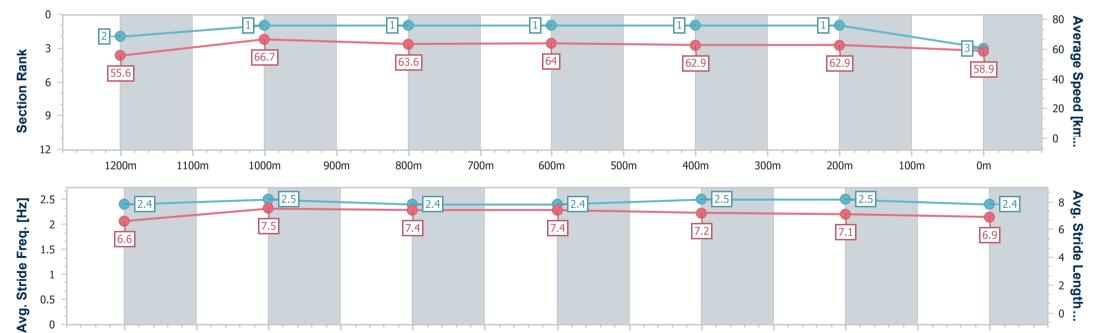
Race 6: The HW Litigation 20th Anniversary 0 - 58 Handicap - AQUIS PARK 1350m



12 November 2022 - 15:30

Track Rating: Good 4, Weather: Showery, Rail Position: +3m 1800m -350m with a 3m cutaway; True in the Straight

Section	Overall	1200m	1000m	800m	600m	400m	200m
Section Times	1:17.99 [3] (0:09.71)	1:08.28 [2] (0:10.79)	0:57.49 [1] (0:11.27)	0:46.22 [1] (0:11.22)	0:35.00 [1] (0:11.36)	0:23.64 [1] (0:11.41)	0:12.23 [1] (0:12.23)
Average Speed [km/h	55.6	66.7	63.6	64.0	62.9	62.9	58.9
Top Speed [km/h]	65.6	68.8	65.2	65.1	63.4	63.5	61.9
Avg. Dist. to Rail [m]	5.6	1.0	0.8	0.8	1.4	1.6	1.6
Avg. Stride Freq. [Hz	2.4	2.5	2.4	2.4	2.5	2.5	2.4
Avg. Stride Length [m] 6.6	7.5	7.4	7.4	7.2	7.1	6.9



600m

500m

400m

300m

200m

Report Created: Sat 12 November 2022 15:41 GMT+10

1100m

1000m

900m

800m

700m

[] Ranking at each section and finish

No data available at this section -0----

1200m

No data available NA



0m

Page 9/17



Horse/Jockey Name	Metal Rock
Final Rank	4
Fastest Section Time (Section)	0:09.84 (Overall)
Top Speed [km/h] (Section)	67.4 (1200m)
Race State	Finished



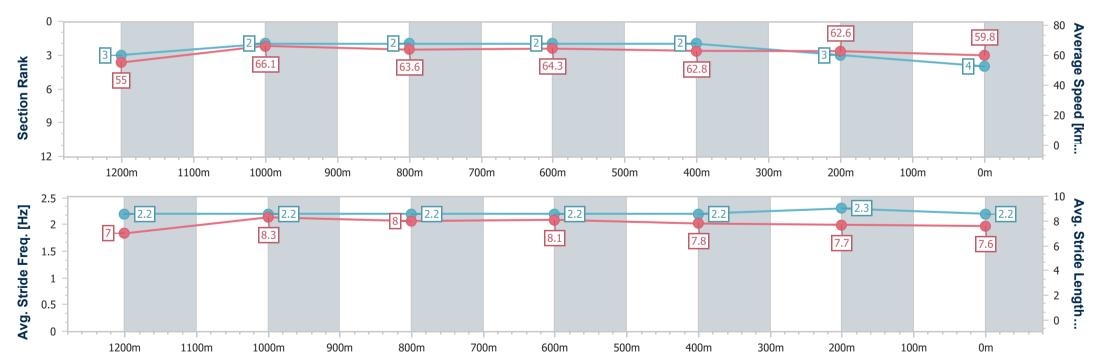
Race 6: The HW Litigation 20th Anniversary 0 - 58 Handicap - AQUIS PARK 1350m



12 November 2022 - 15:30

Track Rating: Good 4, Weather: Showery, Rail Position: +3m 1800m -350m with a 3m cutaway; True in the Straight

	Section	Overall	1200m	1000m	800m	600m	400m	200m	
	Section Times	1:18.08 [4] (0:09.84)	1:08.24 [3] (0:10.89)	0:57.35 [2] (0:11.24)	0:46.11 [2] (0:11.16)	0:34.95 [2] (0:11.43)	0:23.52 [2] (0:11.48)	0:12.04 [3] (0:12.04)	
Ave	erage Speed [km/h]	55.0	66.1	63.6	64.3	62.8	62.6	59.8	
T	Top Speed [km/h]	65.1	67.4	65.3	65.3	63.7	65.2	65.1	
Av	vg. Dist. to Rail [m]	2.0	1.5	1.2	0.7	0.3	0.6	3.6	
Av	g. Stride Freq. [Hz]	2.2	2.2	2.2	2.2	2.2	2.3	2.2	
Avg	g. Stride Length [m]	7.0	8.3	8.0	8.1	7.8	7.7	7.6	



Report Created: Sat 12 November 2022 15:41 GMT+10

[] Ranking at each section and finish

No data available at this section -0----

No data available NA



Page 10/17



Horse/Jockey Name	Kasear
Final Rank	5
Fastest Section Time (Section)	0:10.10 (Overall)
Top Speed [km/h] (Section)	66.5 (1200m)
Race State	Finished



Race 6: The HW Litigation 20th Anniversary 0 - 58 Handicap - AQUIS PARK 1350m



12 November 2022 - 15:30

Track Rating: Good 4, Weather: Showery, Rail Position: +3m 1800m -350m with a 3m cutaway; True in the Straight

									•		routaway, mao	iii tiio ottuigiit		
Section		Overall	1200m	1000m	800m	600m	400m	200m						
Section Times		18.26 [5] 0:10.10)	1:08.16 [7] (0:11.00)	0:57.16 [7] (0:11.27)	0:45.89 [7] (0:11.18)	0:34.71 [6] (0:11.31)	0:23.40 [5] (0:11.41)	0:11.99 [4] (0:11.99)						
Average Speed [kr	n/h]	53.5	65.5	64.7	64.7	63.9	63.2	60.0						
Top Speed [km/l	1]	62.9	66.5	65.9	65.5	65.8	64.9	64.2						
Avg. Dist. to Rail	[m]	8.6	2.6	2.5	1.1	0.7	1.2	4.9						
Avg. Stride Freq. [Hz]	2.2	2.3	2.3	2.3	2.3	2.4	2.3						
Avg. Stride Length	[m]	6.8	7.8	7.8	7.9	7.6	7.5	7.3						
0 3 - 53 6 - 7 - 9 12 - 120		1100m	7 1000m	900m	64.7 7 800m	700m	64.7 600m	500m	63.9 5	300m	63.2 4	100m	60 5	80 Average of the control of the con
2.5	2.2	TIOUII	7.8		7.8		7.9		7.6		7.5		7.3	8 9 6 1 de Length

600m

500m

400m

300m

200m

Report Created: Sat 12 November 2022 15:41 GMT+10

1100m

1000m

900m

800m

700m

[] Ranking at each section and finish

No data available at this section -(--,--

1200m

No data available NA



0m

Page 11/17



Horse/Jockey Name	Early Thoughts
Final Rank	6
Fastest Section Time (Section)	0:10.01 (Overall)
Top Speed [km/h] (Section)	66.6 (1200m)
Race State	Finished



Race 6: The HW Litigation 20th Anniversary 0 - 58 Handicap - AQUIS PARK 1350m



12 November 2022 - 15:30

Track Rating: Good 4, Weather: Showery, Rail Position: +3m 1800m -350m with a 3m cutaway; True in the Straight

										3,	3		
Section	Overall	1200m	1000m	800m	600m	400m	200m						
Section Times	1:18.34 [6] (0:10.01)	1:08.33 [6] (0:11.01)	0:57.32 [6] (0:11.29)	0:46.03 [5] (0:11.17)	0:34.86 [5] (0:11.46)	0:23.40 [6] (0:11.50)	0:11.90 [7] (0:11.90)						
Average Speed [km/h]	54.1	65.4	63.9	64.5	62.6	62.6	60.5						
Top Speed [km/h]	64.3	66.6	66.2	65.6	63.5	63.5	61.6						
Avg. Dist. to Rail [m]	2.3	0.5	0.6	0.4	0.7	1.0	2.4						
vg. Stride Freq. [Hz]	2.2	2.3	2.3	2.3	2.3	2.3	2.2						
/g. Stride Length [m]	6.8	7.7	7.6	7.9	7.7	7.7	7.6						
6 - 6 - 6 - 9 - 12		65.4		63.9		5		62.6		7		60.5	80 Average Speed [km
1200m 2.5 2 1.5 0.5 0.5	1100m	1000m	900m	800m	700m	600m 2.3 7.9	500m	400m 2.3 7.7	300m	200m	100m	0m 2.2 7.6	Avg. Stride Length

600m

500m

400m

300m

200m

Report Created: Sat 12 November 2022 15:41 GMT+10

1100m

1000m

900m

800m

700m

[] Ranking at each section and finish

No data available at this section -(--,--

1200m

No data available NA



0m

Page 12/17



Horse/Jockey Name	Vantastic
Final Rank	7
Fastest Section Time (Section)	0:10.45 (Overall)
Top Speed [km/h] (Section)	66.5 (1000m)
Race State	Finished



Race 6: The HW Litigation 20th Anniversary 0 - 58 Handicap - AQUIS PARK 1350m



12 November 2022 - 15:30

Track Rating: Good 4, Weather: Showery, Rail Position: +3m 1800m -350m with a 3m cutaway; True in the Straight

								•	Join With a On	i culaway, irue iii	the others		
Section	Overall	1200m	1000m	800m	600m	400m	200m						
Section Times	1:18.38 [7] (0:10.45)	1:07.93 [10] (0:11.10)	0:56.83 [10] (0:11.30)	0:45.53 [11] (0:11.13)	0:34.40 [10] (0:11.19)	0:23.21 [10] (0:11.36)	0:11.85 [9] (0:11.85)						
verage Speed [km/h]	51.8	64.8	63.9	64.4	63.8	63.4	60.7						
Top Speed [km/h]	64.5	66.0	66.5	65.7	64.5	64.4	62.6						
vg. Dist. to Rail [m]	1.9	0.2	0.3	0.8	1.4	0.7	3.5						
vg. Stride Freq. [Hz]	2.4	2.4	2.4	2.4	2.4	2.5	2.4						
/g. Stride Length [m]	6.1	7.4	7.5	7.5	7.2	7.2	7.2						
3 - 51.8 6 - 10 9 - 10		10		63.9		10		10		9		7	- 6 - 4 - 2 - 0
1200m	1100m	1000m	900m	800m	700m	600m	500m	400m	300m	200m	100m	0m	
2.5 - 2.4 2 - 1.5 - 6.1 1 - 0.5 -		7.4		7.5		7.5		7.2		7.2		7.2	
0 1200m	1100m	1000m	900m	800m	700m	600m	500m	400m	300m	200m	100m	0m	

Report Created: Sat 12 November 2022 15:41 GMT+10

[] Ranking at each section and finish

No data available at this section -:----

NA No data available



Page 13/17



Horse/Jockey Name	Formula Excel
Final Rank	8
Fastest Section Time (Section)	0:09.88 (Overall)
Top Speed [km/h] (Section)	65.7 (1000m)
Race State	Finished



Race 6: The HW Litigation 20th Anniversary 0 - 58 Handicap - AQUIS PARK 1350m



12 November 2022 - 15:30

Track Rating: Good 4, Weather: Showery, Rail Position: +3m 1800m -350m with a 3m cutaway; True in the Straight

								-	, o w.t a o	outunay, mao	alo oa algin		
Section	Overall	1200m	1000m	800m	600m	400m	200m						
Section Times	1:18.58 [8] (0:09.88)	1:08.70 [5] (0:11.09)	0:57.61 [5] (0:11.31)	0:46.30 [6] (0:11.26)	0:35.04 [7] (0:11.46)	0:23.58 [9] (0:11.42)	0:12.16 [8] (0:12.16)						
verage Speed [km/h]	54.6	64.9	63.3	64.0	62.4	62.9	59.2						
Top Speed [km/h]	65.1	65.4	65.7	65.2	64.5	64.5	61.7						
Avg. Dist. to Rail [m]	0.8	1.4	0.9	0.3	0.9	2.9	0.7						
vg. Stride Freq. [Hz]	2.3	2.4	2.4	2.3	2.4	2.4	2.3						
vg. Stride Length [m]	6.5	7.6	7.5	7.6	7.4	7.4	7.1						
0 3 - 6 - 9 - 12		5		63.3		7		62.4		62.9		59.2	- 60 a c c c c c c c c c c c c c c c c c c
1200m	1100m	1000m	900m	800m	700m	600m	500m	400m	300m	200m	100m	0m	
2.5 - 2.3 2 - 1.5 - 6.5 1 - 0.5 - 0		7.6		7.5		7.6]	7.4		7.4		7.1	- 8 de - 4 de - 2 de -

600m

500m

400m

300m

200m

Report Created: Sat 12 November 2022 15:41 GMT+10

1100m

1000m

900m

800m

700m

[] Ranking at each section and finish

No data available at this section -(--,--

1200m

No data available NA



0m

Page 14/17



Horse/Jockey Name	Shotgun Diva
Final Rank	9
Fastest Section Time (Section)	0:09.71 (Overall)
Top Speed [km/h] (Section)	66.0 (1200m)
Paco Stato	Einichad



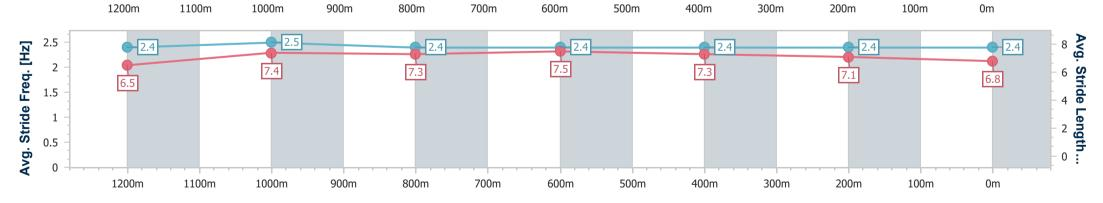
Race 6: The HW Litigation 20th Anniversary 0 - 58 Handicap - AQUIS PARK 1350m



12 November 2022 - 15:30

Track Rating: Good 4, Weather: Showery, Rail Position: +3m 1800m

			ı illiöllöü					-350m with a 3m cutaway; True in the Straight
Section	Overall	1200m	1000m	800m	600m	400m	200m	
Section Times	1:18.84 [9] (0:09.71)	1:09.13 [1] (0:11.06)	0:58.07 [3] (0:11.34)	0:46.73 [4] (0:11.29)	0:35.44 [4] (0:11.40)	0:24.04 [3] (0:11.61)	0:12.43 [6] (0:12.43)	
Average Speed [km/h]	55.8	65.1	62.8	63.4	62.5	61.8	58.0	
Top Speed [km/h]	64.4	66.0	65.4	65.6	64.4	63.7	60.0	
Avg. Dist. to Rail [m]	1.9	2.1	1.9	1.5	1.7	2.4	0.8	
Avg. Stride Freq. [Hz]	2.4	2.5	2.4	2.4	2.4	2.4	2.4	
Avg. Stride Length [m]	6.5	7.4	7.3	7.5	7.3	7.1	6.8	
0 3 55.8 9		65.1		62.8		63.4		62.5 61.8 3 60 40 20 0



Report Created: Sat 12 November 2022 15:41 GMT+10

[] Ranking at each section and finish

No data available at this section -:----

No data available NA





Horse/Jockey Name	Chief Command
Final Rank	10
Fastest Section Time (Section)	0:10.45 (Overall)
Top Speed [km/h] (Section)	66.3 (1200m)
Race State	Finished



500m

400m

300m

200m

Aquis Park Gold Coast QLD Professional

Race 6: The HW Litigation 20th Anniversary 0 - 58 Handicap - AQUIS PARK 1350m



12 November 2022 - 15:30

Track Rating: Good 4, Weather: Showery, Rail Position: +3m 1800m -350m with a 3m cutaway; True in the Straight

Section	Overall	1200m	1000m	800m	600m	400m	200m						
Section Times	1:18.99 [10]	1:08.54 [11]	0:57.45 [11]	0:46.21 [10]		0:23.66 [11]	0:12.22 [11]						
occion rimes	(0:10.45)	(0:11.09)	(0:11.24)	(0:11.24)	(0:11.31)	(0:11.44)	(0:12.22)						
verage Speed [km/h]	51.9	64.8	64.3	64.3	63.7	63.1	58.8						
Top Speed [km/h]	62.1	66.3	65.3	65.2	64.5	64.2	61.9						
vg. Dist. to Rail [m]	6.4	0.7	0.7	8.0	0.3	2.5	6.3						
vg. Stride Freq. [Hz]	2.2	2.3	2.3	2.3	2.3	2.3	2.2						
/g. Stride Length [m]	6.6	7.8	7.8	7.8	7.7	7.6	7.3						
0 3 - 51.9 6 -		64.8		64.3		64.3		63.7		63.1		58.8	80 - 60 - 40 - 20
9 111		11		10		111		11		11		10	- 20 - 0
1200m	1100m	1000m	900m	800m	700m	600m	500m	400m	300m	200m	100m	0m	
2.5 2 - 1.5 - 1 - 0.5 -		7.8		7.8		7.8		7.7		7.6		7.3	- 8 - 6 - 4 - 2

600m

Report Created: Sat 12 November 2022 15:41 GMT+10

1100m

1000m

900m

800m

700m

[] Ranking at each section and finish

No data available at this section -:----

1200m

NA No data available



0m

Page 16/17



Horse/Jockey Name Subayai **Final Rank** 11 **Fastest Section Time (Section)** 0:09.89 (Overall) Top Speed [km/h] (Section) 67.2 (1000m) Race State Finished



Aguis Park Gold Coast QLD Professional

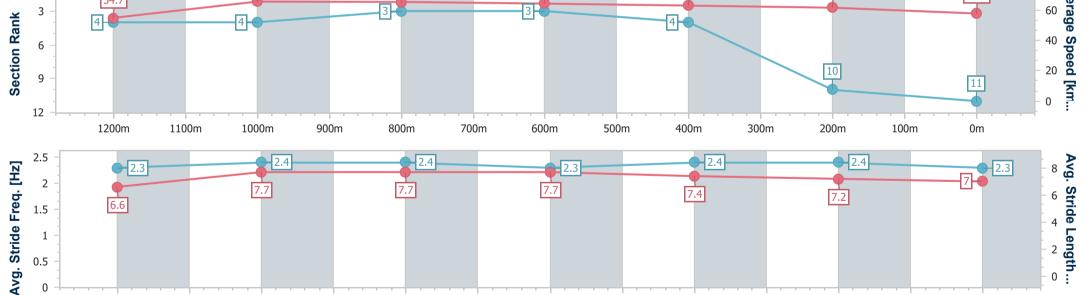
Race 6: The HW Litigation 20th Anniversary 0 - 58 Handicap - AQUIS PARK 1350m



12 November 2022 - 15:30

Track Rating: Good 4, Weather: Showery, Rail Position: +3m 1800m -350m with a 3m cutaway; True in the Straight

							-550m with a 5m cutaway, true in the 5traight						
Section	Overall	1200m	1000m	800m	600m	400m	200m						
Section Times	1:19.08 [11] (0:09.89)	1:09.19 [4] (0:11.02)	0:58.17 [4] (0:11.17)	0:47.00 [3] (0:11.33)	0:35.67 [3] (0:11.46)	0:24.21 [4] (0:11.72)	0:12.49 [10] (0:12.49)						
Average Speed [km/h]	54.7	65.4	65.2	64.1	62.8	61.4	57.6						
Top Speed [km/h]	65.9	66.5	67.2	65.5	64.8	63.0	60.0						
Avg. Dist. to Rail [m]	7.0	2.7	2.4	2.0	0.5	0.6	2.9						
Avg. Stride Freq. [Hz]	2.3	2.4	2.4	2.3	2.4	2.4	2.3						
Avg. Stride Length [m]	6.6	7.7	7.7	7.7	7.4	7.2	7.0						
0		[]											80
54.7		65.4		65.2		64.1		62.8		61.4		57.6	80 Aver



600m

500m

400m

300m

200m

Report Created: Sat 12 November 2022 15:41 GMT+10

1100m

1000m

900m

800m

700m

[] Ranking at each section and finish

No data available at this section -0----

1200m

NA No data available

0



0m

Page 17/17