

Toowoomba QLD Professional Race 6: WESTERN TRUCK GROUP QTIS Three-Years-Old Maiden Handicap - 1100m 12 November 2022 - 19:57



Track Rating: Good 3, Weather: Fine, Rail Position: +3m Entire Course

Sectio Field		3				Overall 1:05.31 (0:08.35)	1000m 0:56.96 (0:10.79)	800m 0:46.17 (0:11.21)	600m 0:34.96 (0:11.60)	400m 0:23.36 (0:11.72)	200m 0:11.64 (0:11.64)	Last 600m 0:34.96	
Rank	TAE	B Horse/Jockey	Barrier	Top Speed [km/h]	Fastest Section								Distance Travelled [m]
1	2	END ASSEMBLY	9	70.2	0:08.56	1:05.31 [1]	0:56.75 [6]	0:46.17 [1]	0:34.95 [2]	0:23.36 [1]	0:11.64 [1]	0:34.95	
		Nick Keal		1000m	Overall	(0:08.56)	(0:10.58)	(0:11.22)	(0:11.59)	(0:11.72)	(0:11.64)		
2	1	AIRIT	6	66.5	0:08.66	1:06.57 [2]	0:57.91 [9]	0:46.77 [9]	0:35.75 [6]	0:24.22 [4]	0:12.23 [2]	0:35.75	-4
		Georgina Cartwright		800m	Overall	(0:08.66)	(0:11.14)	(0:11.02)	(0:11.53)	(0:11.99)	(0:12.23)		
3	8	MASTER GEE	1	67.3	0:08.40	1:06.76 [3]	0:58.36 [3]	0:47.35 [5]	0:36.25 [4]	0:24.60 [3]	0:12.38 [4]	0:36.25	-3
		Isabella Rabjones		1000m	Overall	(0:08.40)	(0:11.01)	(0:11.10)	(0:11.65)	(0:12.22)	(0:12.38)		
4	3	KALUMBURU	13	71.2	0:08.59	1:06.90 [4]	0:58.31 [7]	0:47.67 [2]	0:36.55 [1]	0:24.93 [2]	0:12.55 [3]	0:36.55	+0
		Jake Molloy		1000m	Overall	(0:08.59)	(0:10.64)	(0:11.12)	(0:11.62)	(0:12.38)	(0:12.55)		
5	7	FIERY RING	3	66.2	0:08.46	1:07.96 [5]	0:59.50 [4]	0:48.43 [6]	0:37.08 [7]	0:25.20 [7]	0:12.81 [6]	0:37.08	+3
		Montanna Savva		1000m	Overall	(0:08.46)	(0:11.07)	(0:11.35)	(0:11.88)	(0:12.39)	(0:12.81)		
6	10	FOREBEARS	8	68.3	0:08.62	1:07.97 [6]	0:59.35 [8]	0:48.39 [7]	0:37.24 [5]	0:25.54 [5]	0:12.98 [5]	0:37.24	+6
		Gary Geran		800m	Overall	(0:08.62)	(0:10.96)	(0:11.15)	(0:11.70)	(0:12.56)	(0:12.98)		
7	13	SLINKY'S STAR	7	67.4	0:08.44	1:08.15 [7]	0:59.71 [2]	0:48.69 [4]	0:37.52 [3]	0:25.58 [6]	0:12.80 [7]	0:37.52	+6
		Nozi Tomizawa		1000m	Overall	(0:08.44)	(0:11.02)	(0:11.17)	(0:11.94)	(0:12.78)	(0:12.80)		
8	4	MORDECAI	5	67.4	0:08.51	1:08.80 [8]	1:00.29 [5]	0:49.06 [8]	0:37.74 [9]	0:25.83 [8]	0:13.16 [8]	0:37.74	+7
		Tessa Townsend		1000m	Overall	(0:08.51)	(0:11.23)	(0:11.32)	(0:11.91)	(0:12.67)	(0:13.16)		
9	5	YOU BETTER YOU BET	2	66.9	0:08.35	1:08.95 [9]	1:00.60 [1]	0:49.60 [3]	0:38.12 [8]	0:26.07 [9]	0:13.40 [9]	0:38.12	-2
		Emma MacPherson		1000m	Overall	(0:08.35)	(0:11.00)	(0:11.48)	(0:12.05)	(0:12.67)	(0:13.40)		

Did Not Finish: By By Bean (#6)

Scratched: Hello Angel (#9), Frozen Award (#11), Kwinern (#12)

Report Created: Sat 12 November 2022 21:28 GMT (Note: Timing is based on position data)

[] Ranking at each section and finish

No data available at this section -0-----

No data available NA

SCN Saddle cloth number DNF Did not finish

DNT

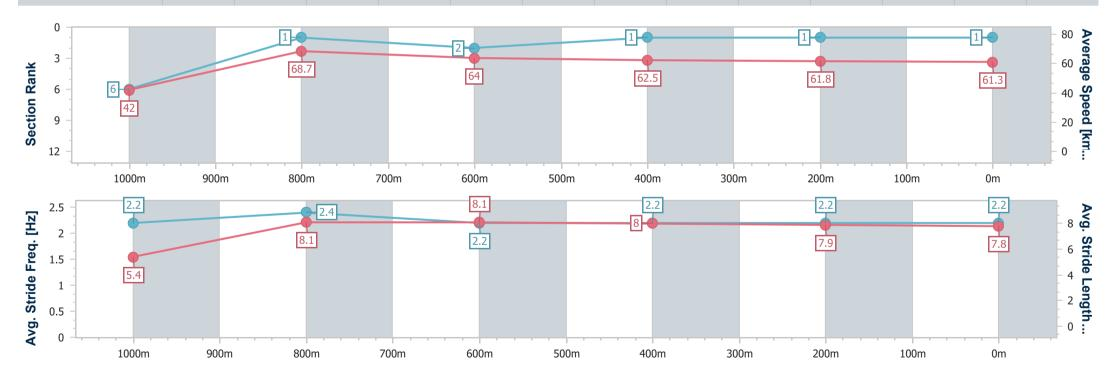
Did not track



Page 1/11

Horse/Jockey Name Final Rank Fastest Section Time (Section) Top Speed [km/h] (Section) Race State	End Assembly 1 0:08.56 (Overall) 70.2 (1000m) Finished	Toowoomba QLD Professional Race 6: WESTERN TRUCK GROUP QTIS Three-Years-Old Maiden Handicap - 1100m 12 November 2022 - 19:57 Track Rating: Good 3, Weather: Fine, Rail Position: +3m Entire	
		Course	

Section	Overall	1000m	800m	600m	400m	200m			
Section Times	1:05.31 [1] (0:08.56)	0:56.75 [6] (0:10.58)	0:46.17 [1] (0:11.22)	0:34.95 [2] (0:11.59)	0:23.36 [1] (0:11.72)	0:11.64 [1] (0:11.64)			
Average Speed [km/h]	42.0	68.7	64.0	62.5	61.8	61.3			
Top Speed [km/h]	68.2	70.2	65.8	64.2	62.9	62.4			
Avg. Dist. to Rail [m]	7.4	4.2	0.8	1.3	1.2	0.6			
Avg. Stride Freq. [Hz]	2.2	2.4	2.2	2.2	2.2	2.2			
Avg. Stride Length [m]	5.4	8.1	8.1	8.0	7.9	7.8			



Page 2/11

data processed by TRIPLESDATA

Report Created: Sat 12 November 2022 21:28 GMT+10

[] Ranking at each section and finish

-:--- No data available at this section

NA No data available

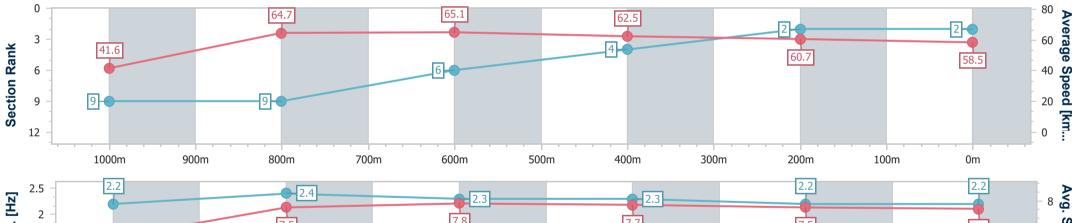
Horse/Jockey Name	Airit
Final Rank	2
Fastest Section Time (Section)	0:08.66 (Overall)
Top Speed [km/h] (Section)	66.5 (800m)
Race State	Finished

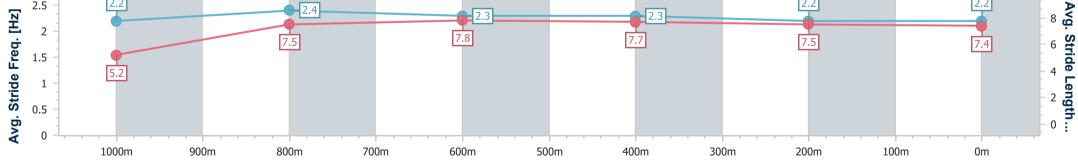
Race 6: WESTERN TRUCK GROUP QTIS Three-Years-Old Maiden Handicap - 1100m 12 November 2022 - 19:57



Track Rating: Good 3, Weather: Fine, Rail Position: +3m Entire Course

Section	Overall	1000m	800m	600m	400m	200m
Section Times	1:06.57 [2] (0:08.66)	0:57.91 [9] (0:11.14)	0:46.77 [9] (0:11.02)	0:35.75 [6] (0:11.53)	0:24.22 [4] (0:11.99)	0:12.23 [2] (0:12.23)
Average Speed [km/h]	41.6	64.7	65.1	62.5	60.7	58.5
Top Speed [km/h]	63.5	65.7	66.5	64.2	61.6	60.5
Avg. Dist. to Rail [m]	3.9	0.9	0.9	0.6	3.5	2.9
Avg. Stride Freq. [Hz]	2.2	2.4	2.3	2.3	2.2	2.2
Avg. Stride Length [m]	5.2	7.5	7.8	7.7	7.5	7.4





Report Created: Sat 12 November 2022 21:28 GMT+10

[] Ranking at each section and finish

-:--- No data available at this section

NA No data available

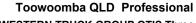


Page 3/11

Hor
Fina
Fas
Тор
Rac

Horse/Jockey Name	Master Gee
Final Rank	3
Fastest Section Time (Section)	0:08.40 (Overall)
Top Speed [km/h] (Section)	67.3 (1000m)
Race State	Finished



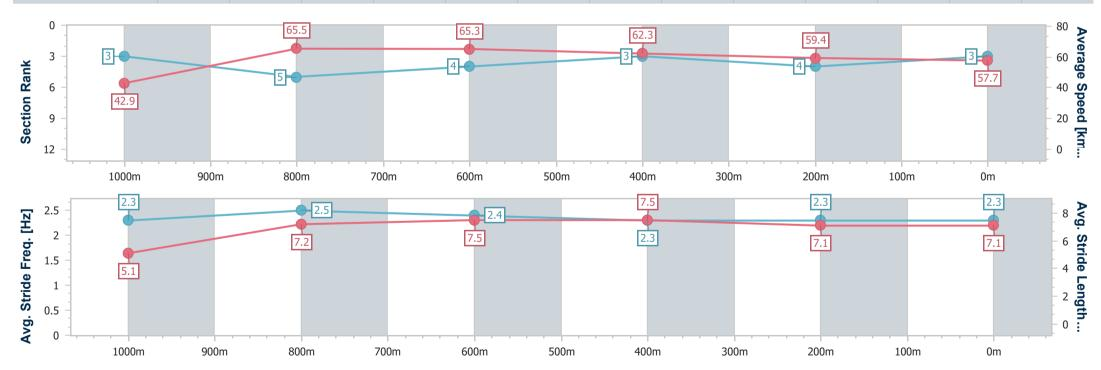


Race 6: WESTERN TRUCK GROUP QTIS Three-Years-Old Maiden Handicap - 1100m 12 November 2022 - 19:57



Track Rating: Good 3, Weather: Fine, Rail Position: +3m Entire Course

Section	Overall	1000m	800m	600m	400m	200m			
Section Times	1:06.76 [3] (0:08.40)	0:58.36 [3] (0:11.01)	0:47.35 [5] (0:11.10)	0:36.25 [4] (0:11.65)	0:24.60 [3] (0:12.22)	0:12.38 [4] (0:12.38)			
Average Speed [km/h]	42.9	65.5	65.3	62.3	59.4	57.7			
Top Speed [km/h]	63.0	67.3	66.7	64.7	61.3	60.8			
Avg. Dist. to Rail [m]	1.6	0.6	2.1	1.7	1.7	0.3			
Avg. Stride Freq. [Hz]	2.3	2.5	2.4	2.3	2.3	2.3			
Avg. Stride Length [m]	5.1	7.2	7.5	7.5	7.1	7.1			



Report Created: Sat 12 November 2022 21:28 GMT+10

[] Ranking at each section and finish

-:--- No data available at this section

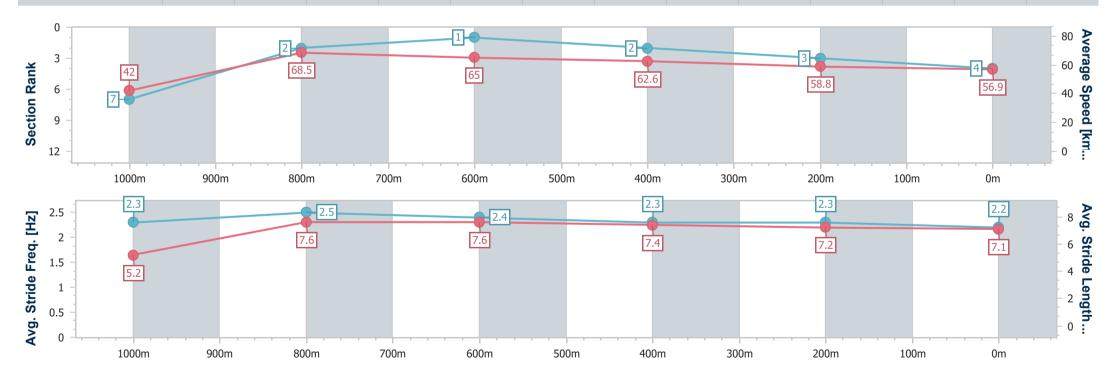
NA No data available



Page 4/11

Horse/Jockey Name	Kalumburu	
Final Rank	4	Toowoomba QLD Professional
Fastest Section Time (Section)	0:08.59 (Overall)	Race 6: WESTERN TRUCK GROUP QTIS Three-Years-Old Maiden Handicap - 1100m
Top Speed [km/h] (Section)	71.2 (1000m)	UVERSIAND 12 November 2022 - 19:57
Race State	Finished	Track Rating: Good 3, Weather: Fine, Rail Position: +3m Entire Course

Section	Overall	1000m	800m	600m	400m	200m				
Section Times	1:06.90 [4] (0:08.59)	0:58.31 [7] (0:10.64)	0:47.67 [2] (0:11.12)	0:36.55 [1] (0:11.62)	0:24.93 [2] (0:12.38)	0:12.55 [3] (0:12.55)				
Average Speed [km/h]	42.0	68.5	65.0	62.6	58.8	56.9				
Top Speed [km/h]	65.7	71.2	67.2	64.2	60.7	59.6				
Avg. Dist. to Rail [m]	9.4	4.6	1.1	2.1	3.3	2.9				
Avg. Stride Freq. [Hz]	2.3	2.5	2.4	2.3	2.3	2.2				
Avg. Stride Length [m]	5.2	7.6	7.6	7.4	7.2	7.1				



Report Created: Sat 12 November 2022 21:28 GMT+10

- [] Ranking at each section and finish
- -:--- No data available at this section
- NA No data available

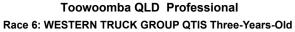


Page 5/11

Hors
Final
Faste
Тор
Race

lorse/Jockey Name	Fiery Ring
Final Rank	5
astest Section Time (Section)	0:08.46 (Overall)
op Speed [km/h] (Section)	66.2 (1000m)
Race State	Finished



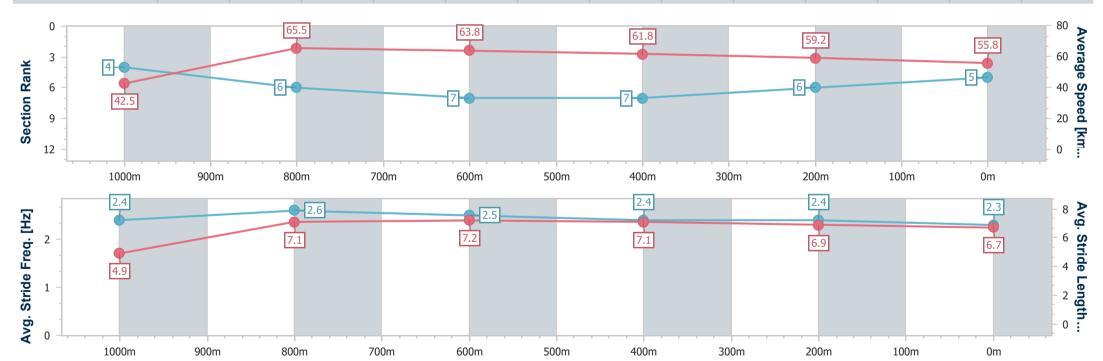


Race 6: WESTERN TRUCK GROUP QTIS Three-Years-Old Maiden Handicap - 1100m 12 November 2022 - 19:57



Track Rating: Good 3, Weather: Fine, Rail Position: +3m Entire Course

Section	Overall	1000m	800m	600m	400m	200m				
Section Times	1:07.96 [5] (0:08.46)	0:59.50 [4] (0:11.07)	0:48.43 [6] (0:11.35)	0:37.08 [7] (0:11.88)	0:25.20 [7] (0:12.39)	0:12.81 [6] (0:12.81)				
Average Speed [km/h]	42.5	65.5	63.8	61.8	59.2	55.8				
Top Speed [km/h]	64.3	66.2	65.0	64.6	61.0	58.4				
Avg. Dist. to Rail [m]	3.4	2.0	2.2	3.7	5.3	4.2				
Avg. Stride Freq. [Hz]	2.4	2.6	2.5	2.4	2.4	2.3				
Avg. Stride Length [m]	4.9	7.1	7.2	7.1	6.9	6.7				



Report Created: Sat 12 November 2022 21:28 GMT+10

[] Ranking at each section and finish

-:--- No data available at this section

NA No data available



Page 6/11

Horse/Jockey Name	Forebears
Final Rank	6
Fastest Section Time (Section)	0:08.62 (Overall)
Top Speed [km/h] (Section)	68.3 (800m)
Race State	Finished



Race 6: WESTERN TRUCK GROUP QTIS Three-Years-Old Maiden Handicap - 1100m 12 November 2022 - 19:57

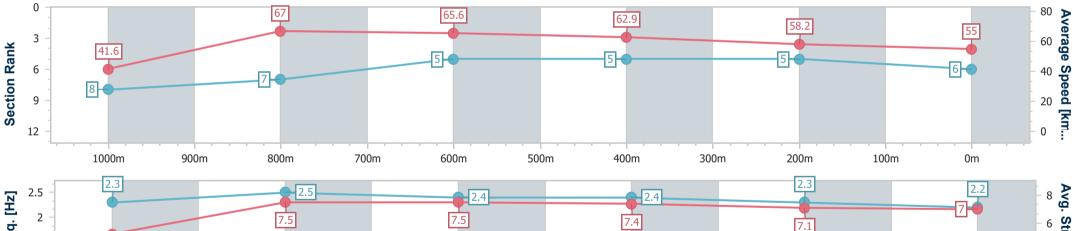


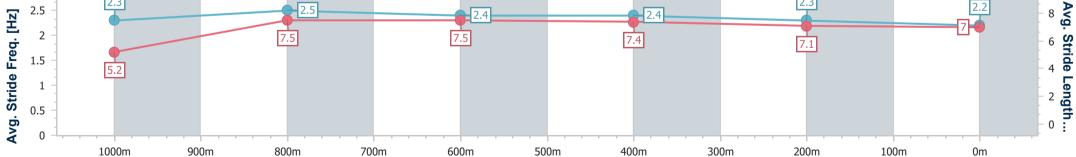
Page 7/11

data processed by

Track Rating: Good 3, Weather: Fine, Rail Position: +3m Entire Course

Section	Overall	1000m	800m	600m	400m	200m				
Section Times	1:07.97 [6] (0:08.62)	0:59.35 [8] (0:10.96)	0:48.39 [7] (0:11.15)	0:37.24 [5] (0:11.70)	0:25.54 [5] (0:12.56)	0:12.98 [5] (0:12.98)				
Average Speed [km/h]	41.6	67.0	65.6	62.9	58.2	55.0				
Top Speed [km/h]	66.0	68.2	68.3	63.6	61.3	57.4				
Avg. Dist. to Rail [m]	7.3	5.4	4.7	4.3	4.1	2.6				
Avg. Stride Freq. [Hz]	2.3	2.5	2.4	2.4	2.3	2.2				
Avg. Stride Length [m]	5.2	7.5	7.5	7.4	7.1	7.0				





Report Created: Sat 12 November 2022 21:28 GMT+10

[] Ranking at each section and finish

-:--.- No data available at this section

NA No data available

Horse/Jockey Name	Slinky's Star	
Final Rank	7	Toowoomba QLI
Fastest Section Time (Section)	0:08.44 (Overall)	Race 6: WESTERN TRUCK GR Maiden Handid
Top Speed [km/h] (Section)	67.4 (1000m)	12 November 2
Race State	Finished	Track Rating: Good 3, Weather: F
		Cour

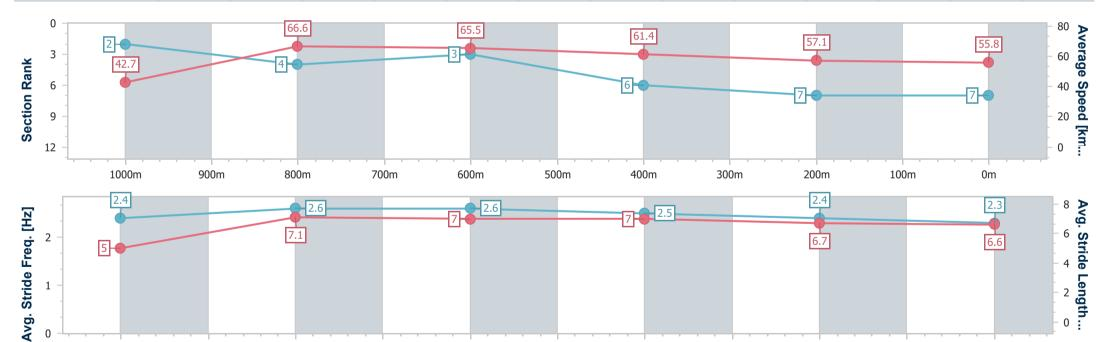
LD Professional

GROUP QTIS Three-Years-Old dicap - 1100m er 2022 - 19:57



r: Fine, Rail Position: +3m Entire Course

Section	Overall	1000m	800m	600m	400m	200m				
Section Times	1:08.15 [7] (0:08.44)	0:59.71 [2] (0:11.02)	0:48.69 [4] (0:11.17)	0:37.52 [3] (0:11.94)	0:25.58 [6] (0:12.78)	0:12.80 [7] (0:12.80)				
Average Speed [km/h]	42.7	66.6	65.5	61.4	57.1	55.8				
Top Speed [km/h]	64.5	67.4	67.1	63.6	58.3	57.8				
Avg. Dist. to Rail [m]	8.0	5.8	4.6	3.6	3.4	5.2				
Avg. Stride Freq. [Hz]	2.4	2.6	2.6	2.5	2.4	2.3				
Avg. Stride Length [m]	5.0	7.1	7.0	7.0	6.7	6.6				



500m

400m

300m

200m

100m

data processed by

0m

Page 8/11

Report Created: Sat 12 November 2022 21:28 GMT+10

900m

800m

700m

600m

Ranking at each section and finish 11

No data available at this section -0----

No data available NA

1000m

Hors
Final
Fast
Тор
Race

lorse/Jockey Name	Mordecai
inal Rank	8
astest Section Time (Section)	0:08.51 (Overall)
op Speed [km/h] (Section)	67.4 (1000m)
Race State	Finished
(/ /	67.4 (1000m)

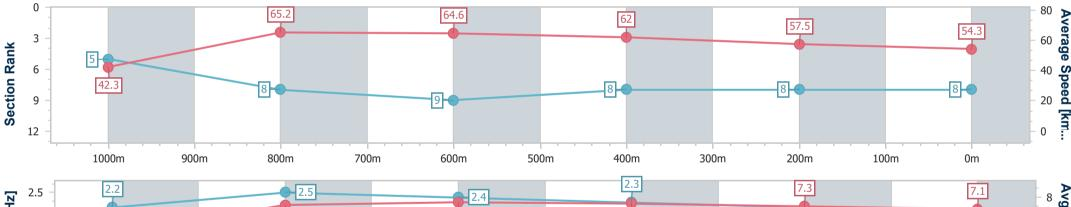


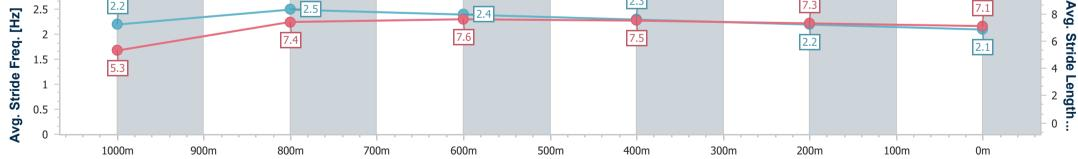
Race 6: WESTERN TRUCK GROUP QTIS Three-Years-Old Maiden Handicap - 1100m 12 November 2022 - 19:57



Track Rating: Good 3, Weather: Fine, Rail Position: +3m Entire Course

Section	Overall	1000m	800m	600m	400m	200m				
Section Times	1:08.80 [8] (0:08.51)	1:00.29 [5] (0:11.23)	0:49.06 [8] (0:11.32)	0:37.74 [9] (0:11.91)	0:25.83 [8] (0:12.67)	0:13.16 [8] (0:13.16)				
Average Speed [km/h]	42.3	65.2	64.6	62.0	57.5	54.3				
Top Speed [km/h]	65.1	67.4	65.9	65.1	59.9	57.9				
Avg. Dist. to Rail [m]	4.4	4.4	5.1	4.8	2.9	1.0				
Avg. Stride Freq. [Hz]	2.2	2.5	2.4	2.3	2.2	2.1				
Avg. Stride Length [m]	5.3	7.4	7.6	7.5	7.3	7.1				





Report Created: Sat 12 November 2022 21:28 GMT+10

[] Ranking at each section and finish

-:--- No data available at this section

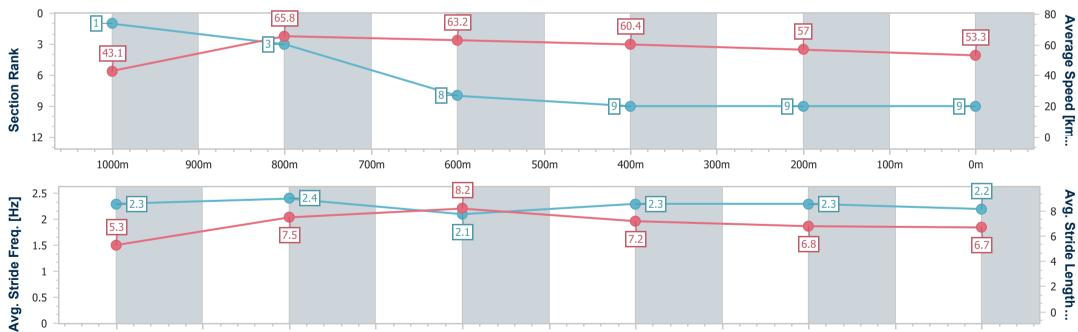
NA No data available



Page 9/11

	Horse/Jockey Name	You Better You Bet		
	Final Rank	9	Toowoomba QLD Professional	
	Fastest Section Time (Section)	0:08.35 (Overall)	Race 6: WESTERN TRUCK GROUP QTIS Three-Years-0 Maiden Handicap - 1100m	-Old
	Top Speed [km/h] (Section)	66.9 (1000m)	12 November 2022 - 19:57	
	Race State	Finished	Track Rating: Good 3, Weather: Fine, Rail Position: +3m Er Course	Entire

Section	Overall	1000m	800m	600m	400m	200m			
Section Times	1:08.95 [9] (0:08.35)	1:00.60 [1] (0:11.00)	0:49.60 [3] (0:11.48)	0:38.12 [8] (0:12.05)	0:26.07 [9] (0:12.67)	0:13.40 [9] (0:13.40)			
Average Speed [km/h]	43.1	65.8	63.2	60.4	57.0	53.3			
Top Speed [km/h]	63.2	66.9	65.4	61.9	58.4	54.7			
Avg. Dist. to Rail [m]	2.1	1.4	2.9	2.4	0.8	0.9			
Avg. Stride Freq. [Hz]	2.3	2.4	2.1	2.3	2.3	2.2			
Avg. Stride Length [m]	5.3	7.5	8.2	7.2	6.8	6.7			



0.5 0 900m 1000m 800m 700m 600m 500m 400m 300m 200m 100m

Report Created: Sat 12 November 2022 21:28 GMT+10

Ranking at each section and finish 11

No data available at this section ------

NA No data available



0m

Page 10/11

	Horse/Jockey Name			
	Final Rank			
	Fastest Section Time			
	Top Speed [km/h] (See			
	Race State			

orse/Jockey Name	By By Bean
nal Rank	10
stest Section Time (Section)	0:08.96 (Overall)
p Speed [km/h] (Section)	67.5 (1000m)
ice State	DidNotFinish



Race 6: WESTERN TRUCK GROUP QTIS Three-Years-Old Maiden Handicap - 1100m 12 November 2022 - 19:57

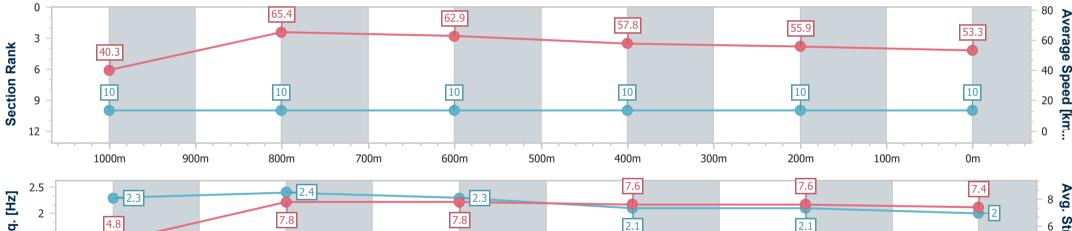


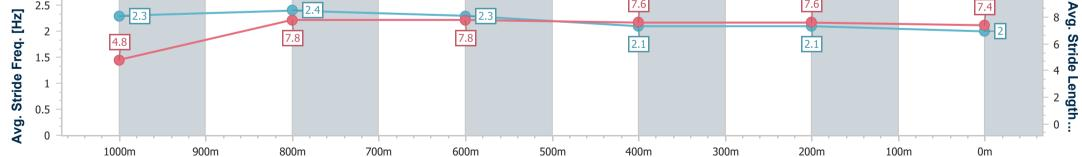
Page 11/11

data processed by

Track Rating: Good 3, Weather: Fine, Rail Position: +3m Entire Course

Section	Overall	1000m	800m	600m	400m	200m				
Section Times	0:00.00 [10] (0:08.96)	0:00.00 [10] (0:11.22)	0:00.00 [10] (0:11.58)	0:00.00 [10] (0:12.52)	0:00.00 [10] (0:12.99)	0:00.00 [10] (0:13.40)				
Average Speed [km/h]	40.3	65.4	62.9	57.8	55.9	53.3				
Top Speed [km/h]	63.1	67.5	64.3	61.4	57.0	54.8				
Avg. Dist. to Rail [m]	10.8	6.2	2.8	0.9	2.7	2.2				
Avg. Stride Freq. [Hz]	2.3	2.4	2.3	2.1	2.1	2.0				
Avg. Stride Length [m]	4.8	7.8	7.8	7.6	7.6	7.4				





Report Created: Sat 12 November 2022 21:28 GMT+10

[] Ranking at each section and finish

-:--- No data available at this section

NA No data available