

Aquis Park Gold Coast QLD Professional

Race 6: CORPSURE BENCHMARK 68 Handicap - 1350m



19 November 2022 - 15:29

Track Rating: Good 3, Weather: Fine, Rail Position: +3.5m 1800m-350m (Cutaway); True in Home straight

Section Field		5				Overall 1:18.61 (0:10.38)	1200m 1:08.23 (0:10.73)	1000m 0:57.50 (0:11.17)	800m 0:46.33 (0:11.38)	600m 0:34.95 (0:11.36)	400m 0:23.59 (0:11.60)	Last 600m 0:34.95	
Rank	TAB	B Horse/Jockey	Barrier	Top Speed [km/h]	Fastest Section								Distance Travelled [m]
1	2	BROOK HILL Martin Harley	6	67.6 1200m	0:10.79 Overall	1:18.61 [1] (0:10.79)	1:07.82 [6] (0:10.92)	0:56.90 [5] (0:11.15)	0:45.75 [5] (0:11.29)	0:34.46 [4] (0:11.39)	0:23.07 [5] (0:11.20)	0:34.46	
2	6	PRIDE OF PYINGERRA Jon Grisedale	4	66.3 1000m	0:10.38 Overall	1:18.68 [2] (0:10.38)	1:08.30 [1] (0:11.09)	0:57.21 [4] (0:11.20)	0:46.01 [4] (0:11.41)	0:34.60 [5] (0:11.31)	0:23.29 [4] (0:11.30)	0:34.60	+5
3	7	JUBAI PRIDE	3	67.0	0:10.52	1:18.73 [3]	1:08.21 [4]	0:57.27 [3]	0:46.12 [3]	0:34.86 [3]	0:23.39 [3]	0:34.86	+1
		Luke Dittman		1200m	Overall	(0:10.52)	(0:10.94)	(0:11.15)	(0:11.26)	(0:11.47)	(0:11.39)		
4	4	BUSHIDO	1	67.9	0:10.42	1:18.97 [4]	1:08.55 [2]	0:57.86 [1]	0:46.69 [1]	0:35.31 [1]	0:23.95 [1]	0:35.31	+1
		Paul Hammersley		1200m	Overall	(0:10.42)	(0:10.69)	(0:11.17)	(0:11.38)	(0:11.36)	(0:11.65)		
5	5	HEMSWORTH	2	67.8	0:10.44	1:18.99 [5]	1:08.55 [3]	0:57.69 [2]	0:46.54 [2]	0:35.23 [2]	0:23.85 [2]	0:35.23	+1
		Ryan Wiggins		1200m	Overall	(0:10.44)	(0:10.86)	(0:11.15)	(0:11.31)	(0:11.38)	(0:11.48)		
6	8	FEDERAL AGENT	7	67.1	0:11.00	1:19.22 [6]	1:08.18 [7]	0:57.18 [7]	0:46.01 [7]	0:34.70 [7]	0:23.30 [7]	0:34.70	+3
		Craig Robertson		1200m	1200m	(0:11.04)	(0:11.00)	(0:11.17)	(0:11.31)	(0:11.40)	(0:11.48)		
7	1	AVENUE OF STARS	8	67.6	0:10.94	1:19.33 [7]	1:08.02 [8]	0:57.08 [8]	0:46.07 [8]	0:34.83 [8]	0:23.32 [8]	0:34.83	+6
		Jag Guthmann-Chester		1200m	1200m	(0:11.31)	(0:10.94)	(0:11.01)	(0:11.24)	(0:11.51)	(0:11.39)		
8	3	DU MAURIER Jason Taylor	5	67.4 1200m	0:10.71 Overall	1:19.34 [8] (0:10.71)	1:08.63 [5] (0:11.10)	0:57.53 [6] (0:11.17)	0:46.36 [6] (0:11.31)	0:35.05 [6] (0:11.40)	0:23.65 [6] (0:11.50)	0:35.05	+3

Report Created: Sat 19 November 2022 15:49 GMT (Note: Timing is based on position data)

[] Ranking at each section and finish .:-..- No data available at this section

No data available

NA

SCN Saddle cloth number

DNF Did not finishDNT Did not track





Aquis Park Gold Coast QLD Professional

Race 6: CORPSURE BENCHMARK 68 Handicap - 1350m



19 November 2022 - 15:29

Track Rating: Good 3, Weather: Fine, Rail Position: +3.5m 1800m-350m (Cutaway); True in Home straight

Section Field		5				200m 0:11.99 (0:11.99)			Last 600m 0:34.95	
Rank	TAB	B Horse/Jockey	Barrier	Top Speed [km/h]	Fastest Section		Margin			Distance Travelled [m]
1	2	BROOK HILL Martin Harley	6	67.6 1200m	0:10.79 Overall	0:11.87 [2] (0:11.87)	1:18.61		0:34.46	
2	6	PRIDE OF PYINGERRA Jon Grisedale	4	66.3 1000m	0:10.38 Overall	0:11.99 [4] (0:11.99)	0.3L		0:34.60	+5
3	7	JUBAI PRIDE Luke Dittman	3	67.0 1200m	0:10.52 Overall	0:12.00 [3] (0:12.00)	0.5L		0:34.86	+1
4	4	BUSHIDO Paul Hammersley	1	67.9 1200m	0:10.42 Overall	0:12.30 [5] (0:12.30)	1.8L		0:35.31	+1
5	5	HEMSWORTH Ryan Wiggins	2	67.8 1200m	0:10.44 Overall	0:12.37 [1] (0:12.37)	1.9L		0:35.23	+1
6	8	FEDERAL AGENT Craig Robertson	7	67.1 1200m	0:11.00 1200m	0:11.82 [7] (0:11.82)	3.2L		0:34.70	+3
7	1	AVENUE OF STARS Jag Guthmann-Chester	8	67.6 1200m	0:10.94 1200m	0:11.93 [8] (0:11.93)	3.7L		0:34.83	+6
8	3	DU MAURIER Jason Taylor	5	67.4 1200m	0:10.71 Overall	0:12.15 [6] (0:12.15)	3.8L		0:35.05	+3

Report Created: Sat 19 November 2022 15:49 GMT (Note: Timing is based on position data)

[] Ranking at each section and finish
:---- No data available at this section

NA

No data available at this section No data available SCN Saddle cloth number
DNF Did not finish
DNT Did not track





Horse/Jockey Name	Brook Hill
Final Rank	1
Fastest Section Time (Section)	0:10.79 (Overall)
Top Speed [km/h] (Section)	67.6 (1200m)
Race State	Finished



Aguis Park Gold Coast QLD Professional

Race 6: CORPSURE BENCHMARK 68 Handicap - 1350m



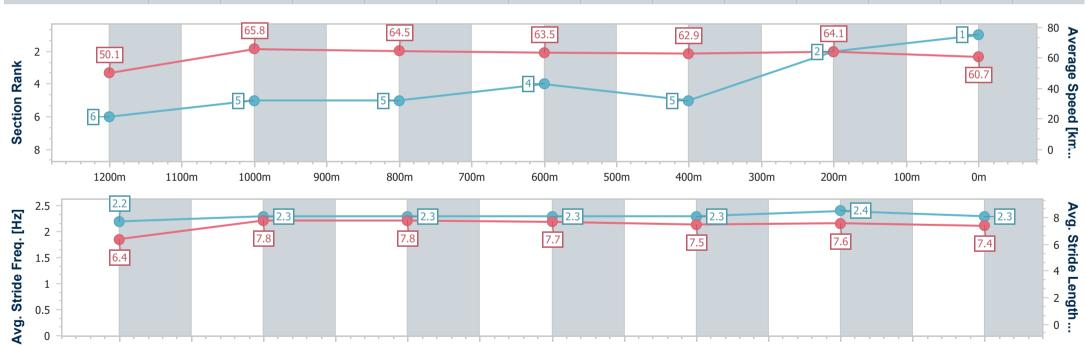
19 November 2022 - 15:29

300m

200m

Track Rating: Good 3, Weather: Fine, Rail Position: +3.5m 1800m-350m (Cutaway); True in Home straight

Section	Overall	1200m	1000m	800m	600m	400m	200m
Section Times	1:18.61 [1] (0:10.79)	1:07.82 [6] (0:10.92)	0:56.90 [5] (0:11.15)	0:45.75 [5] (0:11.29)	0:34.46 [4] (0:11.39)	0:23.07 [5] (0:11.20)	0:11.87 [2] (0:11.87)
Average Speed [km/h]	50.1	65.8	64.5	63.5	62.9	64.1	60.7
Top Speed [km/h]	63.4	67.6	65.8	64.6	64.0	65.7	63.8
Avg. Dist. to Rail [m]	3.8	0.4	0.4	0.7	1.0	1.9	0.8
Avg. Stride Freq. [Hz]	2.2	2.3	2.3	2.3	2.3	2.4	2.3
Avg. Stride Length [m]	6.4	7.8	7.8	7.7	7.5	7.6	7.4



600m

500m

400m

Report Created: Sat 19 November 2022 15:49 GMT+10

1100m

1000m

900m

800m

700m

[] Ranking at each section and finish

-:--- No data available at this section

1200m

NA No data available



0m

Page 3/10

100m



Horse/Jockey Name	Pride Of Pyingerra
Final Rank	2
Fastest Section Time (Section)	0:10.38 (Overall)
Top Speed [km/h] (Section)	66.3 (1000m)
Race State	Finished



Aquis Park Gold Coast QLD Professional

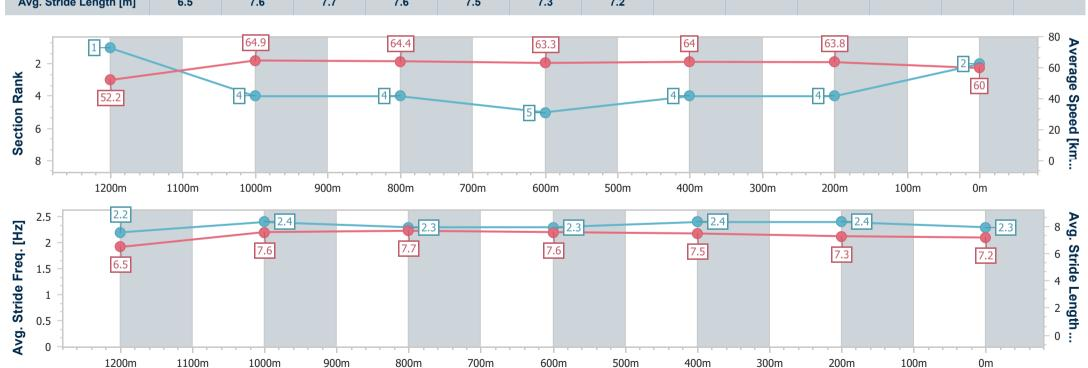
Race 6: CORPSURE BENCHMARK 68 Handicap - 1350m



19 November 2022 - 15:29

Track Rating: Good 3, Weather: Fine, Rail Position: +3.5m 1800m-350m (Cutaway); True in Home straight

Section	Overall	1200m	1000m	800m	600m	400m	200m
Section Times	1:18.68 [2] (0:10.38)	1:08.30 [1] (0:11.09)	0:57.21 [4] (0:11.20)	0:46.01 [4] (0:11.41)	0:34.60 [5] (0:11.31)	0:23.29 [4] (0:11.30)	0:11.99 [4] (0:11.99)
Average Speed [km/h]	52.2	64.9	64.4	63.3	64.0	63.8	60.0
Top Speed [km/h]	63.4	65.9	66.3	65.2	65.6	64.8	62.2
Avg. Dist. to Rail [m]	3.1	1.8	0.7	0.8	0.7	0.9	2.8
Avg. Stride Freq. [Hz]	2.2	2.4	2.3	2.3	2.4	2.4	2.3
Avg. Stride Length [m]	6.5	7.6	7.7	7.6	7.5	7.3	7.2



Report Created: Sat 19 November 2022 15:49 GMT+10

[] Ranking at each section and finish

-:--- No data available at this section

NA No data available



Page 4/10



Horse/Jockey Name Final Rank Fastest Section Time (Section) Top Speed [km/h] (Section) Race State Jubai Pride 0:10.52 (Overall) 67.0 (1200m) Finished



Aguis Park Gold Coast QLD Professional

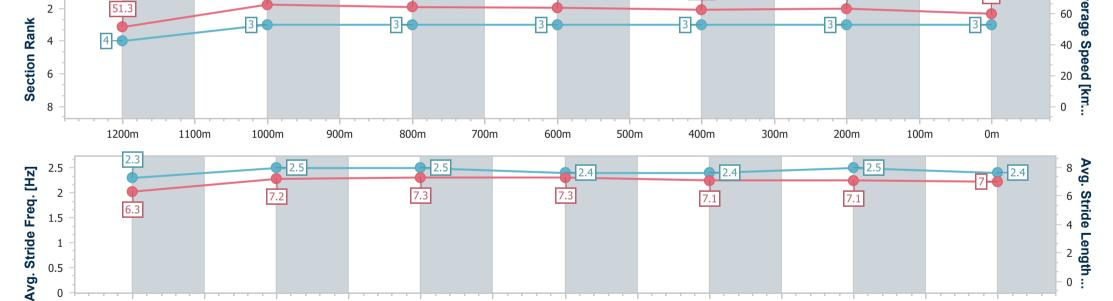
Race 6: CORPSURE BENCHMARK 68 Handicap - 1350m



19 November 2022 - 15:29

Track Rating: Good 3, Weather: Fine, Rail Position: +3.5m 1800m-350m (Cutaway); True in Home straight

Section	Overall	1200m	1000m	800m	600m	400m	200m				
Section Times	1:18.73 [3] (0:10.52)	1:08.21 [4] (0:10.94)	0:57.27 [3] (0:11.15)	0:46.12 [3] (0:11.26)	0:34.86 [3] (0:11.47)	0:23.39 [3] (0:11.39)	0:12.00 [3] (0:12.00)				
Average Speed [km/h]	51.3	65.9	64.3	63.9	62.6	63.3	60.0				
Top Speed [km/h]	63.0	67.0	65.6	64.6	63.7	64.3	62.1				
Avg. Dist. to Rail [m]	2.5	0.8	0.7	0.3	0.2	0.3	2.1				
Avg. Stride Freq. [Hz]	2.3	2.5	2.5	2.4	2.4	2.5	2.4				
Avg. Stride Length [m]	6.3	7.2	7.3	7.3	7.1	7.1	7.0				
		65.9		64.3		63.9		62.6	63.3	60	80 >



600m

500m

400m

300m

200m

Report Created: Sat 19 November 2022 15:49 GMT+10

1100m

1000m

900m

800m

700m

[] Ranking at each section and finish

-:--- No data available at this section

1200m

NA No data available



0m

100m

Page 5/10



Horse/Jockey Name Final Rank Fastest Section Time (Section) Top Speed [km/h] (Section) Race State Bushido 4 67.9 (1200m) Finished



Aguis Park Gold Coast QLD Professional

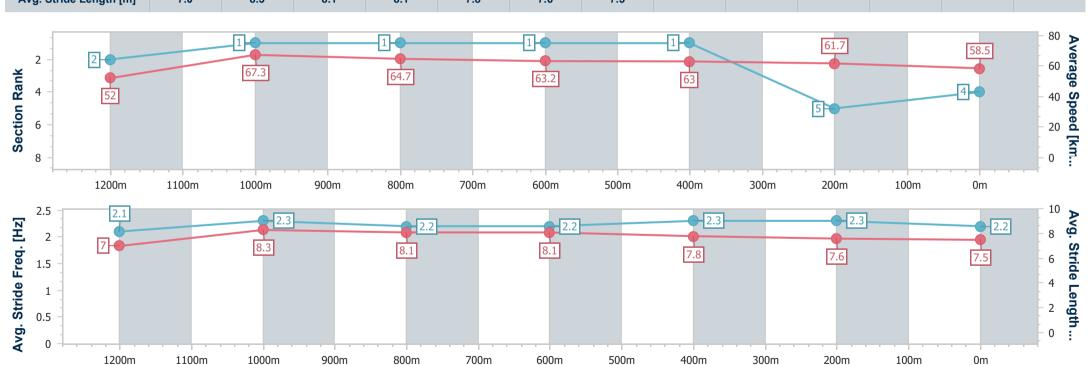
Race 6: CORPSURE BENCHMARK 68 Handicap - 1350m



19 November 2022 - 15:29

Track Rating: Good 3, Weather: Fine, Rail Position: +3.5m 1800m-350m (Cutaway); True in Home straight

Section	Overall	1200m	1000m	800m	600m	400m	200m
Section Times	1:18.97 [4] (0:10.42)	1:08.55 [2] (0:10.69)	0:57.86 [1] (0:11.17)	0:46.69 [1] (0:11.38)	0:35.31 [1] (0:11.36)	0:23.95 [1] (0:11.65)	0:12.30 [5] (0:12.30)
Average Speed [km/h]	52.0	67.3	64.7	63.2	63.0	61.7	58.5
Top Speed [km/h]	66.1	67.9	65.7	64.0	63.4	63.8	60.8
Avg. Dist. to Rail [m]	1.1	0.4	0.7	0.3	1.0	1.2	1.0
Avg. Stride Freq. [Hz]	2.1	2.3	2.2	2.2	2.3	2.3	2.2
Avg. Stride Length [m]	7.0	8.3	8.1	8.1	7.8	7.6	7.5



Report Created: Sat 19 November 2022 15:49 GMT+10

[] Ranking at each section and finish

-:--- No data available at this section

NA No data available



Page 6/10



Horse/Jockey Name Final Rank 5 Fastest Section Time (Section) Top Speed [km/h] (Section) Race State Hemsworth 5 67.8 (1200m) Finished



Aquis Park Gold Coast QLD Professional

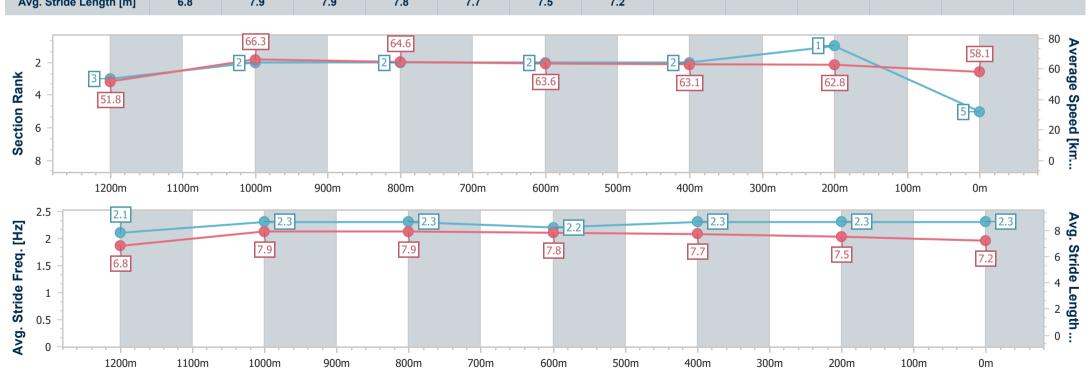
Race 6: CORPSURE BENCHMARK 68 Handicap - 1350m



19 November 2022 - 15:29

Track Rating: Good 3, Weather: Fine, Rail Position: +3.5m 1800m-350m (Cutaway); True in Home straight

Section	Overall	1200m	1000m	800m	600m	400m	200m
Section Times	1:18.99 [5] (0:10.44)	1:08.55 [3] (0:10.86)	0:57.69 [2] (0:11.15)	0:46.54 [2] (0:11.31)	0:35.23 [2] (0:11.38)	0:23.85 [2] (0:11.48)	0:12.37 [1] (0:12.37)
Average Speed [km/h]	51.8	66.3	64.6	63.6	63.1	62.8	58.1
Top Speed [km/h]	64.3	67.8	65.8	64.6	64.0	63.9	61.2
Avg. Dist. to Rail [m]	0.7	0.8	0.1	0.4	0.3	0.4	2.9
Avg. Stride Freq. [Hz]	2.1	2.3	2.3	2.2	2.3	2.3	2.3
Avg. Stride Length [m]	6.8	7.9	7.9	7.8	7.7	7.5	7.2



Report Created: Sat 19 November 2022 15:49 GMT+10

[] Ranking at each section and finish

-:--- No data available at this section

NA No data available





Horse/Jockey Name Federal Agent Final Rank 6 Fastest Section Time (Section) 0:11.00 (1200m) Top Speed [km/h] (Section) 67.1 (1200m) Race State Finished



Aquis Park Gold Coast QLD Professional

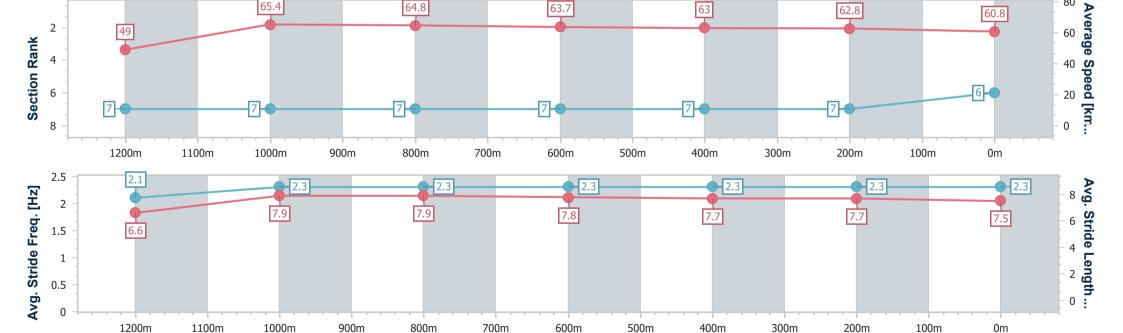
Race 6: CORPSURE BENCHMARK 68 Handicap - 1350m



19 November 2022 - 15:29

Track Rating: Good 3, Weather: Fine, Rail Position: +3.5m 1800m-350m (Cutaway); True in Home straight

Section	Overall	1200m	1000m	800m	600m	400m	200m
Section Times	1:19.22 [6] (0:11.04)	1:08.18 [7] (0:11.00)	0:57.18 [7] (0:11.17)	0:46.01 [7] (0:11.31)	0:34.70 [7] (0:11.40)	0:23.30 [7] (0:11.48)	0:11.82 [7] (0:11.82)
Average Speed [km/h]	49.0	65.4	64.8	63.7	63.0	62.8	60.8
Top Speed [km/h]	66.7	67.1	65.6	64.7	63.9	63.9	63.0
Avg. Dist. to Rail [m]	6.0	2.1	0.8	0.3	0.4	2.3	6.6
Avg. Stride Freq. [Hz]	2.1	2.3	2.3	2.3	2.3	2.3	2.3
Avg. Stride Length [m]	6.6	7.9	7.9	7.8	7.7	7.7	7.5



Report Created: Sat 19 November 2022 15:49 GMT+10

[] Ranking at each section and finish

-:--- No data available at this section

NA No data available



Page 8/10



Horse/Jockey Name	Avenue Of Stars
Final Rank	7
Fastest Section Time (Section)	0:10.94 (1200m)
Top Speed [km/h] (Section)	67.6 (1200m)
Race State	Finished



Aguis Park Gold Coast QLD Professional

Race 6: CORPSURE BENCHMARK 68 Handicap - 1350m



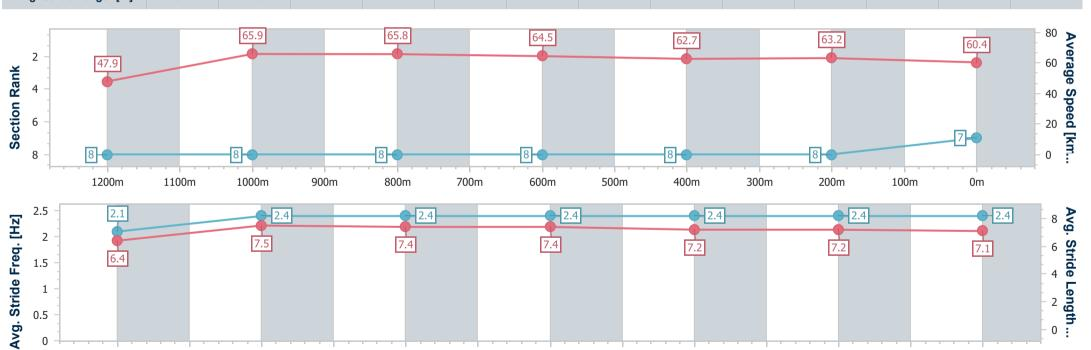
19 November 2022 - 15:29

300m

200m

Track Rating: Good 3, Weather: Fine, Rail Position: +3.5m 1800m-350m (Cutaway); True in Home straight

Section	Overall	1200m	1000m	800m	600m	400m	200m	
Section Times	1:19.33 [7] (0:11.31)	1:08.02 [8] (0:10.94)	0:57.08 [8] (0:11.01)	0:46.07 [8] (0:11.24)	0:34.83 [8] (0:11.51)	0:23.32 [8] (0:11.39)	0:11.93 [8] (0:11.93)	
Average Speed [km/h]	47.9	65.9	65.8	64.5	62.7	63.2	60.4	
Top Speed [km/h]	63.2	67.6	66.7	65.8	64.0	64.5	62.7	
Avg. Dist. to Rail [m]	6.4	0.9	1.5	1.5	0.6	0.8	3.3	
Avg. Stride Freq. [Hz]	2.1	2.4	2.4	2.4	2.4	2.4	2.4	
Avg. Stride Length [m]	6.4	7.5	7.4	7.4	7.2	7.2	7.1	



600m

500m

400m

Report Created: Sat 19 November 2022 15:49 GMT+10

1100m

1000m

900m

800m

700m

[] Ranking at each section and finish

No data available at this section -0----

1200m

No data available NA

0



0m

Page 9/10

100m



Horse/Jockey Name Du Maurier Final Rank 8 Fastest Section Time (Section) Top Speed [km/h] (Section) Race State Du Maurier 67.4 (1200m) Finished



Aquis Park Gold Coast QLD Professional

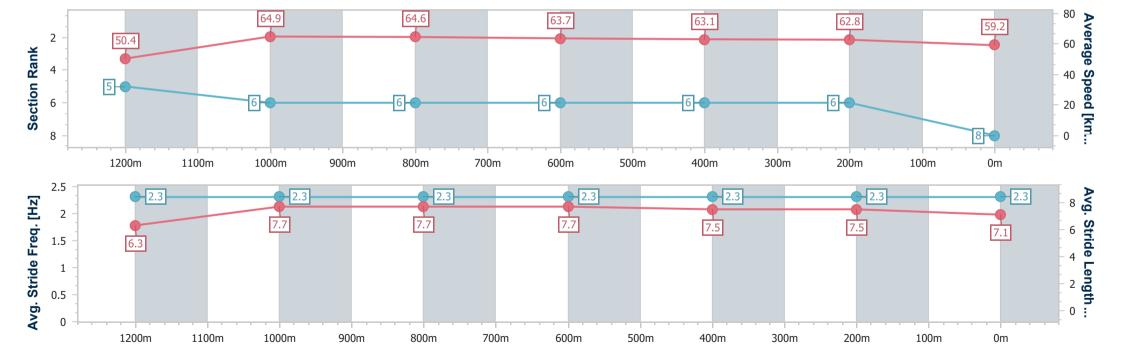
Race 6: CORPSURE BENCHMARK 68 Handicap - 1350m



19 November 2022 - 15:29

Track Rating: Good 3, Weather: Fine, Rail Position: +3.5m 1800m-350m (Cutaway); True in Home straight

Castian	Overell	4200	4000	000	C00	400	200
Section	Overall	1200m	1000m	800m	600m	400m	200m
Section Times	1:19.34 [8] (0:10.71)	1:08.63 [5] (0:11.10)	0:57.53 [6] (0:11.17)	0:46.36 [6] (0:11.31)	0:35.05 [6] (0:11.40)	0:23.65 [6] (0:11.50)	0:12.15 [6] (0:12.15)
Average Speed [km/h]	50.4	64.9	64.6	63.7	63.1	62.8	59.2
Top Speed [km/h]	60.5	67.4	65.5	65.2	63.5	63.4	61.7
Avg. Dist. to Rail [m]	4.1	1.6	0.6	0.2	0.2	1.2	4.9
Avg. Stride Freq. [Hz]	2.3	2.3	2.3	2.3	2.3	2.3	2.3
Avg. Stride Length [m]	6.3	7.7	7.7	7.7	7.5	7.5	7.1



Report Created: Sat 19 November 2022 15:49 GMT+10

[] Ranking at each section and finish

-:--- No data available at this section

NA No data available



Page 10/10