

Aquis Park Gold Coast QLD Professional

Race 7: CORPSURE Class 2 Handicap - 1300m



19 November 2022 - 16:09

Track Rating: Good 3, Weather: Fine, Rail Position: +3.5m 1800m-350m (Cutaway); True in Home straight

Section Field		5				Overall 1:15.55 (0:08.10)	1200m 1:07.45 (0:10.47)	1000m 0:56.98 (0:10.50)	800m 0:46.48 (0:10.84)	600m 0:35.64 (0:11.43)	400m 0:24.21 (0:11.91)	Last 600m 0:35.64	
Rank	TAB	B Horse/Jockey	Barrier	Top Speed [km/h]	Fastest Section								Distance Travelled [m]
1	3	DARK HORSE Martin Harley	3	70.9 1200m	0:08.23 Overall	1:15.55 [1] (0:08.23)	1:07.32 [2] (0:10.64)	0:56.68 [2] (0:10.60)	0:46.08 [2] (0:10.84)	0:35.24 [3] (0:11.42)	0:23.82 [3] (0:11.52)	0:35.24	
2	4	SMART STAR PRINCE Robbie Fradd	2	68.7 1000m	0:08.38 Overall	1:15.60 [2] (0:08.38)	1:07.22 [4] (0:10.78)	0:56.44 [4] (0:10.72)	0:45.72 [4] (0:10.84)	0:34.88 [4] (0:11.12)	0:23.76 [5] (0:11.60)	0:34.88	+4
3	6	EYE SHOOT TO WIN Scott Galloway	5	68.6 1000m	0:08.48 Overall	1:15.68 [3] (0:08.48)	1:07.20 [6] (0:10.85)	0:56.35 [5] (0:10.69)	0:45.66 [5] (0:10.86)	0:34.80 [5] (0:11.07)	0:23.73 [4] (0:11.58)	0:34.80	+1
4	8	ROSE OF TAORMINA Corey Bayliss	4	70.7 1000m	0:08.31 Overall	1:16.12 [4] (0:08.31)	1:07.81 [3] (0:10.66)	0:57.15 [3] (0:10.68)	0:46.47 [3] (0:10.59)	0:35.88 [2] (0:11.26)	0:24.62 [2] (0:11.87)	0:35.88	+0
5	2	JETFOIL Jason Taylor	8	67.9 1000m	0:08.46 Overall	1:16.18 [5] (0:08.46)	1:07.72 [5] (0:11.08)	0:56.64 [7] (0:10.75)	0:45.89 [7] (0:10.91)	0:34.98 [7] (0:11.22)	0:23.76 [7] (0:11.49)	0:34.98	+3
5	9	JIMMY NEUTRON Rikki Jamieson	6	69.0 1200m	0:08.60 Overall	1:16.18 [5] (0:08.60)	1:07.58 [7] (0:10.86)	0:56.72 [6] (0:10.64)	0:46.08 [6] (0:10.94)	0:35.14 [6] (0:11.30)	0:23.84 [6] (0:11.52)	0:35.14	-1
7	10	TUFFNUT Madeleine Wishart	10	68.3 1000m	0:08.78 Overall	1:16.46 [7] (0:08.78)	1:07.68 [8] (0:10.92)	0:56.76 [8] (0:10.75)	0:46.01 [8] (0:10.85)	0:35.16 [8] (0:11.28)	0:23.88 [8] (0:11.74)	0:35.16	-2
8	1	KINGSCOTE Georgina Cartwright	1	70.8 1000m	0:08.10 Overall	1:16.53 [8] (0:08.10)	1:08.43 [1] (0:10.47)	0:57.96 [1] (0:10.50)	0:47.46 [1] (0:10.84)	0:36.62 [1] (0:11.43)	0:25.19 [1] (0:12.18)	0:36.62	-1

Scratched: Peregrination (#5), Agent Of Mayhem (#7)

Report Created: Sat 19 November 2022 17:21 GMT (Note: Timing is based on position data)

[] Ranking at each section and finish .:-..- No data available at this section

No data available

NA

SCN Saddle cloth number

DNF Did not finishDNT Did not track





Aquis Park Gold Coast QLD Professional

Race 7: CORPSURE Class 2 Handicap - 1300m



19 November 2022 - 16:09

Track Rating: Good 3, Weather: Fine, Rail Position: +3.5m 1800m-350m (Cutaway); True in Home straight

Section Field						200m 0:12.30 (0:12.30)			Last 600m 0:35.64	
Rank	TAB	Horse/Jockey	Barrier	Top Speed [km/h]	Fastest Section		Margin			Distance Travelled [m]
1	3	DARK HORSE Martin Harley	3	70.9 1200m	0:08.23 Overall	0:12.30 [1] (0:12.30)	1:15.55		0:35.24	
2	4	SMART STAR PRINCE Robbie Fradd	2	68.7 1000m	0:08.38 Overall	0:12.16 [4] (0:12.16)	0.2L		0:34.88	+4
3	6	EYE SHOOT TO WIN Scott Galloway	5	68.6 1000m	0:08.48 Overall	0:12.15 [3] (0:12.15)	0.6L		0:34.80	+1
4	8	ROSE OF TAORMINA Corey Bayliss	4	70.7 1000m	0:08.31 Overall	0:12.75 [2] (0:12.75)	3.1L		0:35.88	+0
5	2	JETFOIL Jason Taylor	8	67.9 1000m	0:08.46 Overall	0:12.27 [6] (0:12.27)	3.3L		0:34.98	+3
5	9	JIMMY NEUTRON Rikki Jamieson	6	69.0 1200m	0:08.60 Overall	0:12.32 [7] (0:12.32)	3.3L		0:35.14	-1
7	10	TUFFNUT Madeleine Wishart	10	68.3 1000m	0:08.78 Overall	0:12.14 [8] (0:12.14)	4.8L		0:35.16	-2
8	1	KINGSCOTE Georgina Cartwright	1	70.8 1000m	0:08.10 Overall	0:13.01 [5] (0:13.01)	5.1L		0:36.62	-1

Scratched: Peregrination (#5), Agent Of Mayhem (#7)

Report Created: Sat 19 November 2022 17:21 GMT (Note: Timing is based on position data)

[] Ranking at each section and finish :--.- No data available at this section

NA

No data available at this section.

No data available

SCN Saddle cloth number
DNF Did not finish
DNT Did not track





Horse/Jockey Name Dark Horse Final Rank 1 Fastest Section Time (Section) 0:08.23 (Overall) Top Speed [km/h] (Section) 70.9 (1200m) Race State Finished



Aguis Park Gold Coast QLD Professional

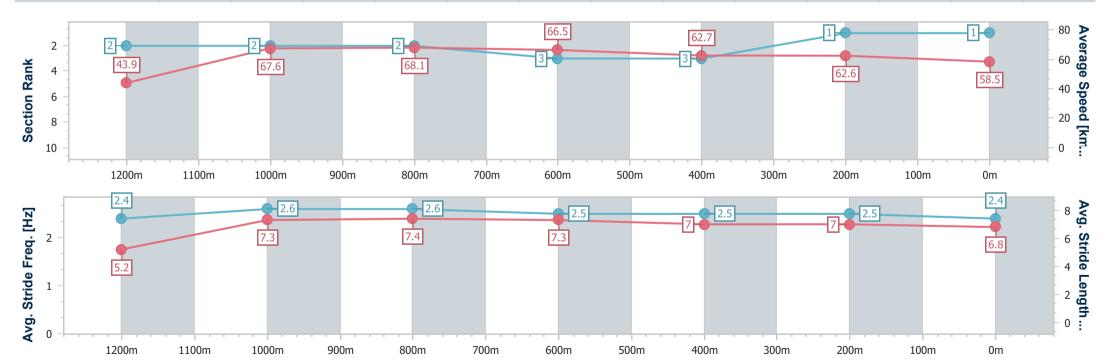
Race 7: CORPSURE Class 2 Handicap - 1300m



19 November 2022 - 16:09

Track Rating: Good 3, Weather: Fine, Rail Position: +3.5m 1800m-350m (Cutaway); True in Home straight

Section	Overall	1200m	1000m	800m	600m	400m	200m
Section Times	1:15.55 [1] (0:08.23)	1:07.32 [2] (0:10.64)	0:56.68 [2] (0:10.60)	0:46.08 [2] (0:10.84)	0:35.24 [3] (0:11.42)	0:23.82 [3] (0:11.52)	0:12.30 [1] (0:12.30)
Average Speed [km/h]	43.9	67.6	68.1	66.5	62.7	62.6	58.5
Top Speed [km/h]	62.9	70.9	69.1	68.3	64.8	65.0	65.1
Avg. Dist. to Rail [m]	4.2	2.7	0.6	0.6	0.8	0.8	3.9
Avg. Stride Freq. [Hz]	2.4	2.6	2.6	2.5	2.5	2.5	2.4
Avg. Stride Length [m]	5.2	7.3	7.4	7.3	7.0	7.0	6.8



Report Created: Sat 19 November 2022 17:21 GMT+10

[] Ranking at each section and finish

-:--- No data available at this section

NA No data available





Horse/Jockey Name Smart Star Prince Final Rank 2 Fastest Section Time (Section) 0:08.38 (Overall) Top Speed [km/h] (Section) 68.7 (1000m) Race State Finished



Aguis Park Gold Coast QLD Professional

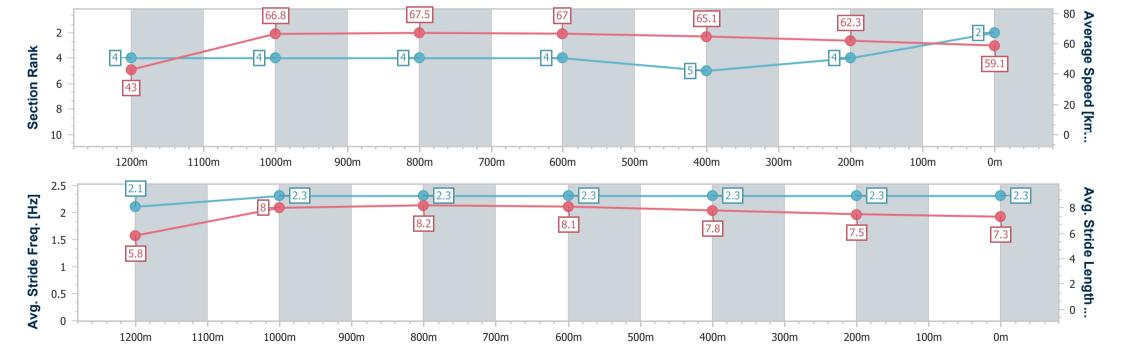
Race 7: CORPSURE Class 2 Handicap - 1300m



19 November 2022 - 16:09

Track Rating: Good 3, Weather: Fine, Rail Position: +3.5m 1800m-350m (Cutaway); True in Home straight

Section	Overall	1200m	1000m	800m	600m	400m	200m
Section Times	1:15.60 [2] (0:08.38)	1:07.22 [4] (0:10.78)	0:56.44 [4] (0:10.72)	0:45.72 [4] (0:10.84)	0:34.88 [4] (0:11.12)	0:23.76 [5] (0:11.60)	0:12.16 [4] (0:12.16)
Average Speed [km/h]	43.0	66.8	67.5	67.0	65.1	62.3	59.1
Top Speed [km/h]	63.2	67.8	68.7	67.5	66.5	62.9	61.1
Avg. Dist. to Rail [m]	2.0	0.4	1.4	2.2	1.1	2.4	6.0
Avg. Stride Freq. [Hz]	2.1	2.3	2.3	2.3	2.3	2.3	2.3
Avg. Stride Length [m]	5.8	8.0	8.2	8.1	7.8	7.5	7.3



Report Created: Sat 19 November 2022 17:21 GMT+10

[] Ranking at each section and finish

-:--- No data available at this section

NA No data available



Page 4/10



Horse/Jockey Name Eye Shoot To Win Final Rank 3 Fastest Section Time (Section) 0:08.48 (Overall) Top Speed [km/h] (Section) 68.6 (1000m) Race State Finished



Aguis Park Gold Coast QLD Professional

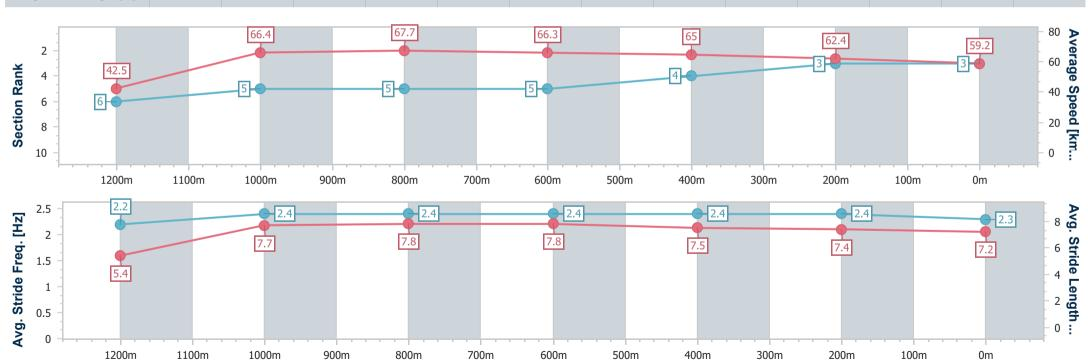
Race 7: CORPSURE Class 2 Handicap - 1300m



19 November 2022 - 16:09

Track Rating: Good 3, Weather: Fine, Rail Position: +3.5m 1800m-350m (Cutaway); True in Home straight

Section	Overall	1200m	1000m	800m	600m	400m	200m	
Section Times	1:15.68 [3] (0:08.48)	1:07.20 [6] (0:10.85)	0:56.35 [5] (0:10.69)	0:45.66 [5] (0:10.86)	0:34.80 [5] (0:11.07)	0:23.73 [4] (0:11.58)	0:12.15 [3] (0:12.15)	
Average Speed [km/h]	42.5	66.4	67.7	66.3	65.0	62.4	59.2	
Top Speed [km/h]	61.3	68.3	68.6	67.1	66.0	64.0	61.7	
Avg. Dist. to Rail [m]	4.5	1.8	0.8	0.2	0.2	2.4	6.7	
Avg. Stride Freq. [Hz]	2.2	2.4	2.4	2.4	2.4	2.4	2.3	
Avg. Stride Length [m]	5.4	7.7	7.8	7.8	7.5	7.4	7.2	



Report Created: Sat 19 November 2022 17:21 GMT+10

[] Ranking at each section and finish

-:--- No data available at this section

NA No data available



Page 5/10



Horse/Jockey Name Rose Of Taormina Final Rank 4 Fastest Section Time (Section) 0:08.31 (Overall) Top Speed [km/h] (Section) 70.7 (1000m) Race State Finished



Aguis Park Gold Coast QLD Professional

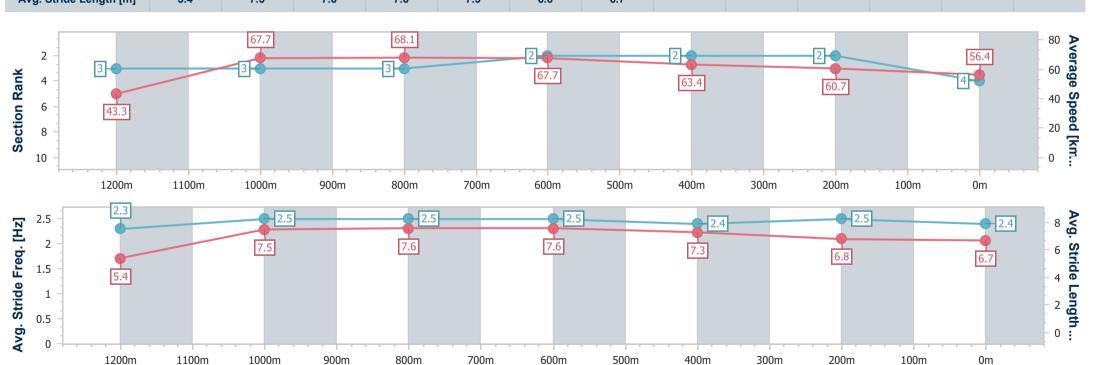
Race 7: CORPSURE Class 2 Handicap - 1300m



19 November 2022 - 16:09

Track Rating: Good 3, Weather: Fine, Rail Position: +3.5m 1800m-350m (Cutaway); True in Home straight

Section	Overall	1200m	1000m	800m	600m	400m	200m
Section Times	1:16.12 [4] (0:08.31)	1:07.81 [3] (0:10.66)	0:57.15 [3] (0:10.68)	0:46.47 [3] (0:10.59)	0:35.88 [2] (0:11.26)	0:24.62 [2] (0:11.87)	0:12.75 [2] (0:12.75)
Average Speed [km/h]	43.3	67.7	68.1	67.7	63.4	60.7	56.4
Top Speed [km/h]	62.2	70.5	70.7	70.6	66.3	62.9	59.0
Avg. Dist. to Rail [m]	4.1	3.5	2.1	1.6	1.5	1.0	4.3
Avg. Stride Freq. [Hz]	2.3	2.5	2.5	2.5	2.4	2.5	2.4
Avg. Stride Length [m]	5.4	7.5	7.6	7.6	7.3	6.8	6.7



Report Created: Sat 19 November 2022 17:21 GMT+10

[] Ranking at each section and finish

-:--- No data available at this section

NA No data available



Page 6/10



Horse/Jockey Name Final Rank Fastest Section Time (Section) Top Speed [km/h] (Section) Race State Jetfoil 5 0:08.46 (Overall) 67.9 (1000m) Finished



Aquis Park Gold Coast QLD Professional

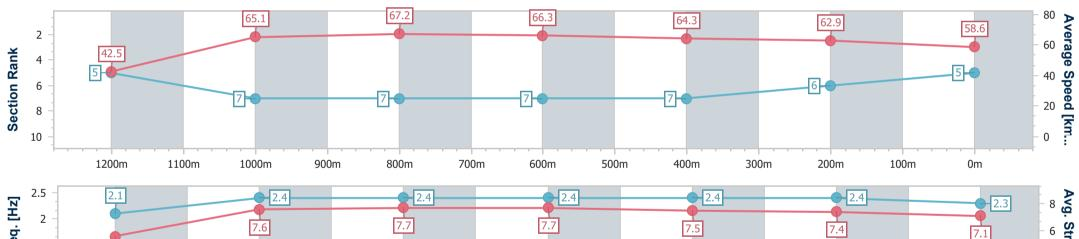
Race 7: CORPSURE Class 2 Handicap - 1300m

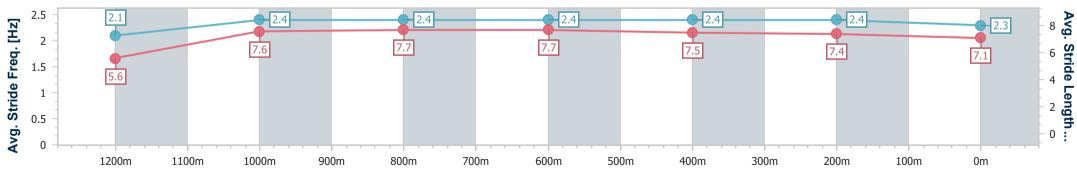


19 November 2022 - 16:09

Track Rating: Good 3, Weather: Fine, Rail Position: +3.5m 1800m-350m (Cutaway): True in Home straight

									, , , , , , , , , , , , , , , , , , , ,	- , ,,		
Section	Overall	1200m	1000m	800m	600m	400m	200m					
Section Times	1:16.18 [5] (0:08.46)	1:07.72 [5] (0:11.08)	0:56.64 [7] (0:10.75)	0:45.89 [7] (0:10.91)	0:34.98 [7] (0:11.22)	0:23.76 [7] (0:11.49)	0:12.27 [6] (0:12.27)					
Average Speed [km/h]	42.5	65.1	67.2	66.3	64.3	62.9	58.6					
Top Speed [km/h]	61.6	66.4	67.9	67.5	66.1	64.9	60.6					
Avg. Dist. to Rail [m]	5.7	2.9	0.7	0.8	0.7	2.9	7.1					
Avg. Stride Freq. [Hz]	2.1	2.4	2.4	2.4	2.4	2.4	2.3					
Avg. Stride Length [m]	5.6	7.6	7.7	7.7	7.5	7.4	7.1					
				67.2								90 .
		65.1		67.2		66.3		64.3		62.9	58.6	80 >





Report Created: Sat 19 November 2022 17:21 GMT+10

[] Ranking at each section and finish

-:--- No data available at this section

NA No data available



Page 7/10



Horse/Jockey Name Final Rank Fastest Section Time (Section) Top Speed [km/h] (Section) Race State Jimmy Neutron 5 0:08.60 (Overall) 69.0 (1200m) Finished



Aguis Park Gold Coast QLD Professional

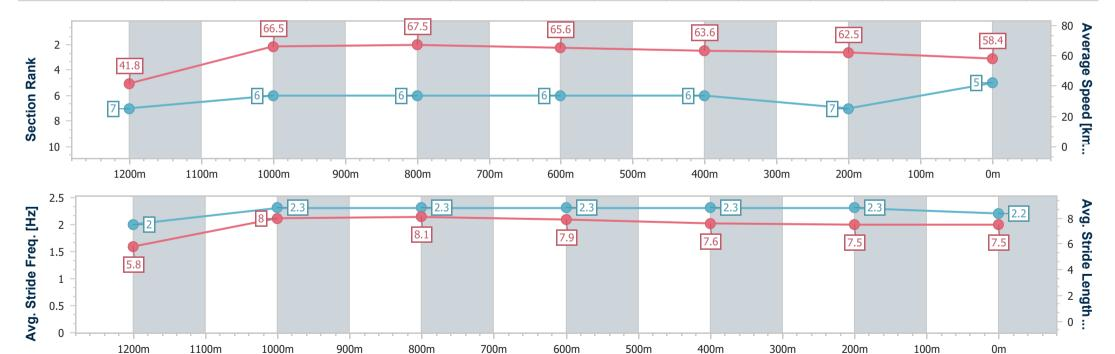
Race 7: CORPSURE Class 2 Handicap - 1300m



19 November 2022 - 16:09

Track Rating: Good 3, Weather: Fine, Rail Position: +3.5m 1800m-350m (Cutaway); True in Home straight

Section	Overall	1200m	1000m	800m	600m	400m	200m
Section Times	1:16.18 [5] (0:08.60)	1:07.58 [7] (0:10.86)	0:56.72 [6] (0:10.64)	0:46.08 [6] (0:10.94)	0:35.14 [6] (0:11.30)	0:23.84 [6] (0:11.52)	0:12.32 [7] (0:12.32)
Average Speed [km/h]	41.8	66.5	67.5	65.6	63.6	62.5	58.4
Top Speed [km/h]	61.1	69.0	68.7	67.9	65.0	64.4	60.5
Avg. Dist. to Rail [m]	5.2	0.9	0.2	0.4	0.6	0.5	4.0
Avg. Stride Freq. [Hz]	2.0	2.3	2.3	2.3	2.3	2.3	2.2
Avg. Stride Length [m]	5.8	8.0	8.1	7.9	7.6	7.5	7.5



Report Created: Sat 19 November 2022 17:21 GMT+10

[] Ranking at each section and finish

-:--- No data available at this section

NA No data available



Page 8/10



Horse/Jockey Name Tuffnut Final Rank 7 Fastest Section Time (Section) Top Speed [km/h] (Section) Race State Tuffnut 68.3 (1000m) Finished



Aguis Park Gold Coast QLD Professional

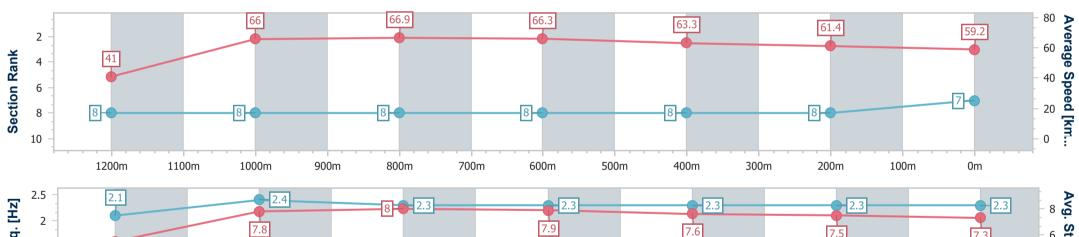
Race 7: CORPSURE Class 2 Handicap - 1300m

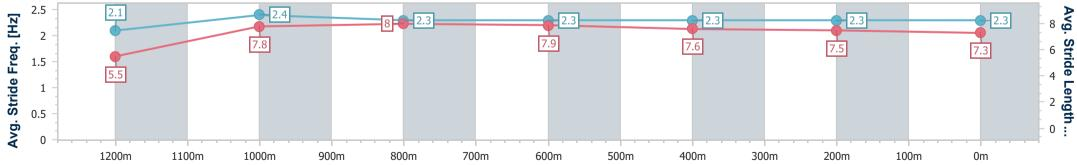


19 November 2022 - 16:09

Track Rating: Good 3, Weather: Fine, Rail Position: +3.5m 1800m-350m (Cutaway); True in Home straight

Section	Overall	1200m	1000m	800m	600m	400m	200m
Section Times	1:16.46 [7] (0:08.78)	1:07.68 [8] (0:10.92)	0:56.76 [8] (0:10.75)	0:46.01 [8] (0:10.85)	0:35.16 [8] (0:11.28)	0:23.88 [8] (0:11.74)	0:12.14 [8] (0:12.14)
Average Speed [km/h]	41.0	66.0	66.9	66.3	63.3	61.4	59.2
Top Speed [km/h]	60.1	68.2	68.3	67.5	64.8	62.0	61.5
Avg. Dist. to Rail [m]	7.0	1.8	0.2	0.3	1.2	1.5	4.9
Avg. Stride Freq. [Hz]	2.1	2.4	2.3	2.3	2.3	2.3	2.3
Avg. Stride Length [m]	5.5	7.8	8.0	7.9	7.6	7.5	7.3





Report Created: Sat 19 November 2022 17:21 GMT+10

[] Ranking at each section and finish

-:--- No data available at this section

NA No data available



Page 9/10



Horse/Jockey Name Final Rank Fastest Section Time (Section) Top Speed [km/h] (Section) Race State Kingscote 8 0:08.10 (Overall) 70.8 (1000m) Finished



Aguis Park Gold Coast QLD Professional

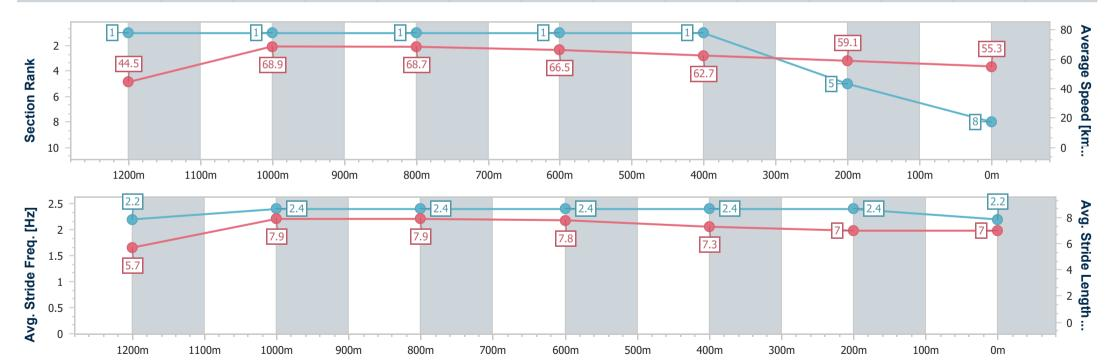
Race 7: CORPSURE Class 2 Handicap - 1300m



19 November 2022 - 16:09

Track Rating: Good 3, Weather: Fine, Rail Position: +3.5m 1800m-350m (Cutaway); True in Home straight

Section	Overall	1200m	1000m	800m	600m	400m	200m
Section Times	1:16.53 [8]	1:08.43 [1]	0:57.96 [1]	0:47.46 [1]	0:36.62 [1]	0:25.19 [1]	0:13.01 [5]
	(0:08.10)	(0:10.47)	(0:10.50)	(0:10.84)	(0:11.43)	(0:12.18)	(0:13.01)
Average Speed [km/h]	44.5	68.9	68.7	66.5	62.7	59.1	55.3
Top Speed [km/h]	66.0	70.0	70.8	68.9	64.9	61.0	57.9
Avg. Dist. to Rail [m]	1.0	0.3	0.5	0.2	0.7	0.5	1.9
Avg. Stride Freq. [Hz]	2.2	2.4	2.4	2.4	2.4	2.4	2.2
Avg. Stride Length [m]	5.7	7.9	7.9	7.8	7.3	7.0	7.0



Report Created: Sat 19 November 2022 17:21 GMT+10

[] Ranking at each section and finish

-:--- No data available at this section

NA No data available



Page 10/10