

Race 8: BECOME A TITANS MEMBER OPEN Handicap - 1200m



19 November 2022 - 16:50

Track Rating: Good 3, Weather: Fine, Rail Position: +3.5m 1800m-350m (Cutaway); True in Home straight

Section Field						Overall 1:09.31 (0:13.61)	1000m 0:55.70 (0:10.60)	800m 0:45.10 (0:10.99)	600m 0:34.11 (0:11.35)	400m 0:22.76 (0:11.23)	200m 0:11.53 (0:11.53)		Last 600m 0:34.11	
Rank	TAB	Horse/Jockey	Barrier	Top Speed [km/h]	Fastest Section							Margin		Distance Travelled [m]
1	7	DRAGON MISS Georgina Cartwright	4	69.5 1000m	0:10.60 1000m	1:09.31 [1] (0:13.61)	0:55.70 [1] (0:10.60)	0:45.10 [1] (0:10.99)	0:34.11 [1] (0:11.35)	0:22.76 [1] (0:11.23)	0:11.53 [1] (0:11.53)	1:09.31	0:34.11	
2	4	KINGSTON'S HERE Anthony Allen	3	66.8 1000m	0:10.83 800m	1:09.48 [2] (0:13.99)	0:55.49 [5] (0:10.95)	0:44.54 [7] (0:10.83)	0:33.71 [7] (0:11.09)	0:22.62 [6] (0:11.31)	0:11.31 [7] (0:11.31)	0.8L	0:33.71	-2
3	5	MORT DOYLE	1	68.5	0:10.69	1:09.48 [3]	0:55.66 [4]	0:44.97 [2]	0:34.06 [3]	0:22.76 [4]	0:11.60 [2]	0.9L	0:34.06	-5
		Martin Harley		1000m	1000m	(0:13.82)	(0:10.69)	(0:10.91)	(0:11.30)	(0:11.16)	(0:11.60)			
4	6	HIGH COST	9	68.9	0:10.74	1:09.78 [4]	0:55.78 [6]	0:45.04 [5]	0:34.20 [5]	0:22.99 [5]	0:11.79 [3]	2.7L	0:34.20	+7
		Rikki Jamieson		1000m	1000m	(0:14.00)	(0:10.74)	(0:10.84)	(0:11.21)	(0:11.20)	(0:11.79)			
5	9	PIVOTAL MOTION	6	68.3	0:10.83	1:09.81 [5]	0:56.06 [3]	0:45.23 [4]	0:34.38 [4]	0:23.09 [3]	0:11.79 [5]	2.9L	0:34.38	+5
		Melea Castle		Overall	1000m	(0:13.75)	(0:10.83)	(0:10.85)	(0:11.29)	(0:11.30)	(0:11.79)			
5	2	SKINS	5	68.1	0:10.80	1:09.81 [5]	0:55.69 [8]	0:44.81 [8]	0:34.01 [8]	0:22.89 [7]	0:11.82 [4]	2.9L	0:34.01	+5
		Robbie Fradd		800m	800m	(0:14.12)	(0:10.88)	(0:10.80)	(0:11.12)	(0:11.07)	(0:11.82)			
7	3	COLPO DI TAMBURO	2	68.3	0:10.73	1:10.14 [7]	0:56.06 [7]	0:45.33 [6]	0:34.42 [6]	0:23.15 [8]	0:11.90 [8]	4.7L	0:34.42	-2
		Micheal Hellyer		1000m	1000m	(0:14.08)	(0:10.73)	(0:10.91)	(0:11.27)	(0:11.25)	(0:11.90)			
8	8	LOVE STRUCK	7	69.5	0:10.80	1:10.40 [8]	0:56.69 [2]	0:45.89 [3]	0:35.06 [2]	0:23.72 [2]	0:12.27 [6]	6.2L	0:35.06	+1
		Madeleine Wishart		1000m	1000m	(0:13.71)	(0:10.80)	(0:10.83)	(0:11.34)	(0:11.45)	(0:12.27)			

Scratched: King Klaus (#1), Siesta Key (#10)

Report Created: Sat 19 November 2022 17:08 GMT (Note: Timing is based on position data)

[] Ranking at each section and finish .:-..- No data available at this section

No data available

NA

SCN Saddle cloth number
DNF Did not finish
DNT Did not track





Horse/Jockey Name	Dragon Miss					
Final Rank	1					
Fastest Section Time (Section)	0:10.60 (1000m)					
Top Speed [km/h] (Section)	69.5 (1000m)					
Pace State	Finished					



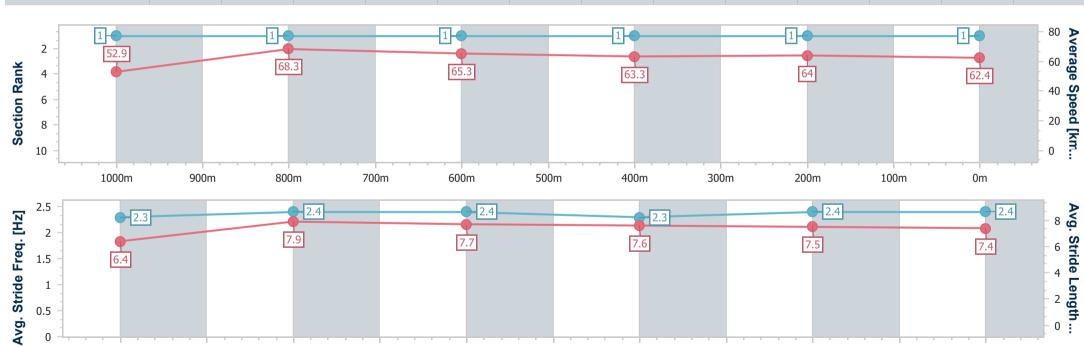
Race 8: BECOME A TITANS MEMBER OPEN Handicap - 1200m



19 November 2022 - 16:50

Track Rating: Good 3, Weather: Fine, Rail Position: +3.5m 1800m-350m (Cutaway); True in Home straight

Section	Overall	1000m	800m	600m	400m	200m			
Section Times	1:09.31 [1] (0:13.61)	0:55.70 [1] (0:10.60)	0:45.10 [1] (0:10.99)	0:34.11 [1] (0:11.35)	0:22.76 [1] (0:11.23)	0:11.53 [1] (0:11.53)			
Average Speed [km/h]	52.9	68.3	65.3	63.3	64.0	62.4			
Top Speed [km/h]	68.0	69.5	66.7	64.5	65.4	65.2			
Avg. Dist. to Rail [m]	3.3	0.7	0.4	0.5	1.2	2.0			
Avg. Stride Freq. [Hz]	2.3	2.4	2.4	2.3	2.4	2.4			
Avg. Stride Length [m]	6.4	7.9	7.7	7.6	7.5	7.4			
		- I						1	- 80 >



0.5 0 1000m 900m 800m 700m 400m 300m 100m 600m 500m 200m 0m

Report Created: Sat 19 November 2022 17:08 GMT+10

[] Ranking at each section and finish

No data available at this section -0----

No data available NA



Page 2/9



Horse/Jockey Name	Kingston's Here						
Final Rank	2						
Fastest Section Time (Section)	0:10.83 (800m)						
Top Speed [km/h] (Section)	66.8 (1000m)						
Race State	Finished						



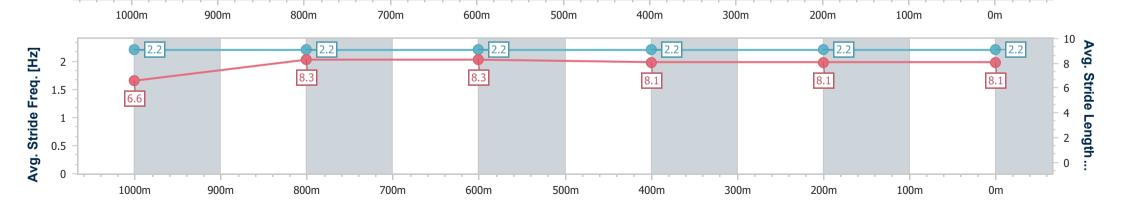
Race 8: BECOME A TITANS MEMBER OPEN Handicap - 1200m



19 November 2022 - 16:50

Track Rating: Good 3, Weather: Fine, Rail Position: +3.5m 1800m-350m (Cutaway): True in Home straight

								350	m (Cutaway); True in Ho	ome straight	
Section	Overall	1000m	800m	600m	400m	200m					
Section Times	1:09.48 [2] (0:13.99)	0:55.49 [5] (0:10.95)	0:44.54 [7] (0:10.83)	0:33.71 [7] (0:11.09)	0:22.62 [6] (0:11.31)	0:11.31 [7] (0:11.31)		'			
Average Speed [km/h]	51.5	66.2	66.1	64.2	63.7	63.6					
Top Speed [km/h]	66.7	66.8	66.6	66.1	65.5	65.5			·		
Avg. Dist. to Rail [m]	3.4	1.3	1.3	1.7	1.2	2.4					
Avg. Stride Freq. [Hz]	2.2	2.2	2.2	2.2	2.2	2.2					
Avg. Stride Length [m]	6.6	8.3	8.3	8.1	8.1	8.1					
2 - 51.5		7	2		7		64.2		63.7	63.6	- 80 - 60 - 40 - 20



Report Created: Sat 19 November 2022 17:08 GMT+10

[] Ranking at each section and finish

-:--- No data available at this section

NA No data available





Horse/Jockey Name	Mort Doyle						
Final Rank	3						
Fastest Section Time (Section)	0:10.69 (1000m)						
Top Speed [km/h] (Section)	68.5 (1000m)						
Race State	Finished						



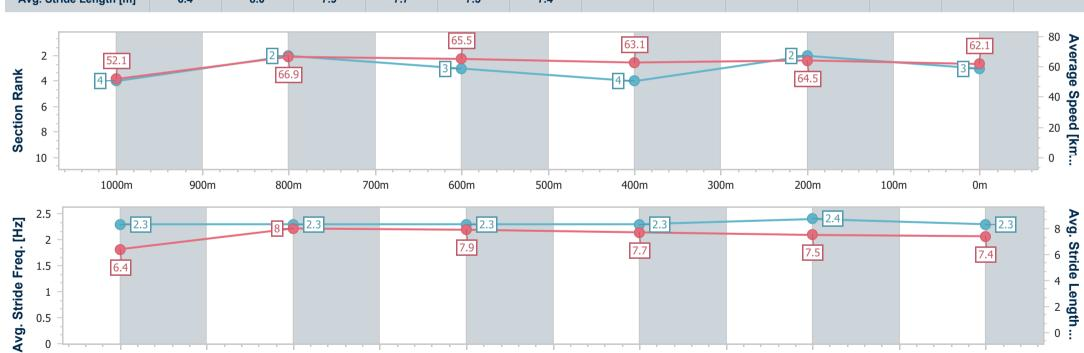
Race 8: BECOME A TITANS MEMBER OPEN Handicap - 1200m



19 November 2022 - 16:50

Track Rating: Good 3, Weather: Fine, Rail Position: +3.5m 1800m-350m (Cutaway); True in Home straight

Section	Overall	1000m	800m	600m	400m	200m			
Section Times	1:09.48 [3] (0:13.82)	0:55.66 [4] (0:10.69)	0:44.97 [2] (0:10.91)	0:34.06 [3] (0:11.30)	0:22.76 [4] (0:11.16)	0:11.60 [2] (0:11.60)			
Average Speed [km/h]	52.1	66.9	65.5	63.1	64.5	62.1			
Top Speed [km/h]	67.5	68.5	66.5	64.7	65.9	65.0			
Avg. Dist. to Rail [m]	0.9	1.0	2.1	1.4	0.4	3.8			
Avg. Stride Freq. [Hz]	2.3	2.3	2.3	2.3	2.4	2.3			
Avg. Stride Length [m]	6.4	8.0	7.9	7.7	7.5	7.4			



500m

400m

300m

200m

Report Created: Sat 19 November 2022 17:08 GMT+10

900m

800m

700m

600m

[] Ranking at each section and finish

-:--- No data available at this section

1000m

NA No data available



0m

Page 4/9

100m



Horse/Jockey Name	High Cost					
Final Rank	4					
Fastest Section Time (Section)	0:10.74 (1000m)					
Top Speed [km/h] (Section)	68.9 (1000m)					
Race State	Finished					



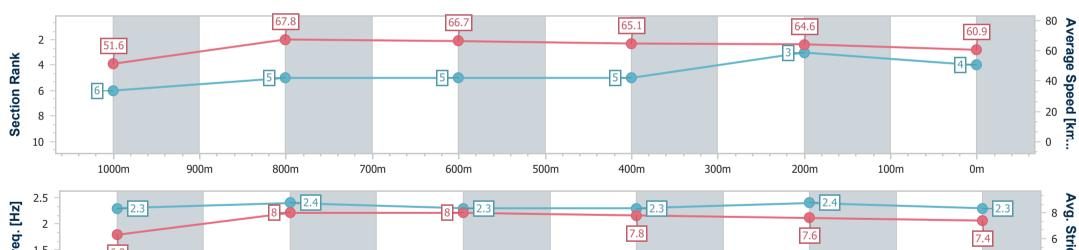
Race 8: BECOME A TITANS MEMBER OPEN Handicap - 1200m

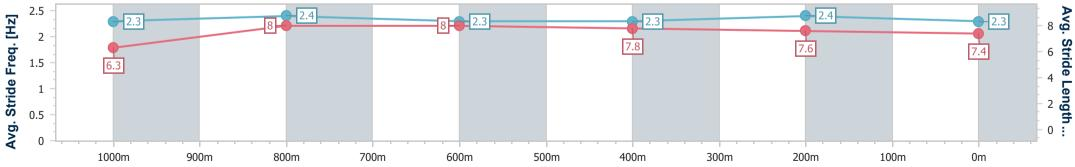


19 November 2022 - 16:50

Track Rating: Good 3, Weather: Fine, Rail Position: +3.5m 1800m-350m (Cutaway); True in Home straight

Section	Overall	1000m	800m	600m	400m	200m
Section Times	1:09.78 [4] (0:14.00)	0:55.78 [6] (0:10.74)	0:45.04 [5] (0:10.84)	0:34.20 [5] (0:11.21)	0:22.99 [5] (0:11.20)	0:11.79 [3] (0:11.79)
Average Speed [km/h]	51.6	67.8	66.7	65.1	64.6	60.9
Top Speed [km/h]	68.2	68.9	68.8	65.9	65.9	64.0
Avg. Dist. to Rail [m]	6.5	2.1	1.5	2.3	3.5	6.0
Avg. Stride Freq. [Hz]	2.3	2.4	2.3	2.3	2.4	2.3
Avg. Stride Length [m]	6.3	8.0	8.0	7.8	7.6	7.4





Report Created: Sat 19 November 2022 17:08 GMT+10

[] Ranking at each section and finish

-:--- No data available at this section

NA No data available





Horse/Jockey Name	Skins						
Final Rank	5						
Fastest Section Time (Section)	0:10.80 (800m)						
Top Speed [km/h] (Section)	68.1 (800m)						
Race State	Finished						



400m

300m

200m

Aguis Park Gold Coast QLD Professional

Race 8: BECOME A TITANS MEMBER OPEN Handicap - 1200m AQUIS PARK



19 November 2022 - 16:50

Track Rating: Good 3, Weather: Fine, Rail Position: +3.5m 1800m-350m (Cutaway); True in Home straight

								Soum	(Cutaway); True in F	iome straignt		
Section	Overall	1000m	800m	600m	400m	200m						
Section Times	1:09.81 [5] (0:14.12)	0:55.69 [8] (0:10.88)	0:44.81 [8] (0:10.80)	0:34.01 [8] (0:11.12)	0:22.89 [7] (0:11.07)	0:11.82 [4] (0:11.82)						
verage Speed [km/h]	51.1	66.8	66.9	65.3	65.4	60.7						
Top Speed [km/h]	66.6	67.9	68.1	66.1	66.8	64.4						
Avg. Dist. to Rail [m]	4.2	1.8	0.9	1.4	4.3	6.4						
Avg. Stride Freq. [Hz]	2.1	2.2	2.2	2.2	2.3	2.2						
vg. Stride Length [m]	6.6	8.4	8.4	8.3	8.0	7.7						
51.1		8			8		7		4		5	- 80 - 60 - 40 - 20
1000m	900m	800)m	700m	600m	500m	400m	300m	200m	100m	0m	
2.5 2 1.5 1 6.6			2.2		2.2		2.2		2.3		2.2	- 9

500m

Report Created: Sat 19 November 2022 17:08 GMT+10

900m

800m

700m

600m

[] Ranking at each section and finish

No data available at this section -:----

1000m

No data available NA



0m

100m



Horse/Jockey Name	Pivotal Motion				
Final Rank	5				
Fastest Section Time (Section)	0:10.83 (1000m)				
Top Speed [km/h] (Section)	68.3 (Overall)				
Pace State	Finished				



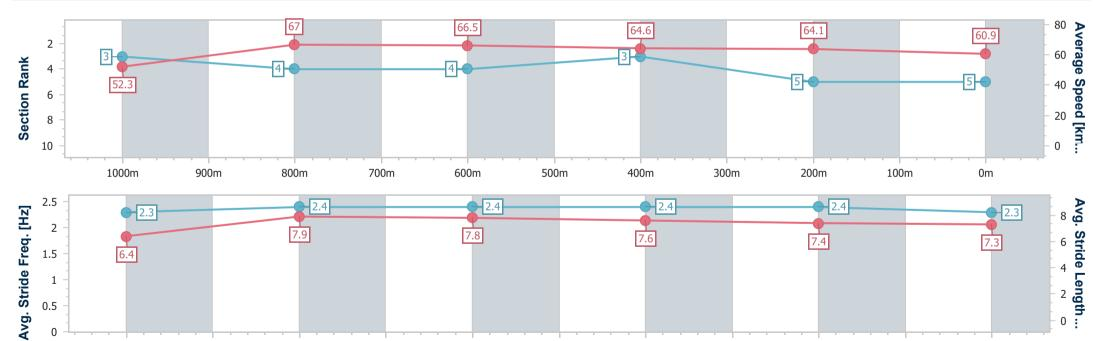
Race 8: BECOME A TITANS MEMBER OPEN Handicap - 1200m



19 November 2022 - 16:50

Track Rating: Good 3, Weather: Fine, Rail Position: +3.5m 1800m-350m (Cutaway); True in Home straight

Section	Overall	1000m	800m	600m	400m	200m
Section Times	1:09.81 [5] (0:13.75)	0:56.06 [3] (0:10.83)	0:45.23 [4] (0:10.85)	0:34.38 [4] (0:11.29)	0:23.09 [3] (0:11.30)	0:11.79 [5] (0:11.79)
Average Speed [km/h]	52.3	67.0	66.5	64.6	64.1	60.9
Top Speed [km/h]	68.3	68.0	68.1	66.8	65.4	64.4
Avg. Dist. to Rail [m]	4.7	1.2	1.1	2.1	3.8	6.0
Avg. Stride Freq. [Hz]	2.3	2.4	2.4	2.4	2.4	2.3
Avg. Stride Length [m]	6.4	7.9	7.8	7.6	7.4	7.3



500m

400m

300m

200m

Report Created: Sat 19 November 2022 17:08 GMT+10

900m

800m

700m

600m

[] Ranking at each section and finish

-:--- No data available at this section

1000m

NA No data available



0m

Page 7/9

100m



Horse/Jockey Name	Colpo Di Tamburo
Final Rank	7
Fastest Section Time (Section)	0:10.73 (1000m)
Top Speed [km/h] (Section)	68.3 (1000m)
Race State	Finished



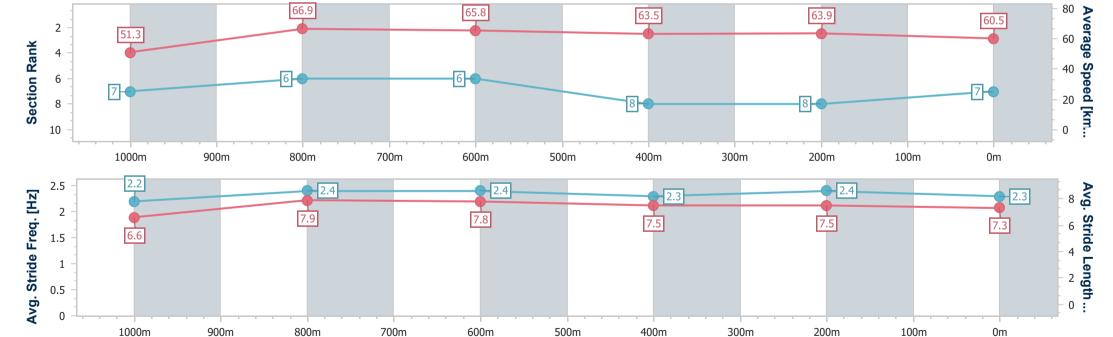
Race 8: BECOME A TITANS MEMBER OPEN Handicap - 1200m



19 November 2022 - 16:50

Track Rating: Good 3, Weather: Fine, Rail Position: +3.5m 1800m-350m (Cutaway); True in Home straight

Section	Overall	1000m	800m	600m	400m	200m
Section Times	1:10.14 [7] (0:14.08)	0:56.06 [7] (0:10.73)	0:45.33 [6] (0:10.91)	0:34.42 [6] (0:11.27)	0:23.15 [8] (0:11.25)	0:11.90 [8] (0:11.90)
Average Speed [km/h]	51.3	66.9	65.8	63.5	63.9	60.5
Top Speed [km/h]	66.3	68.3	67.4	65.0	64.8	63.4
Avg. Dist. to Rail [m]	2.1	0.2	1.0	1.2	1.0	1.1
Avg. Stride Freq. [Hz]	2.2	2.4	2.4	2.3	2.4	2.3
Avg. Stride Length [m]	6.6	7.9	7.8	7.5	7.5	7.3



Report Created: Sat 19 November 2022 17:08 GMT+10

[] Ranking at each section and finish

-:--- No data available at this section

NA No data available



Page 8/9



Horse/Jockey Name	Love Struck
Final Rank	8
Fastest Section Time (Section)	0:10.80 (1000m)
Top Speed [km/h] (Section)	69.5 (1000m)
Race State	Finished



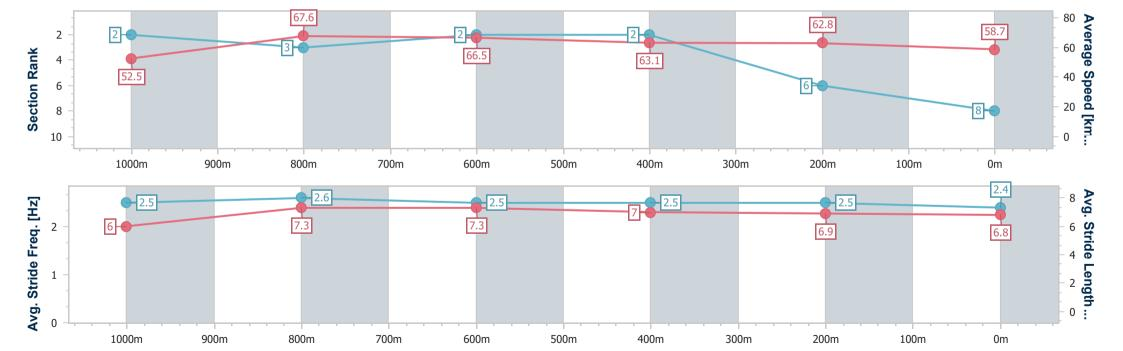
Race 8: BECOME A TITANS MEMBER OPEN Handicap - 1200m



19 November 2022 - 16:50

Track Rating: Good 3, Weather: Fine, Rail Position: +3.5m 1800m-350m (Cutaway); True in Home straight

Section	Overall	1000m	800m	600m	400m	200m
Section Times	1:10.40 [8] (0:13.71)	0:56.69 [2] (0:10.80)	0:45.89 [3] (0:10.83)	0:35.06 [2] (0:11.34)	0:23.72 [2] (0:11.45)	0:12.27 [6] (0:12.27)
Average Speed [km/h]	52.5	67.6	66.5	63.1	62.8	58.7
Top Speed [km/h]	68.8	69.5	67.9	64.7	65.1	61.4
Avg. Dist. to Rail [m]	5.8	2.8	0.6	1.2	0.4	3.9
Avg. Stride Freq. [Hz]	2.5	2.6	2.5	2.5	2.5	2.4
Avg. Stride Length [m]	6.0	7.3	7.3	7.0	6.9	6.8



Report Created: Sat 19 November 2022 17:08 GMT+10

[] Ranking at each section and finish

-:--- No data available at this section

NA No data available



Page 9/9