

Race 3: NRG SERVICES PARTNERS APPRECIATION RACE Maiden Handicap - 1300m

19 November 2022 - 17:42



Track Rating: Good 3, Weather: Fine, Rail Position: +5m Entire Course

Section Field		5				Overall 1:18.94 (0:08.36)	1200m 1:10.58 (0:10.92)	1000m 0:59.66 (0:11.11)	800m 0:48.55 (0:11.68)	600m 0:36.87 (0:12.16)	400m 0:24.71 (0:12.42)	Last 600m 0:36.87	
Rank	TAB	B Horse/Jockey	Barrier	Top Speed [km/h]	Fastest Section								Distance Travelled [m]
1	8	AMBER ONE	10	67.0	0:08.82	1:18.94 [1]	1:10.12 [9]	0:59.16 [9]	0:47.76 [8]	0:36.23 [6]	0:24.02 [6]	0:36.23	
		Montanna Savva		1200m	Overall	(0:08.82)	(0:10.96)	(0:11.40)	(0:11.53)	(0:12.21)	(0:12.06)		
2	10	GATEWAYS	1	68.2	0:08.43	1:19.63 [2]	1:11.20 [3]	1:00.34 [2]	0:49.17 [4]	0:37.49 [2]	0:25.32 [2]	0:37.49	-3
		Beau-Dene Appo		1200m	Overall	(0:08.43)	(0:10.86)	(0:11.17)	(0:11.68)	(0:12.17)	(0:12.34)		
3	4	BRINGME	4	68.0	0:08.48	1:20.08 [3]	1:11.60 [5]	1:00.80 [1]	0:49.69 [1]	0:38.01 [1]	0:25.85 [1]	0:38.01	-4
		Matthew Powell		1200m	Overall	(0:08.48)	(0:10.80)	(0:11.11)	(0:11.68)	(0:12.16)	(0:12.65)		
4	3	REOJOAN	7	68.1	0:08.47	1:20.23 [4]	1:11.76 [6]	1:00.90 [4]	0:49.83 [2]	0:37.86 [5]	0:25.56 [4]	0:37.86	-1
		Jake Molloy		1200m	Overall	(0:08.47)	(0:10.86)	(0:11.07)	(0:11.97)	(0:12.30)	(0:12.45)		
5	5	NEWMARKET MISS	6	66.5	0:08.42	1:20.54 [5]	1:12.12 [4]	1:00.97 [7]	0:49.51 [7]	0:37.73 [8]	0:25.48 [7]	0:37.73	-2
		Stephanie Lacy		1200m	Overall	(0:08.42)	(0:11.15)	(0:11.46)	(0:11.78)	(0:12.25)	(0:12.37)		
6	6	DESHORENTE	5	66.2	0:08.46	1:20.70 [6]	1:12.24 [7]	1:01.16 [8]	0:49.82 [6]	0:37.99 [7]	0:25.67 [8]	0:37.99	-5
		Emma MacPherson		1200m	Overall	(0:08.46)	(0:11.08)	(0:11.34)	(0:11.83)	(0:12.32)	(0:12.59)		
7	7	LADY ORATORIO	2	67.4	0:08.40	1:20.92 [7]	1:12.52 [2]	1:01.37 [6]	0:49.81 [9]	0:37.86 [9]	0:25.33 [9]	0:37.86	-5
		Cecily Eaton		1200m	Overall	(0:08.40)	(0:11.15)	(0:11.56)	(0:11.95)	(0:12.53)	(0:12.57)		
8	1	GLENGARRY	8	67.4	0:08.59	1:21.19 [8]	1:12.60 [8]	1:01.60 [5]	0:50.42 [5]	0:38.67 [4]	0:26.41 [3]	0:38.67	-8
		Nick Keal		1200m	Overall	(0:08.59)	(0:11.00)	(0:11.18)	(0:11.75)	(0:12.26)	(0:12.46)		
9	9	ORACLE'S DRUMMER	11	67.9	0:08.36	1:21.37 [9]	1:13.01 [1]	1:02.08 [3]	0:50.96 [3]	0:39.06 [3]	0:26.53 [5]	0:39.06	-3
		Tessa Townsend		1200m	Overall	(0:08.36)	(0:10.93)	(0:11.12)	(0:11.90)	(0:12.53)	(0:13.27)		

Scratched: Duchess Bree (#11), Metaverse (#2), Timstar (#12)

Report Created: Sat 19 November 2022 18:12 GMT (Note: Timing is based on position data)

[] Ranking at each section and finish .:-..- No data available at this section

NA No data available

SCN Saddle cloth number
DNF Did not finish
DNT Did not track





Race 3: NRG SERVICES PARTNERS APPRECIATION RACE Maiden Handicap - 1300m

19 November 2022 - 17:42



Track Rating: Good 3, Weather: Fine, Rail Position: +5m Entire Course

Montanna Savva 1200m Overall (0:11.96)	ctio	n imes	3				200m 0:12.29 (0:12.29)	Last 600i 0:36.87
Montanna Savva 1200m Overall (0:11.96) 0:37.49	ank	TAB	B Horse/Jockey	Barrier				
2 10 GATEWAYS 1 68.2 0:08.43 0:12.98 [1] 0:37.49 Beau-Dene Appo 1200m Overall (0:12.98) 3 4 BRINGME 4 68.0 0:08.48 0:13.20 [2] 0:38.01 Matthew Powell 1200m Overall (0:13.20) 4 3 REOJOAN 7 68.1 0:08.47 0:13.11 [5] 0:37.86 Jake Molloy 1200m Overall (0:13.11) 5 5 NEWMARKET MISS 6 66.5 0:08.42 0:13.11 [6] 0:37.73 Stephanie Lacy 1200m Overall (0:13.11) 5 6 DESHORENTE 5 66.2 0:08.46 0:13.08 [7] 0:37.99 Emma MacPherson 1200m Overall (0:13.08) 7 7 LADY ORATORIO 2 67.4 0:08.40 0:12.76 [9] 0:37.86 Cecily Eaton 1200m Overall (0:13.95) 8 1 GLENGARRY 8 67.4 0:08.59 0:13.95 [4] 0:38.67 Nick Keal 1200m Overall (0:13.95)	1	8	AMBER ONE	10	67.0	0:08.82	0:11.96 [3]	0:36.23
Beau-Dene Appo 1200m Overall (0:12.98) Beau-Dene Appo 1200m Overall (0:13.20 2			Montanna Savva		1200m	Overall	(0:11.96)	
BRINGME	2	10	GATEWAYS	1	68.2	0:08.43	0:12.98 [1]	0:37.49
Matthew Powell 1200m Overall (0:13.20) 4 3 REOJOAN 7 68.1 0:08.47 0:13.11 [5] 0:37.86 Jake Molloy 1200m Overall (0:13.11) 5 NEWMARKET MISS 6 66.5 0:08.42 0:13.11 [6] 0:37.73 Stephanie Lacy 1200m Overall (0:13.11) 6 DESHORENTE 5 66.2 0:08.46 0:13.08 [7] 0:37.99 Emma MacPherson 1200m Overall (0:13.08) 7 LADY ORATORIO 2 67.4 0:08.40 0:12.76 [9] 0:37.86 Cecily Eaton 1200m Overall (0:12.76) 0:38.67 Nick Keal 1200m Overall (0:13.95) 0:38.67 Nick Keal 1200m Overall (0:13.95) 0:39.06			Beau-Dene Appo		1200m	Overall	(0:12.98)	
REOJOAN 7 68.1 0:08.47 0:13.11 [5] 0:37.86 Jake Molloy 1200m Overall (0:13.11) Stephanie Lacy 1200m Overall (0:13.08) T 7 LADY ORATORIO 2 67.4 0:08.40 0:12.76 [9] 0:37.86 Cecily Eaton 1200m Overall (0:12.76) Stephanie Lacy 1200m Overall (0:13.08) T 8 LADY ORATORIO 2 67.4 0:08.40 0:12.76 [9] 0:37.86 Cecily Eaton 1200m Overall (0:12.76) Stephanie Lacy 1200m Overall (0:13.08) T 9 ORACLE'S DRUMMER 11 67.9 0:08.36 0:13.95 [4] 0:38.67	3	4	BRINGME	4	68.0	0:08.48	0:13.20 [2]	0:38.01
Jake Molloy 1200m Overall (0:13.11) 5 NEWMARKET MISS 6 66.5 0:08.42 0:13.11 [6] 0:37.73 Stephanie Lacy 1200m Overall (0:13.11) 0:37.99 6 DESHORENTE 5 66.2 0:08.46 0:13.08 [7] 0:37.99 Emma MacPherson 1200m Overall (0:13.08) 0:37.86 7 LADY ORATORIO 2 67.4 0:08.40 0:12.76 [9] 0:37.86 Cecily Eaton 1200m Overall (0:12.76) 0:38.67 Nick Keal 1200m Overall (0:13.95) 9 ORACLE'S DRUMMER 11 67.9 0:08.36 0:13.26 [8] 0:39.06			Matthew Powell		1200m	Overall	(0:13.20)	
Stephanie Lacy 1200m Overall (0:13.11 [6] 0:37.73	4	3	REOJOAN	7	68.1	0:08.47	0:13.11 [5]	0:37.86
Stephanie Lacy 1200m Overall (0:13.11) 6 DESHORENTE Emma MacPherson 5 66.2 0:08.46 0:13.08 [7] 0:37.99 7 7 LADY ORATORIO Local Section 2 67.4 0:08.40 0:12.76 [9] 0:37.86 0:12.76 [9] 8 1 GLENGARRY Sick Media 8 67.4 0:08.59 0:13.95 [4] (0:13.95) 0:38.67 0:13.95 [4] (0:13.95) 9 ORACLE'S DRUMMER 11 67.9 0:08.36 0:13.26 [8] 0:39.06 0:13.26 [8]			Jake Molloy		1200m	Overall	(0:13.11)	
6 6 DESHORENTE 5 66.2 0:08.46 0:13.08 [7] Emma MacPherson 1200m Overall (0:13.08) 7 7 LADY ORATORIO 2 67.4 0:08.40 0:12.76 [9] Cecily Eaton 1200m Overall (0:12.76) 8 1 GLENGARRY 8 67.4 0:08.59 0:13.95 [4] Nick Keal 1200m Overall (0:13.95) 9 ORACLE'S DRUMMER 11 67.9 0:08.36 0:13.26 [8]	5	5	NEWMARKET MISS	6	66.5	0:08.42	0:13.11 [6]	0:37.73
Emma MacPherson 1200m Overall (0:13.08) 7 7 LADY ORATORIO 2 67.4 0:08.40 0:12.76 [9] Cecily Eaton 1200m Overall (0:12.76) 8 1 GLENGARRY 8 67.4 0:08.59 0:13.95 [4] Nick Keal 1200m Overall (0:13.95) 9 ORACLE'S DRUMMER 11 67.9 0:08.36 0:13.26 [8]			Stephanie Lacy		1200m	Overall	(0:13.11)	
7 7 LADY ORATORIO 2 67.4 0:08.40 0:12.76 [9] Cecily Eaton 1200m Overall (0:12.76) 8 1 GLENGARRY 8 67.4 0:08.59 0:13.95 [4] Nick Keal 1200m Overall (0:13.95) 9 ORACLE'S DRUMMER 11 67.9 0:08.36 0:13.26 [8]	6	6	DESHORENTE	5	66.2	0:08.46	0:13.08 [7]	0:37.99
Cecily Eaton 1200m Overall (0:12.76) 3 1 GLENGARRY 8 67.4 0:08.59 0:13.95 [4] Nick Keal 1200m Overall (0:13.95) 9 ORACLE'S DRUMMER 11 67.9 0:08.36 0:13.26 [8]			Emma MacPherson		1200m	Overall	(0:13.08)	
1 GLENGARRY 8 67.4 0:08.59 0:13.95 [4] Nick Keal 1200m Overall (0:13.95) 9 ORACLE'S DRUMMER 11 67.9 0:08.36 0:13.26 [8] 0:38.67	7	7	LADY ORATORIO	2	67.4	0:08.40	0:12.76 [9]	0:37.86
Nick Keal 1200m Overall (0:13.95) 9 ORACLE'S DRUMMER 11 67.9 0:08.36 0:13.26 [8] 0:39.06			Cecily Eaton		1200m	Overall	(0:12.76)	
9 ORACLE'S DRUMMER 11 67.9 0:08.36 0:13.26 [8] 0:39.06	В	1	GLENGARRY	8	67.4	0:08.59	0:13.95 [4]	0:38.67
			Nick Keal		1200m	Overall	(0:13.95)	
Tessa Townsend 1200m Overall (0:13.26)	9	9	ORACLE'S DRUMMER	11	67.9	0:08.36	0:13.26 [8]	0:39.06
			Tessa Townsend		1200m	Overall	(0:13.26)	

Scratched: Duchess Bree (#11), Metaverse (#2), Timstar (#12)

Report Created: Sat 19 November 2022 18:12 GMT (Note: Timing is based on position data)

[] Ranking at each section and finish
:---- No data available at this section

NA

No data available at this section No data available SCN Saddle cloth number
DNF Did not finish
DNT Did not track





Horse/Jockey Name	Amber One
Final Rank	1
Fastest Section Time (Section)	0:08.82 (Overall)
Top Speed [km/h] (Section)	67.0 (1200m)
Race State	Finished



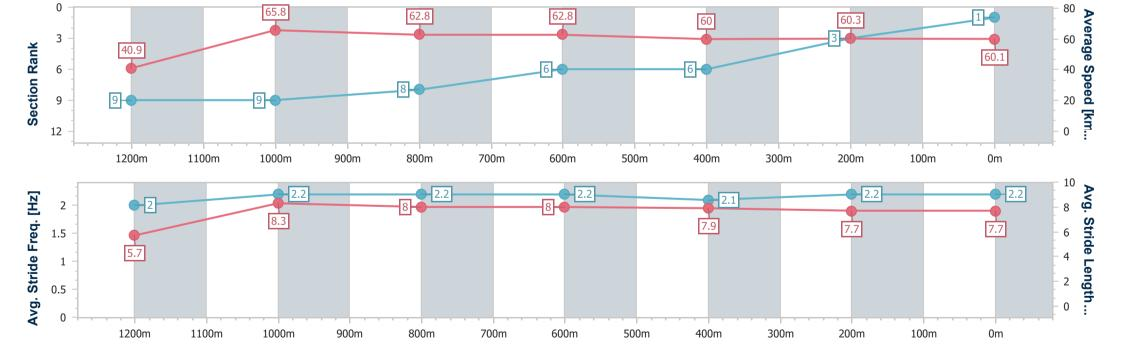
Race 3: NRG SERVICES PARTNERS APPRECIATION RACE Maiden Handicap - 1300m



19 November 2022 - 17:42

Track Rating: Good 3, Weather: Fine, Rail Position: +5m Entire Course

Section	Overall	1200m	1000m	800m	600m	400m	200m
Section Times	1:18.94 [1] (0:08.82)	1:10.12 [9] (0:10.96)	0:59.16 [9] (0:11.40)	0:47.76 [8] (0:11.53)	0:36.23 [6] (0:12.21)	0:24.02 [6] (0:12.06)	0:11.96 [3] (0:11.96)
Average Speed [km/h]	40.9	65.8	62.8	62.8	60.0	60.3	60.1
Top Speed [km/h]	63.0	67.0	64.8	65.2	62.3	61.7	60.7
Avg. Dist. to Rail [m]	3.1	2.2	1.7	2.2	3.1	2.9	1.6
Avg. Stride Freq. [Hz]	2.0	2.2	2.2	2.2	2.1	2.2	2.2
Avg. Stride Length [m]	5.7	8.3	8.0	8.0	7.9	7.7	7.7



Report Created: Sat 19 November 2022 18:12 GMT+10

[] Ranking at each section and finish

-:--- No data available at this section

NA No data available



Page 3/11



Horse/Jockey Name Final Rank 2 Fastest Section Time (Section) Top Speed [km/h] (Section) Race State Gateways 2 0:08.43 (Overall) 68.2 (1200m) Finished



Toowoomba QLD Professional

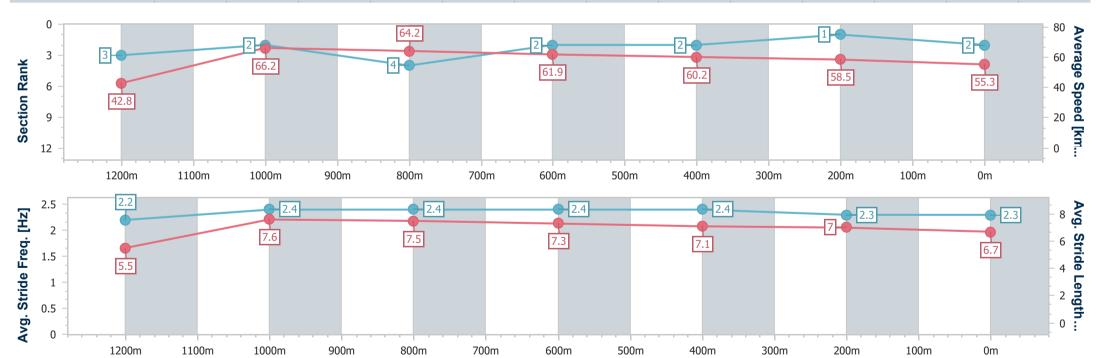
Race 3: NRG SERVICES PARTNERS APPRECIATION RACE Maiden Handicap - 1300m



19 November 2022 - 17:42

Track Rating: Good 3, Weather: Fine, Rail Position: +5m Entire Course

Section	Overall	1200m	1000m	800m	600m	400m	200m
Section Times	1:19.63 [2] (0:08.43)	1:11.20 [3] (0:10.86)	1:00.34 [2] (0:11.17)	0:49.17 [4] (0:11.68)	0:37.49 [2] (0:12.17)	0:25.32 [2] (0:12.34)	0:12.98 [1] (0:12.98)
Average Speed [km/h]	42.8	66.2	64.2	61.9	60.2	58.5	55.3
Top Speed [km/h]	63.1	68.2	66.2	63.7	61.7	60.3	56.0
Avg. Dist. to Rail [m]	1.1	1.4	1.2	1.9	3.0	1.0	0.3
Avg. Stride Freq. [Hz]	2.2	2.4	2.4	2.4	2.4	2.3	2.3
Avg. Stride Length [m]	5.5	7.6	7.5	7.3	7.1	7.0	6.7



Report Created: Sat 19 November 2022 18:12 GMT+10

[] Ranking at each section and finish

-:--- No data available at this section

NA No data available



Page 4/11



Horse/Jockey Name Final Rank Fastest Section Time (Section) Top Speed [km/h] (Section) Race State Bringme 0:08.48 (Overall) 68.0 (1200m) Finished



Toowoomba QLD Professional

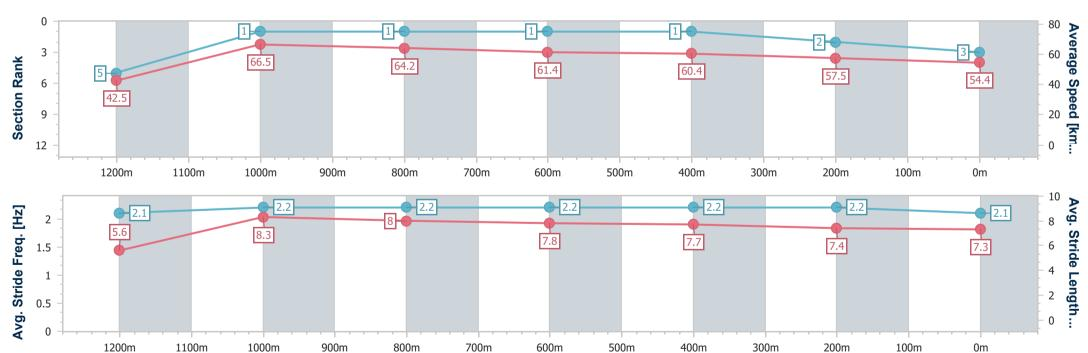
Race 3: NRG SERVICES PARTNERS APPRECIATION RACE Maiden Handicap - 1300m



19 November 2022 - 17:42

Track Rating: Good 3, Weather: Fine, Rail Position: +5m Entire Course

Section	Overall	1200m	1000m	800m	600m	400m	200m
Section Times	1:20.08 [3] (0:08.48)	1:11.60 [5] (0:10.80)	1:00.80 [1] (0:11.11)	0:49.69 [1] (0:11.68)	0:38.01 [1] (0:12.16)	0:25.85 [1] (0:12.65)	0:13.20 [2] (0:13.20)
Average Speed [km/h]	42.5	66.5	64.2	61.4	60.4	57.5	54.4
Top Speed [km/h]	63.2	68.0	65.8	63.1	62.0	59.3	55.8
Avg. Dist. to Rail [m]	2.6	2.3	2.7	1.2	3.6	2.8	1.3
Avg. Stride Freq. [Hz]	2.1	2.2	2.2	2.2	2.2	2.2	2.1
Avg. Stride Length [m]	5.6	8.3	8.0	7.8	7.7	7.4	7.3



Report Created: Sat 19 November 2022 18:12 GMT+10

[] Ranking at each section and finish

-:--- No data available at this section

NA No data available



Page 5/11



Horse/Jockey Name	Reojoan
Final Rank	4
Fastest Section Time (Section)	0:08.47 (Overall)
Top Speed [km/h] (Section)	68.1 (1200m)
Race State	Finished



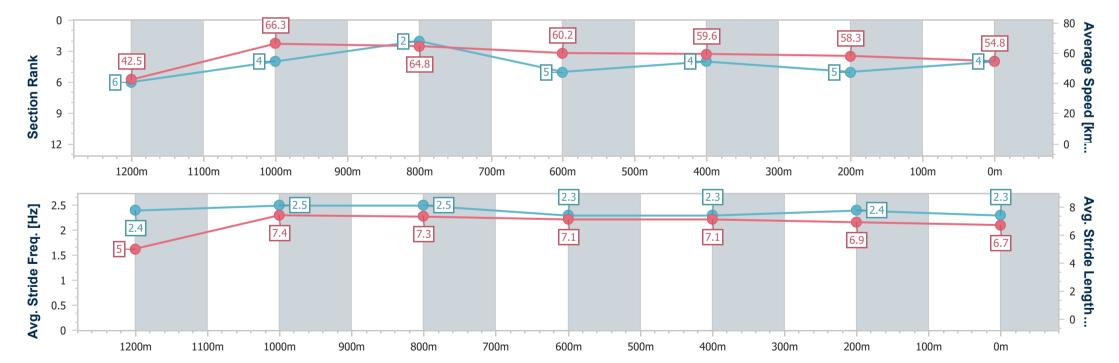
Race 3: NRG SERVICES PARTNERS APPRECIATION RACE Maiden Handicap - 1300m



19 November 2022 - 17:42

Track Rating: Good 3, Weather: Fine, Rail Position: +5m Entire Course

Section	Overall	1200m	1000m	800m	600m	400m	200m
Section Times	1:20.23 [4] (0:08.47)	1:11.76 [6] (0:10.86)	1:00.90 [4] (0:11.07)	0:49.83 [2] (0:11.97)	0:37.86 [5] (0:12.30)	0:25.56 [4] (0:12.45)	0:13.11 [5] (0:13.11)
Average Speed [km/h]	42.5	66.3	64.8	60.2	59.6	58.3	54.8
Top Speed [km/h]	61.5	68.1	66.2	62.1	61.9	59.1	58.2
Avg. Dist. to Rail [m]	3.0	0.7	0.8	1.0	3.1	2.7	0.8
Avg. Stride Freq. [Hz]	2.4	2.5	2.5	2.3	2.3	2.4	2.3
Avg. Stride Length [m]	5.0	7.4	7.3	7.1	7.1	6.9	6.7



Report Created: Sat 19 November 2022 18:12 GMT+10

[] Ranking at each section and finish

-:--- No data available at this section

NA No data available



Page 6/11



Horse/Jockey Name	Newmarket Miss
Final Rank	5
Fastest Section Time (Section)	0:08.42 (Overall)
Top Speed [km/h] (Section)	66.5 (1200m)
Race State	Finished



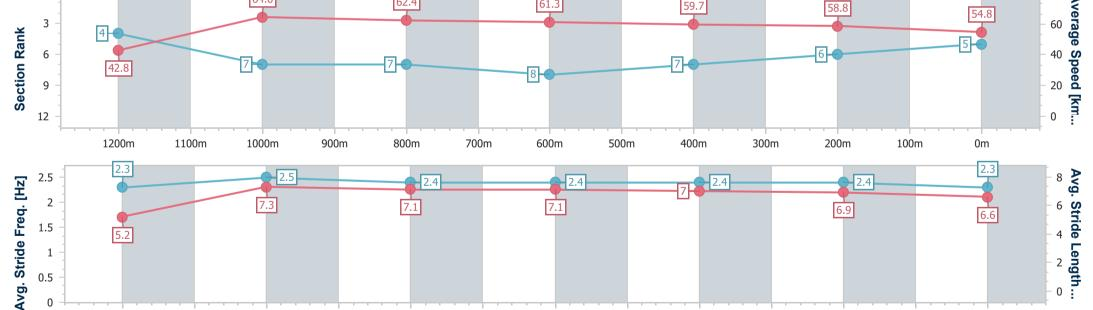
Race 3: NRG SERVICES PARTNERS APPRECIATION RACE Maiden Handicap - 1300m



19 November 2022 - 17:42

Track Rating: Good 3, Weather: Fine, Rail Position: +5m Entire Course

• "		4000	4000								
Section	Overall	1200m	1000m	800m	600m	400m	200m				
Section Times	1:20.54 [5] (0:08.42)	1:12.12 [4] (0:11.15)	1:00.97 [7] (0:11.46)	0:49.51 [7] (0:11.78)	0:37.73 [8] (0:12.25)	0:25.48 [7] (0:12.37)	0:13.11 [6] (0:13.11)				
Average Speed [km/h]	42.8	64.6	62.4	61.3	59.7	58.8	54.8				
Top Speed [km/h]	61.9	66.5	64.8	62.7	61.6	61.2	56.1				
Avg. Dist. to Rail [m]	1.2	2.5	1.8	1.2	2.7	2.9	2.0				
Avg. Stride Freq. [Hz]	2.3	2.5	2.4	2.4	2.4	2.4	2.3				
Avg. Stride Length [m]	5.2	7.3	7.1	7.1	7.0	6.9	6.6				
0											
U		64.6		62.4		61.2		F0 7			



600m

500m

400m

300m

200m

Report Created: Sat 19 November 2022 18:12 GMT+10

1100m

1000m

900m

800m

700m

[] Ranking at each section and finish

-:--- No data available at this section

1200m

NA No data available



0m

Page 7/11

100m



Horse/Jockey Name	Deshorente
Final Rank	6
Fastest Section Time (Section)	0:08.46 (Overall)
Top Speed [km/h] (Section)	66.2 (1200m)
Race State	Finished



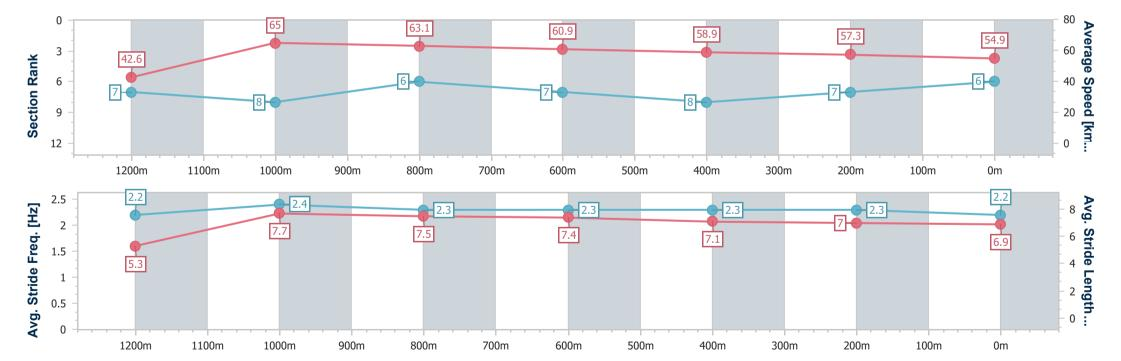
Race 3: NRG SERVICES PARTNERS APPRECIATION RACE Maiden Handicap - 1300m



19 November 2022 - 17:42

Track Rating: Good 3, Weather: Fine, Rail Position: +5m Entire Course

Section	Overall	1200m	1000m	800m	600m	400m	200m	
Section Times	1:20.70 [6] (0:08.46)	1:12.24 [7] (0:11.08)	1:01.16 [8] (0:11.34)	0:49.82 [6] (0:11.83)	0:37.99 [7] (0:12.32)	0:25.67 [8] (0:12.59)	0:13.08 [7] (0:13.08)	
Average Speed [km/h]	42.6	65.0	63.1	60.9	58.9	57.3	54.9	
Top Speed [km/h]	61.7	66.2	65.2	62.2	61.1	58.3	55.7	
Avg. Dist. to Rail [m]	0.8	2.3	1.6	0.8	1.5	0.5	1.4	
Avg. Stride Freq. [Hz]	2.2	2.4	2.3	2.3	2.3	2.3	2.2	
Avg. Stride Length [m]	5.3	7.7	7.5	7.4	7.1	7.0	6.9	



Report Created: Sat 19 November 2022 18:12 GMT+10

[] Ranking at each section and finish

-:--- No data available at this section

NA No data available



Page 8/11



Horse/Jockey Name Lady Oratorio Final Rank 7 Fastest Section Time (Section) Top Speed [km/h] (Section) Race State Lady Oratorio 67.4 (1200m) Finished



Toowoomba QLD Professional

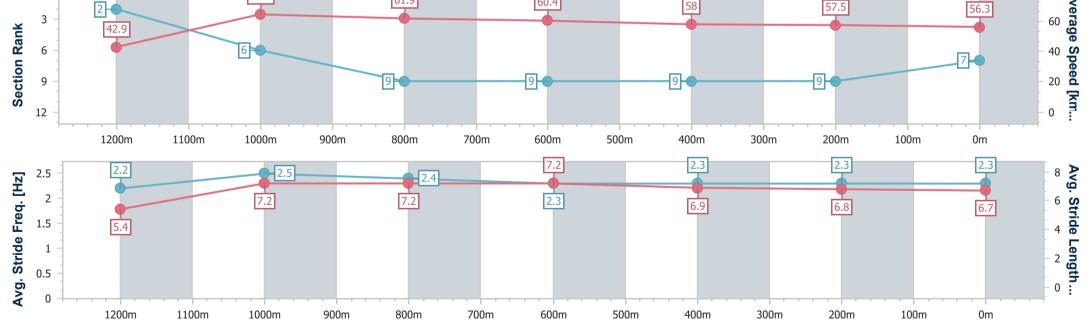
Race 3: NRG SERVICES PARTNERS APPRECIATION RACE Maiden Handicap - 1300m



19 November 2022 - 17:42

Track Rating: Good 3, Weather: Fine, Rail Position: +5m Entire Course

Section	Overall	1200m	1000m	800m	600m	400m	200m				
Section Times	1:20.92 [7] (0:08.40)	1:12.52 [2] (0:11.15)	1:01.37 [6] (0:11.56)	0:49.81 [9] (0:11.95)	0:37.86 [9] (0:12.53)	0:25.33 [9] (0:12.57)	0:12.76 [9] (0:12.76)				
Average Speed [km/h]	42.9	64.6	61.9	60.4	58.0	57.5	56.3				
Top Speed [km/h]	61.9	67.4	64.8	61.9	59.2	58.4	58.0				
Avg. Dist. to Rail [m]	1.0	0.9	1.4	1.1	1.4	0.9	1.6				
Avg. Stride Freq. [Hz]	2.2	2.5	2.4	2.3	2.3	2.3	2.3				
Avg. Stride Length [m]	5.4	7.2	7.2	7.2	6.9	6.8	6.7				
0											
0		64.6		61.9		60.4		FO	les el		80 >



Report Created: Sat 19 November 2022 18:12 GMT+10

[] Ranking at each section and finish

-:--- No data available at this section

NA No data available



Page 9/11



Horse/Jockey Name Final Rank Fastest Section Time (Section) Top Speed [km/h] (Section) Race State Glengarry 8 0:08.59 (Overall) 67.4 (1200m) Finished



Toowoomba QLD Professional

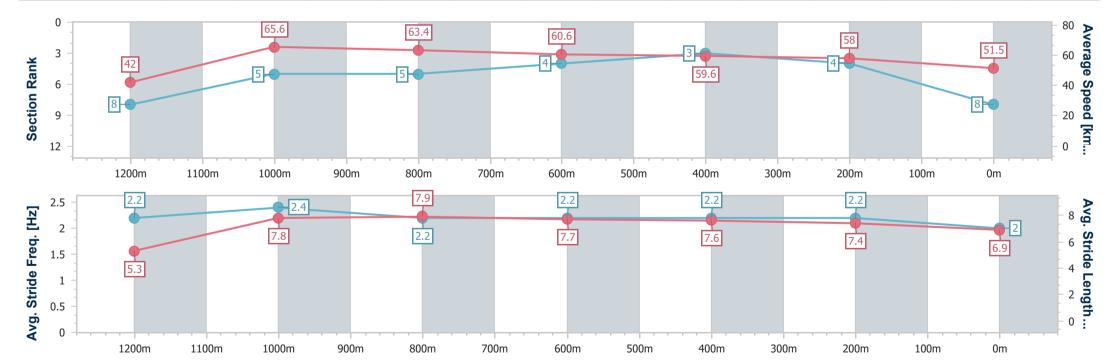
Race 3: NRG SERVICES PARTNERS APPRECIATION RACE Maiden Handicap - 1300m



19 November 2022 - 17:42

Track Rating: Good 3, Weather: Fine, Rail Position: +5m Entire Course

Section	Overall	1200m	1000m	800m	600m	400m	200m
Section Times	1:21.19 [8] (0:08.59)	1:12.60 [8] (0:11.00)	1:01.60 [5] (0:11.18)	0:50.42 [5] (0:11.75)	0:38.67 [4] (0:12.26)	0:26.41 [3] (0:12.46)	0:13.95 [4] (0:13.95)
Average Speed [km/h]	42.0	65.6	63.4	60.6	59.6	58.0	51.5
Top Speed [km/h]	62.8	67.4	65.4	62.2	60.9	60.5	55.7
Avg. Dist. to Rail [m]	3.3	1.0	3.5	2.1	2.4	1.1	0.5
Avg. Stride Freq. [Hz]	2.2	2.4	2.2	2.2	2.2	2.2	2.0
Avg. Stride Length [m]	5.3	7.8	7.9	7.7	7.6	7.4	6.9



Report Created: Sat 19 November 2022 18:12 GMT+10

[] Ranking at each section and finish

-:--- No data available at this section

NA No data available



Page 10/11



Horse/Jockey Name	Oracle's Drummer						
Final Rank	9						
Fastest Section Time (Section)	0:08.36 (Overall)						
Top Speed [km/h] (Section)	67.9 (1200m)						
Pace State	Finished						



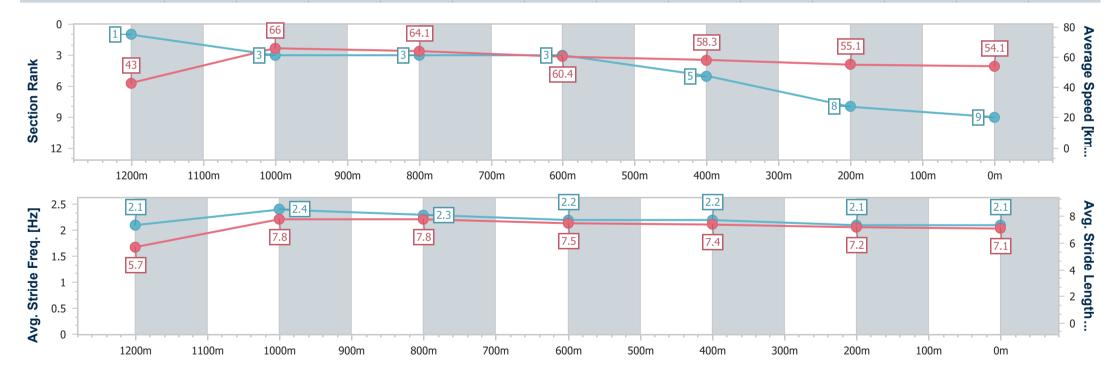
Race 3: NRG SERVICES PARTNERS APPRECIATION RACE Maiden Handicap - 1300m



19 November 2022 - 17:42

Track Rating: Good 3, Weather: Fine, Rail Position: +5m Entire Course

Section	Overall	1200m	1000m	800m	600m	400m	200m
Section Times	1:21.37 [9] (0:08.36)	1:13.01 [1] (0:10.93)	1:02.08 [3] (0:11.12)	0:50.96 [3] (0:11.90)	0:39.06 [3] (0:12.53)	0:26.53 [5] (0:13.27)	0:13.26 [8] (0:13.26)
Average Speed [km/h]	43.0	66.0	64.1	60.4	58.3	55.1	54.1
Top Speed [km/h]	64.3	67.9	65.3	63.5	59.7	57.1	55.0
Avg. Dist. to Rail [m]	5.0	1.4	2.0	1.5	2.9	4.3	5.0
Avg. Stride Freq. [Hz]	2.1	2.4	2.3	2.2	2.2	2.1	2.1
Avg. Stride Length [m]	5.7	7.8	7.8	7.5	7.4	7.2	7.1



Report Created: Sat 19 November 2022 18:12 GMT+10

[] Ranking at each section and finish

-:--- No data available at this section

NA No data available



Page 11/11