

Ipswich QLD Professional

Race 8: IPSWICH EVENTS & ENTERTAINMENT CENTRE BENCHMARK 62 Handicap - 1666m

02 December 2022 - 17:19



Track Rating: Soft 6, Weather: Overcast, Rail Position: +2m Entire

Section Field		s				Overall 1:43.34 (0:18.94)	1400m 1:24.40 (0:11.97)	1200m 1:12.43 (0:12.05)	1000m 1:00.38 (0:11.93)	800m 0:48.45 (0:11.94)	600m 0:36.51 (0:12.05)	400m 0:24.46 (0:12.38)	Last 600m 0:36.51	
Rank	TAI	B Horse/Jockey	Barrier	Top Speed [km/h]	Fastest Section									Distance Travelled [m]
1	3	FLYING ROTHE	4	61.9	0:11.81	1:43.34 [1]	1:24.13 [3]	1:12.19 [3]	0:59.95 [3]	0:48.06 [3]	0:36.25 [3]	0:24.25 [2]	0:36.25	
		Martin Harley		800m	800m	(0:19.21)	(0:11.94)	(0:12.24)	(0:11.89)	(0:11.81)	(0:12.00)	(0:12.17)		
2	1	SPIRIT'S CHARM	10	63.1	0:11.71	1:43.67 [2]	1:23.85 [5]	1:12.14 [5]	0:59.96 [5]	0:47.90 [5]	0:36.03 [5]	0:24.12 [5]	0:36.03	-1
		Yvette Lewis		1400m	1400m	(0:19.82)	(0:11.71)	(0:12.18)	(0:12.06)	(0:11.87)	(0:11.91)	(0:12.13)		
3	8	BEST TO HURRY	6	61.9	0:11.93	1:44.87 [3]	1:25.93 [1]	1:13.96 [1]	1:01.91 [1]	0:49.98 [1]	0:38.04 [1]	0:25.99 [1]	0:38.04	-3
		Angela Jones		1000m	1000m	(0:18.94)	(0:11.97)	(0:12.05)	(0:11.93)	(0:11.94)	(0:12.05)	(0:12.62)		
4	7	ABOVE THE LOT	13	62.2	0:11.82	1:44.90 [4]	1:25.47 [4]	1:13.49 [4]	1:01.34 [4]	0:49.41 [4]	0:37.59 [4]	0:25.49 [4]	0:37.59	+6
		Jim Byrne		800m	800m	(0:19.43)	(0:11.98)	(0:12.15)	(0:11.93)	(0:11.82)	(0:12.10)	(0:12.59)		
5	6	I'M HITCHIN' BRO	9	61.6	0:11.88	1:46.06 [5]	1:26.91 [2]	1:15.01 [2]	1:02.93 [2]	0:50.99 [2]	0:39.11 [2]	0:26.89 [3]	0:39.11	+5
		Tegan Harrison		800m	800m	(0:19.15)	(0:11.90)	(0:12.08)	(0:11.94)	(0:11.88)	(0:12.22)	(0:12.98)		

Scratched: Kipling's Journey (#2), Silesian (#4), Shopping Wise (#5), Daintree Diva (#9), Dubai Dee (#10), Ramoka (#11), Sibylla (#12), Grenadiers (#13)

Report Created: Fri 2 December 2022 17:34 GMT+ (Note: Timing is based on position data)

[] Ranking at each section and finish .:-.- No data available at this section

No data available

NA

SCN Saddle cloth number
DNF Did not finish
DNT Did not track





Ipswich QLD Professional

Race 8: IPSWICH EVENTS & ENTERTAINMENT CENTRE BENCHMARK 62 Handicap - 1666m

02 December 2022 - 17:19



Track Rating: Soft 6, Weather: Overcast, Rail Position: +2m Entire

Section	200m	Last 600m
Field Times	0:12.08 (0:12.08)	0:36.51

Rank	TAB	Horse/Jockey	Barrier	Top Speed [km/h]	Fastest Section		Margin		Distance Travelled [m]
1	3	FLYING ROTHE	4	61.9	0:11.81	0:12.08 [1]	1:43.34	0:36.25	
		Martin Harley		800m	800m	(0:12.08)			
2	1	SPIRIT'S CHARM	10	63.1	0:11.71	0:11.99 [3]	1.8L	0:36.03	-1
		Yvette Lewis		1400m	1400m	(0:11.99)			
3	8	BEST TO HURRY	6	61.9	0:11.93	0:13.37 [2]	8.8L	0:38.04	-3
		Angela Jones		1000m	1000m	(0:13.37)			
4	7	ABOVE THE LOT	13	62.2	0:11.82	0:12.90 [4]	9L	0:37.59	+6
		Jim Byrne		800m	800m	(0:12.90)			
5	6	I'M HITCHIN' BRO	9	61.6	0:11.88	0:13.91 [5]	15.8L	0:39.11	+5
		Tegan Harrison		800m	800m	(0:13.91)			

Scratched: Kipling's Journey (#2), Silesian (#4), Shopping Wise (#5), Daintree Diva (#9), Dubai Dee (#10), Ramoka (#11), Sibylla (#12), Grenadiers (#13)

Report Created: Fri 2 December 2022 17:34 GMT+ (Note: Timing is based on position data)

[] Ranking at each section and finish:---- No data available at this sectionNo data available

SCN Saddle cloth number
DNF Did not finish
DNT Did not track





Horse/Jockey Name Flying Rothe Final Rank 1 Fastest Section Time (Section) 0:11.81 (800m) Top Speed [km/h] (Section) 61.9 (800m) Race State Finished



Ipswich QLD Professional

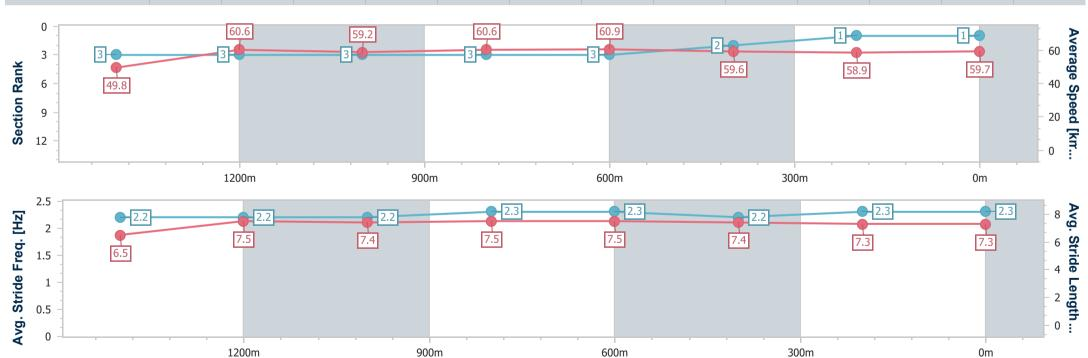
Race 8: IPSWICH EVENTS & ENTERTAINMENT CENTRE BENCHMARK 62 Handicap - 1666m



02 December 2022 - 17:19

Track Rating: Soft 6, Weather: Overcast, Rail Position: +2m Entire

Section	Overall	1400m	1200m	1000m	800m	600m	400m	200m	
Section	Overall	1400111	1200111	1000111	000111	600111	400111	200111	
Section Times	1:43.34 [1] (0:19.21)	1:24.13 [3] (0:11.94)	1:12.19 [3] (0:12.24)	0:59.95 [3] (0:11.89)	0:48.06 [3] (0:11.81)	0:36.25 [3] (0:12.00)	0:24.25 [2] (0:12.17)	0:12.08 [1] (0:12.08)	
Average Speed [km/h]	49.8	60.6	59.2	60.6	60.9	59.6	58.9	59.7	
Top Speed [km/h]	61.0	61.2	60.4	61.8	61.9	60.4	60.5	60.5	
Avg. Dist. to Rail [m]	1.1	1.0	1.4	0.8	0.5	1.2	0.9	3.3	
Avg. Stride Freq. [Hz]	2.2	2.2	2.2	2.3	2.3	2.2	2.3	2.3	
Avg. Stride Length [m]	6.5	7.5	7.4	7.5	7.5	7.4	7.3	7.3	



Report Created: Fri 2 December 2022 17:34 GMT+10

[] Ranking at each section and finish

-:--- No data available at this section

NA No data available



Page 3/7



Horse/Jockey Name Spirit's Charm Final Rank 2 Fastest Section Time (Section) 0:11.71 (1400m) Top Speed [km/h] (Section) 63.1 (1400m) Race State Finished



Ipswich QLD Professional

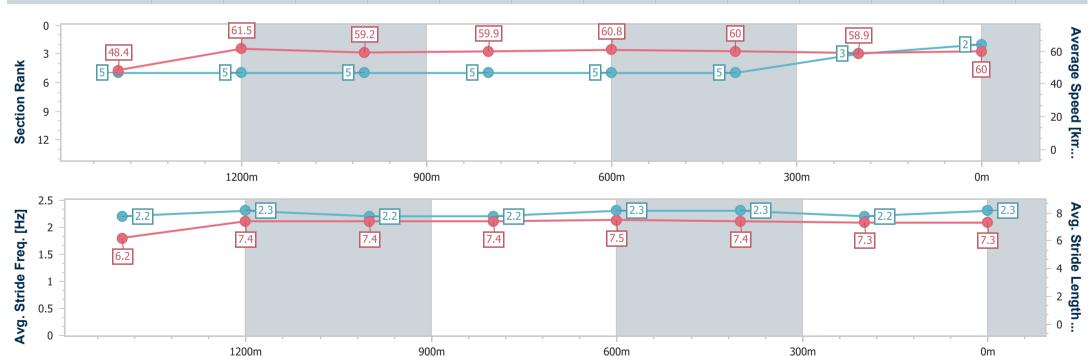
Race 8: IPSWICH EVENTS & ENTERTAINMENT CENTRE BENCHMARK 62 Handicap - 1666m



02 December 2022 - 17:19

Track Rating: Soft 6, Weather: Overcast, Rail Position: +2m Entire

Section	Overall	1400m	1200m	1000m	800m	600m	400m	200m			
Section Times	1:43.67 [2] (0:19.82)	1:23.85 [5] (0:11.71)	1:12.14 [5] (0:12.18)	0:59.96 [5] (0:12.06)	0:47.90 [5] (0:11.87)	0:36.03 [5] (0:11.91)	0:24.12 [5] (0:12.13)	0:11.99 [3] (0:11.99)			
Average Speed [km/h]	48.4	61.5	59.2	59.9	60.8	60.0	58.9	60.0			
Top Speed [km/h]	60.8	63.1	61.2	61.1	61.6	61.6	62.7	62.9			
Avg. Dist. to Rail [m]	3.2	0.4	0.7	1.6	0.5	1.1	1.9	4.0			
Avg. Stride Freq. [Hz]	2.2	2.3	2.2	2.2	2.3	2.3	2.2	2.3			
Avg. Stride Length [m]	6.2	7.4	7.4	7.4	7.5	7.4	7.3	7.3			



Report Created: Fri 2 December 2022 17:34 GMT+10

[] Ranking at each section and finish

-:--- No data available at this section

NA No data available



Page 4/7



Horse/Jockey Name Final Rank Fastest Section Time (Section) Top Speed [km/h] (Section) Race State Best To Hurry 0:11.93 (1000m) 61.9 (1000m) Finished



Ipswich QLD Professional

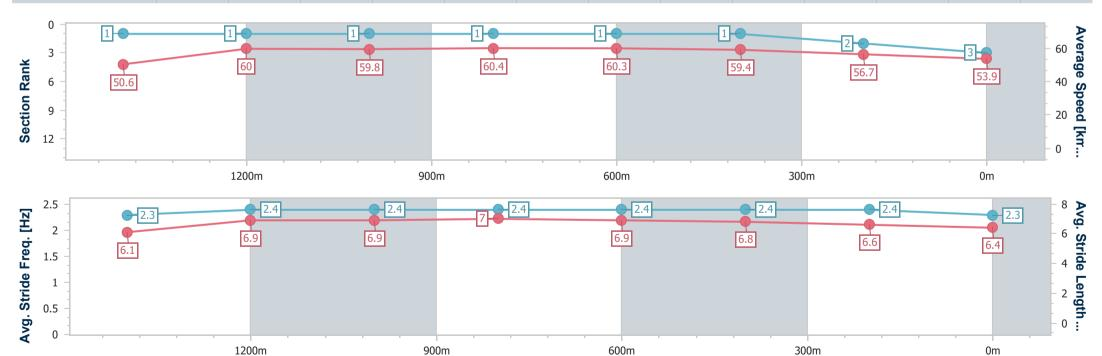
Race 8: IPSWICH EVENTS & ENTERTAINMENT CENTRE BENCHMARK 62 Handicap - 1666m



02 December 2022 - 17:19

Track Rating: Soft 6, Weather: Overcast, Rail Position: +2m Entire

Section	Overall	1400m	1200m	1000m	800m	600m	400m	200m	
Section Times	1:44.87 [3] (0:18.94)	1:25.93 [1] (0:11.97)	1:13.96 [1] (0:12.05)	1:01.91 [1] (0:11.93)	0:49.98 [1] (0:11.94)	0:38.04 [1] (0:12.05)	0:25.99 [1] (0:12.62)	0:13.37 [2] (0:13.37)	
Average Speed [km/h]	50.6	60.0	59.8	60.4	60.3	59.4	56.7	53.9	
Top Speed [km/h]	60.1	60.9	61.2	61.9	61.6	60.8	58.8	55.7	
Avg. Dist. to Rail [m]	1.5	0.3	0.2	0.6	0.3	1.2	1.3	0.4	
Avg. Stride Freq. [Hz]	2.3	2.4	2.4	2.4	2.4	2.4	2.4	2.3	
Avg. Stride Length [m]	6.1	6.9	6.9	7.0	6.9	6.8	6.6	6.4	



Report Created: Fri 2 December 2022 17:34 GMT+10

[] Ranking at each section and finish

-:--- No data available at this section

NA No data available



Page 5/7



Horse/Jockey Name **Above The Lot Final Rank Fastest Section Time (Section)** 0:11.82 (800m) Top Speed [km/h] (Section) 62.2 (800m) Race State Finished



Ipswich QLD Professional

Race 8: IPSWICH EVENTS & ENTERTAINMENT CENTRE BENCHMARK 62 Handicap - 1666m

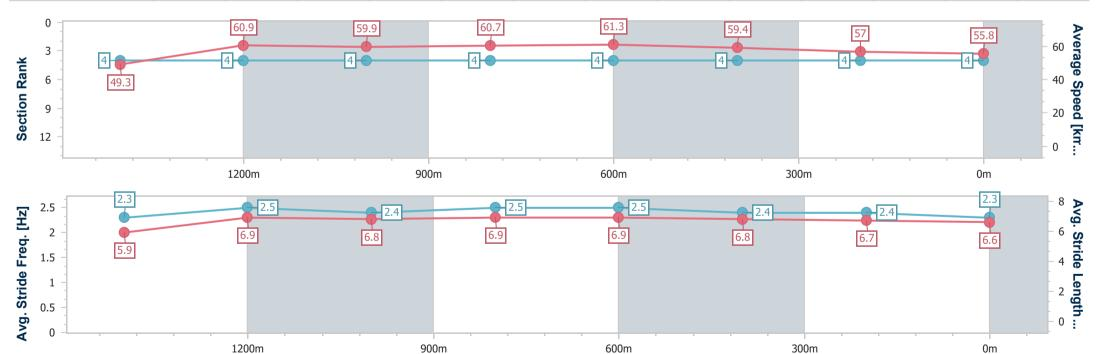


02 December 2022 - 17:19

300m

Track Rating: Soft 6, Weather: Overcast, Rail Position: +2m Entire

Section	Overall	1400m	1200m	1000m	800m	600m	400m	200m	
Section Times	1:44.90 [4] (0:19.43)	1:25.47 [4] (0:11.98)	1:13.49 [4] (0:12.15)	1:01.34 [4] (0:11.93)	0:49.41 [4] (0:11.82)	0:37.59 [4] (0:12.10)	0:25.49 [4] (0:12.59)	0:12.90 [4] (0:12.90)	
Average Speed [km/h]	49.3	60.9	59.9	60.7	61.3	59.4	57.0	55.8	
Top Speed [km/h]	61.2	61.9	61.3	61.3	62.2	60.8	57.7	56.8	
Avg. Dist. to Rail [m]	3.6	3.0	2.5	2.5	1.5	0.6	1.0	2.1	
Avg. Stride Freq. [Hz]	2.3	2.5	2.4	2.5	2.5	2.4	2.4	2.3	
Avg. Stride Length [m]	5.9	6.9	6.8	6.9	6.9	6.8	6.7	6.6	



Report Created: Fri 2 December 2022 17:34 GMT+10

[] Ranking at each section and finish

No data available at this section -0----

NA No data available



0m

Page 6/7



Horse/Jockey Name I'm Hitchin' Bro Final Rank 5 Fastest Section Time (Section) 0:11.88 (800m) Top Speed [km/h] (Section) 61.6 (800m) Race State Finished



Ipswich QLD Professional

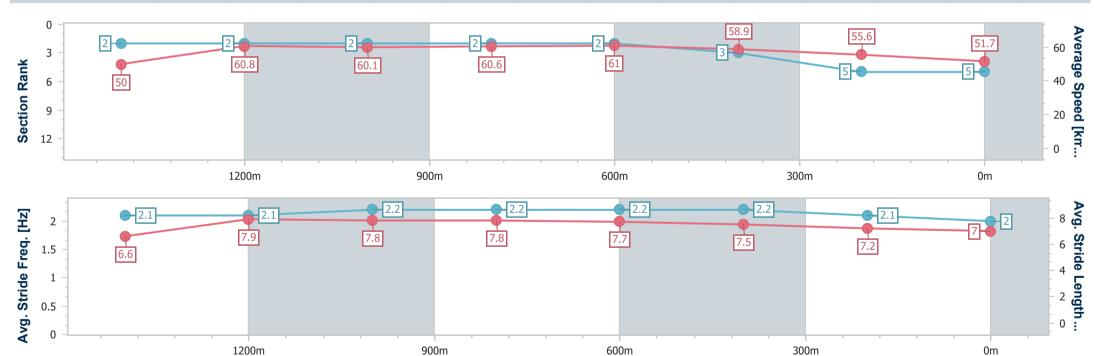
Race 8: IPSWICH EVENTS & ENTERTAINMENT CENTRE BENCHMARK 62 Handicap - 1666m



02 December 2022 - 17:19

Track Rating: Soft 6, Weather: Overcast, Rail Position: +2m Entire

Section	Overall	1400m	1200m	1000m	800m	600m	400m	200m	
Section Times	1:46.06 [5] (0:19.15)	1:26.91 [2] (0:11.90)	1:15.01 [2] (0:12.08)	1:02.93 [2] (0:11.94)	0:50.99 [2] (0:11.88)	0:39.11 [2] (0:12.22)	0:26.89 [3] (0:12.98)	0:13.91 [5] (0:13.91)	
Average Speed [km/h]	50.0	60.8	60.1	60.6	61.0	58.9	55.6	51.7	
Top Speed [km/h]	60.2	61.6	60.7	61.5	61.6	60.3	56.6	54.6	
Avg. Dist. to Rail [m]	2.7	1.3	1.9	2.6	1.6	0.6	1.0	3.5	
Avg. Stride Freq. [Hz]	2.1	2.1	2.2	2.2	2.2	2.2	2.1	2.0	
Avg. Stride Length [m]	6.6	7.9	7.8	7.8	7.7	7.5	7.2	7.0	



Report Created: Fri 2 December 2022 17:34 GMT+10

[] Ranking at each section and finish

-:--- No data available at this section

NA No data available



Page 7/7