

# Race 3: LIEBKE BUILDERS BENCHMARK 70 Handicap - 1600m



02 December 2022 - 19:30

Track Rating: SOFT (7) - UPGRADED PRIOR TO RACE 1., Weather: Fine (night racing), Rail Position: 5 METRES ENTIRE COURSE

| Section Field |     | S                  |         |                     |                    | Overall<br>1:38.01<br>(0:12.74) | 1400m<br>1:25.27<br>(0:11.96) | 1200m<br>1:13.31<br>(0:12.44) | 1000m<br>1:00.87<br>(0:12.66) | 800m<br>0:48.21<br>(0:12.83) | 600m<br>0:35.38<br>(0:11.80) | 400m<br>0:23.58<br>(0:11.34) | Last 600m<br>0:35.38 |                           |
|---------------|-----|--------------------|---------|---------------------|--------------------|---------------------------------|-------------------------------|-------------------------------|-------------------------------|------------------------------|------------------------------|------------------------------|----------------------|---------------------------|
| Rank          | TAB | B Horse/Jockey     | Barrier | Top Speed<br>[km/h] | Fastest<br>Section |                                 |                               |                               |                               |                              |                              |                              |                      | Distance<br>Travelled [m] |
| 1             | 8   | A BIG CHANCE       | 13      | 65.1                | 0:11.25            | 1:38.01 [1]                     | 1:24.72 [6]                   | 1:12.61 [6]                   | 1:00.11 [6]                   | 0:47.43 [6]                  | 0:34.81 [6]                  | 0:23.07 [6]                  | 0:34.81              |                           |
|               |     | Mark Du Plessis    |         | 400m                | 400m               | (0:13.29)                       | (0:12.11)                     | (0:12.50)                     | (0:12.68)                     | (0:12.62)                    | (0:11.74)                    | (0:11.25)                    |                      |                           |
| 2             | 10  | CALM SEEKER        | 9       | 65.5                | 0:11.30            | 1:38.08 [2]                     | 1:25.02 [3]                   | 1:13.02 [3]                   | 1:00.78 [2]                   | 0:48.11 [2]                  | 0:35.44 [2]                  | 0:23.61 [2]                  | 0:35.44              | +2                        |
|               |     | Isabella Rabjones  |         | 400m                | 400m               | (0:13.06)                       | (0:12.00)                     | (0:12.24)                     | (0:12.67)                     | (0:12.67)                    | (0:11.83)                    | (0:11.30)                    |                      |                           |
| 3             | 2   | WAY BEYOND         | 12      | 64.3                | 0:11.31            | 1:38.19 [3]                     | 1:25.29 [2]                   | 1:13.29 [2]                   | 1:00.76 [3]                   | 0:48.02 [3]                  | 0:35.17 [4]                  | 0:23.40 [5]                  | 0:35.17              | +2                        |
|               |     | Jake Molloy        |         | 400m                | 400m               | (0:12.90)                       | (0:12.00)                     | (0:12.53)                     | (0:12.74)                     | (0:12.85)                    | (0:11.77)                    | (0:11.31)                    |                      |                           |
| 4             | 11  | ENDLESS MYSTERY    | 6       | 66.8                | 0:11.35            | 1:38.34 [4]                     | 1:25.11 [5]                   | 1:13.13 [4]                   | 1:00.59 [5]                   | 0:47.84 [5]                  | 0:35.26 [5]                  | 0:23.63 [3]                  | 0:35.26              | +7                        |
|               |     | Kyle Wilson-Taylor |         | 600m                | 400m               | (0:13.23)                       | (0:11.98)                     | (0:12.54)                     | (0:12.75)                     | (0:12.58)                    | (0:11.63)                    | (0:11.35)                    |                      |                           |
| 5             | 9   | FIRST SON          | 3       | 64.7                | 0:11.43            | 1:38.52 [5]                     | 1:25.39 [4]                   | 1:13.35 [5]                   | 1:00.92 [4]                   | 0:48.25 [4]                  | 0:35.59 [3]                  | 0:23.80 [4]                  | 0:35.59              | +0                        |
|               |     | Ben Thompson       |         | 600m                | 400m               | (0:13.13)                       | (0:12.04)                     | (0:12.43)                     | (0:12.67)                     | (0:12.66)                    | (0:11.79)                    | (0:11.43)                    |                      |                           |
| 6             | 1   | HOSTAGE OF WAR     | 11      | 64.5                | 0:11.48            | 1:38.54 [6]                     | 1:25.80 [1]                   | 1:13.84 [1]                   | 1:01.40 [1]                   | 0:48.74 [1]                  | 0:35.91 [1]                  | 0:24.11 [1]                  | 0:35.91              | +0                        |
|               |     | Boris Thornton     |         | 400m                | 400m               | (0:12.74)                       | (0:11.96)                     | (0:12.44)                     | (0:12.66)                     | (0:12.83)                    | (0:11.80)                    | (0:11.48)                    |                      |                           |

Scratched: Alderman (#3), Ostermeier (#4), Le Heros (#5), Steinbrenner (#6), Red Light Roxanne (#7), Roller Coaster (#12), Daintree Diva (#13), Shopping Wise (#14)

Report Created: Fri 2 December 2022 21:54 GMT+ (Note: Timing is based on position data)

[] Ranking at each section and finish:---- No data available at this sectionNo data available

SCN Saddle cloth number
DNF Did not finish
DNT Did not track





# Race 3: LIEBKE BUILDERS BENCHMARK 70 Handicap - 1600m



02 December 2022 - 19:30

Track Rating: SOFT (7) - UPGRADED PRIOR TO RACE 1., Weather: Fine (night racing), Rail Position: 5 METRES ENTIRE COURSE

|   | ectio |     |                    |         |                     |                    | 200m<br>0:12.24<br>(0:12.24) |         |  | Last 600m<br>0:35.38 |                           |
|---|-------|-----|--------------------|---------|---------------------|--------------------|------------------------------|---------|--|----------------------|---------------------------|
| F | ank   | TAB | Horse/Jockey       | Barrier | Top Speed<br>[km/h] | Fastest<br>Section |                              | Margin  |  |                      | Distance<br>Travelled [m] |
|   | 1     | 8   | A BIG CHANCE       | 13      | 65.1                | 0:11.25            | 0:11.82 [6]                  | 1:38.01 |  | 0:34.81              |                           |
|   |       |     | Mark Du Plessis    |         | 400m                | 400m               | (0:11.82)                    |         |  |                      |                           |
|   | 2     | 10  | CALM SEEKER        | 9       | 65.5                | 0:11.30            | 0:12.31 [1]                  | 0.07L   |  | 0:35.44              | +2                        |
|   |       |     | Isabella Rabjones  |         | 400m                | 400m               | (0:12.31)                    |         |  |                      |                           |
|   | 3     | 2   | WAY BEYOND         | 12      | 64.3                | 0:11.31            | 0:12.09 [4]                  | 0.18L   |  | 0:35.17              | +2                        |
|   |       |     | Jake Molloy        |         | 400m                | 400m               | (0:12.09)                    |         |  |                      |                           |
|   | 4     | 11  | ENDLESS MYSTERY    | 6       | 66.8                | 0:11.35            | 0:12.28 [3]                  | 0.33L   |  | 0:35.26              | +7                        |
|   |       |     | Kyle Wilson-Taylor |         | 600m                | 400m               | (0:12.28)                    |         |  |                      |                           |
|   | 5     | 9   | FIRST SON          | 3       | 64.7                | 0:11.43            | 0:12.37 [5]                  | 0.51L   |  | 0:35.59              | +0                        |
|   |       |     | Ben Thompson       |         | 600m                | 400m               | (0:12.37)                    |         |  |                      |                           |
|   | 6     | 1   | HOSTAGE OF WAR     | 11      | 64.5                | 0:11.48            | 0:12.63 [2]                  | 0.53L   |  | 0:35.91              | +0                        |
|   |       |     | Boris Thornton     |         | 400m                | 400m               | (0:12.63)                    |         |  |                      |                           |

Scratched: Alderman (#3), Ostermeier (#4), Le Heros (#5), Steinbrenner (#6), Red Light Roxanne (#7), Roller Coaster (#12), Daintree Diva (#13), Shopping Wise (#14)

Report Created: Fri 2 December 2022 21:54 GMT+ (Note: Timing is based on position data)

[] Ranking at each section and finish:---- No data available at this sectionNo data available

SCN Saddle cloth number
DNF Did not finish
DNT Did not track





| Horse/Jockey Name              | A Big Chance   |
|--------------------------------|----------------|
| Final Rank                     | 1              |
| Fastest Section Time (Section) | 0:11.25 (400m) |
| Top Speed [km/h] (Section)     | 65.1 (400m)    |
| Race State                     | Finished       |



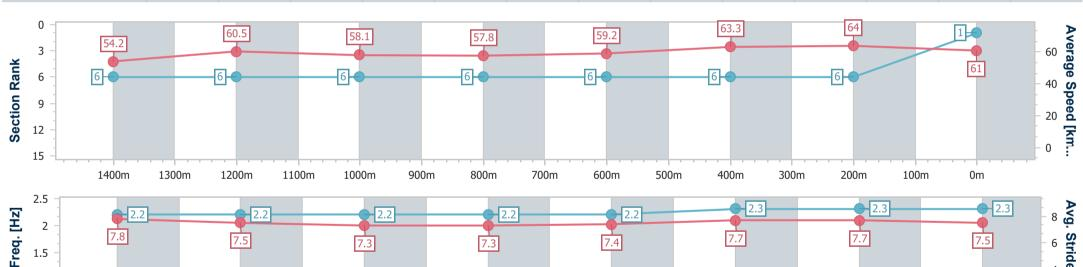
Race 3: LIEBKE BUILDERS BENCHMARK 70 Handicap - 1600m

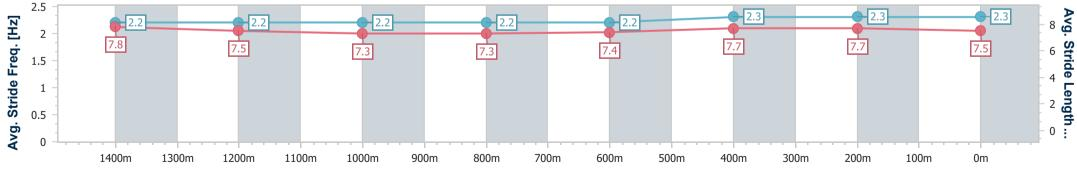


02 December 2022 - 19:30

Track Rating: SOFT ( 7 ) - UPGRADED PRIOR TO RACE 1., Weather: Fine ( night racing ), Rail Position: 5 METRES ENTIRE COURSE

| Section                | Overall                  | 1400m                    | 1200m                    | 1000m                    | 800m                     | 600m                     | 400m                     | 200m                     |  |  |
|------------------------|--------------------------|--------------------------|--------------------------|--------------------------|--------------------------|--------------------------|--------------------------|--------------------------|--|--|
| Section Times          | 1:38.01 [1]<br>(0:13.29) | 1:24.72 [6]<br>(0:12.11) | 1:12.61 [6]<br>(0:12.50) | 1:00.11 [6]<br>(0:12.68) | 0:47.43 [6]<br>(0:12.62) | 0:34.81 [6]<br>(0:11.74) | 0:23.07 [6]<br>(0:11.25) | 0:11.82 [6]<br>(0:11.82) |  |  |
| Average Speed [km/h]   | 54.2                     | 60.5                     | 58.1                     | 57.8                     | 59.2                     | 63.3                     | 64.0                     | 61.0                     |  |  |
| Top Speed [km/h]       | 61.6                     | 61.6                     | 60.1                     | 59.7                     | 60.9                     | 64.7                     | 65.1                     | 62.6                     |  |  |
| Avg. Dist. to Rail [m] | 11.2                     | 8.4                      | 7.4                      | 7.0                      | 6.4                      | 5.3                      | 8.9                      | 9.9                      |  |  |
| Avg. Stride Freq. [Hz] | 2.2                      | 2.2                      | 2.2                      | 2.2                      | 2.2                      | 2.3                      | 2.3                      | 2.3                      |  |  |
| Avg. Stride Length [m] | 7.8                      | 7.5                      | 7.3                      | 7.3                      | 7.4                      | 7.7                      | 7.7                      | 7.5                      |  |  |





Report Created: Fri 2 December 2022 21:54 GMT+10

[] Ranking at each section and finish

-:--- No data available at this section

NA No data available



Page 3/8



| Horse/Jockey Name              | Calm Seeker    |
|--------------------------------|----------------|
| Final Rank                     | 2              |
| Fastest Section Time (Section) | 0:11.30 (400m) |
| Top Speed [km/h] (Section)     | 65.5 (400m)    |
| Race State                     | Finished       |



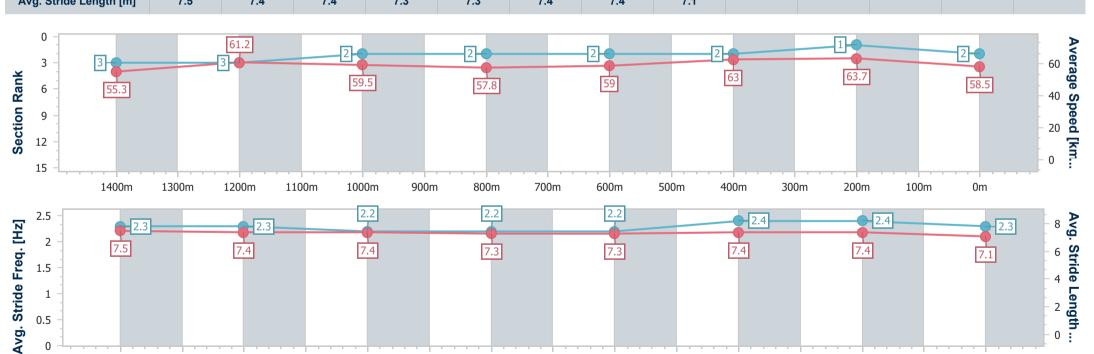
Race 3: LIEBKE BUILDERS BENCHMARK 70 Handicap - 1600m



02 December 2022 - 19:30

Track Rating: SOFT ( 7 ) - UPGRADED PRIOR TO RACE 1., Weather: Fine ( night racing ), Rail Position: 5 METRES ENTIRE COURSE

| Section                | Overall                  | 1400m                    | 1200m                    | 1000m                    | 800m                     | 600m                     | 400m                     | 200m                     |  |  |  |
|------------------------|--------------------------|--------------------------|--------------------------|--------------------------|--------------------------|--------------------------|--------------------------|--------------------------|--|--|--|
| Section Times          | 1:38.08 [2]<br>(0:13.06) | 1:25.02 [3]<br>(0:12.00) | 1:13.02 [3]<br>(0:12.24) | 1:00.78 [2]<br>(0:12.67) | 0:48.11 [2]<br>(0:12.67) | 0:35.44 [2]<br>(0:11.83) | 0:23.61 [2]<br>(0:11.30) | 0:12.31 [1]<br>(0:12.31) |  |  |  |
| Average Speed [km/h]   | 55.3                     | 61.2                     | 59.5                     | 57.8                     | 59.0                     | 63.0                     | 63.7                     | 58.5                     |  |  |  |
| Top Speed [km/h]       | 61.6                     | 63.2                     | 60.2                     | 59.5                     | 61.4                     | 64.3                     | 65.5                     | 61.6                     |  |  |  |
| Avg. Dist. to Rail [m] | 10.3                     | 9.3                      | 8.7                      | 7.9                      | 6.5                      | 5.6                      | 7.1                      | 7.0                      |  |  |  |
| Avg. Stride Freq. [Hz] | 2.3                      | 2.3                      | 2.2                      | 2.2                      | 2.2                      | 2.4                      | 2.4                      | 2.3                      |  |  |  |
| Avg. Stride Length [m] | 7.5                      | 7.4                      | 7.4                      | 7.3                      | 7.3                      | 7.4                      | 7.4                      | 7.1                      |  |  |  |



700m

600m

500m

400m

300m

200m

Report Created: Fri 2 December 2022 21:54 GMT+10

1300m

1200m

1100m

1000m

900m

800m

[] Ranking at each section and finish

-:--- No data available at this section

1400m

NA No data available



100m

0m

Page 4/8



| Horse/Jockey Name              | Way Beyond     |
|--------------------------------|----------------|
| Final Rank                     | 3              |
| Fastest Section Time (Section) | 0:11.31 (400m) |
| Top Speed [km/h] (Section)     | 64.3 (400m)    |
| Race State                     | Finished       |



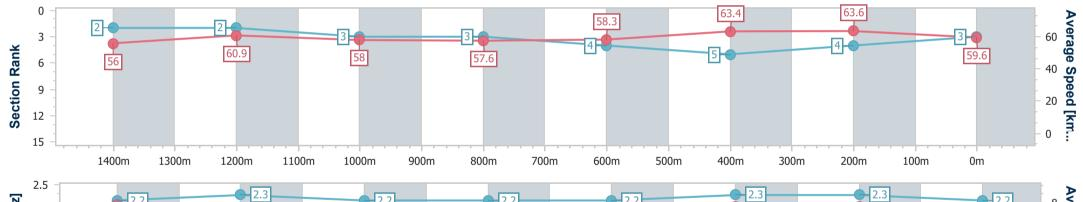
Race 3: LIEBKE BUILDERS BENCHMARK 70 Handicap - 1600m

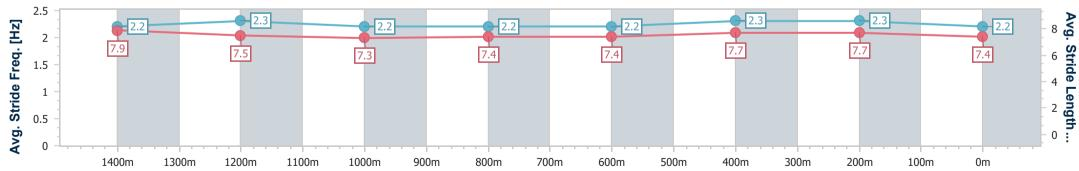


02 December 2022 - 19:30

Track Rating: SOFT ( 7 ) - UPGRADED PRIOR TO RACE 1., Weather: Fine ( night racing ), Rail Position: 5 METRES ENTIRE COURSE

| Section                | Overall                  | 1400m                    | 1200m                    | 1000m                    | 800m                     | 600m                     | 400m                     | 200m                     |  |  |  |
|------------------------|--------------------------|--------------------------|--------------------------|--------------------------|--------------------------|--------------------------|--------------------------|--------------------------|--|--|--|
| Section Times          | 1:38.19 [3]<br>(0:12.90) | 1:25.29 [2]<br>(0:12.00) | 1:13.29 [2]<br>(0:12.53) | 1:00.76 [3]<br>(0:12.74) | 0:48.02 [3]<br>(0:12.85) | 0:35.17 [4]<br>(0:11.77) | 0:23.40 [5]<br>(0:11.31) | 0:12.09 [4]<br>(0:12.09) |  |  |  |
| Average Speed [km/h]   | 56.0                     | 60.9                     | 58.0                     | 57.6                     | 58.3                     | 63.4                     | 63.6                     | 59.6                     |  |  |  |
| Top Speed [km/h]       | 63.3                     | 63.1                     | 59.7                     | 59.6                     | 61.3                     | 64.2                     | 64.3                     | 62.3                     |  |  |  |
| Avg. Dist. to Rail [m] | 10.9                     | 7.7                      | 7.1                      | 7.6                      | 7.0                      | 5.9                      | 7.7                      | 8.2                      |  |  |  |
| Avg. Stride Freq. [Hz] | 2.2                      | 2.3                      | 2.2                      | 2.2                      | 2.2                      | 2.3                      | 2.3                      | 2.2                      |  |  |  |
| Avg. Stride Length [m] | 7.9                      | 7.5                      | 7.3                      | 7.4                      | 7.4                      | 7.7                      | 7.7                      | 7.4                      |  |  |  |





Report Created: Fri 2 December 2022 21:54 GMT+10

[] Ranking at each section and finish

-:--- No data available at this section

NA No data available



Page 5/8



| Horse/Jockey Name              | Endless Mystery |
|--------------------------------|-----------------|
| Final Rank                     | 4               |
| Fastest Section Time (Section) | 0:11.35 (400m)  |
| Top Speed [km/h] (Section)     | 66.8 (600m)     |
| Race State                     | Finished        |



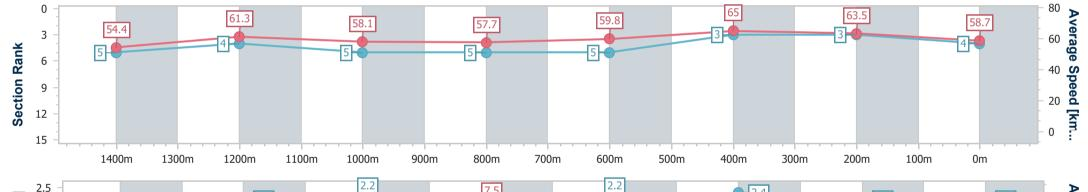
Race 3: LIEBKE BUILDERS BENCHMARK 70 Handicap - 1600m

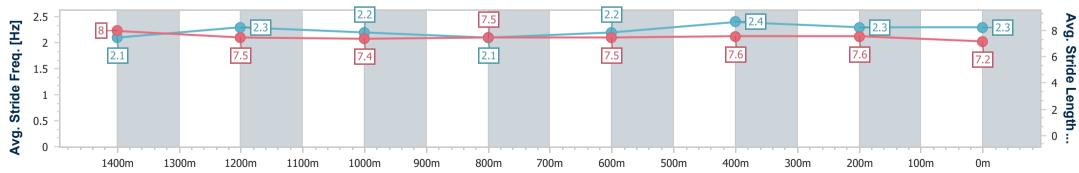


02 December 2022 - 19:30

Track Rating: SOFT ( 7 ) - UPGRADED PRIOR TO RACE 1., Weather: Fine ( night racing ), Rail Position: 5 METRES ENTIRE COURSE

| Section                | Overall                  | 1400m                    | 1200m                    | 1000m                    | 800m                     | 600m                     | 400m                     | 200m                     |  |  |  |
|------------------------|--------------------------|--------------------------|--------------------------|--------------------------|--------------------------|--------------------------|--------------------------|--------------------------|--|--|--|
| Section Times          | 1:38.34 [4]<br>(0:13.23) | 1:25.11 [5]<br>(0:11.98) | 1:13.13 [4]<br>(0:12.54) | 1:00.59 [5]<br>(0:12.75) | 0:47.84 [5]<br>(0:12.58) | 0:35.26 [5]<br>(0:11.63) | 0:23.63 [3]<br>(0:11.35) | 0:12.28 [3]<br>(0:12.28) |  |  |  |
| Average Speed [km/h]   | 54.4                     | 61.3                     | 58.1                     | 57.7                     | 59.8                     | 65.0                     | 63.5                     | 58.7                     |  |  |  |
| Top Speed [km/h]       | 63.8                     | 62.0                     | 61.0                     | 58.5                     | 63.2                     | 66.8                     | 66.1                     | 62.0                     |  |  |  |
| Avg. Dist. to Rail [m] | 9.5                      | 9.7                      | 9.3                      | 8.5                      | 7.7                      | 8.4                      | 12.4                     | 12.8                     |  |  |  |
| Avg. Stride Freq. [Hz] | 2.1                      | 2.3                      | 2.2                      | 2.1                      | 2.2                      | 2.4                      | 2.3                      | 2.3                      |  |  |  |
| Avg. Stride Length [m] | 8.0                      | 7.5                      | 7.4                      | 7.5                      | 7.5                      | 7.6                      | 7.6                      | 7.2                      |  |  |  |





Report Created: Fri 2 December 2022 21:54 GMT+10

[] Ranking at each section and finish

-:--- No data available at this section

NA No data available



Page 6/8



| Horse/Jockey Name              | First Son      |
|--------------------------------|----------------|
| Final Rank                     | 5              |
| Fastest Section Time (Section) | 0:11.43 (400m) |
| Top Speed [km/h] (Section)     | 64.7 (600m)    |
| Race State                     | Finished       |



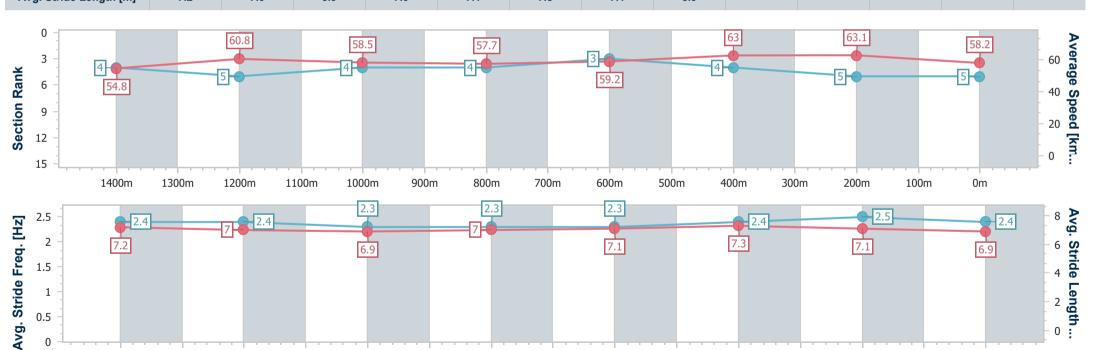
Race 3: LIEBKE BUILDERS BENCHMARK 70 Handicap - 1600m



02 December 2022 - 19:30

Track Rating: SOFT ( 7 ) - UPGRADED PRIOR TO RACE 1., Weather: Fine ( night racing ), Rail Position: 5 METRES ENTIRE COURSE

| Section                | Overall                  | 1400m                    | 1200m                    | 1000m                    | 800m                     | 600m                     | 400m                     | 200m                     |  |  |  |
|------------------------|--------------------------|--------------------------|--------------------------|--------------------------|--------------------------|--------------------------|--------------------------|--------------------------|--|--|--|
| Section Times          | 1:38.52 [5]<br>(0:13.13) | 1:25.39 [4]<br>(0:12.04) | 1:13.35 [5]<br>(0:12.43) | 1:00.92 [4]<br>(0:12.67) | 0:48.25 [4]<br>(0:12.66) | 0:35.59 [3]<br>(0:11.79) | 0:23.80 [4]<br>(0:11.43) | 0:12.37 [5]<br>(0:12.37) |  |  |  |
| Average Speed [km/h]   | 54.8                     | 60.8                     | 58.5                     | 57.7                     | 59.2                     | 63.0                     | 63.1                     | 58.2                     |  |  |  |
| Top Speed [km/h]       | 61.9                     | 62.0                     | 60.1                     | 58.5                     | 61.7                     | 64.7                     | 64.2                     | 62.5                     |  |  |  |
| Avg. Dist. to Rail [m] | 8.4                      | 7.6                      | 7.3                      | 7.2                      | 6.5                      | 5.4                      | 6.7                      | 5.9                      |  |  |  |
| Avg. Stride Freq. [Hz] | 2.4                      | 2.4                      | 2.3                      | 2.3                      | 2.3                      | 2.4                      | 2.5                      | 2.4                      |  |  |  |
| Avg. Stride Length [m] | 7.2                      | 7.0                      | 6.9                      | 7.0                      | 7.1                      | 7.3                      | 7.1                      | 6.9                      |  |  |  |



700m

600m

500m

400m

300m

200m

Report Created: Fri 2 December 2022 21:54 GMT+10

1300m

1200m

1100m

1000m

900m

800m

[] Ranking at each section and finish

-:--- No data available at this section

1400m

NA No data available



100m

0m



| Horse/Jockey Name              | Hostage Of War |
|--------------------------------|----------------|
| Final Rank                     | 6              |
| Fastest Section Time (Section) | 0:11.48 (400m) |
| Top Speed [km/h] (Section)     | 64.5 (400m)    |
| Race State                     | Finished       |



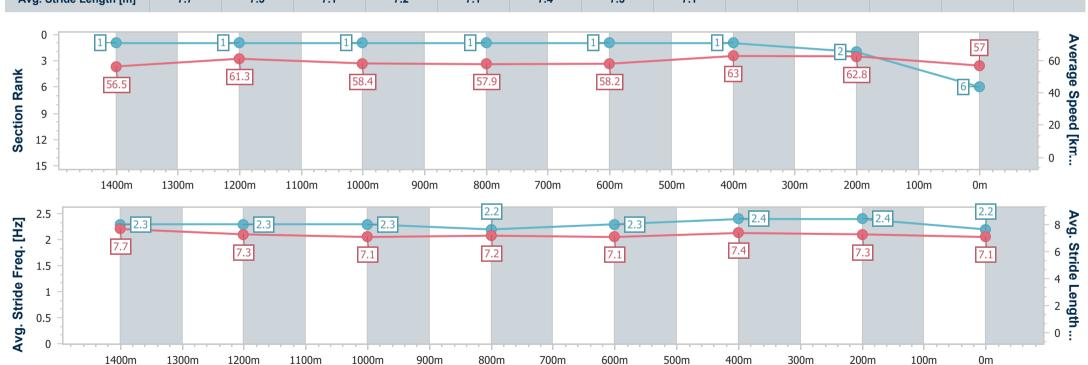
Race 3: LIEBKE BUILDERS BENCHMARK 70 Handicap - 1600m



02 December 2022 - 19:30

Track Rating: SOFT ( 7 ) - UPGRADED PRIOR TO RACE 1., Weather: Fine ( night racing ), Rail Position: 5 METRES ENTIRE COURSE

| Section                | Overall                  | 1400m                    | 1200m                    | 1000m                    | 800m                     | 600m                     | 400m                     | 200m                     |  |  |  |
|------------------------|--------------------------|--------------------------|--------------------------|--------------------------|--------------------------|--------------------------|--------------------------|--------------------------|--|--|--|
| Section Times          | 1:38.54 [6]<br>(0:12.74) | 1:25.80 [1]<br>(0:11.96) | 1:13.84 [1]<br>(0:12.44) | 1:01.40 [1]<br>(0:12.66) | 0:48.74 [1]<br>(0:12.83) | 0:35.91 [1]<br>(0:11.80) | 0:24.11 [1]<br>(0:11.48) | 0:12.63 [2]<br>(0:12.63) |  |  |  |
| Average Speed [km/h]   | 56.5                     | 61.3                     | 58.4                     | 57.9                     | 58.2                     | 63.0                     | 62.8                     | 57.0                     |  |  |  |
| Top Speed [km/h]       | 62.5                     | 62.5                     | 59.6                     | 59.3                     | 60.6                     | 64.1                     | 64.5                     | 59.8                     |  |  |  |
| Avg. Dist. to Rail [m] | 11.1                     | 7.9                      | 7.3                      | 7.2                      | 6.4                      | 5.4                      | 6.7                      | 6.4                      |  |  |  |
| Avg. Stride Freq. [Hz] | 2.3                      | 2.3                      | 2.3                      | 2.2                      | 2.3                      | 2.4                      | 2.4                      | 2.2                      |  |  |  |
| Avg. Stride Length [m] | 7.7                      | 7.3                      | 7.1                      | 7.2                      | 7.1                      | 7.4                      | 7.3                      | 7.1                      |  |  |  |



Report Created: Fri 2 December 2022 21:54 GMT+10

[] Ranking at each section and finish

-:--- No data available at this section

NA No data available



Page 8/8